# CERTIFIED HEALTHY OKLAHOMA BY THE NUMBERS 2018

# TABLE OF CONTENTS

EXECUTIVE SUMMARY	2
Take a look at each program: figures, maps and findings	
Certified Healthy Oklahoma (CHO)	4
Business Program	6
Campus Program	9
Community Program	12
Congregation Program	15
🔶 Early Childhood Program	18
🛑 Restaurant Program	21
🔶 School Program	24
LOOKING AHEAD	27
	·····

# EXECUTIVE SUMMARY

### **OVERVIEW**

The Certified Healthy Oklahoma (CHO) program is a free, voluntary statewide certification. The certification showcases businesses, campuses, communities, congregations, early childhood programs, restaurants and schools that are committed to supporting healthy choices through environmental and policy changes. These entities are working to improve the health of Oklahomans by implementing policies and programs that will help Oklahomans eat better, move more and be tobacco free.

The CHO program began in 2003 as a collaborative initiative between four founding partners - the Oklahoma Turning Point Council, the Oklahoma Academy for State Goals, the Oklahoma State Chamber, and the Oklahoma State Department of Health (OSDH). At that time, the program recognized 23 businesses that were working towards improving employee health by providing wellness opportunities and implementing policies that lead to healthier lifestyles. In 2010, Former Speaker of the House Kris Steele and Senator Clark Jolley authored the Oklahoma Certified Healthy Communities and Schools Act that directed the State Department of Health to establish and maintain a program for the voluntary certification of Communities and Schools that promote wellness, encourage the adoption of healthy behaviors and establish safe and supportive environments.

The CHO program has grown over the years and now has seven aforementioned certification programs. The program offers three levels of certification: Basic, Merit and Excellence.

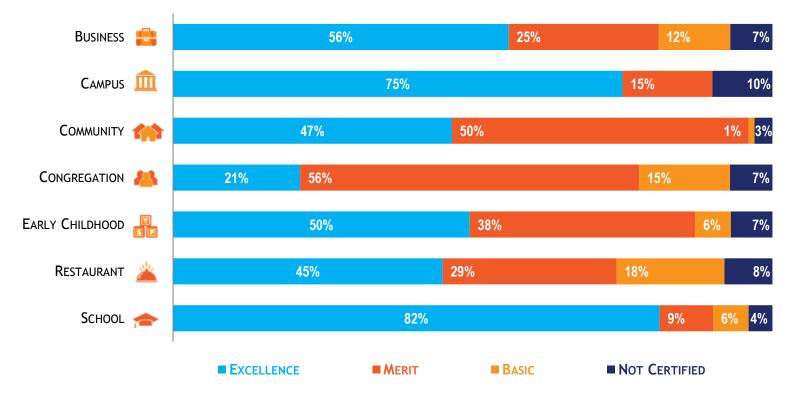
#### WHERE WE STAND TODAY

In 2018, among the 2,377 applicants, 2,243 (94.4%) were certified as basic, merit and excellence across all seven CHO programs. Within all CHO programs, at least 90% or more of all applications achieved a level of certification in 2018. Figure A below provides a breakdown by applications and certifications across all seven CHO programs, and Figure B displays a breakdown by certification level for each of the seven CHO programs.

2.377 CERTIFICATIONS APPLICATIONS 2.243905 874 842 840 211 197 146 142 155 144 48 43 38 35 EARLY **BUSINESS** CAMPUS COMMUNITY CONGREGATION SCHOOL **OVERALL** Restaurant CHILDHOOD

Figure A: CHO Application and Certification Comparison by Programs and Overall - 2018

#### Figure B: CHO Certification Level Comparison by Programs - 2018

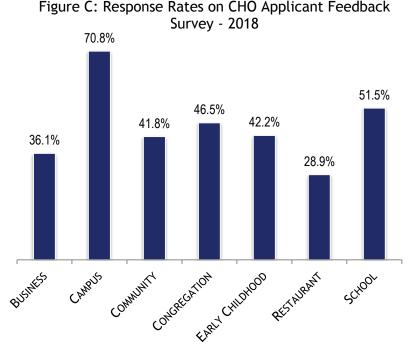


#### 2018 CHO APPLICANT FEEDBACK SURVEY

The Center for Chronic Disease Prevention and Health Promotion (the Center) at the OSDH administered a web-based survey of all CHO applicants across all seven programs in December 2018 to gather feedback with an overall purpose to improve the CHO program. The information collected was centered around the CHO application process, criteria required to become a CHO entity and applicants' opinions and beliefs regarding the role of health on their organizations.

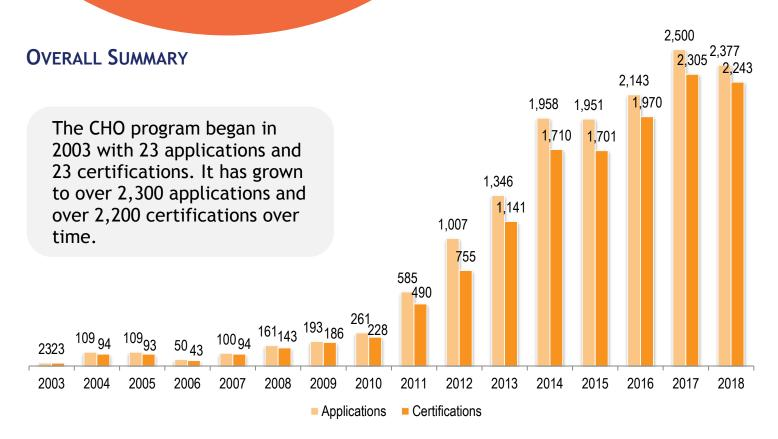
The Center always appreciates and values feedback from its customers. A similar survey for all seven CHO programs was administered in previous years, and changes based on applicants' feedback included enhancement of the Certified Healthy Oklahoma website, changes to the CHO criteria and improved transparency throughout the application and scoring process.

The 2018 survey was completed by 1,044 organizations out of the 2,377 that applied to become a CHO entity (response rate of 43.9%). **Figure C** depicts all seven CHO programs' survey response rates.

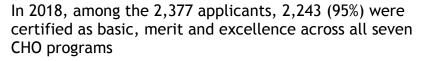


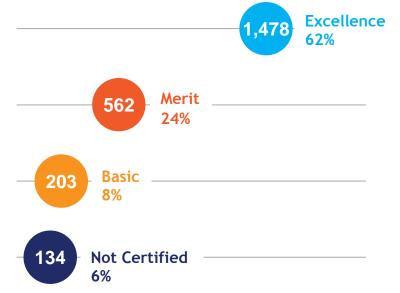
The sections ahead in this report provide summary data of applications and certifications for all seven CHO programs as well as the 2018 CHO Applicant Feedback Survey key findings. Also, maps using Geographic Information Software have been included in this report to show the statewide coverage of the CHO programs.

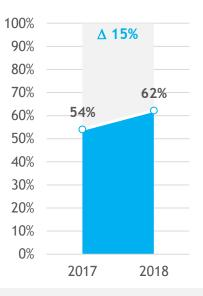
# CERTIFIED HEALTHY OKLAHOMA (CHO)



### BREAKDOWN BY OVERALL CERTIFICATION LEVEL

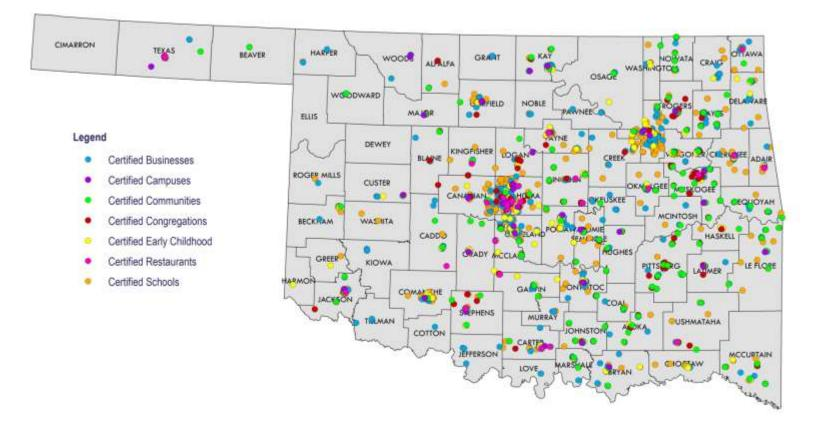






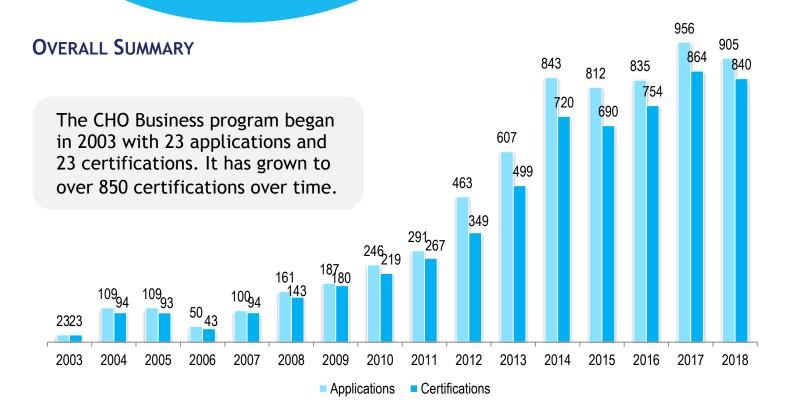
Compared to 2017, the percentage achieving excellence level certifications increased 15% in 2018

### **CERTIFIED HEALTHY OKLAHOMA PROGRAMS 2018**



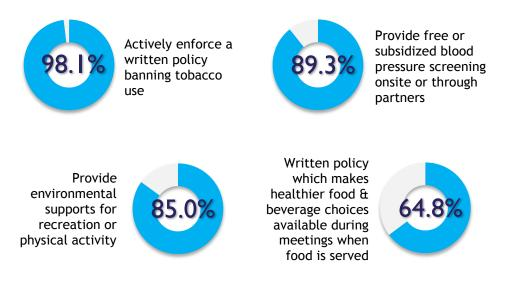


# **BUSINESS PROGRAM**

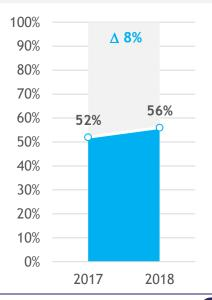


### **CERTIFICATION HIGHLIGHTS**

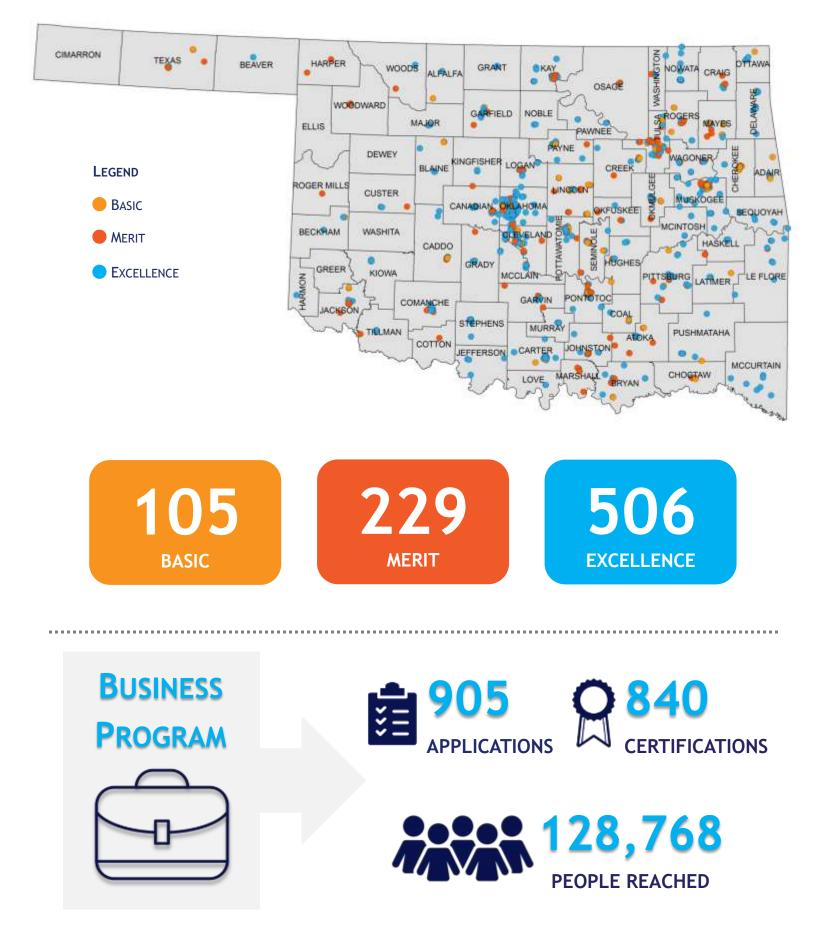
Applicants select activities and policies that are currently offered by their business. Among the certified, some criteria highlights include:



Compared to 2017, the percentage achieving excellence level certifications increased 8% in 2018

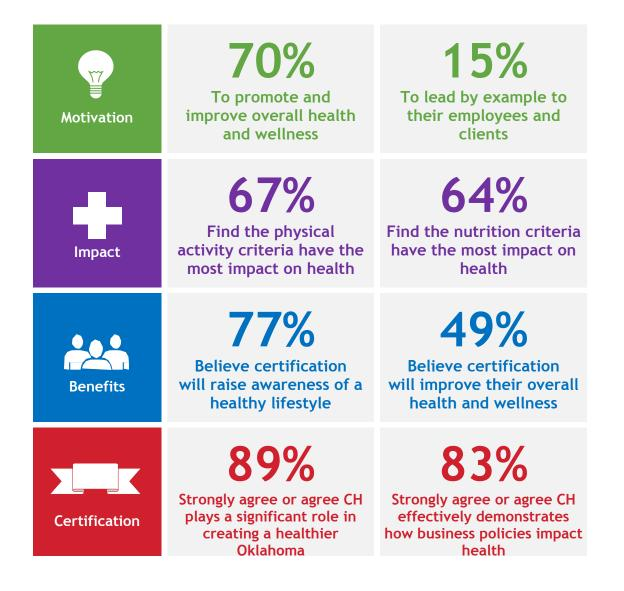


### CERTIFIED HEALTHY BUSINESSES 2018

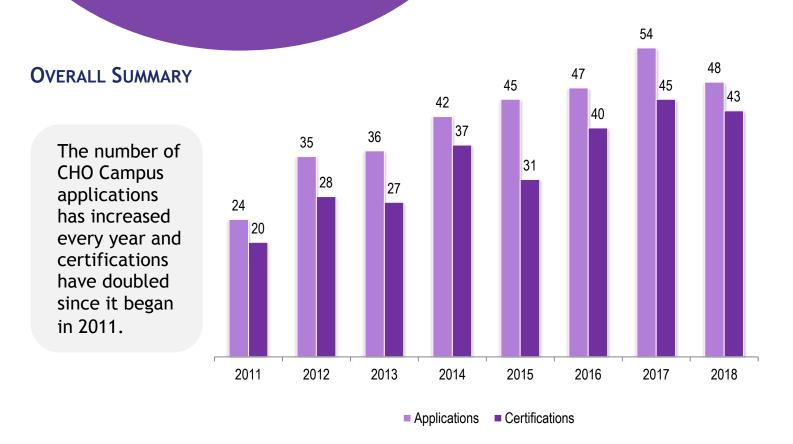


#### 2018 CHO BUSINESS APPLICANT FEEDBACK SURVEY

- > A total of 905 businesses in Oklahoma applied to become a CHO Business in 2018.
- For the fifth year in a row, the Center for Chronic Disease Prevention and Health Promotion administered a web-based survey of all CHO Business applicants. The intent of the survey was to gather feedback about the application process, criteria required to become a CHO Business, and information about opinions and beliefs regarding the role of health on clients and staff.
- This survey had a total of 21 questions. Two questions were open-ended, and the others were in a multiple-choice format. The survey was administered during the month of December, 2018.
- The survey was completed by 327 businesses out of the 905 that applied (response rate of 36.1%).
- The survey respondents were assured that the information collected in the survey would be aggregated, and all information would be kept in strict confidentiality.
- Major findings are displayed in the table below.



# CAMPUS PROGRAM



### **CERTIFICATION HIGHLIGHTS**

Applicants select activities and policies that are currently offered by their campus. Among the certified, some criteria highlights include:



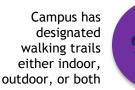
Provides tobacco cessation assistance to faculty, staff, and students, including promotion of the Helpline

Provides a fitness facility for all faculty, staff, & students at free or reduced cost OR free or reduced membership to a local fitness facility





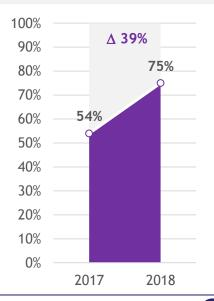
On campus dining displays nutritional information on menus



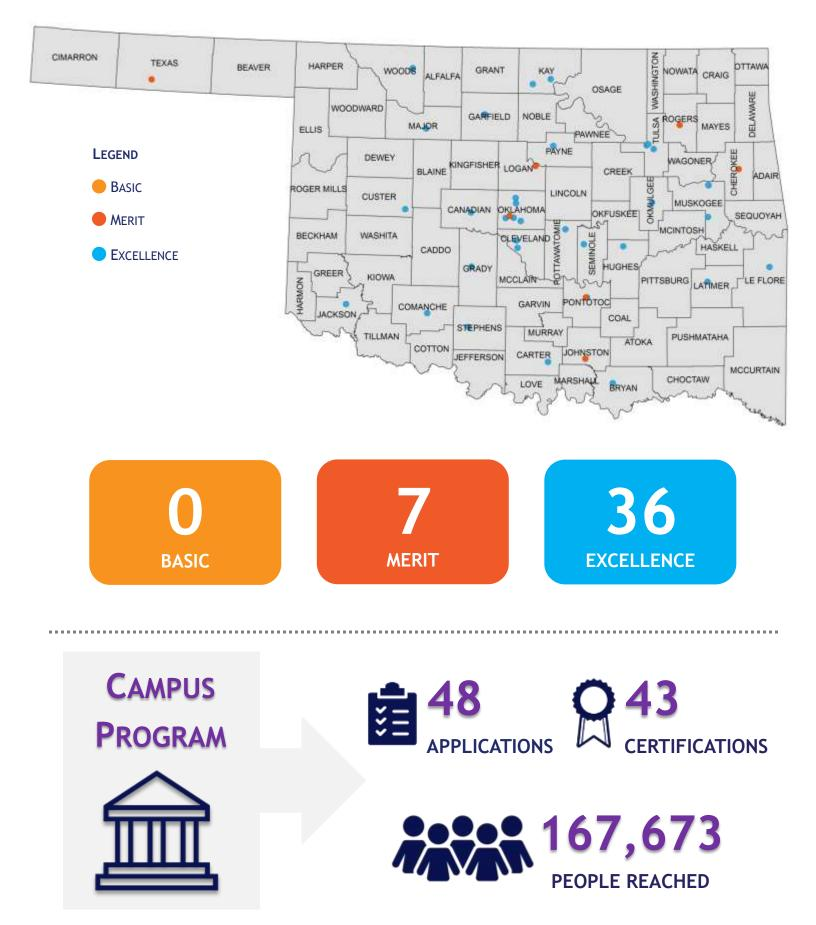
menus

93.0%

Compared to 2017, the percentage achieving excellence level certifications increased 39% in 2018



### **CERTIFIED HEALTHY CAMPUSES 2018**



#### 2018 CHO CAMPUS APPLICANT FEEDBACK SURVEY

- A total of 48 campuses in Oklahoma applied to become a CHO Campus in 2018.
- For the fifth year in a row, the Center for Chronic Disease Prevention and Health Promotion administered a web-based survey of all CHO Campus applicants. The intent of the survey was to gather feedback about the application process, criteria required to become a CHO Campus, and information about opinions and beliefs regarding the role of health on clients and staff.
- This survey had a total of 21 questions. Two questions were open-ended, and the others were in a multiple-choice format. The survey was administered during the month of December, 2018.
- The survey was completed by 34 campuses out of the 48 that applied (response rate of 70.8%).
- > The survey respondents were assured that the information collected in the survey would be aggregated, and all information would be kept in strict confidentiality.
- > Major findings are displayed in the table below.

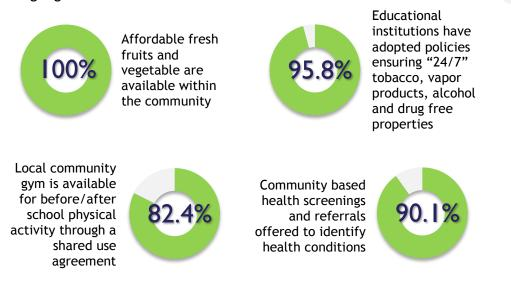


# COMMUNITY PROGRAM

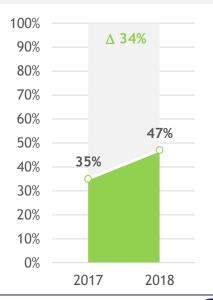


### **CERTIFICATION HIGHLIGHTS**

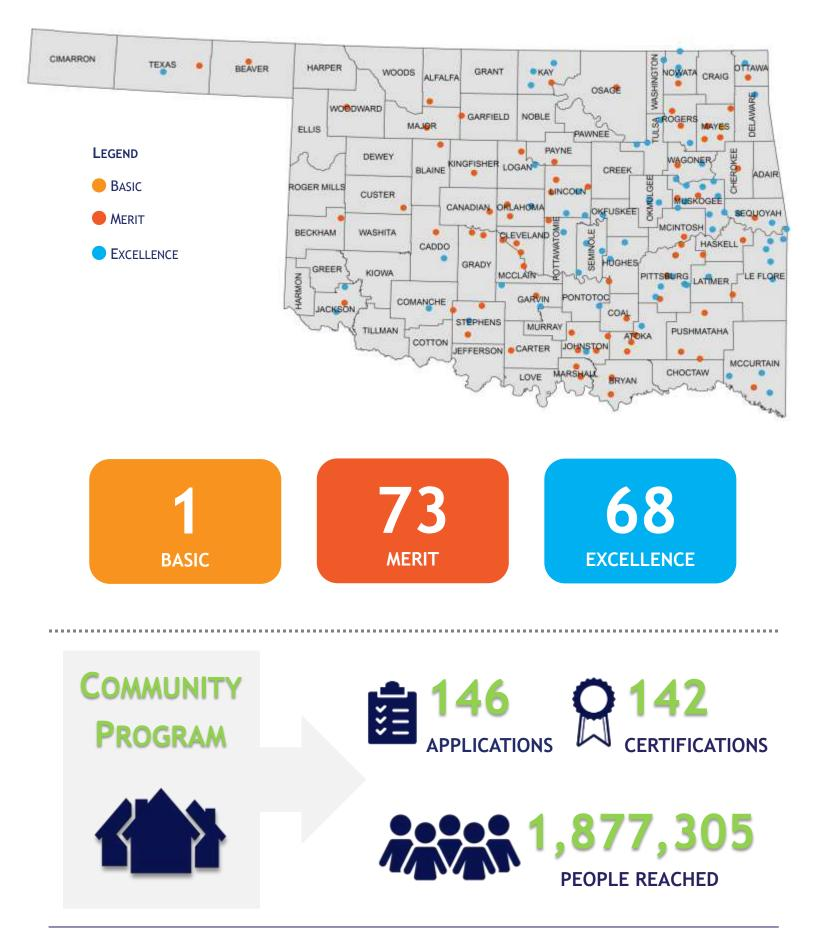
Applicants select activities and policies that are currently offered by their community. Among the certified, some criteria highlights include:



#### Compared to 2017, the percentage achieving excellence level certifications increased 34% in 2018

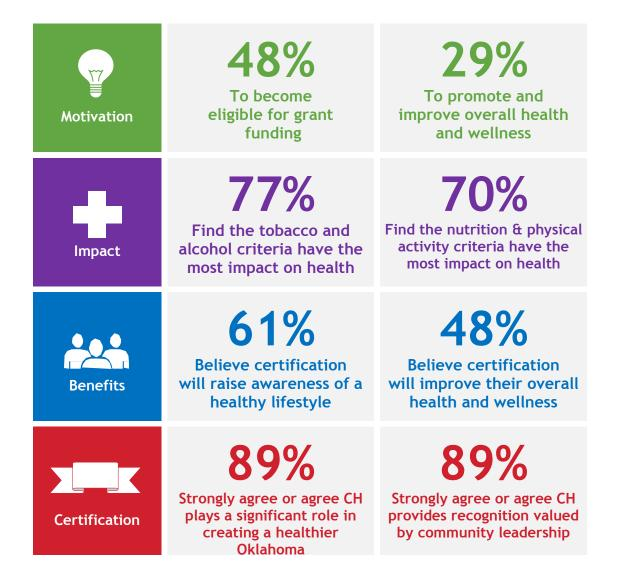


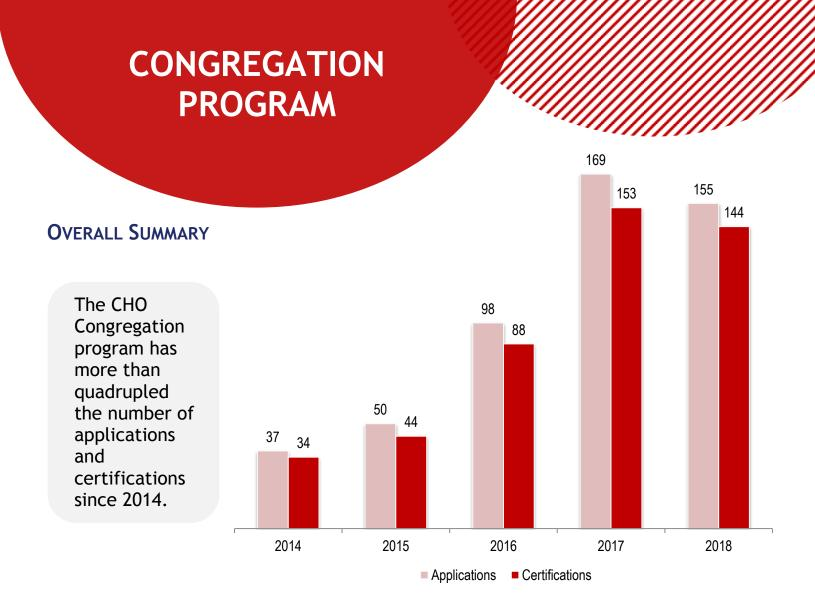
### **CERTIFIED HEALTHY COMMUNITIES 2018**



#### 2018 CHO COMMUNITY APPLICANT FEEDBACK SURVEY

- > A total of 146 communities in Oklahoma applied to become a CHO Community in 2018.
- For the fifth year in a row, the Center for Chronic Disease Prevention and Health Promotion administered a web-based survey of all CHO Community applicants. The intent of the survey was to gather feedback about the application process, criteria required to become a CHO Community, and information about opinions and beliefs regarding the role of health on clients and staff.
- This survey had a total of 21 questions. Two questions were open-ended, and the others were in a multiple-choice format. The survey was administered during the month of December, 2018.
- The survey was completed by 61 communities out of the 146 that applied (response rate of 41.8%).
- The survey respondents were assured that the information collected in the survey would be aggregated, and all information would be kept in strict confidentiality.
- Major findings are displayed in the table below.





### **CERTIFICATION HIGHLIGHTS**

Applicants select activities and policies that are currently offered by their congregation. Among the certified, some criteria highlights include:



Active promotion of the Oklahoma Tobacco Helpline (1-800-QUIT-NOW, 1-800-DÉJEO-YA)



Opportunities for physical activity indoors or outdoors (walking, aerobics, exercise videos, stretching, etc.)

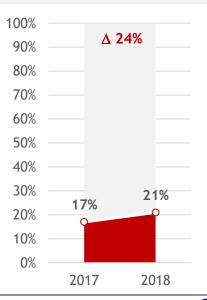
Healthy snacks at meetings and fellowship gatherings (beverages - 100% fruit juice, low fat milk, water; snacks low in - calories, fat, sugar & sodium)



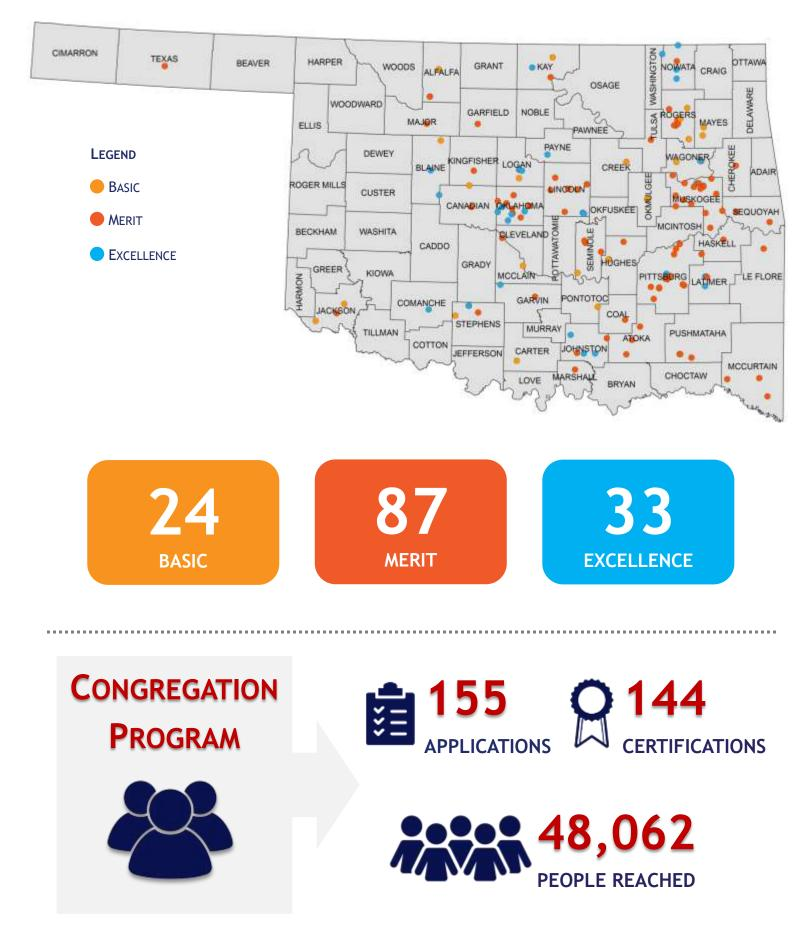
Provides or partners with a health organization to provide blood pressure screenings



#### Compared to 2017, the percentage achieving excellence level certifications increased 24% in 2018

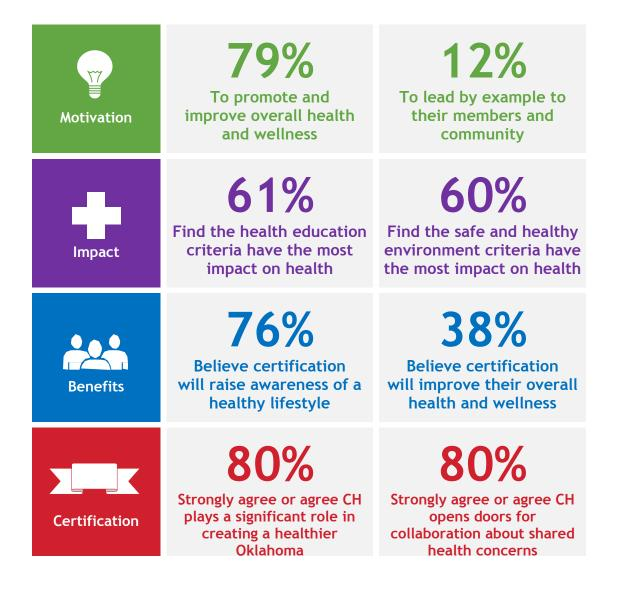


### **CERTIFIED HEALTHY CONGREGATIONS 2018**



#### 2018 CHO CONGREGATION APPLICANT FEEDBACK SURVEY

- > A total of 155 congregations in Oklahoma applied to become a CHO Congregation in 2018.
- For the fifth year in a row, the Center for Chronic Disease Prevention and Health Promotion administered a web-based survey of all CHO Congregation applicants. The intent of the survey was to gather feedback about the application process, criteria required to become a CHO Congregation, and information about opinions and beliefs regarding the role of health on clients and staff.
- This survey had a total of 21 questions. Two questions were open-ended, and the others were in a multiple-choice format. The survey was administered during the month of December, 2018.
- The survey was completed by 72 congregations out of the 155 that applied (response rate of 46.5%).
- The survey respondents were assured that the information collected in the survey would be aggregated, and all information would be kept in strict confidentiality.
- Major findings are displayed in the table below.

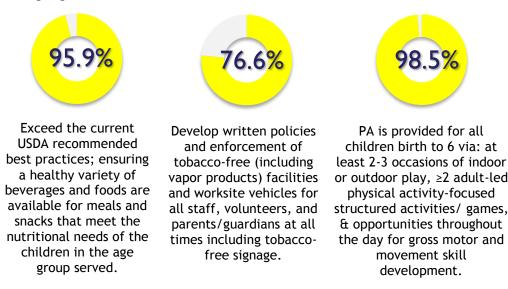


# EARLY CHILDHOOD PROGRAM

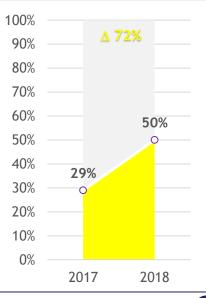


### **CERTIFICATION HIGHLIGHTS**

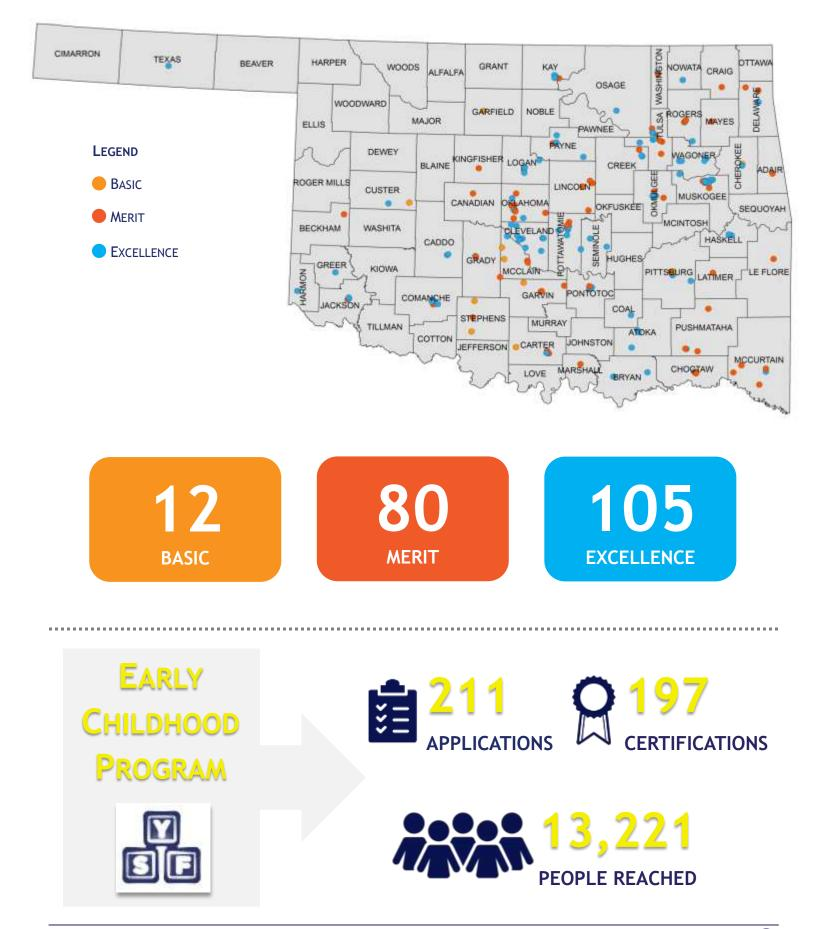
Applicants select activities and policies that are currently offered by their program. Among the certified, some criteria highlights include:



Compared to 2017, the percentage achieving excellence level certifications increased 72% in 2018

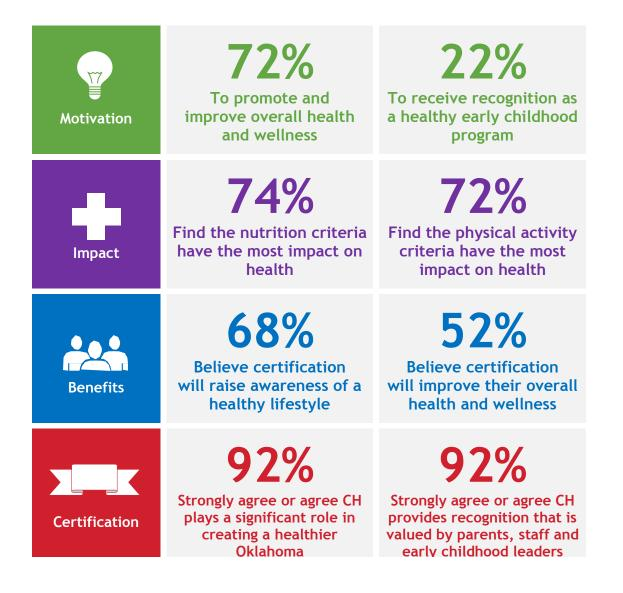


### CERTIFIED HEALTHY EARLY CHILDHOOD PROGRAMS 2018

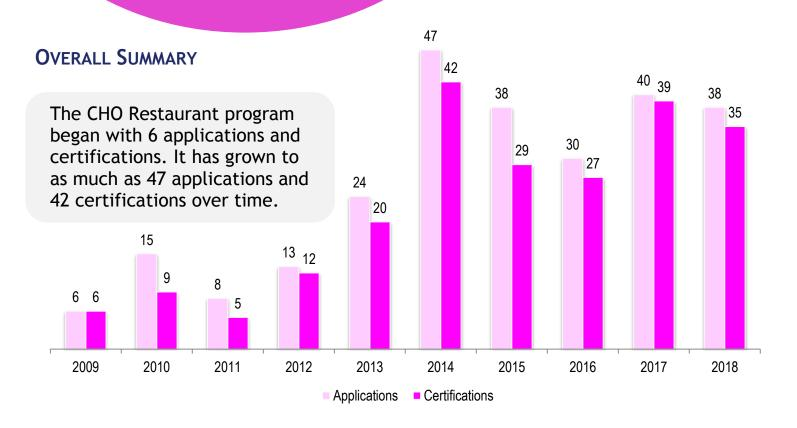


#### 2018 CHO EARLY CHILDHOOD PROGRAM APPLICANT FEEDBACK SURVEY

- > A total of 211 early childhood programs in Oklahoma applied to become a CHO Early Childhood Program in 2018.
- For the fifth year in a row, the Center for Chronic Disease Prevention and Health Promotion administered a web-based survey of all CHO Early Childhood Program applicants. The intent of the survey was to gather feedback about the application process, criteria required to become a CHO Early Childhood Program, and information about opinions and beliefs regarding the role of health on clients and staff.
- This survey had a total of 21 questions. Two questions were open-ended, and the others were in a multiple-choice format. The survey was administered during the month of December, 2018.
- The survey was completed by 89 early childhood programs out of the 211 that applied (response rate of 42.2%).
- > The survey respondents were assured that the information collected in the survey would be aggregated, and all information would be kept in strict confidentiality.
- Major findings are displayed in the table below.

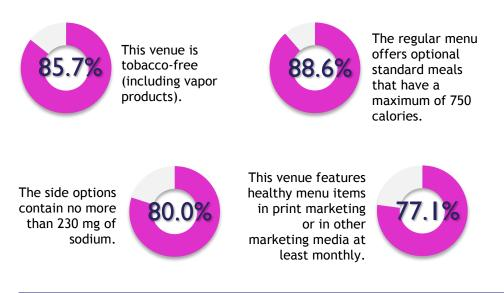


# RESTAURANT PROGRAM

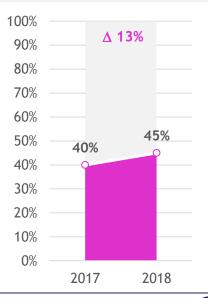


### **CERTIFICATION HIGHLIGHTS**

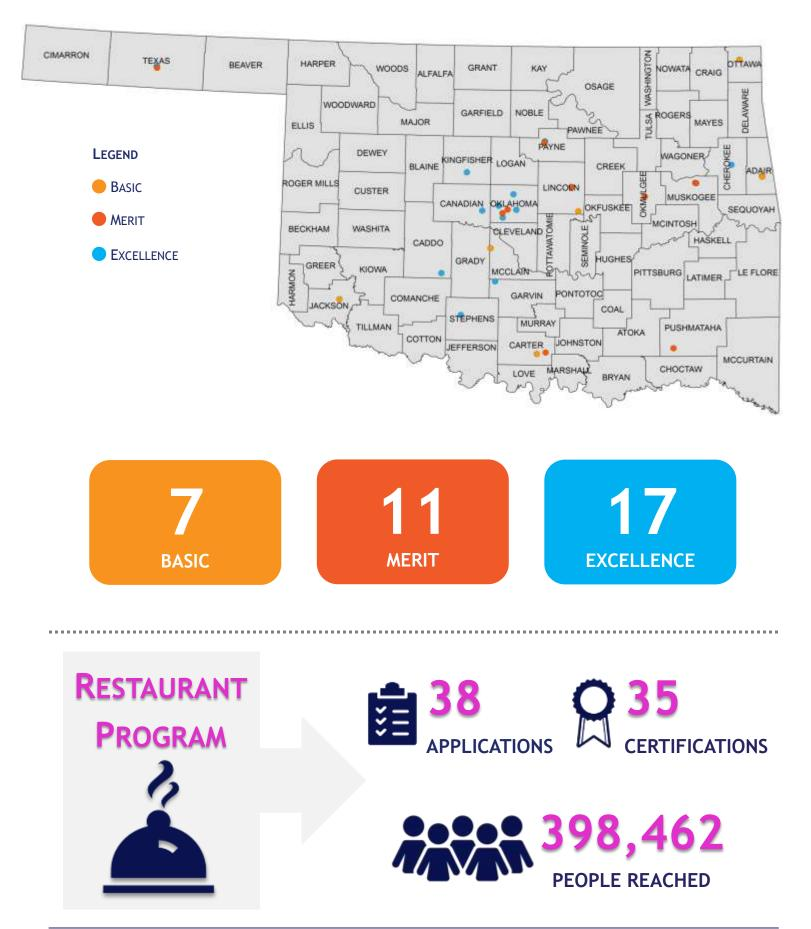
Applicants select activities and policies that are currently offered by their restaurant. Among the certified, some criteria highlights include:



Compared to 2017, the percentage achieving excellence level certifications increased 13% in 2018



### **CERTIFIED HEALTHY RESTAURANTS 2018**

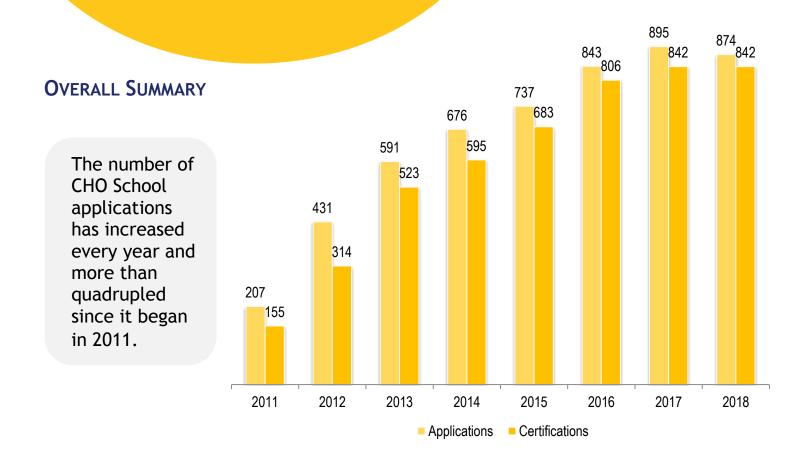


#### **2018 CHO RESTAURANT APPLICANT FEEDBACK SURVEY**

- A total of 38 restaurants in Oklahoma applied to become a CHO Restaurant in 2018.
- For the fifth year in a row, the Center for Chronic Disease Prevention and Health Promotion administered a web-based survey of all CHO Restaurant applicants. The intent of the survey was to gather feedback about the application process, criteria required to become a CHO Restaurant, and information about opinions and beliefs regarding the role of health on clients and staff.
- This survey had a total of 21 questions. Two questions were open-ended, and the others were in a multiple-choice format. The survey was administered during the month of December, 2018.
- The survey was completed by 11 restaurants out of the 38 that applied (response rate of 28.9%).
- The survey respondents were assured that the information collected in the survey would be aggregated, and all information would be kept in strict confidentiality.
- Major findings are displayed in the table below.

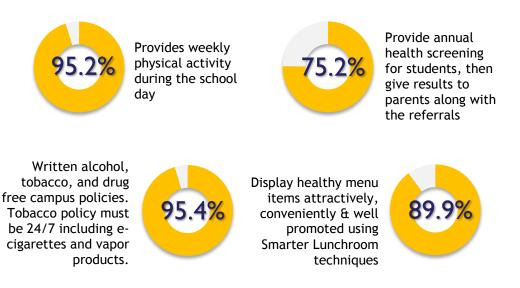


# SCHOOL PROGRAM

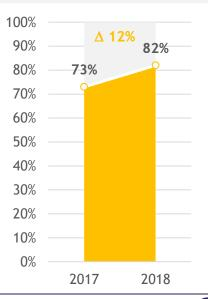


#### **CERTIFICATION HIGHLIGHTS**

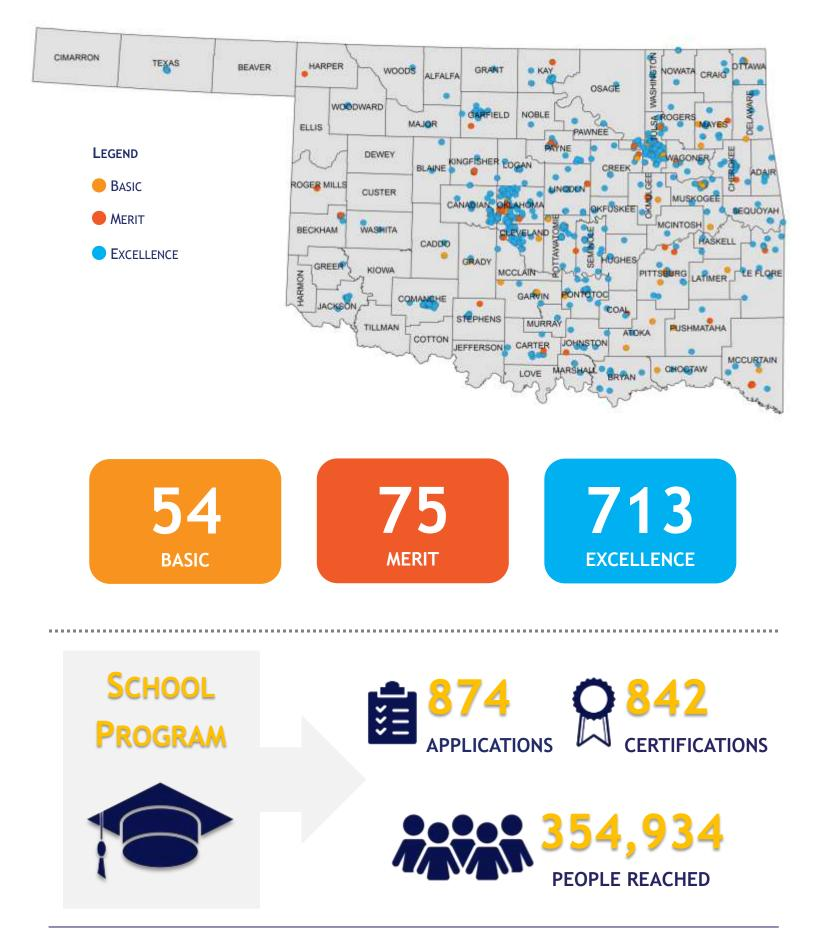
Applicants select activities and policies that are currently offered by their school. Among the certified, some criteria highlights include:



Compared to 2017, the percentage achieving excellence level certifications increased 12% in 2018



### **CERTIFIED HEALTHY SCHOOLS 2018**



#### 2018 CHO SCHOOL APPLICANT FEEDBACK SURVEY

- > A total of 874 schools in Oklahoma applied to become a CHO School in 2018.
- For the fifth year in a row, the Center for Chronic Disease Prevention and Health Promotion administered a web-based survey of all CHO School applicants. The intent of the survey was to gather feedback about the application process, criteria required to become a CHO School, and information about opinions and beliefs regarding the role of health on clients and staff.
- This survey had a total of 21 questions. Two questions were open-ended, and the others were in a multiple-choice format. The survey was administered during the month of December, 2018.
- The survey was completed by 450 schools out of the 874 that applied (response rate of 51.5%).
- The survey respondents were assured that the information collected in the survey would be aggregated, and all information would be kept in strict confidentiality.
- > Major findings are displayed in the table below.



## LOOKING AHEAD

An ever increasing number of organizations across Oklahoma are committed to make health and wellness a priority as indicated by a 27% increase in the percent of CHO Excellence level certifications in the last five years. These organizations are working to improve the health of Oklahomans by building cultures of health with the focus on key individual, family, and social drivers of morbidity and mortality within their communities.

But despite this remarkable work, positive change is not occurring in Oklahoma at a promising pace. We have fallen to 47<sup>th</sup> in the nation for overall health rankings. Many Oklahomans suffer from the disproportionate burden of diseases attributable to modifiable risk behaviors including sedentary lifestyle, poor nutrition, and smoking.

These three behaviors in particular contribute to four chronic diseases - cardiovascular disease, cancer, diabetes, and lung disease that cause 63% of all deaths in Oklahoma. Furthermore, these chronic diseases and their associated health risk behaviors are the major drivers of health care costs in Oklahoma.

As Oklahoma works toward addressing these risk behaviors and associated chronic diseases, it becomes imperative to increase environmental supports for improved nutrition and physical activity as well as increase smokefree environments where people live, learn, work, play and pray.

To demonstrate evidence that this is occurring, the Oklahoma Health Improvement Plan (OHIP) set performance measures that also include a 20% increase in Excellence level certifications in all seven CHO programs by 2020. In order to facilitate that, the Center implemented an outcome driven Technical Assistance (TA) and consultation protocol to coordinate the efforts between TA providers within the Center and the local TA providers across the state.

This strategic TA and consultation effort has been geared towards closing the gaps and addressing areas of improvement identified through analysis of CHO application data. The overall goal of this strategic TA has been to assist organizations to grow to the next level.

As part of this effort, 927 "Grow to the Next Reports" were created and disseminated in 2017 and 1,150 in 2018 to all CHO applicants who received less than an Excellence level certification. In addition, the CHO Technical Assistance Management Platform (TAMP) was launched in 2017 to streamline the provision of TA and consultation by the Center staff to guide CHO organizations to evidence-based solutions as they work towards promoting health and wellness across the state.

The CHO program is an exciting way to shape our future. The program has a significant statewide reach of over 2,200 organizations and there is at least 1 CHO organization in 75 of the 77 Oklahoma counties. Several of these organizations are based in counties that are ranked least healthy counties based on health outcomes and have census tracts that have lower than average U.S. life-expectancy.

Today, there is a growing recognition of promoting health and wellness as a result of the CHO program and it is critical that the momentum created by the program continues to save lives and provide a healthier environment for our entire state.



This publication was issued by the Oklahoma State Department of Health (OSDH), an equal opportunity employer and provider. 50 copies were printed by Docutech at a cost of \$247.50. A digital file has been deposited with the Publications Clearinghouse of the Oklahoma Department of Libraries in compliance with section 3-114 of Title 65 of the Oklahoma Statutes and is available for download at www.documents.ok.gov. www.health.ok.gov | March 2019

## CENTER FOR CHRONIC DISEASE PREVENTION AND HEALTH PROMOTION

1000 N.E. 10<sup>™</sup> ST. OKLAHOMA CITY, OK 73117 405-271-3619 CENTERTA@HEALTH.OK.GOV https://www.ok.gov/health/Health\_Promotion

# Oklahoma State Department of Health