OKLAHOMA COVID-19 WEEKLY REPORT

Weekly Epidemiology and Surveillance Report October 23 – October 29, 2020



PURPOSE To provide up-to-date weekly epidemiological data on COVID-19 in Oklahoma.

SNAPSHOT

	Oct 23-29	Change ¹	Total
Cases	7,710	-10.8%	120,193
Recovered cases ²	7,674	2.8%	96,245
Deaths	85	9.0%	1,306

^{1.} Change from the week of Oct 16-22, 2020.

CAS	SES	DEA	THS
Persons aged 50 and over	Females	Persons aged 50 and over	Males
33%	52%	96%	57%
of <u>cases</u>	of <u>cases</u>	of <u>deaths</u>	of <u>deaths</u>

KEY POINTS

- **8,647** cases were reported in the past week 10.8% decrease from the week before (Oct 16-22).
- **85** deaths were reported in the past week 9.0% increase from the week before (Oct 16-22).
- 8,688 (7.2%) cases have been hospitalized
- 1,618,126 specimens have been tested in total

The average age of cases was 40 years.

The youngest case was **less than a year old** and the oldest case was **100+ years**.

The average age of individuals who died was **75** years.

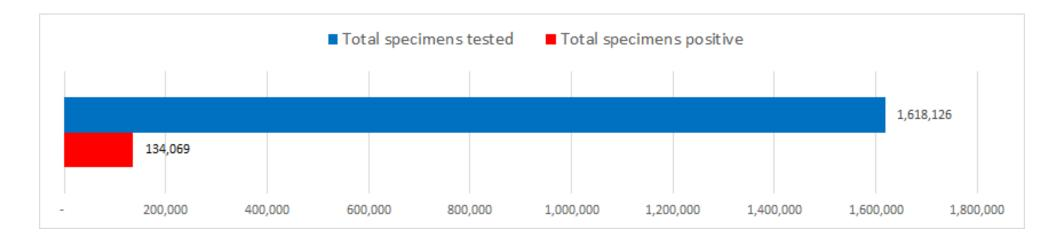
The youngest individual to die from COVID-19 was less than 15 years and the oldest was 100+ years.

^{2.} Currently not hospitalized or deceased and 14 days after onset/report.

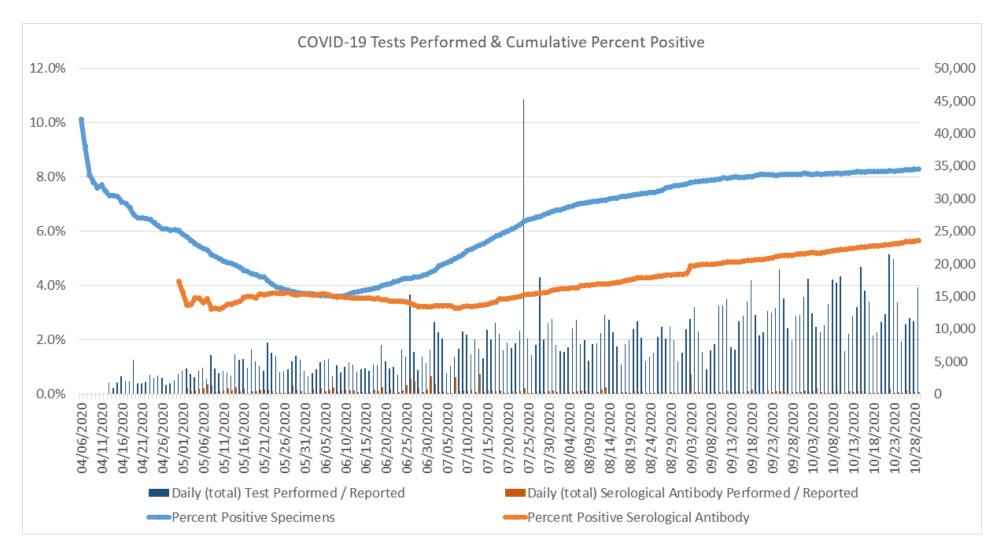
DISEASE TESTING

	Oct 23 – Oct 29	Total Number
Specimens tested ¹ , count	92,565	1,618,126
Specimens positive, count	8,642	134,069
Percent positive	9.3%	8.3%
Johns Hopkins positivity %	8.5%	7.5%
Antibody tested, count	1,664	89,217
Antibody positive, count	235	5,049
Antibody percent positive	14.1%	5.7%

Includes state and private laboratories.
 Note: Specimen counts may not reflect unique individuals.



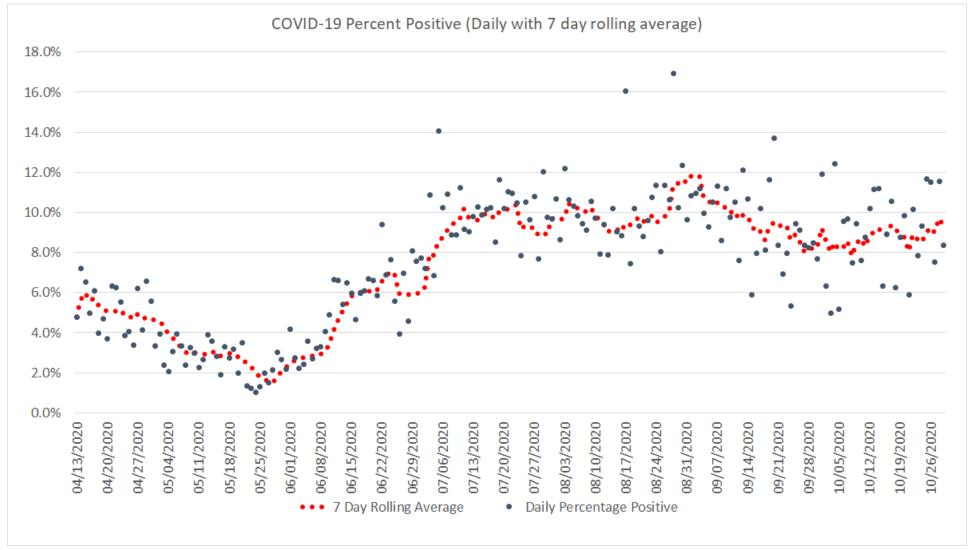
POSITIVE TESTS AS A PERCENT OF TOTAL TESTS



Oklahoma, October 29, 2020

Note: On July 24, 2020 fourteen labs began reporting to OSDH that had been testing since May 18, 2020.

COVID-19 TESTS DAILY PERCENT POSITIVE WITH 7 DAY ROLLING AVERAGE



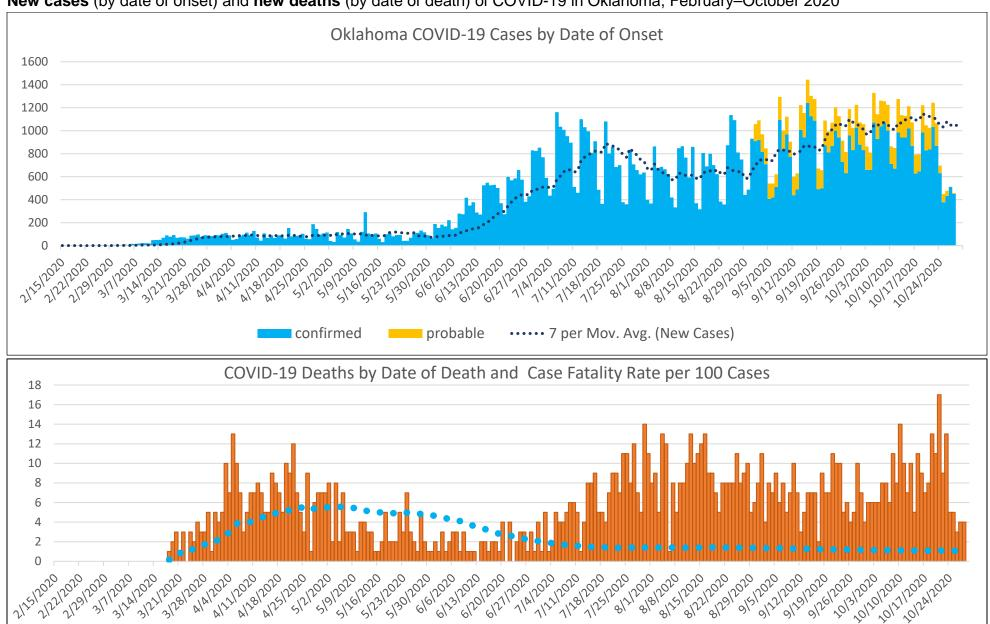
Oklahoma, October 29, 2020

EPIDEMIOLOGICAL ESTIMATES

	Estimate	Notes / Interpretation
Cases		
Cumulative incidence*	3,048.2 (per 100,000 persons)	From March 7 to October 29, there were about 3,048 (per 100,000) new cases of COVID-19 in Oklahoma.
Absolute change in cumulative incidence from previous week	-23.8 (per 100,000 persons)	Compared to October 16 – October 22 there were 24 (per 100,000) less cases of COVID-19 reported in Oklahoma during the past week (Oct 23– Oct 29).
Disease Severity		
Case-fatality risk (crude)	1.1%	The estimate is not adjusted for the lag time from reporting to death (i.e., delay between the time someone dies and the time their death is reported). The fatality estimate could be lower due to cases that were undiagnosed or had milder symptoms.
Cumulative Hospitalization rate (overall)	220.3 (per 100,000 persons)	About 220 people per 100,000 have ever been hospitalized for COVID-19 during this outbreak.

CASES AND DEATHS

New cases (by date of onset) and new deaths (by date of death) of COVID-19 in Oklahoma, February–October 2020



Please note the different axes for new cases (top—from 0 to 1,600 for new cases) and new deaths (bottom—from 0 to 18 for new deaths). Additionally, a 7 day lag has been applied to the trend line based on information collected to-date for 7/19 and 7/25 where within 7 days of onset date approximately 80% of the cases had been reported.

Cumulative Case Fatality per 100 Cases

DEMOGRAPHIC INFORMATION AS OF OCTOBER 29, 2020

	Cases Deaths count (%) ¹ count (%) ¹ ahoma 120,193 1306			Cumulative Incidence Rate ²	Cumulative Mortality Rate ²	
Oklahoma			• •	3,048.2	33.1	
Gender	120,1	33		300	3,046.2	33.1
Male	57,496	(47.0)	739	(56.6)	2,943.9	37.8
Female	•	(47.8) (52.4)		, ,	•	
Unknown	62,630 67	(52.1)	567	(43.4)	3,147.2	28.5
	67	(0.1)	0	(0.0)		
Age group	0.404	(0.0)	•	(0.0)	202.2	0.0
Under 1- 4	2,421	(2.0)	0	(0.0)	929.6	0.0
5-14	6,831	(5.7)	1	(0.1)	1,269.9	0.2
15-24	23,676	(19.7)	2	(0.2)	4,402.1	0.4
25-34	20,494	(17.1)	11	(8.0)	3,772.7	2.0
35-44	19,035	(15.8)	23	(1.8)	3,881.6	4.7
45-54	16,564	(13.8)	56	(4.3)	3,598.4	12.2
55-64	14,078	(11.7)	163	(12.5)	2,853.0	33.0
65-74	9,358	(7.8)	345	(26.4)	2,609.3	96.2
75-84	5,178	(4.3)	353	(27.0)	2,758.5	188.1
85+	2,557	(2.1)	352	(27.0)	3,493.4	480.9
Unknown	1	(0.0)				
Race						
American Indian or Alaska Native	11,882	(9.9)	115	(8.8)	3,868.1	37.4
Asian or Pacific Islander	3,304	(2.7)	25	(1.9)	3,731.1	28.2
Black or African American	8,201	(6.8)	80	(6.1)	2,850.7	27.8
Multiracial/Other	4,694	(3.9)	42	(3.2)	1,134.5	10.2
White	69,814	(58.1)	947	(72.5)	2,453.1	33.3
Unknown	22,298	(18.6)	97	(7.4)	,	
Ethnicity	,	· · · · /		· /		
Hispanic or Latino	18,273	(15.2)	81	(6.2)	4,258.7	18.9
Not Hispanic or Latino	76,202	(63.4)	1069	(81.9)	2,168.5	30.4
Unknown	25,718	(21.4)	156	(11.9)	2, . 0010	30 17
Percentages may not add up to 100 due to rounding		\/		(/		

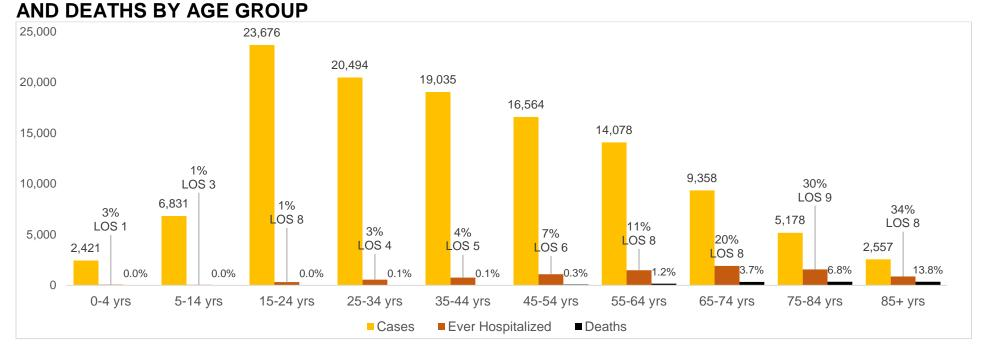
Percentages may not add up to 100 due to rounding.
 Rate per 100,000 population

AGE DISTRIBUTION OF NEW CASES/DEATHS FROM OCTOBER 23 - 29

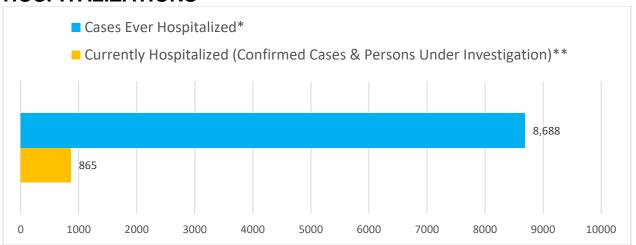
Age group	New Cases*	Percentage	New Deaths	Percentage
Under 1- 4	295	3.8%	0	0.0%
5-14	439	5.7%	0	0.0%
15-24	1177	15.3%	0	0.0%
25-34	1273	16.5%	0	0.0%
35-44	1180	15.3%	4	4.7%
45-54	1108	14.4%	0	0.0%
55-64	998	12.9%	13	15.3%
65-74	660	8.6%	21	24.7%
75-84	407	5.3%	20	23.5%
85+	173	2.2%	27	31.8%

^{*}One case has an unknown age.

CUMULATIVE CASES, PERCENT HOSPITALIZED, AVERAGE LENGTH OF STAY (AUGUST CASES)



HOSPITALIZATIONS

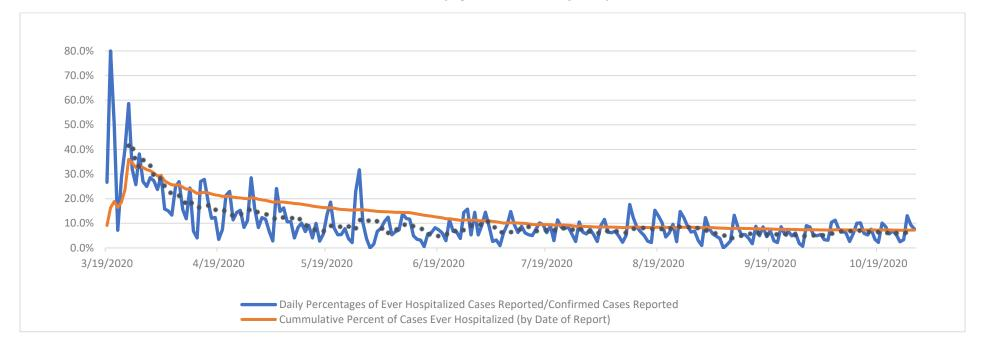


8,688 Ever Hospitalized Cases (includes discharged, deceased, currently hospitalized and recovered).

Average age of cases hospitalized: 61.2

Average age of cases not hospitalized: 38.6

PERCENT OF CASES EVER HOSPITALIZED (by date of report)



Source: OSDH Acute Disease Registry

^{*}Ever hospitalized includes discharged, deceased, currently hospitalized and recovered as of 10/29/2020.

^{**}Source OSDH Beds Survey. Note, facility response rate of 95% on 10/29/2020

.....

AT-RISK SETTINGS HEALTHCARE & NON-HEALTHCARE

Status	Non-Healthcare Worker count (%)*	Healthcare Worker count (%)*
Active	14,517 (12.7)	451 (7.4)
Deceased	1,294 (1.1)	12 (0.2)
Recovered	98,288 (86.1)	5,631 (92.4)
Total	114,099	6,094

CORRECTIONAL FACILITIES¹

	Cases (%)*	Deaths (%)*
Inmates	3,316 (83.9)	20 (90.9)
Staff	634 (16.1)	2 (9.1)
Total	3,950	22

¹Correctional facilities include prisons, jails, and juvenile detention center

LONG TERM CARE (LTC) FACILITIES²

	Cases (%)*	Deaths (%)*
Residents	3,647 (63.7)	487 (99.2)
Staff	2,074 (36.3)	4 (0.8)
Total	5,721	491

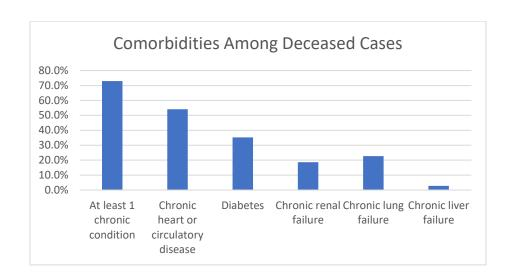
²Long term care facility or nursing home.

Detailed counts of LTC Cases by County and Facility can be found at the end of this report.

COMORBIDITIES AMONG DECEASED CASES

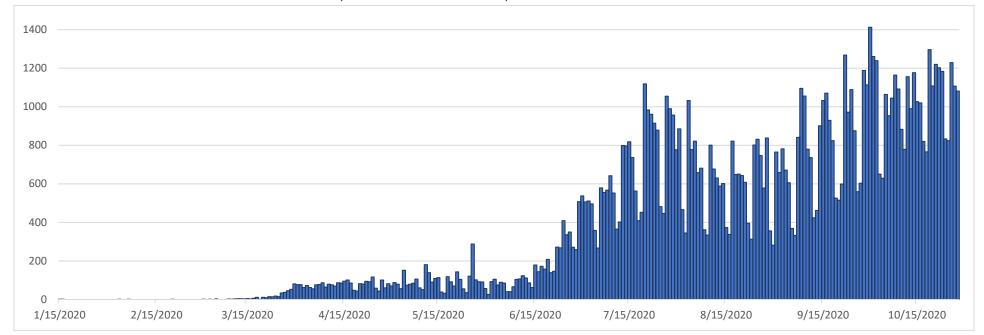
Comorbidities	Number (%)
At least 1 chronic condition ³	953 (73.0)
Chronic heart or circulatory disease	707 (54.1)
Diabetes	460 (35.2)
Chronic renal failure	244 (18.7)
Chronic lung failure	296 (22.7)
Chronic liver failure	37 (2.8)

³Chronic conditions include; chronic heart or circulatory disease, diabetes, chronic lung failure, chronic liver failure and renal failure.



RECOVERED CASES

Distribution of recovered cases of COVID-19, March - October 2020, Oklahoma

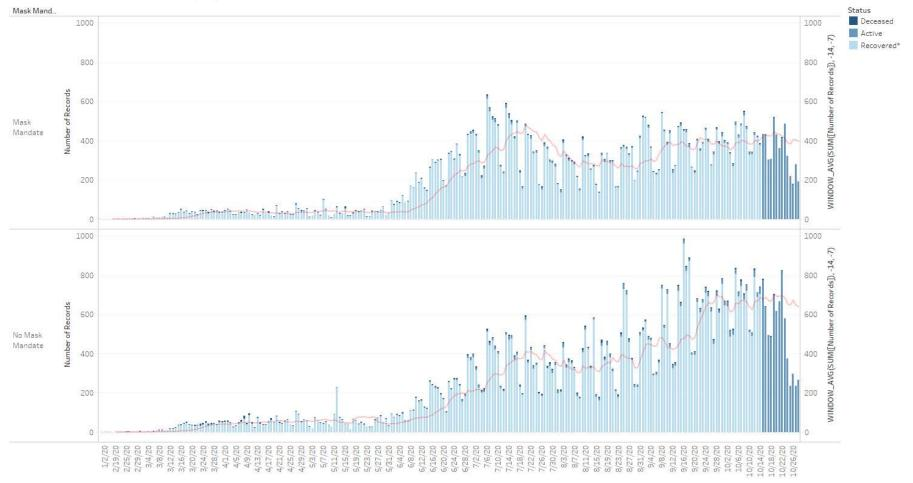


Note: A recovered case is an individual currently not hospitalized or deceased AND 14 days after the onset of symptoms

IMPACT OF MASK MANDATES

	7 Day Average Number of Cases by date of Onset* with 7 day lag						Percent Change	Percent Change
	1-Aug	1-Sep	15-Sep	1-Oct	15-Oct	28-Oct	8/1 to 10/21	9/1 to 10/28
Mask	328.5	289.9	394.9	372.8	421.9	396.4	21%	37%
per 100,000 Pop'l	20.4	18.0	24.5	23.1	26.2	24.6	2170	3170
No Mask	341	405.4	474.3	660	677.1	640.4	88%	58%
per 100,000 Pop'l	14.5	17.3	20.2	28.1	28.9	27.3	00 70	30%

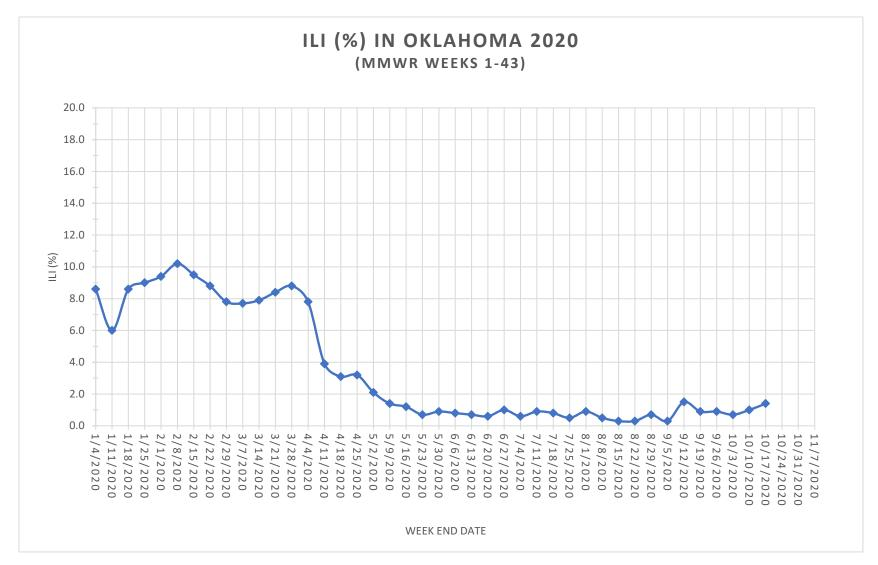
Status by Date of Onset as of 10/29/2020



The trends of sum of Number of Records and WINDOW_AVG(SUM([Number of Records]), -14, -7) for Event Dt Day broken down by Mask Mandate. For pane Sum of Number of Records: Color shows details about Status. The view is filtered on Status, which keeps Active, Deceased and Recovered*.

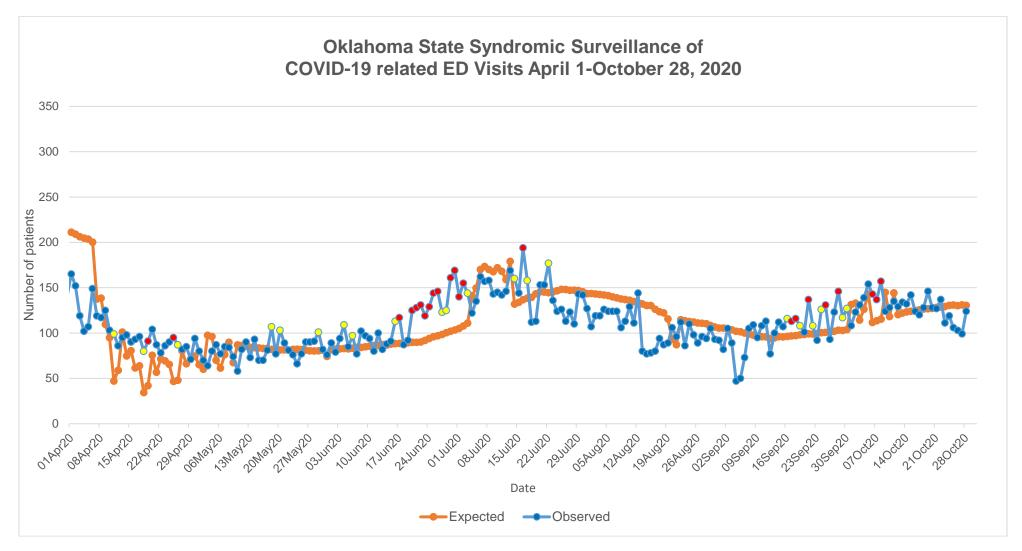
SYMPTOMS CRITERIA

WEEKLY PERCENTAGE OF INFLUENZA-LIKE ILLNESS (ILI) (%) BY MORBIDITY AND MORTALITY WEEKLY REPORT WEEK, OKLAHOMA, JAN-OCT 2020



Interpretation: Data on Influenza-Like Illness increased slightly to 2.3% of outpatient visits exhibiting fever with cough or sore throat. This week's value of 2.3% is below Oklahoma's baseline ILI of 3.9%.

COVID-19 RELATED EMERGENCY DEPARTMENT VISITS

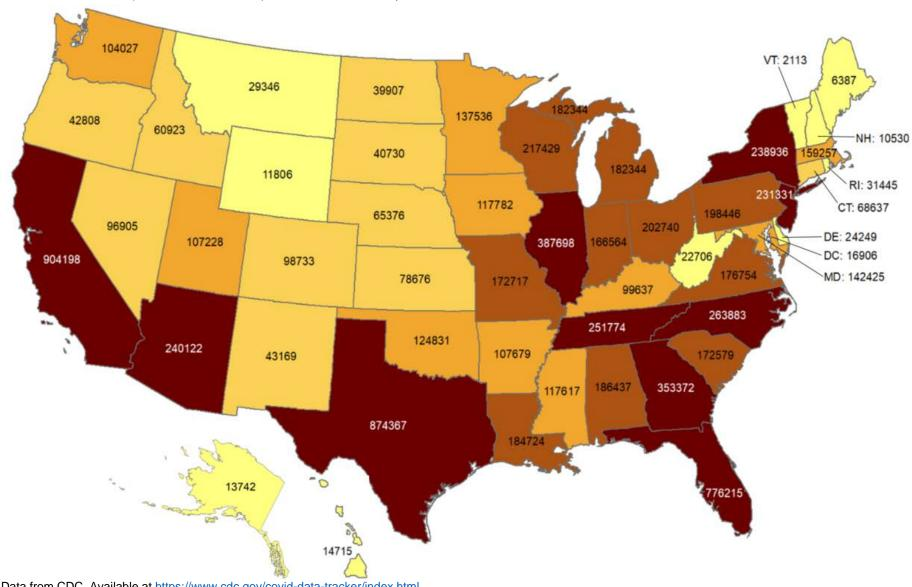


Interpretation: Data from syndromic surveillance shows that the number of COVID-19 related emergency department visits has been within the expected range for the past 2 weeks as indicated by the blue dots on the observed line.

OKLAHOMA IN COMPARISON

Total number of reported COVID-19 cases

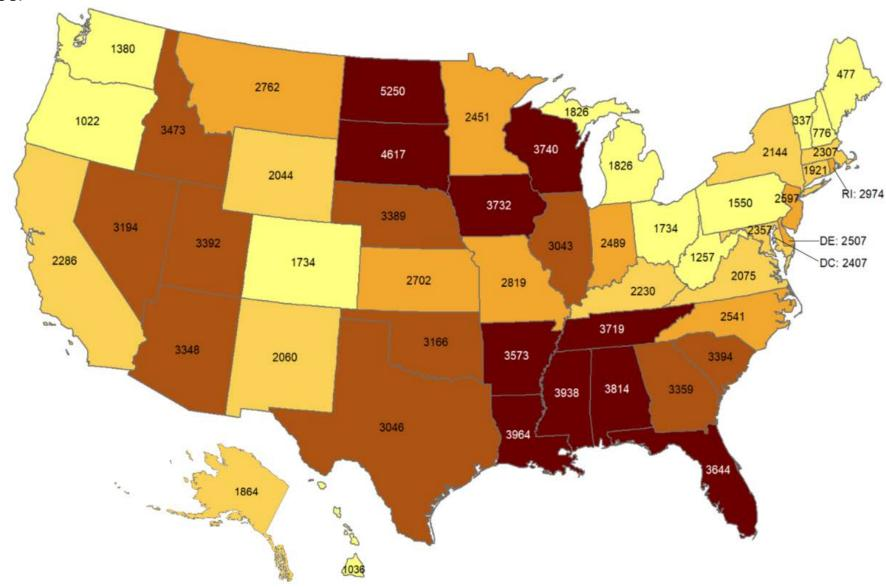
Oklahoma ranks 24 (out of all States and DC) in the total number of reported COVID-19 cases in the US.



Data from CDC. Available at https://www.cdc.gov/covid-data-tracker/index.html
Data as of October 28, 2020

Cumulative incidence of reported COVID-19 cases

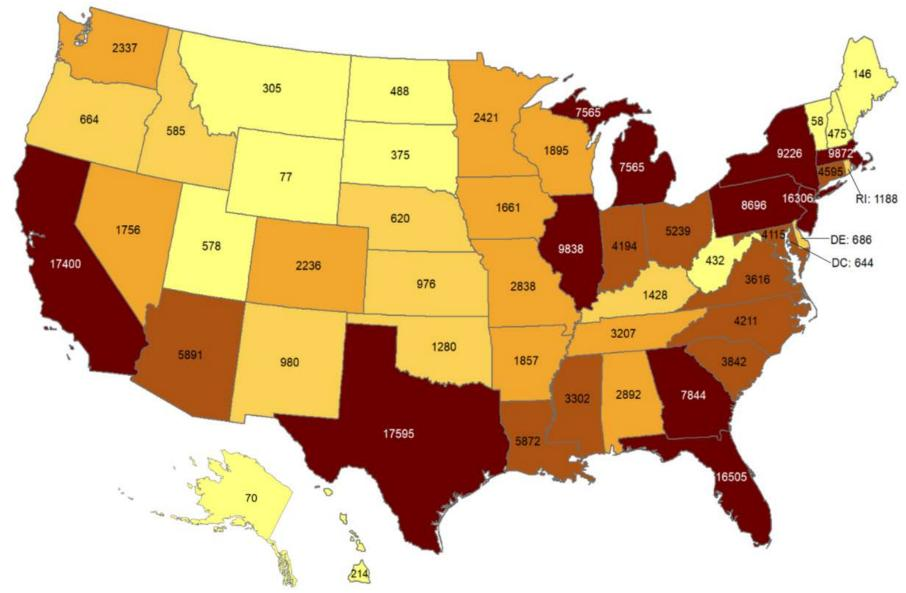
Oklahoma ranks 18 (out of all States and DC) in the cumulative incidence (per 100,000 persons) of reported COVID-19 cases in the US.



Data from CDC. Available at https://www.cdc.gov/covid-data-tracker/index.html Data as of October 28, 2020

Total number of reported COVID-19 deaths

Oklahoma ranks 32 (out of all States and DC) in the total number of reported COVID-19 deaths in the US.



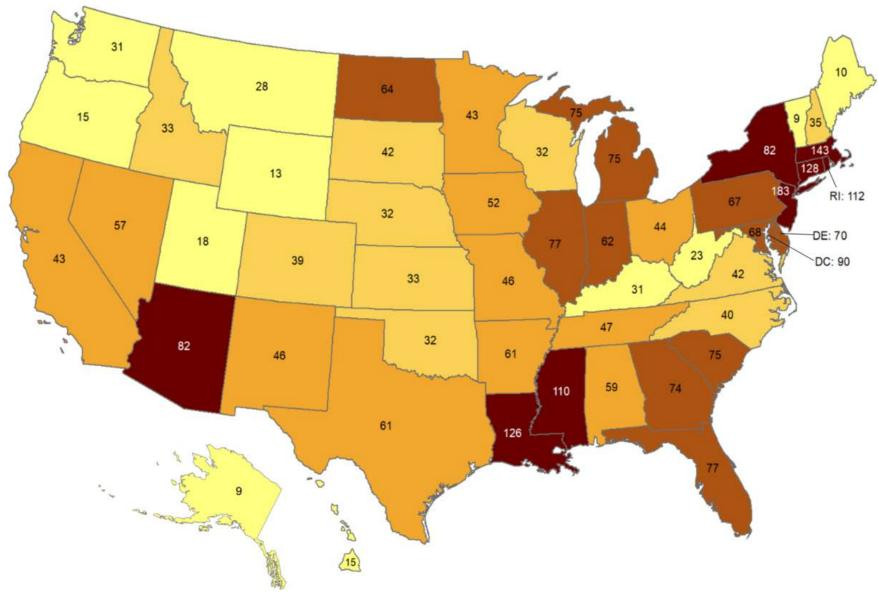
Data from CDC. Available at https://www.cdc.gov/covid-data-tracker/index.html

Data as of October 28, 2020

NOTE: CDC numbers include both Confirmed and Probable cases.

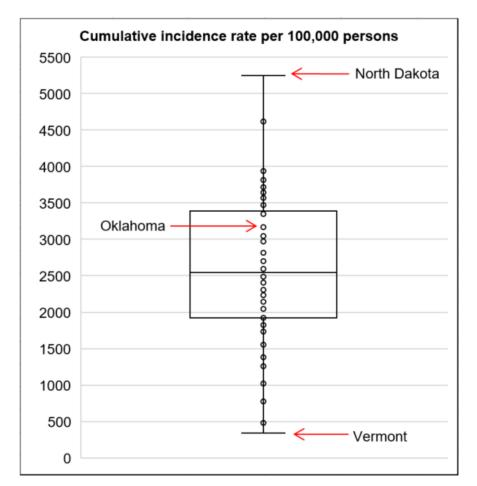
Cumulative death rate of reported COVID-19 cases

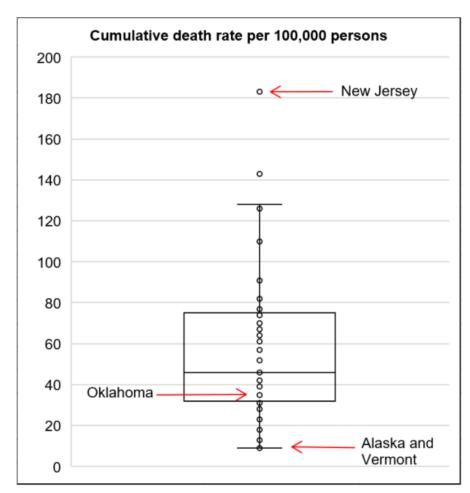
Oklahoma ranks 39 (out of all States and DC) in the cumulative death rate (per 100,000 persons) of reported COVID-19 cases in the US.



Data from CDC. Available at https://www.cdc.gov/covid-data-tracker/index.html
Data as of October 28, 2020

Cumulative incidence and cumulative death rate of reported COVID-19 cases





Interpretation: Oklahoma has cumulative incidence that is **above the median** of the US and cumulative death rate **below the median** of the US.

.....

OKLAHOMA EXCESS DEATH ANALYSIS

- + indicates observed count above threshold
- Predicted number of deaths from all causes
- threshold for excess deaths

Weekly number of deaths (from all causes)

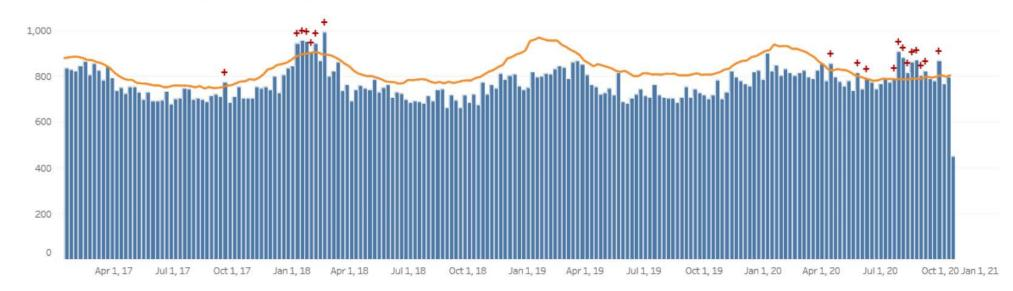


Figure notes: Contains data up to the week-ending date of October 17, 2020. Data in recent weeks are incomplete. Only 60% of the death records are submitted to NCHS within 1-days of the date of death, and completeness varies by jurisdiction.

Source: CDC, National Center for Health Statistics, https://www.cdc.gov/nchs/nvss/vsrr/covid19/excess_deaths.htm#dashboard, Oct 29, 2020 1pm

COVID-19 LTC OR NURSING HOME ASSOCIATED CASES BY COUNTY Status as of Midnight October 28, 2020

County of Residence	Cases	Recovered**	Deaths
Adair	2	2	0
Alfalfa	1	1	0
Atoka	11	8	0
Beaver	1	1	0
Beckham	63	50	1
Blaine	18	12	0
Bryan	122	86	7
Caddo	92	76	12
Canadian	67	59	0
Carter	13	10	1
Cherokee	5	4	0
Choctaw	62	56	1
Cleveland	431	336	50
Coal	3	2	0
Comanche	42	30	5
Cotton	1	1	0
Craig	11	8	0
Creek	91	80	6
Custer	30	23	2
Delaware	92	71	16
Dewey	3	2	1

County of Residence	Cases	Recovered**	Deaths
Ellis	3	3	0
Garfield	119	103	7
Garvin	8	7	0
Grady	57	50	6
Grant	7	4	0
Greer	49	40	6
Harmon	10	10	0
Harper	2	2	0
Haskell	53	47	3
Hughes	9	9	0
Jackson	35	24	1
Jefferson	2	2	0
Johnston	1	1	0
Kay	35	25	0
Kingfisher	84	80	3
Kiowa	6	5	0
Latimer	15	9	0
Le Flore	180	159	12
Lincoln	95	73	19
Logan	16	16	0
Love	3	3	0
Major	5	3	1
Marshall	3	3	0

County of Residence	Cases	Recovered**	Deaths
Mayes	17	16	1
McClain	78	72	4
McCurtain	94	70	15
McIntosh	32	21	3
Murray	14	12	0
Muskogee	141	106	10
Noble	1	1	0
Nowata	34	34	0
Okfuskee	4	4	0
Oklahoma	1230	970	102
Okmulgee	51	51	0
Osage	50	43	6
Ottawa	98	76	3
Pawnee	4	4	0
Payne	87	78	4
Pittsburg	142	126	15
Pontotoc	11	10	0
Pottawatomie	94	79	1
Pushmataha	39	35	4
Roger Mills	2	2	0
Rogers	274	192	39
Seminole	93	84	0
Sequoyah	59	56	2

County of Residence	Cases	Recovered**	Deaths
Stephens	41	26	0
Texas	27	24	2
Tillman	26	24	1
Tulsa	647	530	72
Wagoner	81	69	12
Washington	225	179	33
Washita	9	6	0
Woods	5	5	0
Woodward	53	49	2
Total	5721	4650	491

^{**}Recovered: Currently not hospitalized or deceased and 14 days after onset/report.

COVID-19 LTC OR NURSING HOME ASSOCIATED CASES BY FACILITY Status as of Midnight October 28, 2020

Facility	Cases	Recovered**	Deaths
Aberdeen Heights Assisted Living Community	4	4	0
Accel at Crystal Park	15	9	6
Ada Care Center	3	2	0
Adams PARC Post Acute Recovery Center	93	79	12
Ambassador Manor Nursing Center	8	3	0
Anadarko Nursing & Rehab	30	25	1
Antlers Manor	1	1	0
Arbor House Assisted Living Center - Norman	4	3	1
Arbor House Assisted Living Center of Mustang	1	0	0
Arbor Village	2	2	0
Artesian Home	5	5	0
Ash Street Place	1	1	0
Ashbrook Village	4	4	0
Aspen Health and Rehab	5	5	0
Atoka Manor	8	7	0
Autumn Leaves of Edmond	33	1	0
Autumn Leaves of Southwest Oklahoma City	3	2	1
Autumn Leaves of Tulsa	1	1	0
Avondale Cottage of Pryor	1	1	0
Avonlea Cottage of Seminole	14	13	0
Avonlea Cottage of Shawnee, LLC	9	8	0

Facility	Cases	Recovered**	Deaths
Ayers Nursing Home	3	1	0
Baptist Village of Hugo	59	55	1
Baptist Village of Oklahoma City	28	23	3
Baptist Village of Owasso	9	9	0
Barnsdall Nursing Home	2	2	0
Bartlesville Assisted Living	10	1	0
Bartlesville Health and Rehabilitation Community	93	72	20
Beacon Ridge	4	4	0
Beadles Nursing Home	2	2	0
Beare Manor	1	1	0
Beaver County Nursing Home	1	1	0
Belfair of McAlester	4	4	0
Bell Avenue Nursing Center	10	10	0
Bellarose Senior Living	1	1	0
Bellevue Health and Rehabilitation	41	25	3
Betty Ann Nursing Center	1	0	0
Billings Fairchild Center, Inc	1	1	0
Binger Nursing and Rehabilitation	54	44	10
Blue Ridge Place	1	1	0
Boyce Manor Nursing Home	2	2	0
Bradford Village Healthcare Center: Nursing Home	13	3	1
Brentwood Extended Care & Rehab	3	3	0
Broadway Manor Nursing Home	38	28	4

Facility	Cases	Recovered**	Deaths
Broken Arrow Assisted Living	4	3	0
Broken Arrow Nursing Home, Inc.	5	5	0
Broken Bow Nursing Home	56	41	11
Brookdale Bartlesville North	18	15	3
Brookdale Bartlesville South	8	8	0
Brookdale Broken Arrow	9	7	2
Brookdale Cedar Ridge	2	1	0
Brookdale Chickasha	18	16	2
Brookdale Claremore	1	1	0
Brookdale Durant	26	22	1
Brookdale Edmond Santa Fe	1	1	0
Brookdale Muskogee	13	6	3
Brookdale Norman	1	1	0
Brookdale Stillwater	1	1	0
Brookdale Tulsa 71st and Sheridan	62	48	12
Brookdale Tulsa Midtown	3	0	0
Brookdale Village	2	2	0
Brookdale Weatherford	1	0	0
Brookridge Retirement Community	1	0	0
Brookwood Skilled Nursing and Therapy	4	2	1
Burford Manor	4	4	0
Capitol Hill Skilled Nursing and Therapy	46	38	7
Carnegie Nursing Home, Inc.	1	1	0

Facility	Cases	Recovered**	Deaths
Cedar Creek Nursing Center	2	1	0
Cedar Crest Manor	2	2	0
Cedarcrest Care Center	45	37	6
Center of Family Love	5	5	0
Chandler Therapy & Living Center, LLC	53	43	9
Checotah Nursing Center	1	1	0
Cherokee County Nursing Center	1	1	0
Chickasha Nursing Center, Inc	3	3	0
Chisholm Trail Assisted Living	1	1	0
Choctaw Nation Nursing Home	35	31	4
Cimarron Nursing Center	10	8	1
Claremore Skilled Nursing and Therapy	3	2	0
Cleveland Manor Nursing & Rehab	1	1	0
Clinton Therapy & Living Center	1	1	0
Colonial Manor II	10	10	0
Colonial Manor Nursing Home	19	17	0
Colonial Park Manor, LLC	3	3	0
Colonial Terrace Care Center	1	1	0
Community Health Care of Gore	2	2	0
Community Health Center	6	3	0
Copp's Residential Care, Inc	1	1	0
Cordell Christian	3	3	0
Corn Heritage Village and Rehab	7	5	0

Facility	Cases	Recovered**	Deaths
Corn Heritage Village and Rehab of Weatherford	16	11	2
Cottonwood Creek Skilled Nursing & Therapy	1	1	0
Country Club Care	6	3	0
Country Club at Woodland Hills	7	6	0
Countryside Estates	2	2	0
Countrywood Assisted Living and Memory Care	3	2	0
Covenant Living at Inverness	7	6	1
Coweta Manor Nursing Home	63	52	11
Creekside Village	1	1	0
Cross Timbers Nursing and Rehabilitation	35	21	0
Crossroads Residential Care	2	0	0
Dr W F & Mada Dunaway Manor	10	10	0
Drumright Nursing Home	1	1	0
Eastgate Village Retirement Center	50	45	2
Eastwood Manor	2	2	0
Edith Kassanavoid Gordon Assisted Living Center	1	1	0
Edmond Healthcare Center	45	36	8
El Reno Post-Acute Rehabilitation Center	1	1	0
Elk City Nursing Center	3	3	0
Elk Crossing	10	1	0
Elkwood Assisted Living and Memory Care	20	14	1
Elmbrook Home	1	1	0
Elmwood Manor Nursing Home	10	10	0

Facility	Cases	Recovered**	Deaths
Emerald Care Center Claremore	86	73	6
Emerald Care Center Midwest	13	7	0
Emerald Care Center Southwest LLC	49	46	2
Emerald Care Center Tulsa	6	6	0
Emerald Square Assisted Living Community	3	3	0
English Village Manor	5	4	0
Enid Senior Care	2	2	0
Epworth Villa Health Services	17	16	1
Eufaula Manor Nursing and Rehabilitation Center	16	12	1
Fairfax Manor	2	2	0
Fairmont Skilled Nursing and Therapy	76	72	4
Fairview Fellowship Home for Senior Citizens, Inc	2	2	0
Family Care Center of Fairland	2	2	0
Family Care Center of Kingston	2	2	0
Featherstone Assisted Living Community of Moore	36	31	4
First Shamrock Care Center	3	3	0
Forest Hills Care and Rehabilitation Center	3	3	0
Forrest Manor Nursing Center	6	6	0
Fort Gibson Nursing Home	2	2	0
Fountain View Manor, Inc	3	3	0
FountainBrook Assisted Living and Memory Support	5	5	0
Four Seasons Rehabilitation & Care	5	3	0
Franciscan Villa	81	70	11

Facility	Cases	Recovered**	Deaths
Garland Road Nursing and Rehab Center	3	2	0
Gatesway Foundation, Inc	3	3	0
Glade Avenue Assisted Living	1	1	0
Glade Avenue South	6	2	2
Glenhaven Retirement Village	18	16	2
Glenwood Healthcare	9	7	2
Golden Oaks Village	27	21	5
Grace Living Center - Clinton	1	1	0
Grace Living Center - Jenks	13	8	3
Grace Living Center - Norman	86	73	12
Gracewood Health and Rehab	41	31	6
Grand Lake Villa	13	10	0
Green Country Care Center	19	16	3
Green Country Village Assisted Living Center	2	2	0
Greenbrier Nursing Home	8	8	0
Greenbrier Village Residential Living, LLC	1	1	0
Gregston Nursing Home, Inc.	3	3	0
Grove Nursing Center	82	66	16
Harrah Nursing Center	8	8	0
Haskell County Nursing Center, Inc	51	45	3
Hays House	21	21	0
Heartsworth Center for Nursing and Rehabilitation	8	6	0
Heartsworth House Assisted Living	1	1	0

Facility	Cases	Recovered**	Deaths
Heatheridge Residential Care Center	1	1	0
Heavener Nursing & Rehab	51	42	7
Hennessey Nursing & Rehab	73	71	2
Henryetta Community Skilled Healthcare & Rehab	2	2	0
Hensley Nursing & Rehab	26	19	1
Heritage Assisted Living	3	3	0
Heritage Community	17	14	2
Heritage Hills Living & Rehabilitation Center	1	1	0
Heritage Manor	29	28	1
Heritage Villa Nursing Center	10	8	0
Heritage Village Nursing Home	2	2	0
Heritage at Brandon Place Health and Rehabilitation	41	34	4
Highland Park Health Care	2	2	0
Hill Nursing Home, Inc	15	13	1
Hillcrest Manor Nursing Center	1	1	0
Hillcrest Nursing Center	19	18	1
Holiday Heights Nursing Home	1	1	0
Homestead of Bethany, LLC	5	5	0
Homestead of Owasso	1	1	0
Ignite Medical Resort Norman, LLC	44	33	6
Ignite Medical Resort OKC	90	79	11
Iris Memory Care of Edmond	6	6	0
John H. Johnson Care Suites	3	3	0

Facility	Cases	Recovered**	Deaths
Kenwood Manor	18	16	1
Lake Country Nursing Center	3	3	0
Lake Drive Care and Rehabilitation Center	39	39	0
Lakeland Manor, Inc	9	7	0
Lakeview Nursing & Rehab	17	12	2
Landmark of Midwest City Rehabilitation and Nursing	38	27	4
Legacy Village of Stillwater	1	1	0
Legend at 71st St	8	4	0
Legend at Council Road	2	2	0
Legend at Mingo Road	3	2	0
Legend at Rivendell	50	43	4
Leisure Village Health Care Center	9	9	0
Lexington Nursing Home	5	3	0
Lindsay Nursing & Rehab	1	1	0
Linwood Village Nursing & Retirement Apts	13	13	0
Lyndale at Edmond	1	1	0
Magnolia Creek Skilled Nursing and Therapy	5	1	0
Mangum Skilled Nursing and Therapy	54	45	6
Maple Lawn Nursing and Rehabilitation	18	13	0
Maplewood Care Center	6	6	0
McAlester Nursing & Rehab	13	12	1
McCall's Chapel School, Inc #11	2	2	0
McCall's Chapel School, Inc #13	1	1	0

Facility	Cases	Recovered**	Deaths
McCall's Chapel School, Inc #4	1	1	0
McCall's Chapel School, Inc #7	1	1	0
McCall's Chapel School, Inc #8	1	1	0
McCall's Chapel School, Inc #9	1	1	0
McMahon-Tomlinson Nursing Center	10	7	1
Meadow Brook Residential Care	26	24	0
Meadowbrook Nursing Center	1	1	0
Meadowlake Estates	74	60	1
Meadowlakes Retirement Village	1	1	0
Medical Park West Rehabilitation	3	1	1
Medicallodges Dewey	3	2	0
Meeker Nursing Center	33	22	9
Memorial Heights Nursing Center	24	17	3
Memorial Nursing Center	24	22	1
Memory Care Center at Emerald	4	4	0
Meridian Nursing Home	3	3	0
Miami Nursing Center, LLC	71	51	2
Mid-Del Skilled Nursing and Therapy	3	0	0
Mitchell Manor	51	49	2
Monroe Manor	1	0	0
Montereau, Inc Assisted Living	3	3	0
Montereau, Inc LTC/SNF	3	3	0
Montevista Rehabilitation and Skilled Care	2	2	0

Facility	Cases	Recovered**	Deaths
Mooreland Heritage Manor	21	20	0
Muskogee Nursing Center	10	5	0
New Hope Retirement & Care Center	1	1	0
Noble Health Care Center	8	8	0
North County Center for Nursing and Rehabilitation	1	1	0
North Winds Living Center	1	1	0
Northhaven Place	10	9	0
Northwest Nursing Center	1	1	0
Oak Hills Living Center	11	9	1
Oakridge Home	1	1	0
Oakridge Nursing Center	51	42	4
Oklahoma Methodist Manor	17	14	2
Oklahoma Veterans Center, Claremore Division	189	119	35
Oklahoma Veterans Center, Clinton Division	4	3	0
Oklahoma Veterans Center, Lawton-Ft. Sill Division	6	6	0
Oklahoma Veterans Center, Norman Division	69	38	13
Oklahoma Veterans Center, Sulfur Division	10	8	0
Oklahoma Veterans Center, Talihina Division	22	8	2
Osage Nursing Home, LLC	4	4	0
Oxford Glen at Owasso	3	3	0
Pleasant Valley Health Care Center	3	2	0
Pocola Health & Rehab	56	53	3
Ponca City Nursing and Rehabilitation	9	9	0

Facility	Cases	Recovered**	Deaths
Prairie House Assisted Living & Memory Care	2	1	0
Primrose Retirement Community of Shawnee	10	9	0
Primrose Retirement Community of Stillwater	2	2	0
Purcell Care Center, LLC	10	8	1
Quail Creek Senior Living	22	18	4
Quail Ridge Living Center, Inc (Colcord, OK)	4	4	0
Quail Ridge Senior Living	24	17	6
Quinton Manor Nursing Home	8	8	0
Rainbow Health Care Community: Nursing Home	64	56	4
Rambling Oaks (Norman)	22	17	2
Rambling Oaks Courtyard Assisted Living & Memory Care	1	1	0
Ranch Terrace Nursing Home	5	4	0
Ranchwood Nursing Center	20	18	0
River Oaks Skilled Nursing	1	1	0
Riverside Health Services LLC	2	2	0
Robert M Greer Center	1	1	0
Rolling Hills Care Center	1	1	0
Ruth Wilson Hurley Manor	2	1	0
Saint Simeons Episcopal Home	15	14	0
Sand Springs Nursing and Rehabilitation	4	4	0
Seiling Nursing Center	3	2	1
Seminole Care and Rehabilitation Center	73	66	0
Seminole Pioneer Nursing Home	1	0	0

Facility	Cases	Recovered**	Deaths
Senior Suites Healthcare	6	5	1
Senior Village	1	1	0
Sequoyah East Nursing Center, LLC	13	13	0
Sequoyah Manor	36	34	1
Sequoyah Pointe Living Center	3	3	0
Shady Rest Care Center	2	2	0
Share Medical Center	2	2	0
Shattuck Nursing Center	3	3	0
Shawn Manor Nursing Home	1	1	0
Shawnee Colonial Estates Nursing Home	27	17	1
Sienna Extended Care & Rehab	33	32	1
Skiatook Nursing Home	40	34	6
South Park East	44	41	1
South Pointe Rehabilitation and Care Center	170	149	10
Southbrook Healthcare, Inc.	3	2	1
Southern Hills Rehabilitation Center	67	56	10
Southern Oaks Care Center	1	1	0
Southern Plaza Assisted Living and Memory Care	25	24	0
Southern Pointe Living Center	40	15	2
Spanish Cove Housing Authority	6	6	0
Spiro Nursing Home, Inc.	33	33	0
St. Ann's Skilled Nursing and Therapy	73	59	12
St. Katharine Drexel Retirement Center	6	3	0

Facility	Cases	Recovered**	Deaths
Storey Oaks	36	2	0
Summers Healthcare, LLC	4	4	0
Sunset Estates of Purcell	65	61	2
Tamarack Retirement Center	18	14	1
Teal Creek Assisted Living & Memory Care	3	3	0
Tealridge Assisted Living	6	6	0
Ten Oaks Place	1	1	0
The Arbors Assisted Living Center	6	5	0
The Chateau	3	3	0
The Commons	37	37	0
The Cottage Extended Care	9	8	1
The Courtyards at Claremore Assisted Living	2	2	0
The Courtyards at Magnolia Creek	6	5	0
The Fountains at Canterbury Health Center	11	10	0
The Gardens	1	1	0
The Gardens at Rivermont	1	1	0
The Golden Rule Home	41	39	0
The Health Center at Concordia	14	11	0
The Health Center at Concordia ALC	1	0	0
The Highlands at Owasso	14	10	0
The King's Daughters & Sons Nursing Home	7	7	0
The Lakes	1	1	0
The Linden at Stonehaven Square	8	4	4

Facility	Cases	Recovered**	Deaths
The Living Center	23	16	2
The Mansion at Waterford	20	18	2
The Neighborhoods at Baptist Village of Elk City	6	5	0
The Oaks Healthcare Center	2	2	0
The Parke Assisted Living	3	3	0
The Regency Skilled Nursing and Therapy	2	2	0
The Renaissance of Stillwater - Assisted Living	1	1	0
The Springs Skilled Nursing and Therapy	18	10	1
The Timbers Skilled Nursing and Therapy	30	27	3
The Veraden	1	1	0
The Villages at Southern Hills	62	50	8
The Wilshire Skilled Nursing and Therapy	3	3	0
The Wolfe Living Center at Summit Ridge	10	7	1
Touchmark at Coffee Creek	1	1	0
Town of Vici Nursing Home	2	2	0
Tulsa Assisted Living and Memory Care	2	2	0
Tulsa Nursing Center	27	24	1
Tuscany Village Nursing Center	18	17	1
Tuttle Care Center	22	20	2
University Park Skilled Nursing & Therapy	2	2	0
University Village	12	10	0
Via Christi Village Ponca City	5	5	0
Vian Nursing & Rehab, LLC	8	6	1

Facility	Cases	Recovered**	Deaths
Victorian Estates	2	2	0
Village Health Care Center	11	11	0
Village Lodge of Ardmore Village	1	1	0
Village at Oakwood	4	3	1
Village on the Park	37	30	6
Wagoner Health & Rehab	6	6	0
Walnut Grove Living Center	65	52	12
Warr Acres Nursing Center	12	9	1
Washita Valley Living Center	2	1	0
Weatherwood Assisted Living and Memory Care	1	1	0
Wellington Parke, LLC	1	1	0
West Wind Assisted Living	2	1	0
Westbrook Gardens	3	2	1
Westbrook Healthcare, Inc	1	1	0
Westhaven Nursing Home	71	63	2
Westview Cottages	4	4	0
Wildewood Skilled Nursing and Therapy	3	3	0
Wilkins Health and Rehabilitation Community	11	9	0
Willow Haven Nursing Home	16	7	0
Willow Park Health Care Center	15	8	4
Willowood at Mustang Assisted Living and Memory Care	1	1	0
Windridge Nursing and Rehabilitation Center	14	11	1
Windsor Hills Nursing Center	1	1	0

Facility	Cases	Recovered**	Deaths
Woodland Park Home, Inc	5	4	0
Woodlands Skilled Nursing & Therapy	1	1	0
Woodward Skilled Nursing and Therapy	31	28	2
York Manor Nursing Home	1	1	0
Zarrow Pointe	6	6	0
Total	5721	4650	491

^{**}Recovered: Currently not hospitalized or deceased and 14 days after onset/report.

ACKNOWLEDGEMENT

The weekly report is made by possible through the efforts of county and city public health and healthcare professionals.

.....

NOTES

Every effort is made to ensure accuracy and the data is up-to-date for the time period reported.

For daily updates on COVID-19, please visit https://coronavirus.health.ok.gov/

DISCLAIMER

The purpose of publishing aggregated statistical COVID-19 data through the OSDH Dashboard, the Executive Order Report, and the Weekly Epidemiology and Surveillance Report is to support the needs of the general public in receiving important and necessary information regarding the state of the health and safety of the citizens of Oklahoma. These resources may be used only for statistical purposes and may not be used in any way that would determine the identity of any reported cases.