OKLAHOMA COVID-19 WEEKLY REPORT

Weekly Epidemiology and Surveillance Report October 30 – November 5, 2020



PURPOSE To provide up-to-date weekly epidemiological data on COVID-19 in Oklahoma.

SNAPSHOT

	Oct 30-Nov 5	Change ¹	Total
Cases	9,680	25.6%	129,873
Recovered cases ²	7,776	1.3%	111,695
Deaths	107	25.9%	1,413

1. Change from the week of Oct 23-29, 2020.

2. Currently not hospitalized or deceased and 14 days after onset/report.

KEY POINTS

- **9,680** cases were reported in the past week 25.6% increase from the week before (Oct 23-29).
- **107** deaths were reported in the past week 25.9% increase from the week before (Oct 23-29).
- 9,338 (7.2%) cases have been hospitalized
- **1,705,067** specimens have been tested in total

<u>CAS</u>	<u>SES</u>	DEA	<u>THS</u>
Persons aged 50 and over	Females	Persons aged 50 and over	Males
33%	52%	96%	57%
of cases	of cases	of deaths	of deaths

The average age of cases was **40** years.

The youngest case was **less than a year old** and the oldest case was **100+ years**.

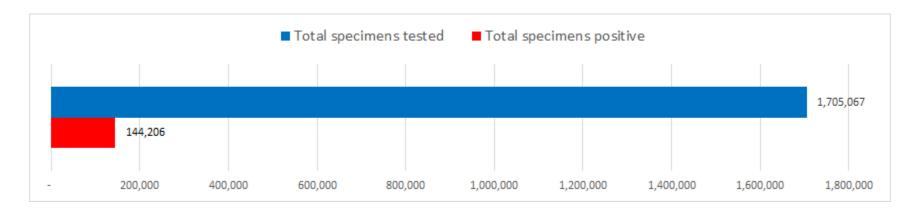
The average age of individuals who died was 75 years.

The youngest individual to die from COVID-19 was **less** than 15 years and the oldest was **100+ years**.

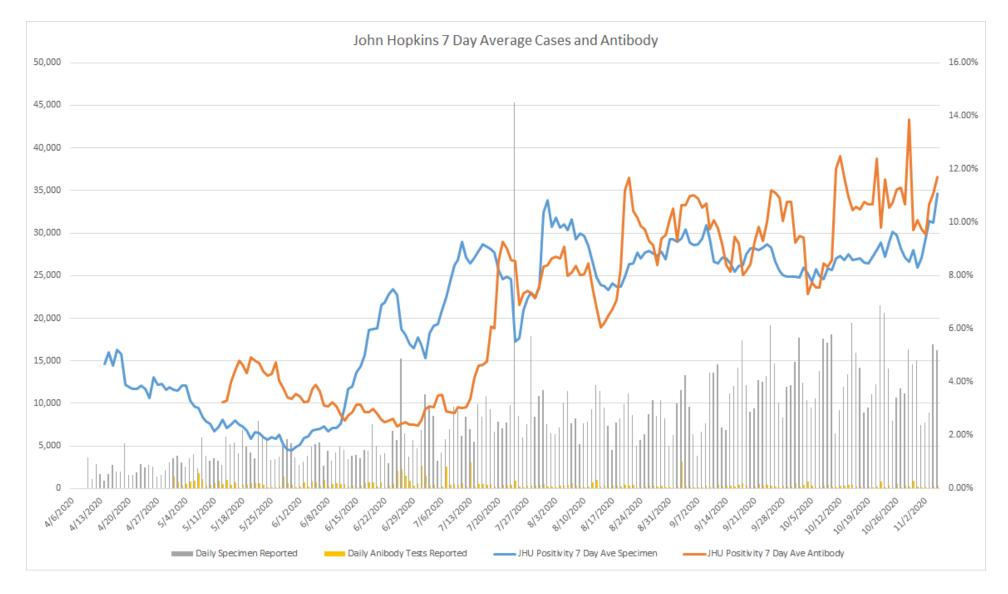
DISEASE TESTING

	Oct 30 – Nov 5	Total Number
Specimens tested ¹ , count	86,941	1,705,067
Specimens positive, count	10,137	144,206
Percent positive	11.7%	8.5%
Johns Hopkins positivity %	11.1%	7.7%
Antibody tested, count	2,023	91,240
Antibody positive, count	236	5,285
Antibody percent positive	11.7%	5.8%

1. Includes state and private laboratories. Note: Specimen counts may not reflect unique individuals.



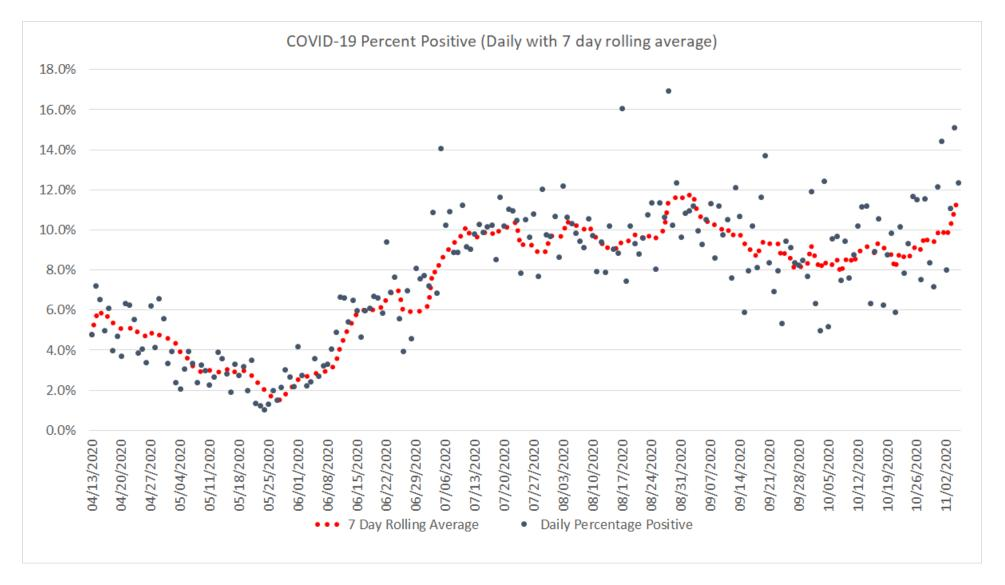
JOHNS HOPKINS 7 DAY AVERAGE POSITIVITY RATE FOR SPECIMEN AND ANTIBODY CASES



Oklahoma, November 5, 2020

Note: On July 24, 2020 fourteen labs began reporting to OSDH that had been testing since May 18, 2020.

COVID-19 TESTS DAILY PERCENT POSITIVE WITH 7 DAY ROLLING AVERAGE



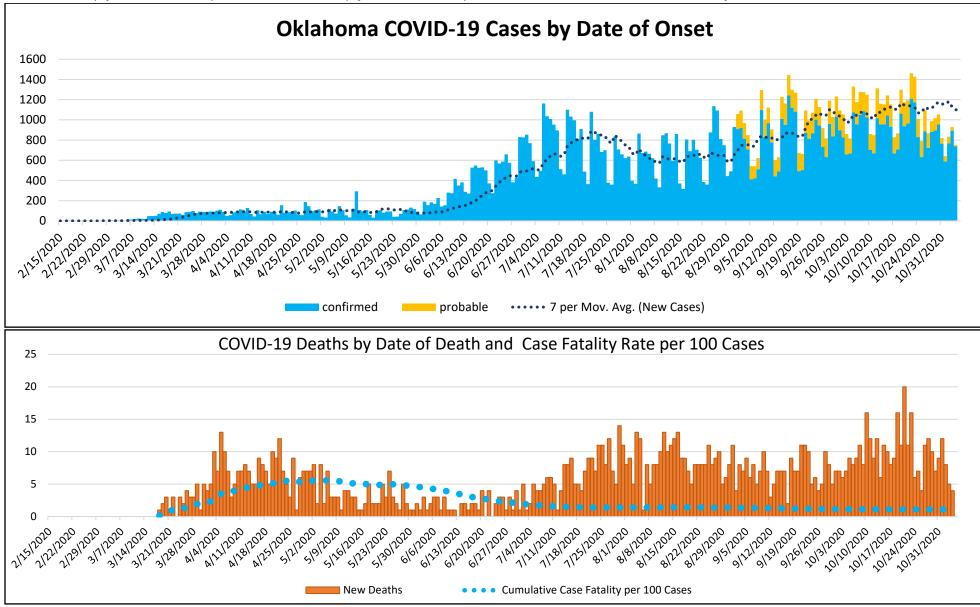
Oklahoma, November 5, 2020

EPIDEMIOLOGICAL ESTIMATES

	Estimate	Notes / Interpretation
Cases		
Cumulative incidence*	3,293.7 (per 100,000 persons)	From March 7 to November 5, there were about 3,293 (per 100,000) new cases of COVID-19 in Oklahoma.
Absolute change in cumulative incidence from previous week	50.0 (per 100,000 persons)	Compared to October 23 – October 29 there were 50 (per 100,000) more cases of COVID-19 reported in Oklahoma during the past week (Oct 30– Nov 5).
Disease Severity		
Case-fatality risk (crude)	1.1%	The estimate is not adjusted for the lag time from reporting to death (i.e., delay between the time someone dies and the time their death is reported). The fatality estimate could be lower due to cases that were undiagnosed or had milder symptoms.
Cumulative Hospitalization rate (overall)	236.8 (per 100,000 persons)	About 236 people per 100,000 have ever been hospitalized for COVID-19 during this outbreak.

CASES AND DEATHS

New cases (by date of onset) and new deaths (by date of death) of COVID-19 in Oklahoma, February–November 2020



Please note the different axes for new cases (top—from 0 to 1,600 for new cases) and new deaths (bottom—from 0 to 25 for new deaths). Additionally, a 7 day lag has been applied to the trend line based on information collected to-date for 7/19 and 7/25 where within 7 days of onset date approximately 80% of the cases had been reported.

	Cas			aths	Cumulative Incidence Rate ²	Cumulative Mortality Rate ²	
	count (%) ¹ count (%) ¹			wortanty Rate-			
Oklahoma	129,8	129,873		413	3,293.7	35.8	
Gender							
Male	62,131	(47.8)	806	(57.0)	3,181.2	41.3	
Female	67,742	(52.2)	607	(43.0)	3,404.1	30.5	
Unknown	0	(0.0)	0	(0.0)			
Age group							
Under 1- 4	2,404	(1.9)	0	(0.0)	923.1	0.0	
5-14	7,460	(5.7)	1	(0.1)	1,386.9	0.2	
15-24	25,270	(19.5)	2	(0.1)	4,698.5	0.4	
25-34	22,183	(17.1)	12	(0.8)	4,083.6	2.2	
35-44	20,640	(15.9)	24	(1.7)	4,208.9	4.9	
45-54	18,061	(13.9)	59	(4.2)	3,923.7	12.8	
55-64	15,302	(11.8)	175	(12.4)	3,101.1	35.5	
65-74	10,199	(7.9)	370	(26.2)	2,843.8	103.2	
75-84	5,626	(4.3)	382	(27.0)	2,997.2	203.5	
85+	2,727	(2.1)	388	(27.5)	3,725.6	530.1	
Unknown	1	(0.0)					
Race							
American Indian or Alaska Native	12,941	(10.0)	126	(8.9)	4,212.8	41.0	
Asian or Pacific Islander	3,443	(2.7)	25	(1.8)	3,888.1	28.2	
Black or African American	8,679	(6.7)	85	(6.0)	3,016.9	29.5	
Multiracial/Other	4,986	(3.8)	46	(3.3)	1,205.1	11.1	
White	75,474	(58.1)	1024	(72.5)	2,652.0	36.0	
Unknown	24,350	(18.7)	107	(7.6)			
Ethnicity		•		• •			
Hispanic or Latino	19,322	(14.9)	84	(5.9)	4,503.1	19.6	
Not Hispanic or Latino	82,329	(63.4)	1151	(81.5)	2,342.9	32.8	
Unknown	28,222	(21.7)	178	(12.6)	·		
1. Percentages may not add up to 100 due to rounding.	•	. ,		. ,			

DEMOGRAPHIC INFORMATION AS OF NOVEMBER 5, 2020

1. Percentages may not add up to 100 due to rounding.

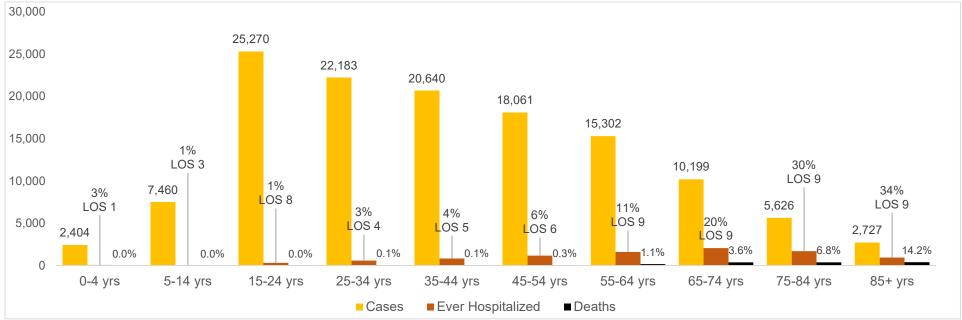
2. Rate per 100,000 population

AGE DISTRIBUTION OF NEW CASES/DEATHS FROM OCTOBER 30 - NOVEMBER 5*

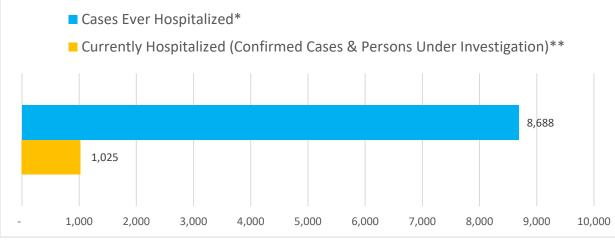
Age group	New Cases	Percentage	New Deaths	Percentage
Under 1-4	-17	-0.2%	0	0.0%
5-14	629	6.5%	0	0.0%
15-24	1594	16.5%	0	0.0%
25-34	1689	17.4%	1	0.9%
35-44	1605	16.6%	1	0.9%
45-54	1497	15.5%	3	2.8%
55-64	1224	12.6%	12	11.2%
65-74	841	8.7%	25	23.4%
75-84	448	4.6%	29	27.1%
85+	170	1.8%	36	33.6%

Data are preliminary and are subject to change as cases are processed.

CUMULATIVE CASES, PERCENT HOSPITALIZED, AVERAGE LENGTH OF STAY (AUGUST CASES) AND DEATHS BY AGE GROUP



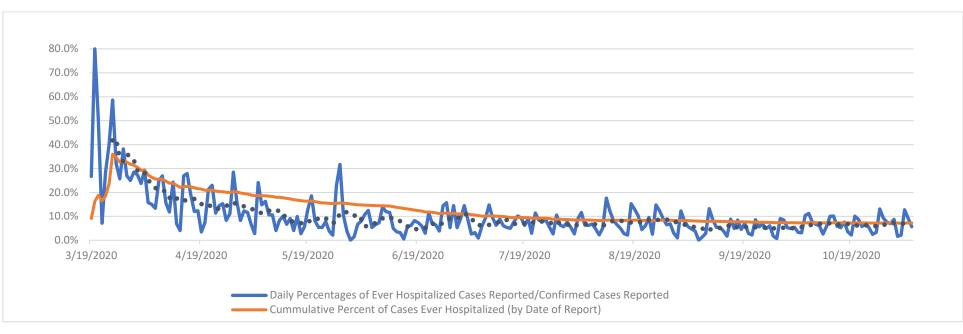
HOSPITALIZATIONS



*Ever hospitalized includes discharged, deceased, currently hospitalized and recovered as of 11/5/2020. **Source OSDH Beds Survey. Note, facility response rate of 97% on 11/5/2020 **9,338 Ever Hospitalized Cases** (includes discharged, deceased, currently hospitalized and recovered).

Average age of cases hospitalized: 61.4

Average age of cases not hospitalized: 38.7



PERCENT OF CASES EVER HOSPITALIZED (by date of report)

Source: OSDH Acute Disease Registry

AT-RISK SETTINGS HEALTHCARE & NON-HEALTHCARE

Status	Non-Healthcare Worker count (%)*	Healthcare Worker count (%)*
Active	16,278 (13.2)	487 (7.4)
Deceased	1,400 (1.1)	13 (0.2)
Recovered	105,603 (85.7)	6,092 (92.4)
Total	123,281	6,592

CORRECTIONAL FACILITIES¹

	Cases (%)*	Deaths (%)*
Inmates	3,459 (83.3)	22 (91.7)
Staff	693 (16.7)	2 (8.3)
Total	4,152	24

¹Correctional facilities include prisons, jails, and juvenile detention center

LONG TERM CARE (LTC) FACILITIES²

	Cases (%)*	Deaths (%)*
Residents	3,796 (63.2)	516 (99.2)
Staff	2,210 (36.8)	4 (0.8)
Total	6,006	520

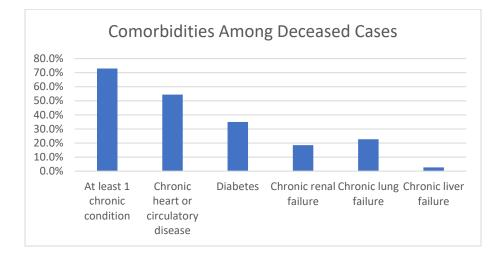
²Long term care facility or nursing home.

Detailed counts of LTC Cases by County and Facility can be found at the end of this report.

COMORBIDITIES AMONG DECEASED CASES

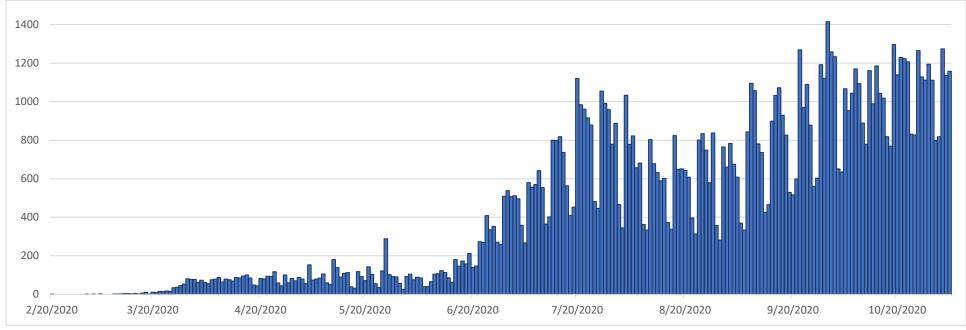
Comorbidities	Number (%)
At least 1 chronic condition ³	1,032 (73.0)
Chronic heart or circulatory disease	770 (54.5)
Diabetes	495 (35.0)
Chronic renal failure	261 (18.5)
Chronic lung failure	320 (22.6)
Chronic liver failure	38 (2.7)

³Chronic conditions include; chronic heart or circulatory disease, diabetes, chronic lung failure, chronic liver failure and renal failure.



RECOVERED CASES

Distribution of recovered cases of COVID-19, March - November 2020, Oklahoma

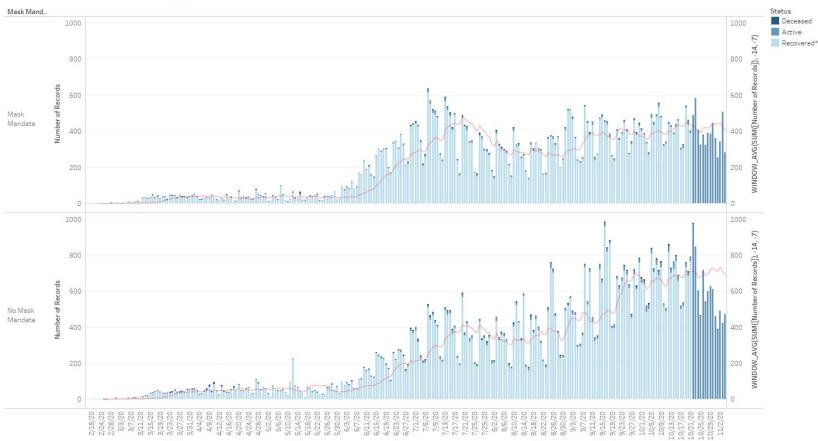


Note: A recovered case is an individual currently not hospitalized or deceased AND 14 days after the onset of symptoms

IMPACT OF MASK MANDATES

	7 Day Ave	erage Numb	Percent Change 8/1 to	Percent Change 9/1 to				
	1-Aug	1-Sep	15-Sep	1-Oct	15-Oct	1-Nov	11/1	11/1
Mask	328.6	290.6	395.8	373.3	427.1	441.1	34%	52%
per 100,000 Pop'l	20.4	18.0	24.6	23.2	26.5	27.4	34%	5270
No Mask	341	406.3	475.4	660.1	682.6	711.5	1000/	750/
per 100,000 Pop'l	14.5	17.3	20.3	28.1	29.1	30.3	109%	75%
Mask vs No Mask Per capita difference	40%	4%	21%	-18%	-9%	-10%		

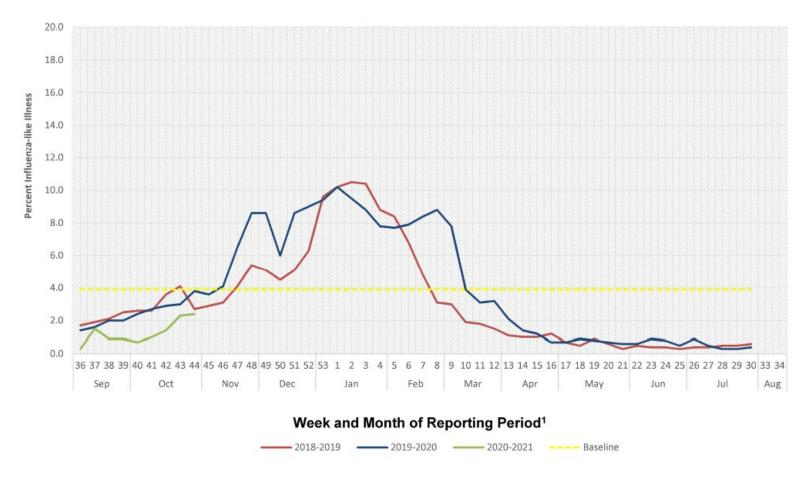
Status by Date of Onset as of 11/5/2020



The trends of sum of Number of Records and WINDOW_AVG(SUM([Number of Records]), -14, -7) for Event Dt Day broken down by Mask Mandate. For pane Sum of Number of Records: Color shows details about Status. The view is filtered on Status, which keeps Active, Deceased and Recovered*.

SYMPTOMS CRITERIA

WEEKLY PERCENT OF INFLUENZA-LIKE ILLNESS BASED ON TOTAL PATIENT VISITS TO SENTINEL CLINICIANS, OKLAHOMA VIRAL RESPIRATORY ILLNESS SURVEILLANCE SYSTEM, 2018-2021



1These units correspond to the number of weeks in a year and allow for a comparison between multiple seasons.

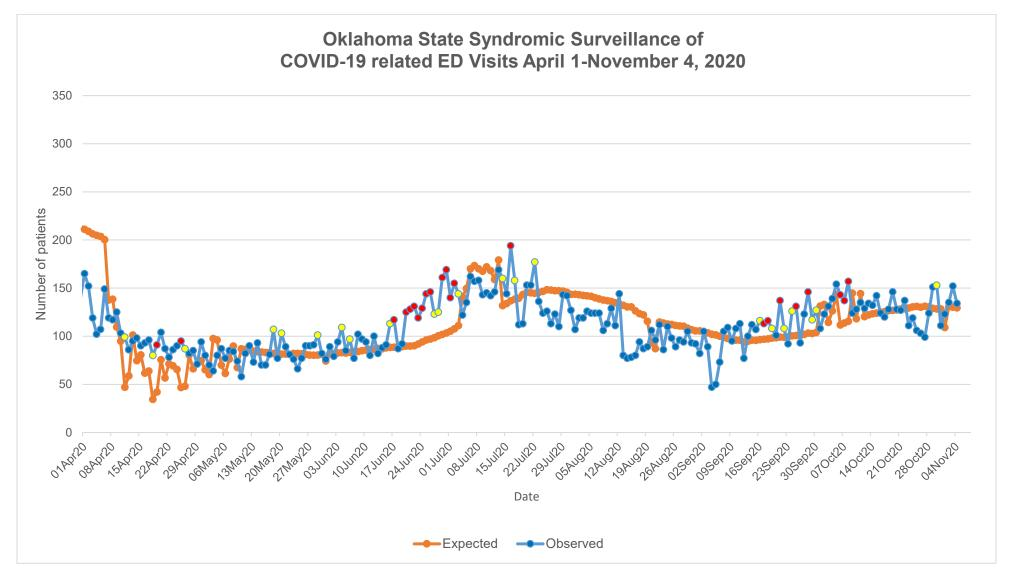
Interpretation: Data on Influenza-Like Illness (ILI) increased slightly to 2.4% of outpatient visits exhibiting fever with cough or sore throat. This week's value of 2.4% is below Oklahoma's baseline ILI of 3.9%.

Note: Data current up to October 31, 2020 (Week 44).

Source: <u>https://oklahoma.gov/content/dam/ok/en/health/health2/aem-documents/prevention-and-preparedness/acute-disease-service/disease-information/flu-view</u>

COVID-19 Weekly Epidemiology Report / October 30 – November 5, 2020 / Updated November 5, 2020

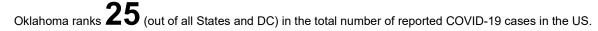
COVID-19 RELATED EMERGENCY DEPARTMENT VISITS

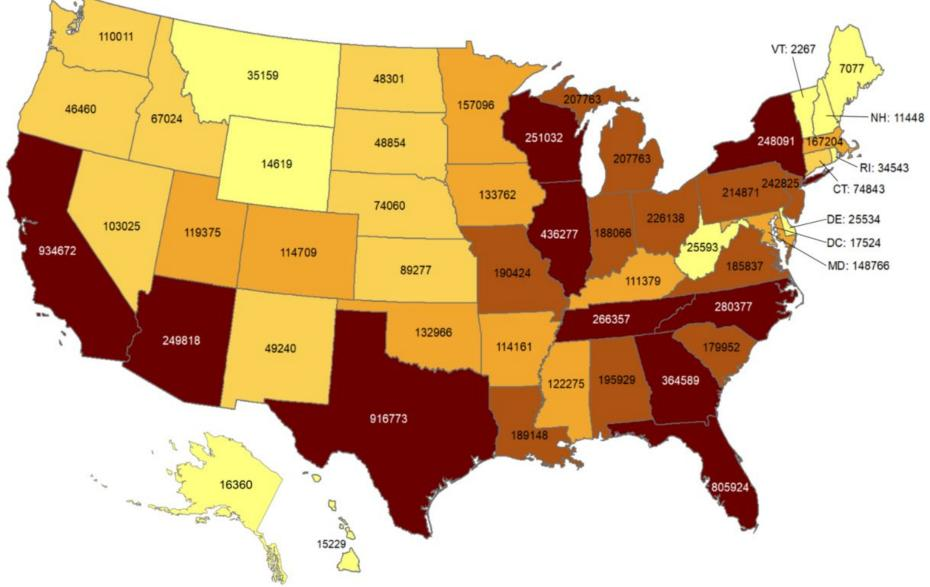


Interpretation: Data from syndromic surveillance shows that the number of COVID-19 related emergency department visits has been within the expected range for the past 2 weeks as indicated by the blue dots on the observed line.

OKLAHOMA IN COMPARISON

Total number of reported COVID-19 cases

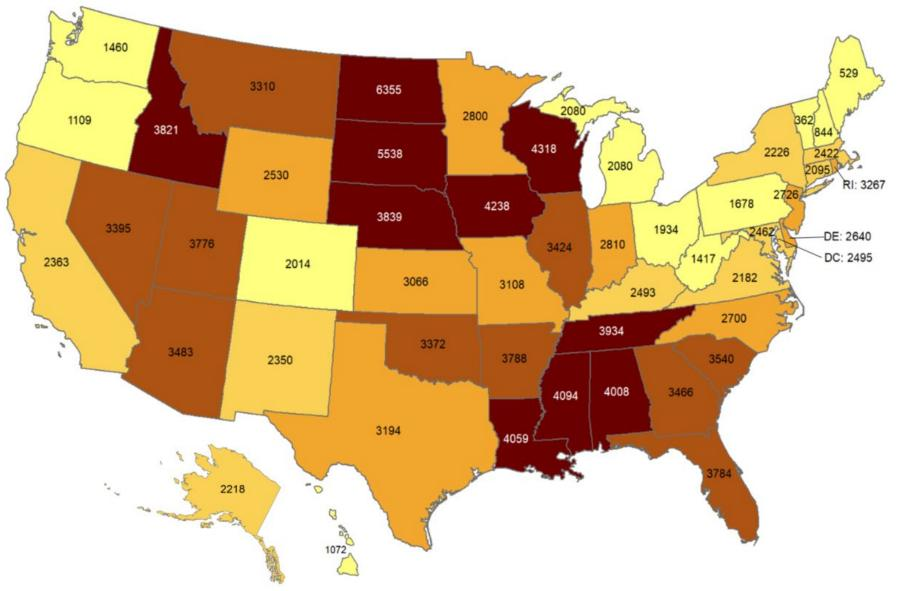




Data from CDC. Available at <u>https://www.cdc.gov/covid-data-tracker/index.html</u> Data as of November 4, 2020

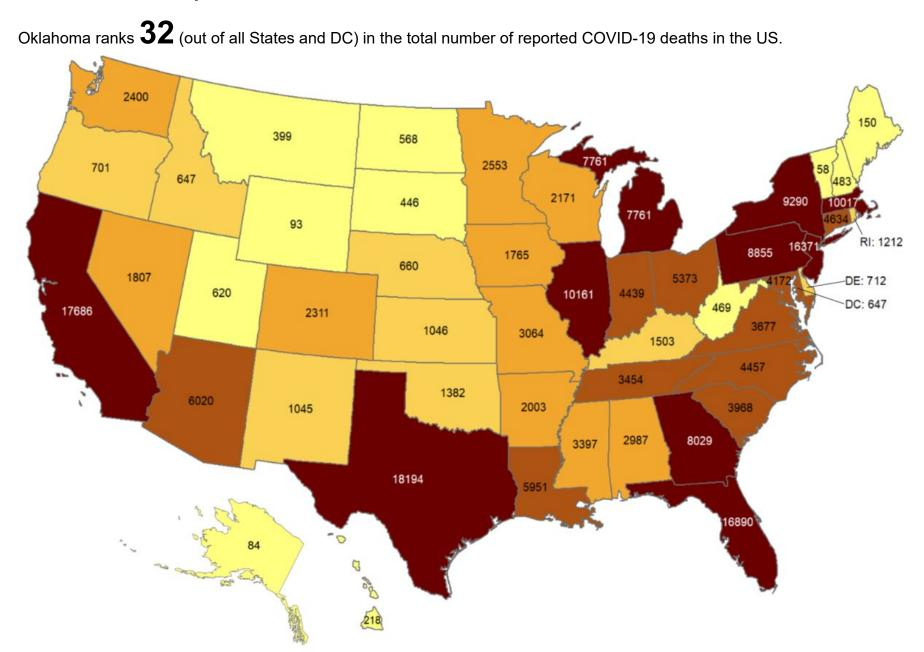
Cumulative incidence of reported COVID-19 cases

Oklahoma ranks **19** (out of all States and DC) in the cumulative incidence (per 100,000 persons) of reported COVID-19 cases in the US.



Data from CDC. Available at <u>https://www.cdc.gov/covid-data-tracker/index.html</u> Data as of November 4, 2020

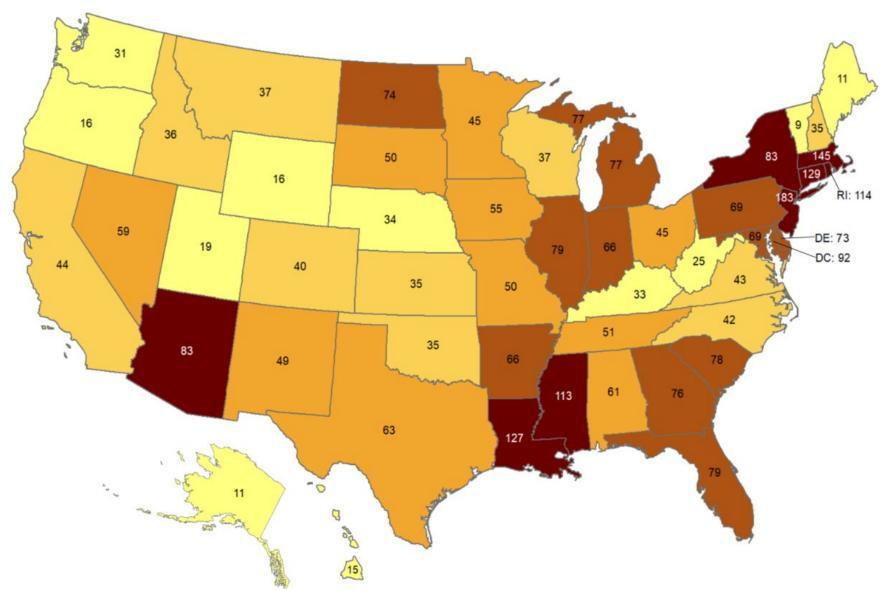
Total number of reported COVID-19 deaths



Data from CDC. Available at <u>https://www.cdc.gov/covid-data-tracker/index.html</u> Data as of November 4, 2020 NOTE: CDC numbers include both Confirmed and Probable cases.

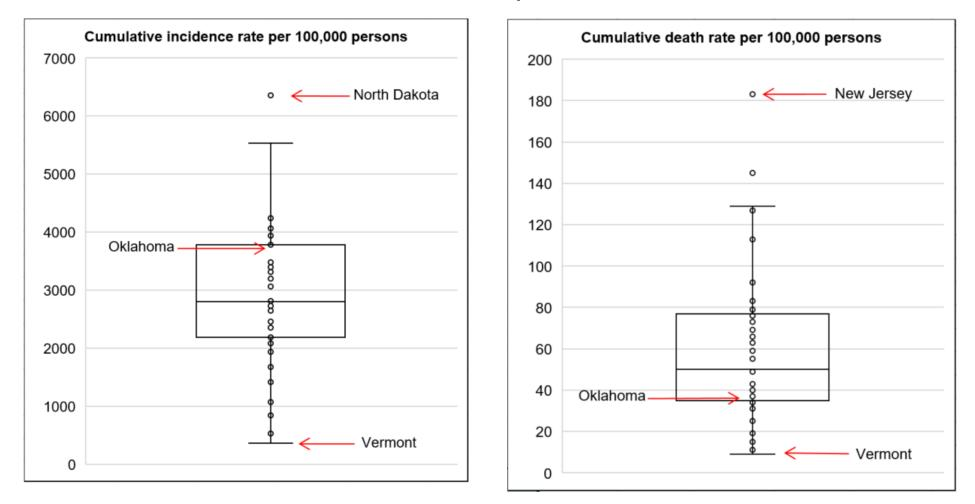
Cumulative death rate of reported COVID-19 cases

Oklahoma ranks **38** (out of all States and DC) in the cumulative death rate (per 100,000 persons) of reported COVID-19 cases in the US.



Data from CDC. Available at <u>https://www.cdc.gov/covid-data-tracker/index.html</u> Data as of November 4, 2020

Cumulative incidence and cumulative death rate of reported COVID-19 cases



Interpretation: Oklahoma has cumulative incidence that is **above the median** of the US and cumulative death rate **below the median** of the US.

COVID-19 Weekly Epidemiology Report / October 30 – November 5, 2020 / Updated November 5, 2020

OKLAHOMA EXCESS DEATH ANALYSIS

Select a jurisdiction:

Oklahoma

- + indicates observed count above threshold
- g Predicted number of deaths from all causes
- threshold for excess deaths

Weekly number of deaths (from all causes)



Figure notes: Contains data up to the week-ending date of October 17, 2020. Data in recent weeks are incomplete. Only 60% of the death records are submitted to NCHS within 1-days of the date of death, and completeness varies by jurisdiction.

Source: CDC, National Center for Health Statistics, https://www.cdc.gov/nchs/nvss/vsrr/covid19/excess_deaths.htm#dashboard, Nov 5, 2020 1pm

.....

COVID-19 LTC OR NURSING HOME ASSOCIATED CASES BY COUNTY

Status as of Midnight November 4, 2020

Data are preliminary and are subject to change as cases are processed.

County of Residence	Cases	Recovered**	Deaths
Adair	2	2	0
Alfalfa	1	1	0
Atoka	14	10	0
Beaver	4	1	0
Beckham	65	57	1
Blaine	18	16	0
Bryan	122	98	9
Caddo	93	77	12
Canadian	72	68	0
Carter	13	10	2
Cherokee	5	4	0
Choctaw	63	58	1
Cleveland	440	359	54
Coal	11	2	0
Comanche	48	32	5
Cotton	1	1	0
Craig	11	10	0
Creek	98	82	6
Custer	36	26	3
Delaware	99	73	16

County of Residence	Cases	Recovered**	Deaths
Dewey	3	2	1
Ellis	3	3	0
Garfield	125	107	8
Garvin	9	8	0
Grady	58	49	7
Grant	8	6	1
Greer	50	40	6
Harmon	11	10	0
Harper	2	2	0
Haskell	54	47	3
Hughes	9	9	0
Jackson	59	29	2
Jefferson	2	2	0
Johnston	2	1	0
Кау	43	31	0
Kingfisher	86	80	3
Kiowa	10	6	0
Latimer	15	12	1
Le Flore	180	166	12
Lincoln	99	76	19
Logan	16	16	0
Love	4	4	0
Major	7	5	1

County of Residence	Cases	Recovered**	Deaths
Marshall	3	3	0
Mayes	18	16	1
McClain	81	72	6
McCurtain	94	70	15
McIntosh	34	22	3
Murray	14	13	0
Muskogee	150	109	10
Noble	2	1	0
Nowata	43	42	0
Okfuskee	5	4	0
Oklahoma	1300	1097	108
Okmulgee	51	51	0
Osage	51	45	6
Ottawa	98	91	4
Pawnee	5	4	0
Payne	87	78	4
Pittsburg	143	126	15
Pontotoc	11	10	0
Pottawatomie	114	91	3
Pushmataha	39	35	4
Roger Mills	2	2	0
Rogers	280	196	39
Seminole	94	86	1

County of Residence	Cases	Recovered**	Deaths
Sequoyah	59	56	2
Stephens	46	37	0
Texas	27	24	2
Tillman	26	24	1
Tulsa	679	551	75
Wagoner	83	70	12
Washington	229	192	33
Washita	10	8	0
Woods	5	5	0
Woodward	52	47	3
Total	6006	4976	520

<u>**Recovered</u>: Currently not hospitalized or deceased and 14 days after onset/report.

COVID-19 LTC OR NURSING HOME ASSOCIATED CASES BY FACILITY

Status as of Midnight November 4, 2020

Data are preliminary and are subject to change as cases are processed.

Facility	Cases	Recovered**	Deaths
Aberdeen Heights Assisted Living Community	4	4	0
Accel at Crystal Park	15	9	6
Ada Care Center	3	2	0
Adams PARC Post Acute Recovery Center	93	79	12
Ambassador Manor Nursing Center	13	6	0
Anadarko Nursing & Rehab	30	25	1
Antlers Manor	1	1	0
Arbor House Assisted Living Center - Norman	4	3	1
Arbor House Assisted Living Center of Mustang	1	0	0
Arbor Village	6	3	0
Artesian Home	5	5	0
Ash Street Place	1	1	0
Ashbrook Village	4	4	0
Aspen Health and Rehab	5	5	0
Atoka Manor	9	7	0
Autumn Leaves of Edmond	33	30	1
Autumn Leaves of Southwest Oklahoma City	3	2	1
Autumn Leaves of Tulsa	1	1	0
Avondale Cottage of Pryor	1	1	0
Avonlea Cottage of Seminole	14	13	0

Facility	Cases	Recovered**	Deaths
Avonlea Cottage of Shawnee, LLC	9	8	0
Ayers Nursing Home	8	2	0
Baptist Village of Hugo	59	55	1
Baptist Village of Oklahoma City	30	23	3
Baptist Village of Owasso	10	10	0
Barnsdall Nursing Home	2	2	0
Bartlesville Assisted Living	13	12	0
Bartlesville Health and Rehabilitation Community	94	72	20
Beacon Ridge	4	4	0
Beadles Nursing Home	2	2	0
Beare Manor	1	1	0
Beaver County Nursing Home	4	1	0
Belfair of McAlester	4	4	0
Bell Avenue Nursing Center	10	10	0
Bellarose Senior Living	1	1	0
Bellevue Health and Rehabilitation	53	44	4
Betty Ann Nursing Center	1	0	0
Billings Fairchild Center, Inc	1	1	0
Binger Nursing and Rehabilitation	54	44	10
Blue Ridge Place	1	1	0
Boyce Manor Nursing Home	2	2	0
Bradford Village Healthcare Center: Nursing Home	13	8	1
Brentwood Extended Care & Rehab	3	3	0

Facility	Cases	Recovered**	Deaths
Broadway Manor Nursing Home	38	28	4
Broken Arrow Assisted Living	5	3	1
Broken Arrow Nursing Home, Inc.	12	5	0
Broken Bow Nursing Home	56	41	11
Brookdale Bartlesville North	18	15	3
Brookdale Bartlesville South	8	8	0
Brookdale Broken Arrow	10	7	2
Brookdale Cedar Ridge	4	3	0
Brookdale Chickasha	18	15	3
Brookdale Claremore	1	1	0
Brookdale Durant	26	21	1
Brookdale Edmond Santa Fe	1	1	0
Brookdale Muskogee	14	6	3
Brookdale Norman	1	1	0
Brookdale Stillwater	1	1	0
Brookdale Tulsa 71st and Sheridan	63	49	12
Brookdale Tulsa Midtown	3	1	0
Brookdale Tulsa South	1	0	0
Brookdale Village	2	2	0
Brookdale Weatherford	2	0	0
Brookridge Retirement Community	2	0	0
Brookwood Skilled Nursing and Therapy	4	2	1
Burford Manor	4	4	0

Facility	Cases	Recovered**	Deaths
Capitol Hill Skilled Nursing and Therapy	46	39	7
Carnegie Nursing Home, Inc.	1	1	0
Cedar Creek Nursing Center	2	1	0
Cedar Crest Manor	2	2	0
Cedarcrest Care Center	46	37	6
Center of Family Love	5	5	0
Chandler Therapy & Living Center, LLC	53	43	9
Checotah Nursing Center	1	1	0
Cherokee County Nursing Center	1	1	0
Chickasha Nursing Center, Inc	3	3	0
Chisholm Trail Assisted Living	1	1	0
Choctaw Nation Nursing Home	35	31	4
Cimarron Nursing Center	12	9	1
Cimarron Pointe Care Center	3	0	0
Claremore Skilled Nursing and Therapy	5	2	0
Cleveland Manor Nursing & Rehab	2	1	0
Clinton Therapy & Living Center	1	1	0
Colonial Manor II	11	10	0
Colonial Manor Nursing Home	19	17	0
Colonial Park Manor, LLC	3	3	0
Colonial Terrace Care Center	2	1	0
Community Health Care of Gore	2	2	0
Community Health Center	7	5	1

Facility	Cases	Recovered**	Deaths
Copp's Residential Care, Inc	1	1	0
Cordell Christian	3	3	0
Corn Heritage Village and Rehab	7	7	0
Corn Heritage Village and Rehab of Weatherford	19	15	2
Cottonwood Creek Skilled Nursing & Therapy	1	1	0
Country Club Care	6	5	0
Country Club at Woodland Hills	7	6	0
Countryside Estates	2	2	0
Countrywood Assisted Living and Memory Care	3	2	0
Covenant Living at Inverness	7	6	1
Coweta Manor Nursing Home	63	52	11
Creekside Village	2	2	0
Cross Timbers Nursing and Rehabilitation	42	34	0
Crossroads Residential Care	4	1	0
Dr W F & Mada Dunaway Manor	10	10	0
Drumright Nursing Home	1	1	0
Eastgate Village Retirement Center	50	45	2
Eastwood Manor	2	2	0
Edith Kassanavoid Gordon Assisted Living Center	1	1	0
Edmond Healthcare Center	45	36	8
El Reno Post-Acute Rehabilitation Center	1	1	0
Elk City Nursing Center	3	3	0
Elk Crossing	11	9	0

Facility	Cases	Recovered**	Deaths
Elkwood Assisted Living and Memory Care	21	17	1
Elmbrook Home	1	1	0
Elmwood Manor Nursing Home	11	11	0
Emerald Care Center Claremore	87	75	6
Emerald Care Center Midwest	22	16	0
Emerald Care Center Southwest LLC	49	46	2
Emerald Care Center Tulsa	7	6	0
Emerald Square Assisted Living Community	3	3	0
English Village Manor	12	4	0
Enid Senior Care	3	2	0
Epworth Villa Health Services	17	16	1
Eufaula Manor Nursing and Rehabilitation Center	16	12	1
Fairfax Manor	2	2	0
Fairmont Skilled Nursing and Therapy	76	72	4
Fairview Fellowship Home for Senior Citizens, Inc	4	3	0
Family Care Center of Fairland	2	2	0
Family Care Center of Kingston	2	2	0
Featherstone Assisted Living Community of Moore	36	32	4
First Shamrock Care Center	3	3	0
Forest Hills Care and Rehabilitation Center	3	3	0
Forrest Manor Nursing Center	6	6	0
Fort Gibson Nursing Home	2	2	0
Fountain View Manor, Inc	3	3	0

Facility	Cases	Recovered**	Deaths
FountainBrook Assisted Living and Memory Support	5	5	0
Four Seasons Rehabilitation & Care	5	5	0
Franciscan Villa	81	70	11
Garland Road Nursing and Rehab Center	4	3	0
Gatesway Foundation, Inc	3	3	0
Glade Avenue Assisted Living	1	1	0
Glade Avenue South	6	2	2
Glenhaven Retirement Village	18	16	2
Glenwood Healthcare	9	7	2
Golden Oaks Village	27	21	5
Grace Living Center - Clinton	2	1	0
Grace Living Center - Jenks	13	8	3
Grace Living Center - Norman	86	73	12
Gracewood Health and Rehab	41	31	6
Grand Lake Villa	16	11	0
Grandwood Assisted Living, LC	2	0	0
Green Country Care Center	19	16	3
Green Country Village Assisted Living Center	2	2	0
Greenbrier Nursing Home	9	9	0
Greenbrier Village Residential Living, LLC	1	1	0
Gregston Nursing Home, Inc.	3	3	0
Grove Nursing Center	82	66	16
Harrah Nursing Center	11	11	0

Facility	Cases	Recovered**	Deaths
Haskell County Nursing Center, Inc	51	45	3
Hays House	29	28	0
Heartsworth Center for Nursing and Rehabilitation	8	8	0
Heartsworth House Assisted Living	1	1	0
Heatheridge Residential Care Center	1	1	0
Heavener Nursing & Rehab	51	42	7
Hennessey Nursing & Rehab	73	71	2
Henryetta Community Skilled Healthcare & Rehab	2	2	0
Hensley Nursing & Rehab	27	22	1
Heritage Assisted Living	3	3	0
Heritage Community	17	14	2
Heritage Hills Living & Rehabilitation Center	1	1	0
Heritage Manor	29	28	1
Heritage Park	1	0	0
Heritage Villa Nursing Center	10	10	0
Heritage Village Nursing Home	3	2	0
Heritage at Brandon Place Health and Rehabilitation	41	34	4
Highland Park Health Care	2	2	0
Hill Nursing Home, Inc	15	13	1
Hillcrest Manor Nursing Center	1	1	0
Hillcrest Nursing Center	19	18	1
Holiday Heights Nursing Home	1	1	0
Homestead of Bethany, LLC	8	7	0

Facility	Cases	Recovered**	Deaths
Homestead of Hugo	1	0	0
Homestead of Owasso	1	1	0
Ignite Medical Resort Norman, LLC	44	33	6
Ignite Medical Resort OKC	91	79	11
Iris Memory Care of Edmond	6	6	0
John H. Johnson Care Suites	3	3	0
Kenwood Manor	18	16	1
Lake Country Nursing Center	4	4	0
Lake Drive Care and Rehabilitation Center	39	39	0
Lakeland Manor, Inc	9	7	1
Lakeview Nursing & Rehab	17	12	2
Landmark of Midwest City Rehabilitation and Nursing	41	33	4
Legacy Village of Stillwater	2	1	0
Legend at 71st St	8	6	0
Legend at Council Road	2	2	0
Legend at Mingo Road	3	3	0
Legend at Rivendell	52	44	4
Leisure Village Health Care Center	9	9	0
Lexington Nursing Home	7	5	0
Lindsay Nursing & Rehab	2	1	0
Linwood Village Nursing & Retirement Apts	13	13	0
Lyndale at Edmond	1	1	0
Magnolia Creek Skilled Nursing and Therapy	25	6	0

Facility	Cases	Recovered**	Deaths
Mangum Skilled Nursing and Therapy	54	45	6
Maple Lawn Nursing and Rehabilitation	18	14	1
Maplewood Care Center	7	7	0
McAlester Nursing & Rehab	13	12	1
McCall's Chapel School, Inc #11	2	2	0
McCall's Chapel School, Inc #13	1	1	0
McCall's Chapel School, Inc #4	1	1	0
McCall's Chapel School, Inc #7	1	1	0
McCall's Chapel School, Inc #8	1	1	0
McCall's Chapel School, Inc #9	1	1	0
McMahon-Tomlinson Nursing Center	10	9	1
Meadow Brook Residential Care	26	25	0
Meadowbrook Nursing Center	1	1	0
Meadowlake Estates	76	71	2
Meadowlakes Retirement Village	1	1	0
Medical Park West Rehabilitation	6	2	1
Medicallodges Dewey	3	2	0
Meeker Nursing Center	33	23	9
Memorial Heights Nursing Center	24	17	3
Memorial Nursing Center	24	22	1
Memory Care Center at Emerald	4	4	0
Meridian Nursing Home	3	3	0
Miami Nursing Center, LLC	71	66	2

Facility	Cases	Recovered**	Deaths
Mid-Del Skilled Nursing and Therapy	16	4	0
Mitchell Manor	51	49	2
Monroe Manor	2	0	0
Montereau, Inc Assisted Living	3	3	0
Montereau, Inc LTC/SNF	3	3	0
Montevista Rehabilitation and Skilled Care	6	2	0
Mooreland Heritage Manor	20	19	0
Muskogee Nursing Center	11	5	0
New Hope Retirement & Care Center	1	1	0
Noble Health Care Center	8	8	0
North County Center for Nursing and Rehabilitation	1	1	0
North Winds Living Center	1	1	0
Northhaven Place	10	8	1
Northwest Nursing Center	1	1	0
Oak Hills Living Center	12	11	1
Oakridge Home	1	1	0
Oakridge Nursing Center	51	42	4
Okemah Care Center	1	0	0
Oklahoma Methodist Manor	17	14	2
Oklahoma Veterans Center, Claremore Division	190	120	35
Oklahoma Veterans Center, Clinton Division	6	4	0
Oklahoma Veterans Center, Lawton-Ft. Sill Division	8	6	0
Oklahoma Veterans Center, Norman Division	73	49	16

Facility	Cases	Recovered**	Deaths
Oklahoma Veterans Center, Sulfur Division	10	9	0
Oklahoma Veterans Center, Talihina Division	22	17	3
Osage Nursing Home, LLC	4	4	0
Oxford Glen at Owasso	3	3	0
Pleasant Valley Health Care Center	4	3	0
Pocola Health & Rehab	56	53	3
Ponca City Nursing and Rehabilitation	12	9	0
Prairie House Assisted Living & Memory Care	3	2	0
Primrose Retirement Community of Shawnee	10	9	0
Primrose Retirement Community of Stillwater	2	2	0
Purcell Care Center, LLC	10	8	1
Quail Creek Senior Living	22	18	4
Quail Ridge Living Center, Inc (Colcord, OK)	4	4	0
Quail Ridge Senior Living	24	17	6
Quinton Manor Nursing Home	8	8	0
Rainbow Health Care Community: Nursing Home	64	56	4
Rambling Oaks (Norman)	22	17	2
Rambling Oaks Courtyard Assisted Living & Memory Care	1	1	0
Ranch Terrace Nursing Home	5	5	0
Ranchwood Nursing Center	24	23	0
Reliant Living Center	2	0	0
Reliant Living Center of Del City	1	0	0
River Oaks Skilled Nursing	1	1	0

Facility	Cases	Recovered**	Deaths
Riverside Health Services LLC	2	2	0
Robert M Greer Center	1	1	0
Rolling Hills Care Center	2	1	0
Ruth Wilson Hurley Manor	12	1	0
Saint Simeons Episcopal Home	17	16	0
Sand Springs Nursing and Rehabilitation	4	4	0
Seiling Nursing Center	3	2	1
Seminole Care and Rehabilitation Center	73	67	1
Seminole Pioneer Nursing Home	1	0	0
Senior Suites Healthcare	6	5	1
Senior Village	1	1	0
Sequoyah East Nursing Center, LLC	13	13	0
Sequoyah Manor	36	34	1
Sequoyah Pointe Living Center	3	3	0
Shady Rest Care Center	2	2	0
Shanoan Springs Nursing and Rehabilitation	1	0	0
Share Medical Center	2	2	0
Shattuck Nursing Center	3	3	0
Shawn Manor Nursing Home	1	1	0
Shawnee Colonial Estates Nursing Home	46	27	3
Sienna Extended Care & Rehab	33	32	1
Skiatook Nursing Home	40	34	6
South Park East	44	41	1

Facility	Cases	Recovered**	Deaths
South Pointe Rehabilitation and Care Center	170	148	12
Southbrook Healthcare, Inc.	3	2	1
Southern Hills Rehabilitation Center	67	56	10
Southern Oaks Care Center	1	1	0
Southern Plaza Assisted Living and Memory Care	25	24	0
Southern Pointe Living Center	40	30	4
Spanish Cove Housing Authority	6	6	0
Spiro Nursing Home, Inc.	33	33	0
St. Ann's Skilled Nursing and Therapy	73	60	12
St. Katharine Drexel Retirement Center	6	6	0
Storey Oaks	42	31	0
Stroud Health Care Center South	2	0	0
Summers Healthcare, LLC	4	4	0
Sunset Estates of Purcell	67	62	4
Tamarack Retirement Center	18	14	2
Teal Creek Assisted Living & Memory Care	3	3	0
Tealridge Assisted Living	6	6	0
Ten Oaks Place	1	1	0
The Arbors Assisted Living Center	6	5	0
The Chateau	3	3	0
The Commons	37	36	0
The Commons - AL	1	1	0
The Cottage Extended Care	9	8	1

Facility	Cases	Recovered**	Deaths
The Courtyards at Claremore Assisted Living	3	2	0
The Courtyards at Magnolia Creek	6	5	0
The Fountains at Canterbury Health Center	11	10	0
The Gardens	1	1	0
The Gardens at Rivermont	1	1	0
The Golden Rule Home	41	39	0
The Grand at Bethany Skilled Nursing and Therapy	1	0	0
The Health Center at Concordia	14	13	1
The Health Center at Concordia ALC	1	1	0
The Highlands at Owasso	14	11	0
The King's Daughters & Sons Nursing Home	8	7	0
The Lakes	3	3	0
The Linden at Stonehaven Square	8	4	4
The Living Center	25	19	3
The Mansion at Waterford	20	18	2
The Neighborhoods at Baptist Village of Elk City	6	6	0
The Oaks Healthcare Center	2	2	0
The Parke Assisted Living	3	3	0
The Regency Skilled Nursing and Therapy	2	2	0
The Renaissance of Stillwater - Assisted Living	1	1	0
The Springs Skilled Nursing and Therapy	23	12	1
The Timbers Skilled Nursing and Therapy	30	27	3
The Veraden	1	1	0

Facility	Cases	Recovered**	Deaths
The Villages at Southern Hills	67	55	10
The Wilshire Skilled Nursing and Therapy	3	3	0
The Wolfe Living Center at Summit Ridge	11	8	1
Touchmark at Coffee Creek	1	1	0
Town of Vici Nursing Home	2	2	0
Tulsa Assisted Living and Memory Care	2	2	0
Tulsa Nursing Center	28	24	1
Tuscany Village Nursing Center	18	17	1
Tuttle Care Center	22	20	2
University Park Skilled Nursing & Therapy	2	2	0
University Village	18	14	0
Via Christi Village Ponca City	5	5	0
Vian Nursing & Rehab, LLC	8	6	1
Victorian Estates	2	2	0
Village Health Care Center	11	11	0
Village Lodge of Ardmore Village	1	1	0
Village at Oakwood	4	3	1
Village on the Park	37	30	6
Wagoner Health & Rehab	6	6	0
Walnut Grove Living Center	65	52	12
Warr Acres Nursing Center	15	9	1
Washita Valley Living Center	2	2	0
Weatherwood Assisted Living and Memory Care	1	1	0

Facility	Cases	Recovered**	Deaths
Wellington Parke, LLC	1	1	0
West Wind Assisted Living	4	1	0
Westbrook Gardens	3	2	1
Westbrook Healthcare, Inc	1	1	0
Westhaven Nursing Home	71	63	2
Westview Cottages	4	4	0
Wildewood Skilled Nursing and Therapy	3	3	0
Wilkins Health and Rehabilitation Community	11	10	0
Willow Haven Nursing Home	20	12	0
Willow Park Health Care Center	15	8	4
Willowood at Mustang Assisted Living and Memory Care	1	1	0
Windridge Nursing and Rehabilitation Center	14	11	2
Windsor Hills Nursing Center	1	1	0
Woodland Park Home, Inc	5	4	0
Woodlands Skilled Nursing & Therapy	1	1	0
Woodward Skilled Nursing and Therapy	31	27	3
York Manor Nursing Home	2	2	0
Zarrow Pointe	6	6	0
Total	6006	4974	520

<u>**Recovered</u>: Currently not hospitalized or deceased and 14 days after onset/report.

ACKNOWLEDGEMENT

The weekly report is made by possible through the efforts of county and city public health and healthcare professionals.

NOTES

Every effort is made to ensure accuracy and the data is up-to-date for the time period reported. For daily updates on COVID-19, please visit <u>https://coronavirus.health.ok.gov/</u>

DISCLAIMER

The purpose of publishing aggregated statistical COVID-19 data through the OSDH Dashboard, the Executive Order Report, and the Weekly Epidemiology and Surveillance Report is to support the needs of the general public in receiving important and necessary information regarding the state of the health and safety of the citizens of Oklahoma. These resources may be used only for statistical purposes and may not be used in any way that would determine the identity of any reported cases.