OKLAHOMA COVID-19 WEEKLY REPORT

Weekly Epidemiology and Surveillance Report November 13 - 19, 2020



PURPOSE To provide up-to-date weekly epidemiological data on COVID-19 in Oklahoma.

SNAPSHOT

	Nov 13 - 19	Change ¹	Total
Cases	19,649	16.1%	164,340
Recovered cases ²	11,842	18.7%	130,268
Deaths	107	20.2%	1,588

CAS	<u>SES</u>	<u>DEA</u>	THS
Persons aged 50 and over	Females	Persons aged 50 and over	Males
33%	52%	96%	57%
of <u>cases</u>	of <u>cases</u>	of <u>deaths</u>	of <u>deaths</u>

KEY POINTS

- **19,649** cases were reported in the past week 16.1% increase from the week before (Nov 5 12).
- **107** deaths were reported in the past week 20.2% increase from the week before (Nov 5 12).
- 10,836 (6.6%) cases have been hospitalized
- 1,917,639 specimens have been tested in total

The average age of cases was 40 years.

The youngest case was **less than a year old** and the oldest case was **100+ years**.

The average age of individuals who died was **75** years.

The youngest individual to die from COVID-19 was less than 15 years and the oldest was 100+ years.

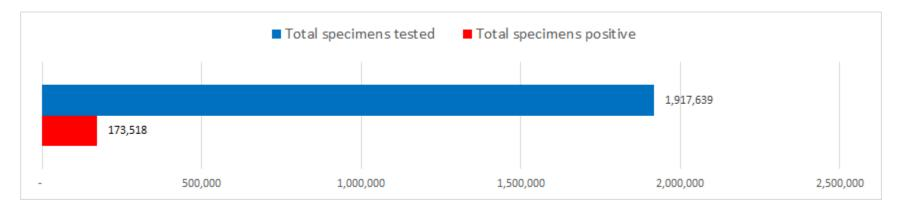
^{1.} Change from the week of Nov 5-12, 2020.

^{2.} Currently not hospitalized or deceased and 14 days after onset/report.

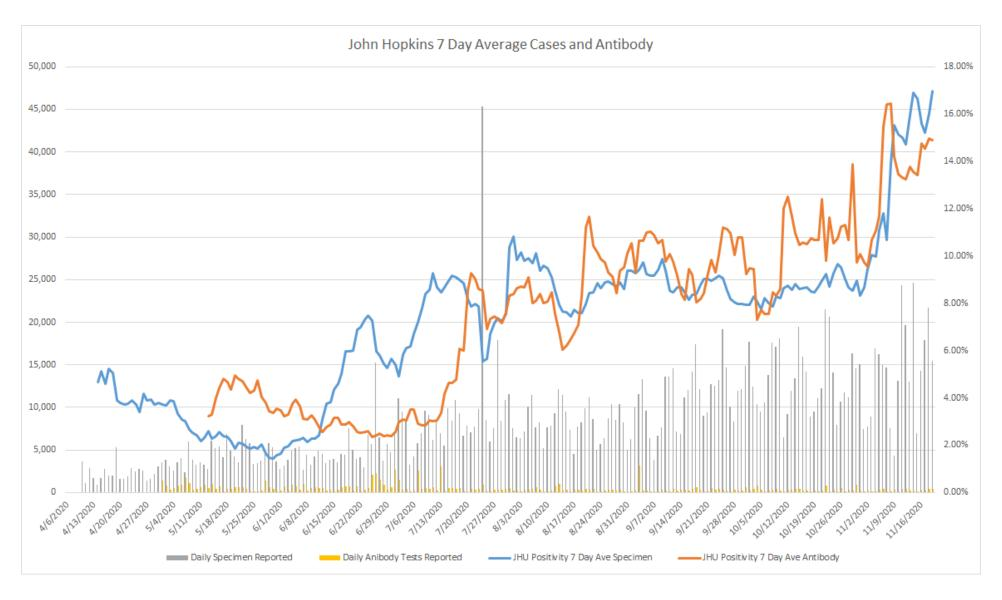
DISEASE TESTING

	Nov 13 – Nov 19	Total Number
Specimens tested, count	113,929	1,917,639
Specimens positive, count	16,796	173,518
Percent positive	14.7%	9.0%
Johns Hopkins positivity %	17.0%	8.6%
Antibody tested, count	1,908	95,129
Antibody positive, count	283	5,828
Antibody percent positive	14.8%	6.1%

Source: This data is obtained outside of individual case data reported to the OSDH Acute Disease Service and comes from a daily survey of state and private laboratories and facilities that are performing Covid-19 testing. Note: Specimen counts may not reflect unique individuals.



JOHNS HOPKINS 7 DAY AVERAGE POSITIVITY RATE FOR SPECIMEN AND ANTIBODY CASES

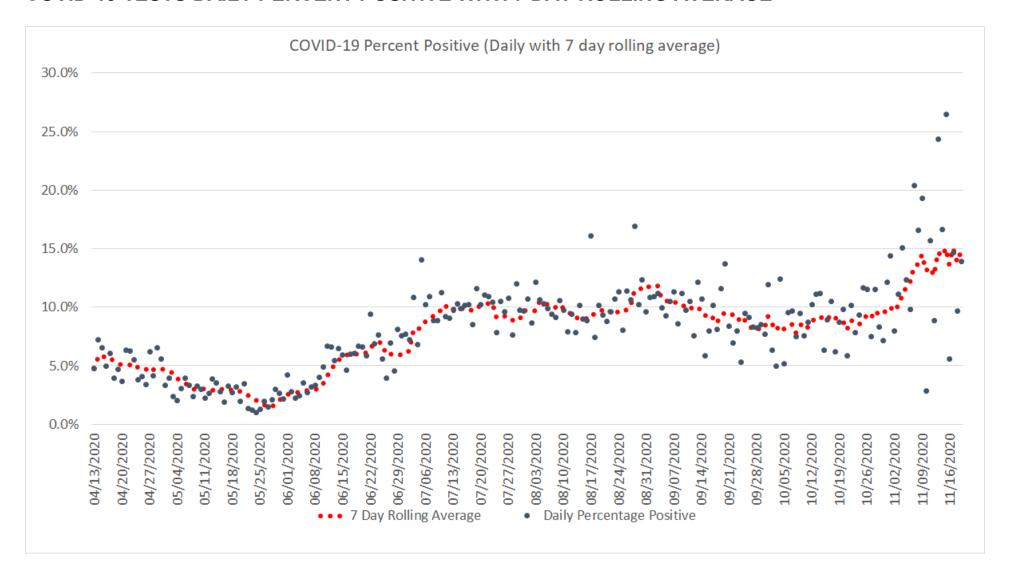


Oklahoma, November 19, 2020

Source: This data is obtained outside of individual case data reported to the OSDH Acute Disease Service and comes from a daily survey of state and private laboratories and facilities that are performing Covid-19 testing.

Note: On July 24, 2020 fourteen labs began reporting to OSDH that had been testing since May 18, 2020.

COVID-19 TESTS DAILY PERCENT POSITIVE WITH 7 DAY ROLLING AVERAGE



Oklahoma, November 19, 2020

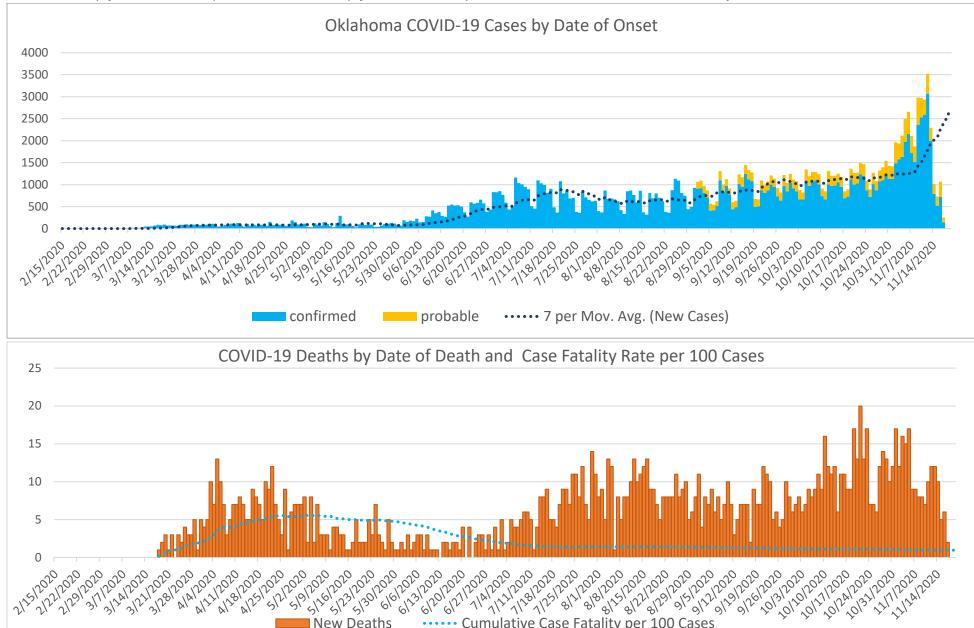
Source: This data is obtained outside of individual case data reported to the OSDH Acute Disease Service and comes from a daily survey of state and private laboratories and facilities that are performing Covid-19 testing.

EPIDEMIOLOGICAL ESTIMATES

	Estimate	Notes / Interpretation
Cases		
Cumulative incidence*	4,167.8 (per 100,000 persons)	From March 7 to November 19, there were about 4,167 (per 100,000) new cases of COVID-19 in Oklahoma.
Absolute change in cumulative incidence from previous week	47.4 (per 100,000 persons)	Compared to November 6 – November 12 there were 47 (per 100,000) more cases of COVID-19 reported in Oklahoma during the past week (Nov 13– Nov 19).
Disease Severity		
Case-fatality risk (crude)	1.0%	The estimate is not adjusted for the lag time from reporting to death (i.e., delay between the time someone dies and the time their death is reported). The fatality estimate could be lower due to cases that were undiagnosed or had milder symptoms.
Cumulative Hospitalization rate (overall)	274.8 (per 100,000 persons)	About 274 people per 100,000 have ever been hospitalized for COVID-19 during this outbreak.

CASES AND DEATHS

New cases (by date of onset) and new deaths (by date of death) of COVID-19 in Oklahoma, February–November 2020



Please note the different axes for new cases (top—from 0 to 4,000 for new cases) and new deaths (bottom—from 0 to 25 for new deaths). Additionally, a 7 day lag has been applied to the trend line based on information collected to-date for 7/19 and 7/25 where within 7 days of onset date approximately 80% of the cases had been reported.

DEMOGRAPHIC INFORMATION AS OF NOVEMBER 19, 2020

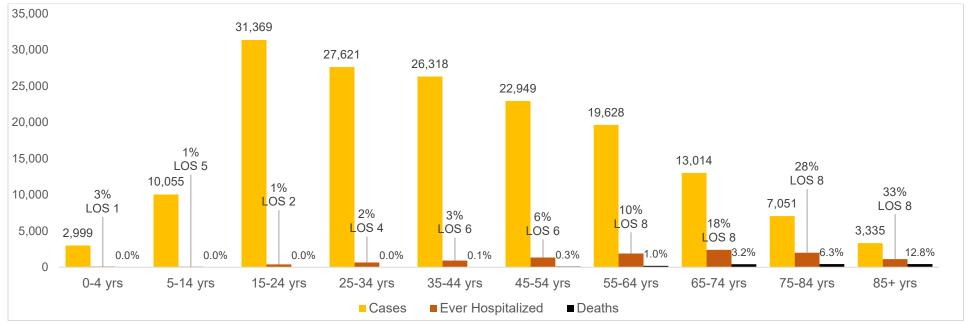
	Case			aths	Cumulative	Cumulative
	count (%)¹		count (%) ¹		Incidence Rate ²	Mortality Rate ²
Oklahoma	164,3	40	1,	588	4,167.8	40.3
Gender						
Male	78,330	(47.7)	902	(56.8)	4,010.7	46.2
Female	86,010	(52.3)	686	(43.2)	4,322.0	34.5
Unknown	0	(0.0)	0	(0.0)		
Age group						
Under 1- 4	2,999	(1.8)	0	(0.0)	1,151.6	0.0
5-14	10,055	(6.1)	1	(0.1)	1,869.3	0.2
15-24	31,369	(19.1)	2	(0.1)	5,832.5	0.4
25-34	27,621	(16.8)	12	(0.8)	5,084.7	2.2
35-44	26,318	(16.0)	25	(1.6)	5,366.8	5.1
45-54	22,949	(14.0)	64	(4.0)	4,985.6	13.9
55-64	19,628	(11.9)	201	(12.7)	3,977.8	40.7
65-74	13,014	(7.9)	412	(25.9)	3,628.6	114.9
75-84	7,051	(4.3)	443	(27.9)	3,756.3	236.0
85+	3,335	(2.0)	428	(27.0)	4,556.3	584.7
Unknown	1	(0.0)				
Race						
American Indian or Alaska Native	16,071	(9.8)	141	(8.9)	5,231.7	45.9
Asian or Pacific Islander	3,820	(2.3)	26	(1.6)	4,313.8	29.4
Black or African American	10,503	(6.4)	96	(6.0)	3,650.9	33.4
Multiracial/Other	6,064	(3.7)	52	(3.3)	1,465.6	12.6
White	94,480	(57.5)	1,143	(72.0)	3,319.9	40.2
Unknown	33,402	(20.3)	130	(8.2)		
Ethnicity						
Hispanic or Latino	22,311	(13.6)	93	(5.9)	5,199.8	21.7
Not Hispanic or Latino	102,529	(62.4)	1,292	(81.4)	2,917.7	36.8
Unknown	39,500	(24.0)	203	(12.8)		

Percentages may not add up to 100 due to rounding.
 Rate per 100,000 population

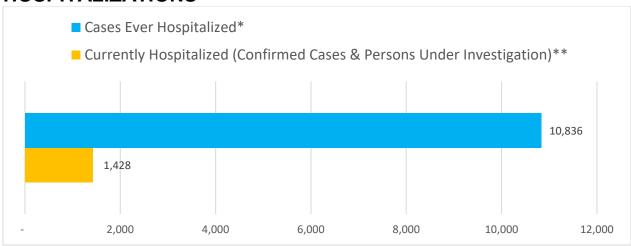
AGE DISTRIBUTION OF NEW CASES/DEATHS FROM NOVEMBER 12-19

Age group	New Cases	Percentage	New Deaths	Percentage
Under 1- 4	316	1.6%	0	0.0%
5-14	1,470	7.5%	0	0.0%
15-24	3,347	17.0%	0	0.0%
25-34	3,071	15.6%	0	0.0%
35-44	3,280	16.7%	0	0.0%
45-54	2,807	14.3%	5	4.7%
55-64	2,507	12.8%	14	13.1%
65-74	1,671	8.5%	22	20.6%
75-84	830	4.2%	38	35.5%
85+	350	1.8%	28	26.2%

CUMULATIVE CASES, PERCENT HOSPITALIZED, AVERAGE LENGTH OF STAY (SEPT CASES) AND DEATHS BY AGE GROUP



HOSPITALIZATIONS



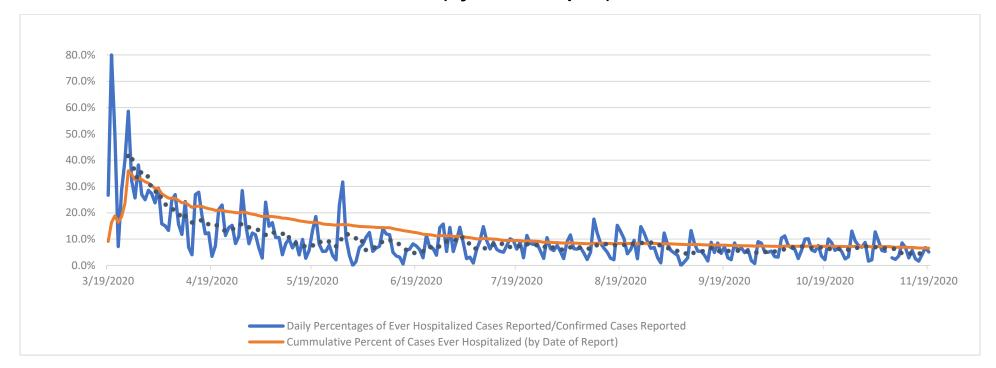
*Ever hospitalized includes discharged, deceased, currently hospitalized and recovered as of 11/19/2020.

10,836 Ever Hospitalized Cases (includes discharged, deceased, currently hospitalized and recovered).

Average age of cases hospitalized: 61.6

Average age of cases not hospitalized: 38.9

PERCENT OF CASES EVER HOSPITALIZED (by date of report)



Source: OSDH Acute Disease Registry

^{**}Source OSDH Beds Survey. Note, facility response rate of 98% on 11/19/2020

AT-RISK SETTINGS HEALTHCARE & NON-HEALTHCARE

Status	Non-Healthcare Worker count (%)*	Healthcare Worker count (%)*
Active	29,853 (19.1)	631 (8.2)
Deceased	1,572 (1.0)	16 (0.2)
Recovered	125,253 (79.9)	7,015 (91.6)
Total	156,678	7,662

CORRECTIONAL FACILITIES¹

	Cases (%)*	Deaths (%)*
Inmates	3,667 (82.1)	27 (93.1)
Staff	797 (17.9)	2 (6.9)
Total	4,464	29

¹Correctional facilities include prisons, jails, and juvenile detention center

LONG TERM CARE (LTC) FACILITIES²

	Cases (%)*	Deaths (%)*
Residents	4,193 (62.5)	573 (99.3)
Staff	2,513 (37.5)	4 (0.7)
Total	6,706	577

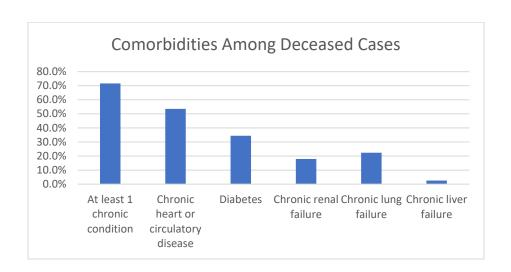
²Long term care facility or nursing home.

Detailed counts of LTC Cases by County and Facility can be found at the end of this report.

COMORBIDITIES AMONG DECEASED CASES

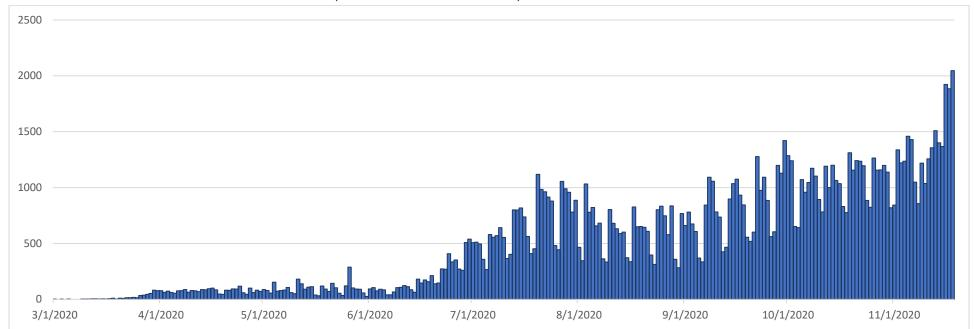
Comorbidities	Number (%)
At least 1 chronic condition ³	1,137 (71.6)
Chronic heart or circulatory disease	850 (53.5)
Diabetes	547 (34.4)
Chronic renal failure	285 (17.9)
Chronic lung failure	355 (22.4)
Chronic liver failure	41 (2.6)

³Chronic conditions include; chronic heart or circulatory disease, diabetes, chronic lung failure, chronic liver failure and renal failure.



RECOVERED CASES

Distribution of recovered cases of COVID-19, March - November 2020, Oklahoma

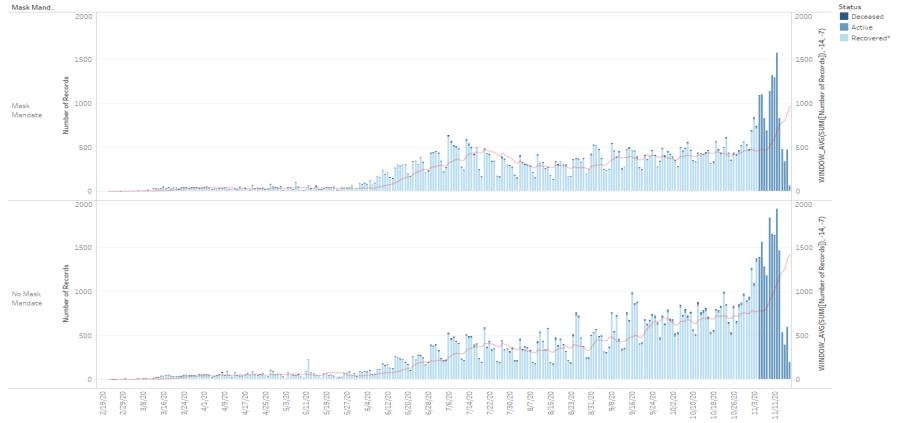


Note: A recovered case is an individual currently not hospitalized or deceased AND 14 days after the onset of symptoms

IMPACT OF MASK MANDATES

	7 Day Average Number of Cases by date of Onset* with 7 day lag						Percent Change	Percent Change
	1-Aug	1-Sep	1-Oct	15-Oct	1-Nov	17-Nov	8/1 to 11/17	9/1 to 11/17
Mask	329	291	377	434	466	968	194%	233%
per 100,000 Pop'l	20.4	18.1	23.4	26.9	28.9	60.1	194%	23370
No Mask	341	407	664	692	752	1,423	317%	250%
per 100,000 Pop'l	14.5	17.4	28.3	29.5	32.1	60.7	31770	25076
Mask vs No Mask Incidence difference	40%	4%	-17%	-9%	-10%	-1%		

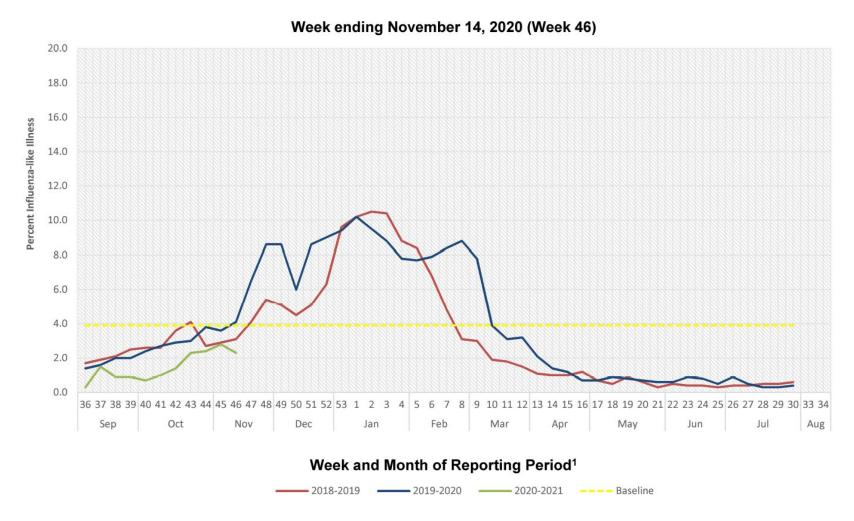
Status by Date of Onset as of 11/19/2020



The trends of sum of Number of Records and WINDOW_AVG(SUM([Number of Records]), -14, -7) for Event Dt Day broken down by Mask Mandate. For pane Sum of Number of Records: Color shows details about Status. The view is filtered on Status, which keeps Active, Deceased and Recovered*.

SYMPTOMS CRITERIA

WEEKLY PERCENT OF INFLUENZA-LIKE ILLNESS BASED ON TOTAL PATIENT VISITS TO SENTINEL CLINICIANS, OKLAHOMA VIRAL RESPIRATORY ILLNESS SURVEILLANCE SYSTEM, 2018-2021

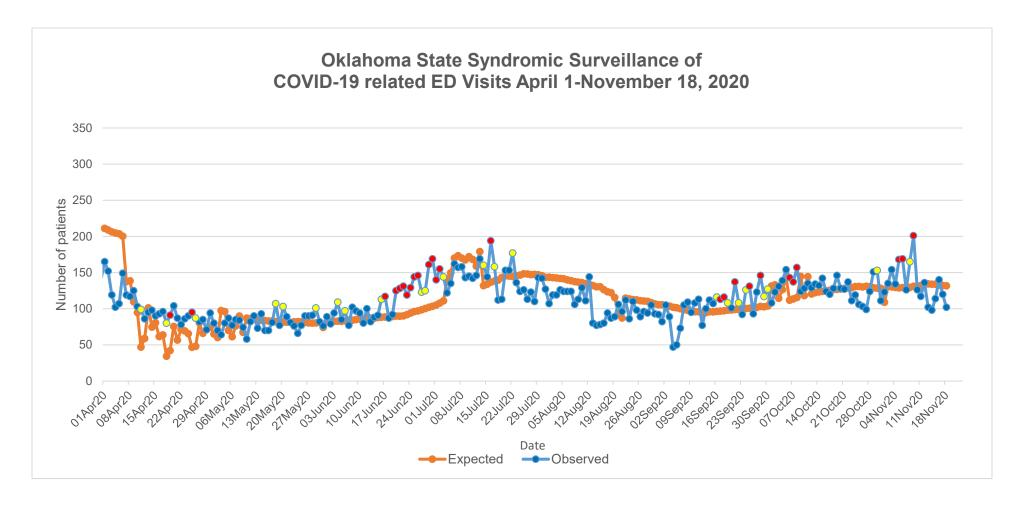


Interpretation: Data on Influenza-Like Illness (ILI) decreased to 2.3% of outpatient visits exhibiting fever with cough or sore throat. This week's value of 2.3% is below Oklahoma's baseline ILI of 3.9%.

Note: Data current up to week ending November 14, 2020 (Week 46).

Source: https://oklahoma.gov/content/dam/ok/en/health/health2/aem-documents/prevention-and-preparedness/acute-disease-service/disease-information/flu-view

COVID-19 RELATED EMERGENCY DEPARTMENT VISITS



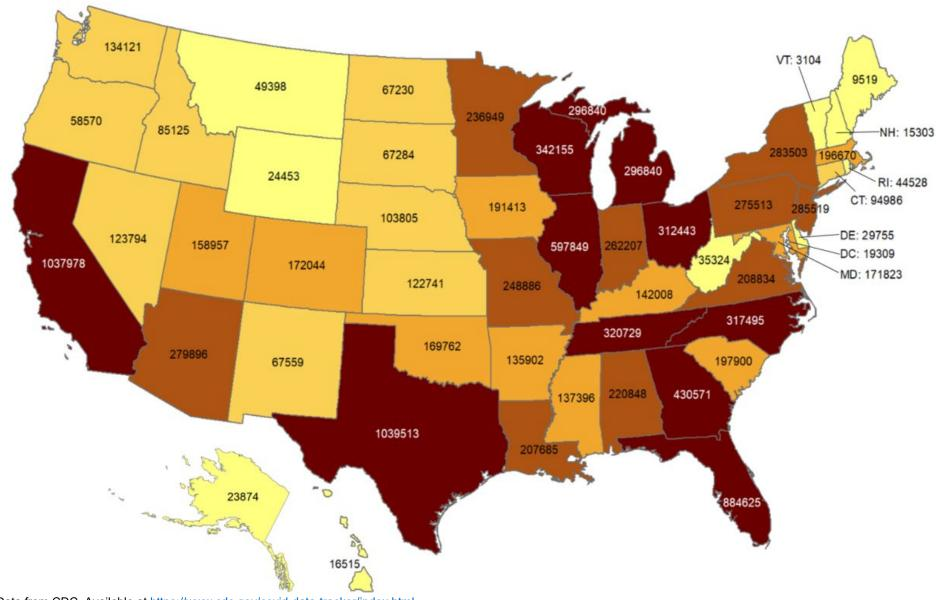
Interpretation: Data from syndromic surveillance shows that the number of COVID-19 related emergency department visits has been significantly higher than expected value on 3 days within the past 2 weeks as indicated by the red dots on the observed line.

.....

OKLAHOMA IN COMPARISON

Total number of reported COVID-19 cases

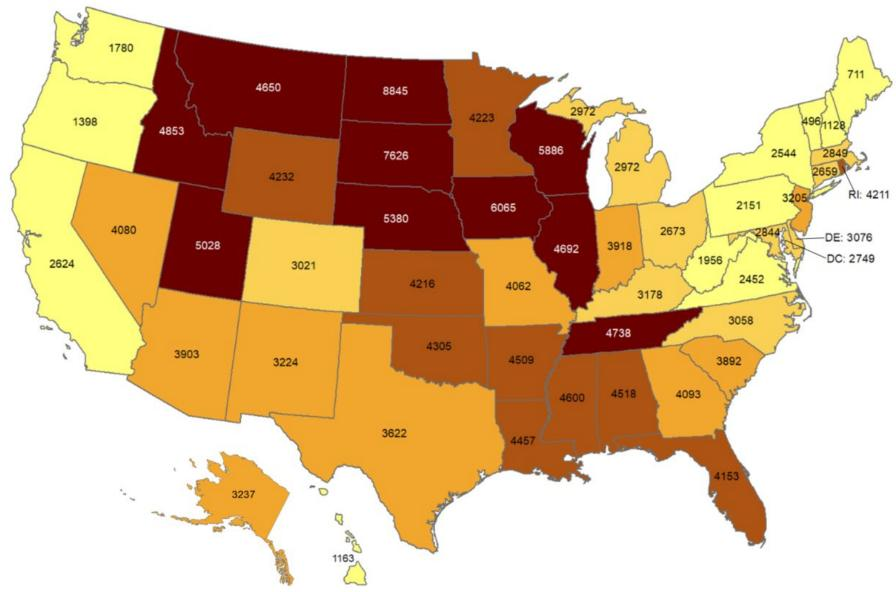
Oklahoma ranks 26 (out of all States and DC) in the total number of reported COVID-19 cases in the US.



Data from CDC. Available at https://www.cdc.gov/covid-data-tracker/index.html Data as of November 18, 2020

Cumulative incidence of reported COVID-19 cases

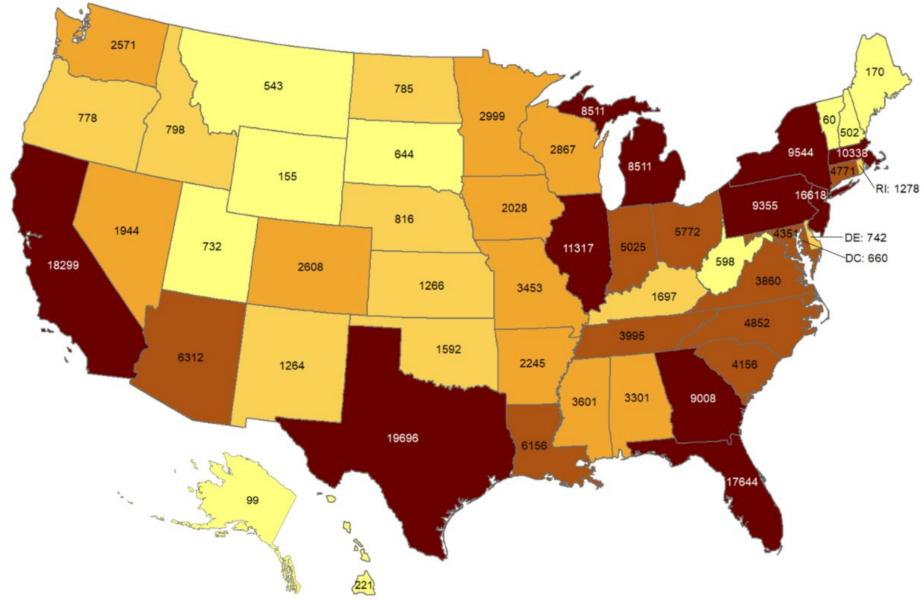
Oklahoma ranks 15 (out of all States and DC) in the cumulative incidence (per 100,000 persons) of reported COVID-19 cases in the US.



Data from CDC. Available at https://www.cdc.gov/covid-data-tracker/index.html Data as of November 18, 2020

Total number of reported COVID-19 deaths

Oklahoma ranks 32 (out of all States and DC) in the total number of reported COVID-19 deaths in the US.

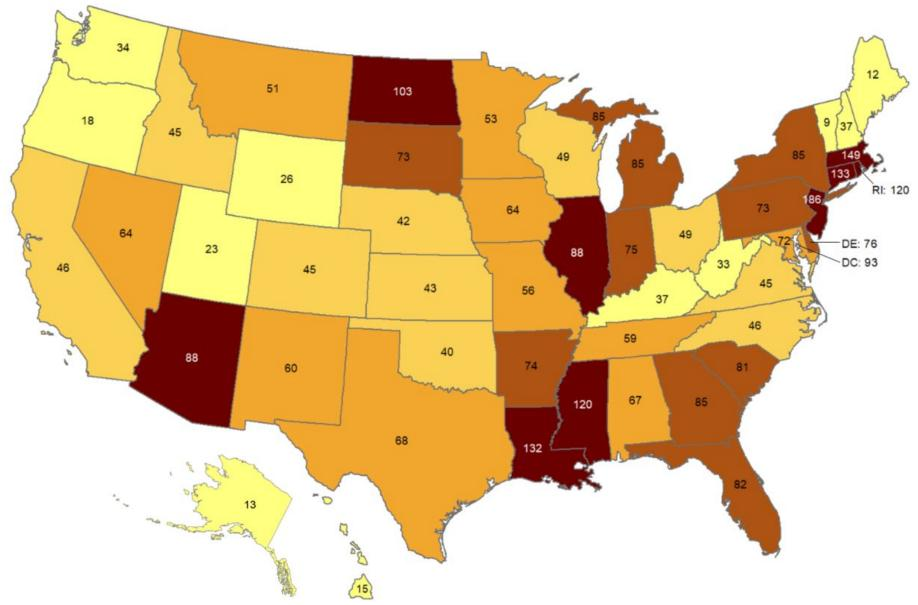


Data from CDC. Available at https://www.cdc.gov/covid-data-tracker/index.html Data as of November 18, 2020

NOTE: CDC numbers include both Confirmed and Probable cases.

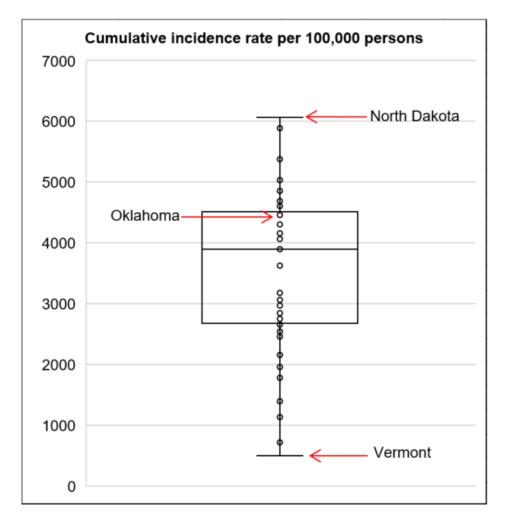
Cumulative death rate of reported COVID-19 cases

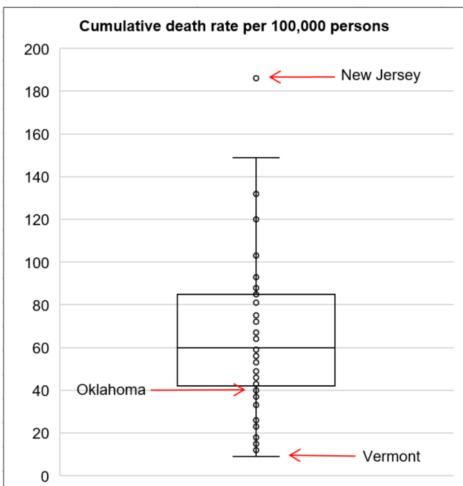
Oklahoma ranks 40 (out of all States and DC) in the cumulative death rate (per 100,000 persons) of reported COVID-19 cases in the US.



Data from CDC. Available at https://www.cdc.gov/covid-data-tracker/index.html Data as of November 18, 2020

Cumulative incidence and cumulative death rate of reported COVID-19 cases





Interpretation: Oklahoma has cumulative incidence that is **above the median** of the US and cumulative death rate **below the median** of the US.

OKLAHOMA EXCESS DEATH ANALYSIS

- + indicates observed count above threshold
- Predicted number of deaths from all causes
- threshold for excess deaths

Weekly number of deaths (from all causes)

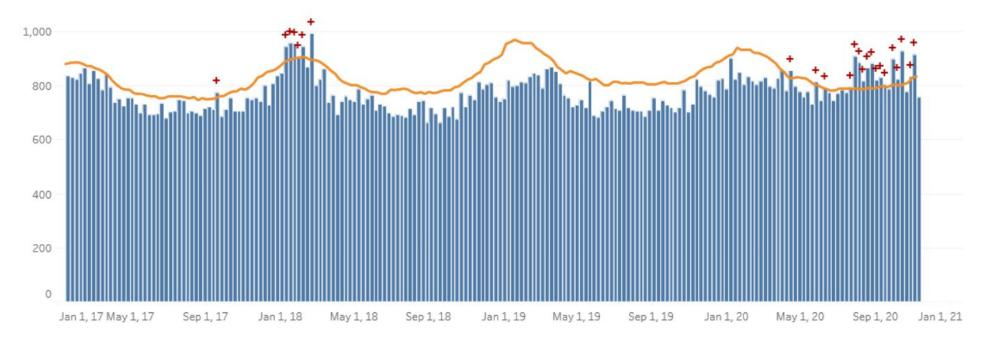


Figure notes: Contains data up to the week-ending date of November 7, 2020. Data in recent weeks are incomplete. Only 60% of the death records are submitted to NCHS within 1-days of the date of death, and completeness varies by jurisdiction.

Source: CDC, National Center for Health Statistics, https://www.cdc.gov/nchs/nvss/vsrr/covid19/excess deaths.htm#dashboard, Nov 19, 2020 11:15am

.....

COVID-19 LTC OR NURSING HOME ASSOCIATED CASES BY COUNTY

Status as of Midnight November 19, 2020

Data are preliminary and are subject to change as cases are processed.

County of Residence	Cases	Recovered**	Deaths
Adair	2	2	0
Alfalfa	1	1	0
Atoka	17	14	0
Beaver	13	10	1
Beckham	73	64	2
Blaine	18	16	0
Bryan	126	103	10
Caddo	128	97	12
Canadian	98	75	1
Carter	16	11	2
Cherokee	7	6	0
Choctaw	73	70	1
Cleveland	450	367	58
Coal	14	10	0
Comanche	62	39	5
Cotton	2	1	0
Craig	11	10	0
Creek	107	90	6
Custer	55	34	4

County of Residence	Cases	Recovered**	Deaths
Delaware	126	89	23
Dewey	3	2	1
Ellis	5	5	0
Garfield	128	113	8
Garvin	12	11	0
Grady	61	52	7
Grant	12	10	1
Greer	50	41	6
Harmon	11	11	0
Harper	2	2	0
Haskell	55	49	3
Hughes	15	11	0
Jackson	92	57	9
Jefferson	3	3	0
Johnston	3	2	0
Kay	52	48	1
Kingfisher	90	83	3
Kiowa	18	11	2
Latimer	16	13	1
Le Flore	183	167	12
Lincoln	102	78	20
Logan	17	16	0
Love	22	10	0

County of Residence	Cases	Recovered**	Deaths
Major	15	7	1
Marshall	4	3	0
Mayes	23	19	1
McClain	87	77	6
McCurtain	94	70	15
McIntosh	39	26	4
Murray	17	15	0
Muskogee	156	122	10
Noble	19	5	0
Nowata	49	44	0
Okfuskee	7	6	0
Oklahoma	1444	1214	127
Okmulgee	55	54	0
Osage	52	46	6
Ottawa	106	98	5
Pawnee	7	7	0
Payne	113	89	4
Pittsburg	149	127	15
Pontotoc	14	12	0
Pottawatomie	139	129	4
Pushmataha	39	35	4
Roger Mills	1	1	0
Rogers	299	207	39

County of Residence	Cases	Recovered**	Deaths
Seminole	96	89	2
Sequoyah	62	57	2
Stephens	60	50	0
Texas	32	26	2
Tillman	28	24	2
Tulsa	745	599	81
Wagoner	88	74	12
Washington	245	199	33
Washita	13	9	0
Woods	6	5	0
Woodward	52	47	3
Total	6706	5496	577

^{**}Recovered: Currently not hospitalized or deceased and 14 days after onset/report.

COVID-19 LTC OR NURSING HOME ASSOCIATED CASES BY FACILITY

Status as of Midnight November 19, 2020

Data are preliminary and are subject to change as cases are processed.

Facility	Cases	Recovered**	Deaths
Aberdeen Heights Assisted Living Community	4	4	0
Aberdeen Memory Care of Tulsa	5	0	1
Accel at Crystal Park	16	9	6
Ada Care Center	3	2	0
Adams PARC Post Acute Recovery Center	95	79	12
Albert Hall	7	0	0
Ambassador Manor Nursing Center	15	10	1
Anadarko Nursing & Rehab	31	25	1
Antlers Manor	1	1	0
Arbor House Assisted Living Center - Norman	4	3	1
Arbor House Assisted Living Center of Mustang	3	0	0
Arbor Village	7	6	0
Artesian Home	6	6	0
Ash Street Place	1	1	0
Ashbrook Village	4	4	0
Aspen Health and Rehab	5	5	0
Atoka Manor	11	8	0
Autumn Leaves of Edmond	34	31	2
Autumn Leaves of Southwest Oklahoma City	3	2	1
Autumn Leaves of Tulsa	1	1	0

Facility	Cases	Recovered**	Deaths
Avondale Cottage of Pryor	1	1	0
Avonlea Cottage of Seminole	14	13	0
Avonlea Cottage of Shawnee, LLC	9	8	0
Ayers Nursing Home	15	7	3
Ballard Nursing Center	1	1	0
Baptist Village of Hugo	59	56	1
Baptist Village of Oklahoma City	36	27	4
Baptist Village of Owasso	13	11	0
Barnsdall Nursing Home	2	2	0
Bartlesville Assisted Living	23	15	0
Bartlesville Health and Rehabilitation Community	98	74	20
Beacon Ridge	4	4	0
Beadles Nursing Home	3	2	0
Beare Manor	1	1	0
Beaver County Nursing Home	13	10	1
Belfair of McAlester	5	4	0
Bell Avenue Nursing Center	18	16	1
Bellarose Senior Living	1	1	0
Bellevue Health and Rehabilitation	78	63	9
Betty Ann Nursing Center	1	0	0
Billings Fairchild Center, Inc	8	3	0
Binger Nursing and Rehabilitation	55	45	10
Blue Ridge Place	1	1	0

Facility	Cases	Recovered**	Deaths
Boyce Manor Nursing Home	8	4	0
Bradford Village Healthcare Center: Nursing Home	13	8	1
Brentwood Extended Care & Rehab	4	4	0
Broadway Manor Nursing Home	38	28	4
Broken Arrow Assisted Living	5	4	1
Broken Arrow Nursing Home, Inc.	23	16	0
Broken Bow Nursing Home	56	41	11
Brookdale Bartlesville North	18	15	3
Brookdale Bartlesville South	8	8	0
Brookdale Broken Arrow	10	8	2
Brookdale Cedar Ridge	6	5	0
Brookdale Chickasha	18	15	3
Brookdale Claremore	1	1	0
Brookdale Durant	26	21	1
Brookdale Edmond Santa Fe	1	1	0
Brookdale Muskogee	14	7	3
Brookdale Norman	1	1	0
Brookdale Stillwater	1	1	0
Brookdale Tulsa 71st and Sheridan	63	49	12
Brookdale Tulsa Midtown	4	1	0
Brookdale Tulsa South	4	3	0
Brookdale Village	2	2	0
Brookdale Weatherford	2	1	0

Facility	Cases	Recovered**	Deaths
Brookridge Retirement Community	4	2	0
Brookside Nursing Center	2	1	0
Brookwood Skilled Nursing and Therapy	4	2	1
Burford Manor	8	5	0
Capitol Hill Skilled Nursing and Therapy	46	39	7
Carnegie Nursing Home, Inc.	35	20	0
Cedar Creek Nursing Center	3	1	0
Cedar Crest Manor	2	2	0
Cedarcrest Care Center	46	38	6
Center of Family Love	5	5	0
Chandler Therapy & Living Center, LLC	53	43	9
Checotah Nursing Center	1	1	0
Cherokee County Nursing Center	3	3	0
Chickasha Nursing Center, Inc	3	3	0
Chisholm Trail Assisted Living	4	1	0
Choctaw Nation Nursing Home	36	32	4
Cimarron Nursing Center	13	11	1
Cimarron Pointe Care Center	7	6	0
Claremore Skilled Nursing and Therapy	5	5	0
Cleveland Manor Nursing & Rehab	2	2	0
Clinton Therapy & Living Center	1	1	0
Colonial Manor II	11	11	0
Colonial Manor Nursing Home	23	19	0

Facility	Cases	Recovered**	Deaths
Colonial Park Manor, LLC	3	3	0
Colonial Terrace Care Center	3	3	0
Community Health Care of Gore	4	3	0
Community Health Center	10	9	1
Copp's Residential Care, Inc	1	1	0
Cordell Christian	5	3	0
Corn Heritage Village and Rehab	8	8	0
Corn Heritage Village and Rehab of Weatherford	22	18	3
Cottonwood Creek Skilled Nursing & Therapy	1	1	0
Country Club Care	7	6	0
Country Club at Woodland Hills	7	6	0
Country Lane	2	1	0
Country Place	1	1	0
Countryside Estates	2	2	0
Countrywood Assisted Living and Memory Care	4	3	0
Covenant Living at Inverness	8	6	1
Coweta Manor Nursing Home	63	52	11
Creekside Village	2	2	0
Cross Timbers Nursing and Rehabilitation	44	41	2
Crossroads Residential Care	7	4	1
Dr W F & Mada Dunaway Manor	14	11	0
Drumright Nursing Home	2	1	0
Eastgate Village Retirement Center	50	45	2

Facility	Cases	Recovered**	Deaths
Eastwood Manor	2	2	0
Edith Kassanavoid Gordon Assisted Living Center	1	1	0
Edmond Healthcare Center	45	36	8
El Reno Post-Acute Rehabilitation Center	2	1	0
Elk City Nursing Center	4	3	0
Elk Crossing	14	13	0
Elkwood Assisted Living and Memory Care	25	21	1
Elmbrook Home	2	1	0
Elmwood Manor Nursing Home	11	11	0
Emerald Care Center Claremore	94	77	6
Emerald Care Center Midwest	24	18	2
Emerald Care Center Southwest LLC	51	47	2
Emerald Care Center Tulsa	9	7	0
Emerald Square Assisted Living Community	3	3	0
English Village Manor	29	11	2
Enid Senior Care	5	3	0
Epworth Villa Health Services	17	16	1
Eufaula Manor Nursing and Rehabilitation Center	17	12	1
Fairfax Manor	2	2	0
Fairmont Skilled Nursing and Therapy	76	72	4
Fairview Fellowship Home for Senior Citizens, Inc	11	4	0
Family Care Center of Fairland	2	2	0
Family Care Center of Kingston	2	2	0

Facility	Cases	Recovered**	Deaths
Featherstone Assisted Living Community of Moore	36	32	4
First Shamrock Care Center	3	3	0
Forest Hills Care and Rehabilitation Center	4	3	0
Forrest Manor Nursing Center	6	6	0
Fort Gibson Nursing Home	2	2	0
Fountain View Manor, Inc	4	4	0
FountainBrook Assisted Living and Memory Support	5	5	0
Four Seasons Rehabilitation & Care	5	5	0
Franciscan Villa	100	80	11
Garland Road Nursing and Rehab Center	5	5	0
Gatesway Foundation, Inc	3	3	0
Glade Avenue Assisted Living	1	1	0
Glade Avenue South	6	2	2
Glenhaven Retirement Village	18	16	2
Glenwood Healthcare	12	8	3
Golden Age Nursing Home of Guthrie, LLC	1	0	0
Golden Oaks Village	27	21	5
Grace Living Center - Clinton	4	2	0
Grace Living Center - Jenks	15	8	4
Grace Living Center - Norman	87	73	12
Grace Living Center - Stillwater	7	2	0
Grace Living Center - Tahlequah East Shawnee	1	0	0
Gracewood Health and Rehab	41	31	6

Facility	Cases	Recovered**	Deaths
Gran Grans Place	1	1	0
Grand Lake Villa	28	15	6
Grandwood Assisted Living, LC	12	8	1
Green Country Care Center	19	16	3
Green Country Village Assisted Living Center	2	2	0
Green Tree at Sand Springs	1	0	0
Greenbrier Nursing Home	9	9	0
Greenbrier Village Residential Living, LLC	1	1	0
Gregston Nursing Home, Inc.	5	4	0
Grove Nursing Center	82	66	16
Harrah Nursing Center	43	37	3
Haskell County Nursing Center, Inc	51	45	3
Hays House	36	31	0
Heartsworth Center for Nursing and Rehabilitation	8	8	0
Heartsworth House Assisted Living	1	1	0
Heatheridge Residential Care Center	1	1	0
Heavener Nursing & Rehab	51	42	7
Hennessey Nursing & Rehab	74	71	2
Henryetta Community Skilled Healthcare & Rehab	3	3	0
Hensley Nursing & Rehab	28	24	2
Heritage Assisted Living	3	3	0
Heritage Community	18	15	2
Heritage Hills Living & Rehabilitation Center	1	1	0

Facility	Cases	Recovered**	Deaths
Heritage Manor	29	28	1
Heritage Park	4	2	0
Heritage Point of Tulsa	1	0	0
Heritage Villa Nursing Center	12	12	0
Heritage Village Nursing Home	3	3	0
Heritage at Brandon Place Health and Rehabilitation	46	37	4
Highland Park Health Care	2	2	0
Hill Nursing Home, Inc	15	13	1
Hillcrest Manor Nursing Center	1	1	0
Hillcrest Nursing Center	19	18	1
Holiday Heights Nursing Home	1	1	0
Homestead of Bethany, LLC	8	7	0
Homestead of Hugo	11	11	0
Homestead of Owasso	1	1	0
Ignite Medical Resort Norman, LLC	44	33	6
Ignite Medical Resort OKC	92	81	11
Iris Memory Care of Edmond	6	6	0
John H. Johnson Care Suites	3	3	0
Kenwood Manor	18	16	1
Lake Country Nursing Center	23	10	0
Lake Drive Care and Rehabilitation Center	39	39	0
Lakeland Manor, Inc	9	7	1
Lakeview Nursing & Rehab	18	13	2

Facility	Cases	Recovered**	Deaths
Landmark of Midwest City Rehabilitation and Nursing	41	34	4
Legacy Village of Stillwater	14	8	0
Legend at 71st St	8	6	1
Legend at Council Road	2	2	0
Legend at Mingo Road	3	3	0
Legend at Rivendell	53	45	5
Leisure Village Health Care Center	9	9	0
Lexington Nursing Home	9	7	0
Lindsay Nursing & Rehab	2	2	0
Linwood Village Nursing & Retirement Apts	14	13	0
Lyndale at Edmond	2	2	0
Magnolia Creek Skilled Nursing and Therapy	36	24	5
Mangum Skilled Nursing and Therapy	54	45	6
Maple Lawn Nursing and Rehabilitation	19	16	1
Maplewood Care Center	9	9	0
McAlester Nursing & Rehab	18	13	1
McCall's Chapel School, Inc #11	2	2	0
McCall's Chapel School, Inc #13	1	1	0
McCall's Chapel School, Inc #4	1	1	0
McCall's Chapel School, Inc #7	1	1	0
McCall's Chapel School, Inc #8	1	1	0
McCall's Chapel School, Inc #9	1	1	0
McLoud Nursing Center	1	0	0

Facility	Cases	Recovered**	Deaths
McMahon-Tomlinson Nursing Center	12	9	1
Meadow Brook Residential Care	26	25	0
Meadowbrook Nursing Center	1	1	0
Meadowlake Estates	76	71	4
Meadowlakes Retirement Village	1	1	0
Medical Park West Rehabilitation	6	3	2
Medicallodges Dewey	3	3	0
Meeker Nursing Center	34	23	10
Memorial Heights Nursing Center	24	17	3
Memorial Nursing Center	25	22	1
Memory Care Center at Emerald	4	3	0
Meridian Nursing Home	3	3	0
Miami Nursing Center, LLC	79	73	3
Mid-Del Skilled Nursing and Therapy	22	15	0
Mitchell Manor	51	49	2
Monroe Manor	5	3	0
Montereau, Inc Assisted Living	3	3	0
Montereau, Inc LTC/SNF	3	3	0
Montevista Rehabilitation and Skilled Care	6	3	0
Mooreland Heritage Manor	20	19	0
Muskogee Nursing Center	12	5	0
New Hope Retirement & Care Center	1	1	0
Noble Health Care Center	9	8	0

Facility	Cases	Recovered**	Deaths
North County Center for Nursing and Rehabilitation	1	1	0
North Winds Living Center	1	1	0
Northhaven Place	10	8	1
Northwest Nursing Center	1	1	0
Oak Hills Living Center	12	11	1
Oakridge Home	1	1	0
Oakridge Nursing Center	53	44	4
Okemah Care Center	1	1	0
Oklahoma Methodist Manor	17	14	2
Oklahoma Veterans Center, Claremore Division	197	120	35
Oklahoma Veterans Center, Clinton Division	18	7	0
Oklahoma Veterans Center, Lawton-Ft. Sill Division	12	9	0
Oklahoma Veterans Center, Norman Division	73	49	19
Oklahoma Veterans Center, Sulfur Division	10	10	0
Oklahoma Veterans Center, Talihina Division	24	18	3
Osage Nursing Home, LLC	4	4	0
Oxford Glen at Owasso	3	3	0
Perry Green Valley Nursing Center, LLC	3	1	0
Pleasant Valley Health Care Center	5	5	0
Pocola Health & Rehab	56	53	3
Ponca City Nursing and Rehabilitation	14	13	0
Prairie House Assisted Living & Memory Care	3	3	0
Prairie Pointe at Stroud	1	0	0

Facility	Cases	Recovered**	Deaths
Primrose Retirement Community of Shawnee	11	10	0
Primrose Retirement Community of Stillwater	2	2	0
Providence Place	1	1	0
Purcell Care Center, LLC	10	8	1
Quail Creek Senior Living	22	18	4
Quail Ridge Living Center, Inc (Colcord, OK)	7	6	0
Quail Ridge Senior Living	24	17	6
Quinton Manor Nursing Home	9	8	0
Rainbow Health Care Community: Nursing Home	64	56	4
Rambling Oaks (Norman)	22	17	2
Rambling Oaks Courtyard Assisted Living & Memory Care	2	1	0
Ranch Terrace Nursing Home	10	6	0
Ranchwood Nursing Center	29	28	1
Reliant Living Center	9	1	0
Reliant Living Center of Del City	1	1	0
River Oaks Skilled Nursing	19	2	0
Riverside Health Services LLC	2	2	0
Robert M Greer Center	1	1	0
Rolling Hills Care Center	9	6	0
Ruth Wilson Hurley Manor	16	12	0
Saint Simeons Episcopal Home	17	17	0
Sand Springs Nursing and Rehabilitation	4	4	0
Seiling Nursing Center	4	3	1

Facility	Cases	Recovered**	Deaths
Seminole Care and Rehabilitation Center	74	68	2
Seminole Pioneer Nursing Home	1	1	0
Senior Suites Healthcare	7	5	1
Senior Village	3	3	0
Sequoyah East Nursing Center, LLC	13	13	0
Sequoyah Manor	36	34	1
Sequoyah Pointe Living Center	3	3	0
Shady Rest Care Center	2	2	0
Shanoan Springs Nursing and Rehabilitation	3	2	0
Share Medical Center	2	2	0
Shattuck Nursing Center	4	4	0
Shawn Manor Nursing Home	1	1	0
Shawnee Colonial Estates Nursing Home	67	62	4
Sienna Extended Care & Rehab	34	33	1
Skiatook Nursing Home	40	34	6
Sommerset Neighborhood	1	0	0
South Park East	44	39	1
South Pointe Rehabilitation and Care Center	170	148	13
Southbrook Healthcare, Inc.	3	2	1
Southern Hills Rehabilitation Center	69	58	10
Southern Oaks Care Center	1	1	0
Southern Plaza Assisted Living and Memory Care	25	24	0
Southern Pointe Living Center	40	31	5

Facility	Cases	Recovered**	Deaths
Spanish Cove Housing Authority	7	6	0
Spiro Nursing Home, Inc.	34	34	0
St. Ann's Skilled Nursing and Therapy	77	62	12
St. Katharine Drexel Retirement Center	6	6	0
Storey Oaks	47	42	0
Stroud Health Care Center South	2	2	0
Summers Healthcare, LLC	4	4	0
Sunset Estates of Purcell	67	63	4
Tamarack Retirement Center	18	14	2
Teal Creek Assisted Living & Memory Care	3	3	0
Tealridge Assisted Living	6	6	0
Ten Oaks Place	2	1	0
The Arbors Assisted Living Center	7	6	0
The Brentwood Senior Living	4	0	0
The Chateau	4	3	0
The Commons	37	37	0
The Commons - AL	1	1	0
The Cottage Extended Care	9	8	1
The Courtyards at Claremore Assisted Living	4	4	0
The Courtyards at Magnolia Creek	9	8	0
The Fountains at Canterbury Health Center	22	11	0
The Gardens	1	1	0
The Gardens at Rivermont	1	1	0

Facility	Cases	Recovered**	Deaths
The Golden Rule Home	42	40	0
The Grand at Bethany Skilled Nursing and Therapy	1	1	0
The Health Center at Concordia	24	21	1
The Health Center at Concordia ALC	6	6	0
The Highlands at Owasso	14	12	1
The King's Daughters & Sons Nursing Home	10	10	0
The Lakes	4	4	0
The Linden at Stonehaven Square	8	4	4
The Living Center	27	21	3
The Mansion at Waterford	20	18	2
The Neighborhoods at Baptist Village of Elk City	6	6	0
The Oaks Healthcare Center	2	2	0
The Parke Assisted Living	3	3	0
The Regency Skilled Nursing and Therapy	2	2	0
The Renaissance of Stillwater - Assisted Living	2	2	0
The Springs Skilled Nursing and Therapy	27	21	1
The Timbers Skilled Nursing and Therapy	35	27	3
The Veraden	1	1	0
The Villages at Southern Hills	70	57	10
The Wilshire Skilled Nursing and Therapy	3	3	0
The Wolfe Living Center at Summit Ridge	11	8	1
Touchmark at Coffee Creek	2	2	0
Town of Vici Nursing Home	2	2	0

Facility	Cases	Recovered**	Deaths
Tulsa Assisted Living and Memory Care	2	2	0
Tulsa Nursing Center	29	26	1
Tuscany Village Nursing Center	21	18	1
Tuttle Care Center	22	20	2
University Park Skilled Nursing & Therapy	2	2	0
University Village	18	18	0
Via Christi Village Ponca City	6	5	0
Vian Nursing & Rehab, LLC	8	6	1
Victorian Estates	2	2	0
Village Health Care Center	11	11	0
Village Lodge of Ardmore Village	1	1	0
Village at Oakwood	4	3	1
Village on the Park	37	30	6
Wagoner Health & Rehab	6	6	0
Walnut Grove Living Center	65	52	12
Warr Acres Nursing Center	18	15	1
Washita Valley Living Center	3	3	0
Weatherwood Assisted Living and Memory Care	3	1	0
Wellington Parke, LLC	1	1	0
West Wind Assisted Living	10	7	0
Westbrook Gardens	5	2	1
Westbrook Healthcare, Inc	2	2	0
Westhaven Nursing Home	76	66	2

Facility	Cases	Recovered**	Deaths
Westview Cottages	4	4	0
Wewoka Healthcare Center	1	1	0
Wildewood Skilled Nursing and Therapy	4	4	0
Wilkins Health and Rehabilitation Community	11	10	0
Willow Haven Nursing Home	26	24	1
Willow Park Health Care Center	15	8	4
Willowood at Mustang Assisted Living and Memory Care	1	1	0
Windridge Nursing and Rehabilitation Center	14	11	2
Windsor Hills Nursing Center	2	2	0
Woodland Park Home, Inc	5	4	0
Woodlands Skilled Nursing & Therapy	1	1	0
Woodward Skilled Nursing and Therapy	31	27	3
York Manor Nursing Home	2	2	0
Zarrow Pointe	6	6	0
Total	6706	5496	577

^{**}Recovered: Currently not hospitalized or deceased and 14 days after onset/report.

ACKNOWLEDGEMENT

The weel	kly report is	made by	y possible	through the	e efforts o	f county and	city public l	nealth and	healthcare pro	fessionals.	

NOTES

Every effort is made to ensure accuracy and the data is up-to-date for the time period reported. For daily updates on COVID-19, please visit https://coronavirus.health.ok.gov/

DISCLAIMER

The purpose of publishing aggregated statistical COVID-19 data through the OSDH Dashboard, the Executive Order Report, and the Weekly Epidemiology and Surveillance Report is to support the needs of the general public in receiving important and necessary information regarding the state of the health and safety of the citizens of Oklahoma. These resources may be used only for statistical purposes and may not be used in any way that would determine the identity of any reported cases.