## OKLAHOMA COVID-19 WEEKLY REPORT

Weekly Epidemiology and Surveillance Report December 11 - 17, 2020



PURPOSE To provide up-to-date weekly epidemiological data on COVID-19 in Oklahoma.

# **SNAPSHOT**

|                              | Dec 11 – Dec 17 | Change <sup>1</sup> | Total   |
|------------------------------|-----------------|---------------------|---------|
| Cases                        | 22,751          | 6.3%                | 248,204 |
| Recovered cases <sup>2</sup> | 20,061          | 0.0%                | 214,290 |
| Deaths                       | 164             | 13.9%               | 2,144   |

| CAS                            | SES             | <u>DEATHS</u>                  |                  |  |
|--------------------------------|-----------------|--------------------------------|------------------|--|
| Persons<br>aged 50<br>and over | Females         | Persons<br>aged 50<br>and over | Males            |  |
| 34%                            | 53%             | 96%                            | 56%              |  |
| of <u>cases</u>                | of <u>cases</u> | of <u>deaths</u>               | of <u>deaths</u> |  |

## **KEY POINTS**

- 22,751 cases were reported in the past week 6.3% increase from the week before (Dec 4 Dec 10).
- 164 deaths were reported in the past week
   13.9% increase from the week before (Dec 4 Dec 10).
- 14,821 (6.0%) cases have been hospitalized
- 2,447,260 specimens have been tested in total

The average age of cases was 40 years.

The youngest case was **less than a year old** and the oldest case was **100+ years**.

The average age of individuals who died was **75** years.

The youngest individual to die from COVID-19 was less than 15 years and the oldest was 100+ years.

<sup>1.</sup> Change from the week of Dec 4- Dec 10, 2020.

<sup>2.</sup> Currently not hospitalized or deceased and 14 days after onset/report.

#### **COVID- 19 VACCINE DATA**

|                    | Dec 11 – Dec 17 | Total Number |
|--------------------|-----------------|--------------|
| Doses Received     | 33,150          | 33,150       |
| Doses Administered | 2,253           | 2,253        |

Source: COVID-19 Vaccination Reporting Specification Dataset

Oklahoma State Immunization Information System (OSIIS)

Data reflect information entered as of 11:59PM 12/16/2020

#### **COVID-19 VACCINE FRAMEWORK**

#### PHASE 1:

- Long Term Care Residents and Staff
- Health Care Workers Providing Direct Inpatient COVID Care
- Public health staff conducting front line COVID-19 pandemic mitigation and control activities
- Oklahoma, state licensed, Emergency Medical Technicians and Paramedics

## PHASE 2:

- First responders
- Health care workers providing direct, COVID outpatient care and services
- Adults age 65 and older, and adults of any age with comorbidities
- Teachers and staff in Pre-K-12 schools and educational settings
- Staff and residents in congregate locations and worksites
- · Public health staff supporting front line efforts

#### PHASE 3:

- Teachers, students, residents and administrative staff in educational settings (if the vaccine is approved for ages <18 years to receive the vaccine)
- Critical Infrastructure Personnel as Specified in the 3<sup>rd</sup> Executive Order

#### PHASE 4:

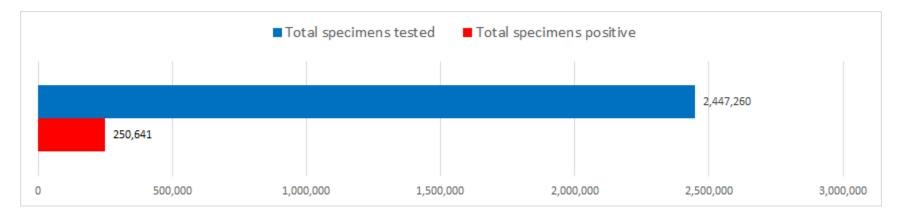
Open to all Oklahoma residents

# **DISEASE TESTING**

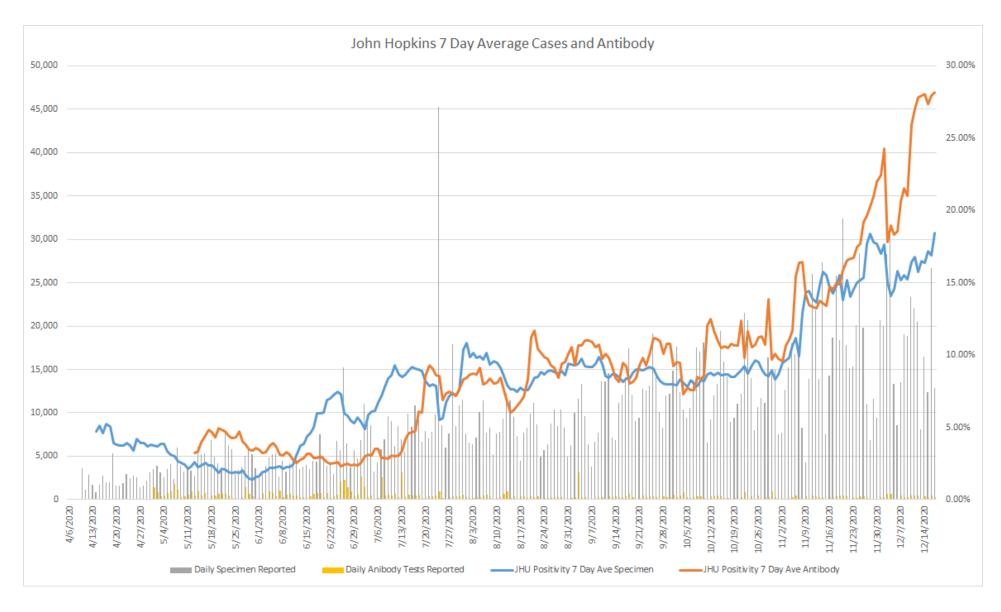
|                            | Dec 11 – Dec 17 | Total Number |
|----------------------------|-----------------|--------------|
| Specimens tested, count    | 119,221         | 2,447,260    |
| Specimens positive, count  | 17,751          | 250,641      |
| Percent positive           | 14.9%           | 10.2%        |
| Johns Hopkins positivity % | 18.4%           | 10.2%        |
| Antibody tested, count     | 2,221           | 103,518      |
| Antibody positive, count   | 620             | 7,767        |
| Antibody percent positive  | 27.9%           | 7.5%         |

Source: This data is obtained outside of individual case data reported to the OSDH Acute Disease Service and comes from a daily survey of state and private laboratories and facilities that are performing Covid-19 testing.

Note: Specimen counts may not reflect unique individuals.



## JOHNS HOPKINS 7 DAY AVERAGE POSITIVITY RATE FOR SPECIMEN AND ANTIBODY CASES

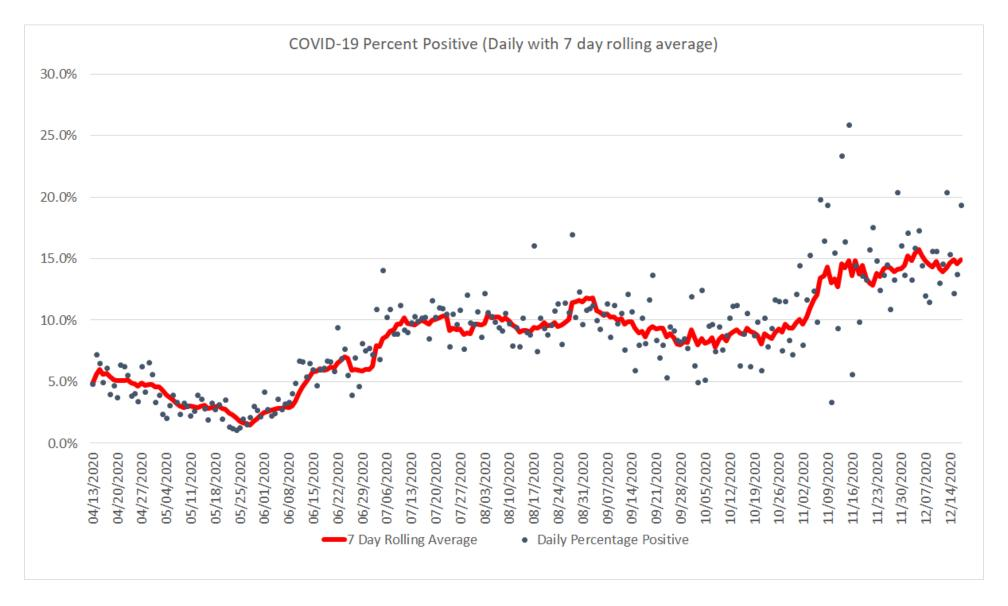


Oklahoma, December 17, 2020

Source: This data is obtained outside of individual case data reported to the OSDH Acute Disease Service and comes from a daily survey of state and private laboratories and facilities that are performing Covid-19 testing.

Note: On July 24, 2020 fourteen labs began reporting to OSDH that had been testing since May 18, 2020.

#### **COVID-19 TESTS DAILY PERCENT POSITIVE WITH 7 DAY ROLLING AVERAGE**



Oklahoma, December 17, 2020

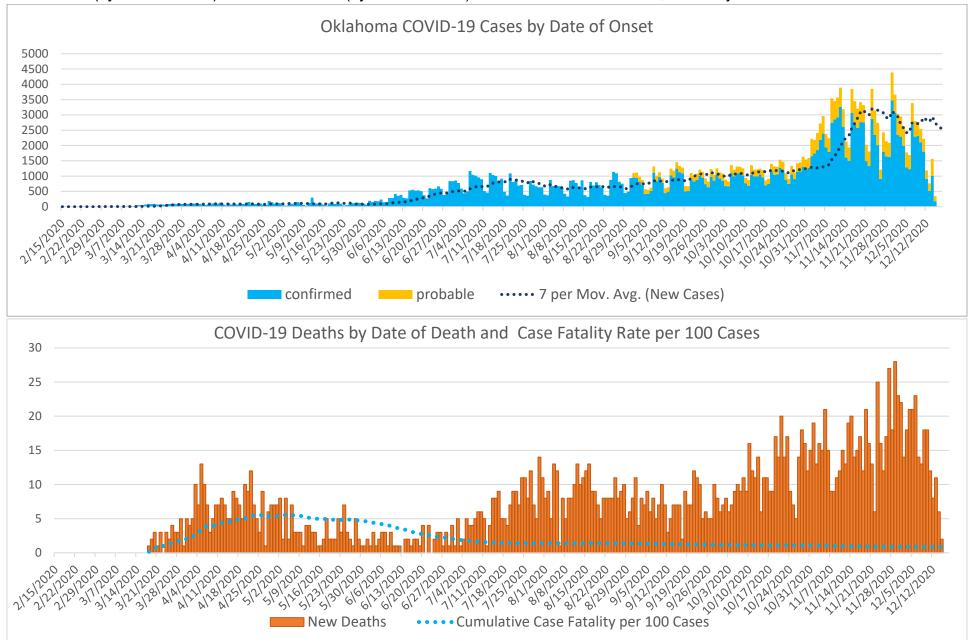
Source: This data is obtained outside of individual case data reported to the OSDH Acute Disease Service and comes from a daily survey of state and private laboratories and facilities that are performing Covid-19 testing.

# **EPIDEMIOLOGICAL ESTIMATES**

|  | Estimate                         | Notes / Interpretation  |
|--|----------------------------------|---|
| Cases  |                                  |   |
| Cumulative incidence*                                      | 6,294.7<br>(per 100,000 persons) | From March 7 to December 17, there were about 6,294 (per 100,000) new cases of COVID-19 in Oklahoma.  |
| Absolute change in cumulative incidence from previous week | 34.1<br>(per 100,000 persons)    | Compared to December 4 – December 10 there were 34 (per 100,000) more cases of COVID-19 reported in Oklahoma during the past week (Dec 11– Dec 17).   |
| Disease Severity   |                                  |   |
| Case-fatality risk (crude)                                 | 0.9%                             | The estimate is not adjusted for the lag time from reporting to death (i.e., delay between the time someone dies and the time their death is reported). The fatality estimate could be lower due to cases that were undiagnosed or had milder symptoms. |
| Cumulative Hospitalization rate (overall)                  | 375.9<br>(per 100,000 persons)   | About 375 people per 100,000 have ever been hospitalized for COVID-19 during this outbreak.   |

## **CASES AND DEATHS**

New cases (by date of onset) and new deaths (by date of death) of COVID-19 in Oklahoma, February–December 2020



Please note the different axes for new cases (top—from 0 to 5,000 for new cases) and new deaths (bottom—from 0 to 30 for new deaths). Additionally, a 7 day lag has been applied to the trend line based on information collected to-date for 7/19 and 7/25 where within 7 days of onset date approximately 80% of the cases had been reported.

# **DEMOGRAPHIC INFORMATION AS OF DECEMBER 17, 2020**

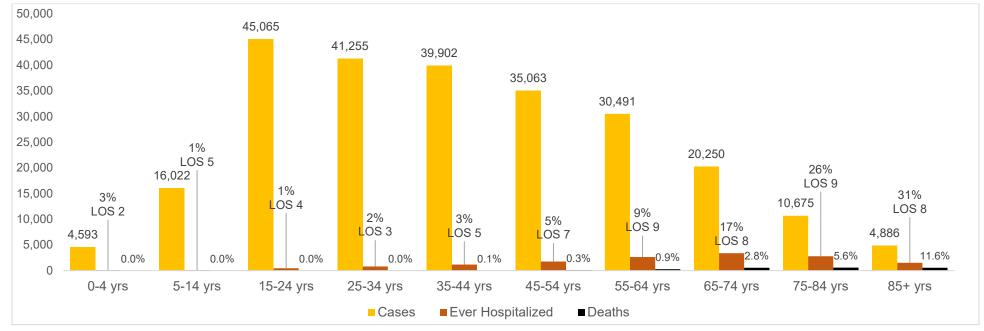
| Count (%)¹         count (%)¹         Incidence Rate²           Oklahoma         248,204         2144         6,294.7           Gender           Male         117,548         (47.4)         1200         (56.0)         6,018.7           Female         130,656         (52.6)         944         (44.0)         6,655.5           Unknown         0         (0.0)         (0.0)         1,763.6           5-14         4,593         (1.9)         0         (0.0)         1,763.6           5-14         16,022         (6.5)         1         (0.0)         1,763.6           5-14         45,065         (18.2)         3         (0.1)         3         (0.1)         3         (0.1)         3         (0.1)         3         (0.1)         3         (0.1)         3 <th <="" colspan="2" th=""><th>Cumulative<br/>Mortality Rate<sup>2</sup></th></th> | <th>Cumulative<br/>Mortality Rate<sup>2</sup></th> |  | Cumulative<br>Mortality Rate <sup>2</sup> |
|--|--|--|---|
| Male   | Wiortainty Nate                                    |  |   |
| Male   117,548   (47.4)   1200   (56.0)   6,018.7  | 54.4   |  |   |
| Female Unknown 0 (52.6) 944 (44.0) 6,565.5  Unknown 0 (0.0) 0 (0.0)  Age group  Under 1- 4 4,593 (1.9) 0 (0.0) 2,978.6 5-14 16,022 (6.5) 1 (0.0) 2,978.6 15-24 45,065 (18.2) 3 (0.1) 8,379.0 25-34 41,255 (16.6) 14 (0.7) 7,594.6 35-44 39,902 (16.1) 31 (1.4) 8,136.8 45-54 35,063 (14.1) 95 (4.4) 7,617.3 55-64 30,491 (12.3) 272 (12.7) 6,179.2 65-74 20,250 (8.2) 562 (26.2) 5,646.2 75-84 10,675 (4.3) 599 (27.9) 5,686.9 85+ 4,886 (2.0) 567 (26.4) 6,675.2 Unknown 2 (0.0)  Race  American Indian or Alaska Native Asian or Pacific Islander Alaska Native Black or African American Multiracial/Other 8,668 (3.5) 66 (3.1) 2,094.9   |  |  |   |
| Unknown 0 (0.0) 0 (0.0)  Age group  Under 1- 4 4,593 (1.9) 0 (0.0) 1,763.6 5-14 16,022 (6.5) 1 (0.0) 2,978.6 15-24 45,065 (18.2) 3 (0.1) 8,379.0 25-34 41,255 (16.6) 14 (0.7) 7,594.6 35-44 39,902 (16.1) 31 (1.4) 8,136.8 45-54 35,063 (14.1) 95 (4.4) 7,617.3 55-64 30,491 (12.3) 272 (12.7) 6,179.2 65-74 20,250 (8.2) 562 (26.2) 5,646.2 75-84 10,675 (4.3) 599 (27.9) 5,686.9 85+ 4,886 (2.0) 567 (26.4) 6,675.2 Unknown 2 (0.0)  Race  American Indian or Alaska Native 23,631 (9.5) 185 (8.6) 7,692.8 Asian or Pacific Islander 4,998 (2.0) 33 (1.5) 5,644.1 Black or African American 14,563 (5.9) 133 (6.2) 5,062.2 Multiracial/Other 8,668 (3.5) 66 (3.1) 2,094.9  | 61.4   |  |   |
| Age group  Under 1- 4  | 47.4   |  |   |
| Under 1- 4   |  |  |   |
| 5-14 16,022 (6.5) 1 (0.0) 2,978.6<br>15-24 45,065 (18.2) 3 (0.1) 8,379.0<br>25-34 41,255 (16.6) 14 (0.7) 7,594.6<br>35-44 39,902 (16.1) 31 (1.4) 8,136.8<br>45-54 35,063 (14.1) 95 (4.4) 7,617.3<br>55-64 30,491 (12.3) 272 (12.7) 6,179.2<br>65-74 20,250 (8.2) 562 (26.2) 5,646.2<br>75-84 10,675 (4.3) 599 (27.9) 5,686.9<br>85+ 4,886 (2.0) 567 (26.4) 6,675.2<br>Unknown 2 (0.0)  Race  American Indian or Alaska Native 23,631 (9.5) 185 (8.6) 7,692.8<br>Asian or Pacific Islander 4,998 (2.0) 33 (1.5) 5,644.1<br>Black or African American 14,563 (5.9) 133 (6.2) 5,062.2<br>Multiracial/Other 8,668 (3.5) 66 (3.1) 2,094.9   |  |  |   |
| 15-24  | 0.0  |  |   |
| 25-34 41,255 (16.6) 14 (0.7) 7,594.6 35-44 39,902 (16.1) 31 (1.4) 8,136.8 45-54 35,063 (14.1) 95 (4.4) 7,617.3 55-64 30,491 (12.3) 272 (12.7) 6,179.2 65-74 20,250 (8.2) 562 (26.2) 5,646.2 75-84 10,675 (4.3) 599 (27.9) 5,686.9 85+ 4,886 (2.0) 567 (26.4) 6,675.2 Unknown 2 (0.0)  Race  American Indian or Alaska Native 23,631 (9.5) 185 (8.6) 7,692.8 Asian or Pacific Islander 4,998 (2.0) 33 (1.5) 5,644.1 Black or African American 14,563 (5.9) 133 (6.2) 5,062.2 Multiracial/Other 8,668 (3.5) 66 (3.1) 2,094.9   | 0.2  |  |   |
| 35-44 39,902 (16.1) 31 (1.4) 8,136.8 45-54 35,063 (14.1) 95 (4.4) 7,617.3 55-64 30,491 (12.3) 272 (12.7) 6,179.2 65-74 20,250 (8.2) 562 (26.2) 5,646.2 75-84 10,675 (4.3) 599 (27.9) 5,686.9 85+ 4,886 (2.0) 567 (26.4) 6,675.2 Unknown 2 (0.0)  Race  American Indian or Alaska Native 23,631 (9.5) 185 (8.6) 7,692.8 Asian or Pacific Islander 4,998 (2.0) 33 (1.5) 5,644.1 Black or African American 14,563 (5.9) 133 (6.2) 5,062.2 Multiracial/Other 8,668 (3.5) 66 (3.1) 2,094.9  | 0.6  |  |   |
| A5-54 35,063 (14.1) 95 (4.4) 7,617.3 55-64 30,491 (12.3) 272 (12.7) 6,179.2 65-74 20,250 (8.2) 562 (26.2) 5,646.2 75-84 10,675 (4.3) 599 (27.9) 5,686.9 85+ 4,886 (2.0) 567 (26.4) 6,675.2 Unknown 2 (0.0)  Race  American Indian or Alaska Native 23,631 (9.5) 185 (8.6) 7,692.8 Asian or Pacific Islander 4,998 (2.0) 33 (1.5) 5,644.1 Black or African American 14,563 (5.9) 133 (6.2) 5,062.2 Multiracial/Other 8,668 (3.5) 66 (3.1) 2,094.9   | 2.6  |  |   |
| 55-64 30,491 (12.3) 272 (12.7) 6,179.2 65-74 20,250 (8.2) 562 (26.2) 5,646.2 75-84 10,675 (4.3) 599 (27.9) 5,686.9 85+ 4,886 (2.0) 567 (26.4) 6,675.2 Unknown 2 (0.0)  Race  American Indian or Alaska Native 23,631 (9.5) 185 (8.6) 7,692.8 Asian or Pacific Islander 4,998 (2.0) 33 (1.5) 5,644.1 Black or African American 14,563 (5.9) 133 (6.2) 5,062.2 Multiracial/Other 8,668 (3.5) 66 (3.1) 2,094.9  | 6.3  |  |   |
| 65-74 20,250 (8.2) 562 (26.2) 5,646.2 75-84 10,675 (4.3) 599 (27.9) 5,686.9 85+ 4,886 (2.0) 567 (26.4) 6,675.2 Unknown 2 (0.0)  Race  American Indian or Alaska Native 23,631 (9.5) 185 (8.6) 7,692.8 Asian or Pacific Islander 4,998 (2.0) 33 (1.5) 5,644.1 Black or African American 14,563 (5.9) 133 (6.2) 5,062.2 Multiracial/Other 8,668 (3.5) 66 (3.1) 2,094.9   | 20.6   |  |   |
| 75-84 10,675 (4.3) 599 (27.9) 5,686.9 85+ 4,886 (2.0) 567 (26.4) 6,675.2 Unknown 2 (0.0)  Race  American Indian or Alaska Native 23,631 (9.5) 185 (8.6) 7,692.8 Asian or Pacific Islander 4,998 (2.0) 33 (1.5) 5,644.1 Black or African American 14,563 (5.9) 133 (6.2) 5,062.2 Multiracial/Other 8,668 (3.5) 66 (3.1) 2,094.9   | 55.1   |  |   |
| 85+ 4,886 (2.0) 567 (26.4) 6,675.2  Unknown 2 (0.0)  Race  American Indian or Alaska Native 23,631 (9.5) 185 (8.6) 7,692.8  Asian or Pacific Islander 4,998 (2.0) 33 (1.5) 5,644.1  Black or African American 14,563 (5.9) 133 (6.2) 5,062.2  Multiracial/Other 8,668 (3.5) 66 (3.1) 2,094.9   | 156.7  |  |   |
| Unknown 2 (0.0)  Race  American Indian or Alaska Native 23,631 (9.5) 185 (8.6) 7,692.8  Asian or Pacific Islander 4,998 (2.0) 33 (1.5) 5,644.1  Black or African American 14,563 (5.9) 133 (6.2) 5,062.2  Multiracial/Other 8,668 (3.5) 66 (3.1) 2,094.9   | 319.1  |  |   |
| American Indian or Alaska Native 23,631 (9.5) 185 (8.6) 7,692.8  Asian or Pacific Islander 4,998 (2.0) 33 (1.5) 5,644.1  Black or African American 14,563 (5.9) 133 (6.2) 5,062.2  Multiracial/Other 8,668 (3.5) 66 (3.1) 2,094.9  | 774.6  |  |   |
| American Indian or Alaska Native       23,631       (9.5)       185       (8.6)       7,692.8         Asian or Pacific Islander       4,998       (2.0)       33       (1.5)       5,644.1         Black or African American       14,563       (5.9)       133       (6.2)       5,062.2         Multiracial/Other       8,668       (3.5)       66       (3.1)       2,094.9   |  |  |   |
| Asian or Pacific Islander 4,998 (2.0) 33 (1.5) 5,644.1  Black or African American 14,563 (5.9) 133 (6.2) 5,062.2  Multiracial/Other 8,668 (3.5) 66 (3.1) 2,094.9   |  |  |   |
| Black or African American 14,563 (5.9) 133 (6.2) 5,062.2  Multiracial/Other 8,668 (3.5) 66 (3.1) 2,094.9   | 60.2   |  |   |
| Multiracial/Other 8,668 (3.5) 66 (3.1) 2,094.9   | 37.3   |  |   |
| 5,555 (c.c) =,55 m   | 46.2   |  |   |
| MIL 11   | 16.0   |  |   |
| White 142,308 (57.3) 1541 (71.9) 5,000.4   | 54.1   |  |   |
| Unknown <b>54,036 (21.8) 186 (8.7)</b>   |  |  |   |
| Ethnicity  |  |  |   |
| Hispanic or Latino 29,401 (11.8) 120 (5.6) 6,852.1   | 28.0   |  |   |
| Not Hispanic or Latino 153,431 (61.8) 1754 (81.8) 4,366.3  | 49.9   |  |   |
| Unknown/Other 65,372 (26.3) 270 (12.6)   |  |  |   |

Percentages may not add up to 100 due to rounding.
 Rate per 100,000 population

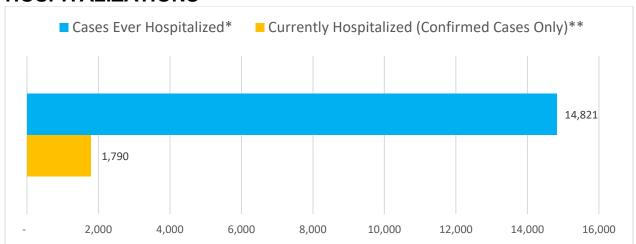
# AGE DISTRIBUTION OF NEW CASES/DEATHS FROM DECEMBER 11- DECEMBER 17

| Age group  | New Cases | Percentage | New Deaths | Percentage |
|------------|-----------|------------|------------|------------|
| Under 1- 4 | 447       | 2.0%       | 0          | 0.0%       |
| 5-14       | 1,710     | 7.5%       | 0          | 0.0%       |
| 15-24      | 3,698     | 16.3%      | 0          | 0.0%       |
| 25-34      | 3,590     | 15.8%      | 0          | 0.0%       |
| 35-44      | 3,696     | 16.2%      | 3          | 1.8%       |
| 45-54      | 3,243     | 14.3%      | 9          | 5.5%       |
| 55-64      | 3,011     | 13.2%      | 21         | 12.8%      |
| 65-74      | 1,918     | 8.4%       | 45         | 27.4%      |
| 75-84      | 1,019     | 4.5%       | 46         | 28.0%      |
| 85+        | 419       | 1.8%       | 40         | 24.4%      |

# CUMULATIVE CASES, PERCENT HOSPITALIZED, AVERAGE LENGTH OF STAY (OCT CASES) AND DEATHS BY AGE GROUP



## **HOSPITALIZATIONS**

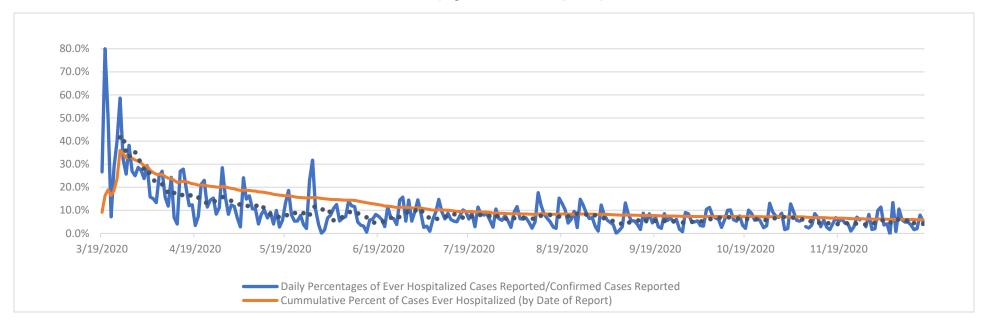


**14,821 Ever Hospitalized Cases** (includes discharged, deceased, currently hospitalized and recovered).

Average age of cases hospitalized: 62.2

Average age of cases not hospitalized: 39.2

# PERCENT OF CASES EVER HOSPITALIZED (by date of report)



Source: OSDH Acute Disease Registry

<sup>\*</sup>Ever hospitalized includes discharged, deceased, currently hospitalized and recovered as of 12/17/2020.

<sup>\*\*</sup>Source OSDH Beds Survey. Note, facility response rate of 99% on 12/17//2020. This total reflects all cases as reported by Acute, Focus, Rehabilitation and Tribal facilities that responded to the survey on this date.

.....

# AT-RISK SETTINGS HEALTHCARE & NON-HEALTHCARE

| Status    | Non-Healthcare<br>Worker<br>count (%)* | Healthcare<br>Worker<br>count (%)* |
|-----------|--|------------------------------------|
| Active    | 30,926 (13.0)                          | 844 (7.9)                          |
| Deceased  | 2,124 (0.9)                            | 20 (0.2)                           |
| Recovered | 204,503 (86.1)                         | 9,787 (91.9)                       |
| Total     | 237,553                                | 10,651                             |

# CORRECTIONAL FACILITIES<sup>1</sup>

|         | Cases (%)*   | Deaths (%)* |  |
|---------|--------------|-------------|--|
| Inmates | 3,936 (78.8) | 31 (93.9)   |  |
| Staff   | 1,060 (21.2) | 2 (6.1)     |  |
| Total   | 4,996        | 33          |  |

<sup>&</sup>lt;sup>1</sup>Correctional facilities include prisons, jails, and juvenile detention center

# LONG TERM CARE (LTC) FACILITIES<sup>2</sup>

|           | Cases (%)*   | Deaths (%)* |
|-----------|--------------|-------------|
| Residents | 5,414 (62.3) | 681 (99.4)  |
| Staff     | 3,273 (37.7) | 4 (0.6)     |
| Total     | 8,687        | 685         |

<sup>&</sup>lt;sup>2</sup>Long term care facility or nursing home.

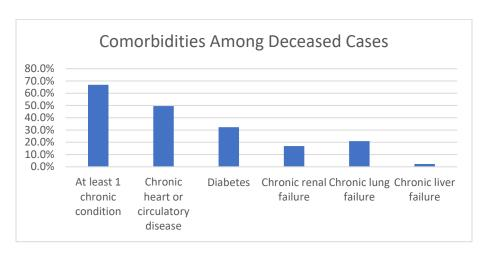
Detailed counts of LTC Cases by County and Facility can be found at the end of this report.

.....

## **COMORBIDITIES AMONG DECEASED CASES**

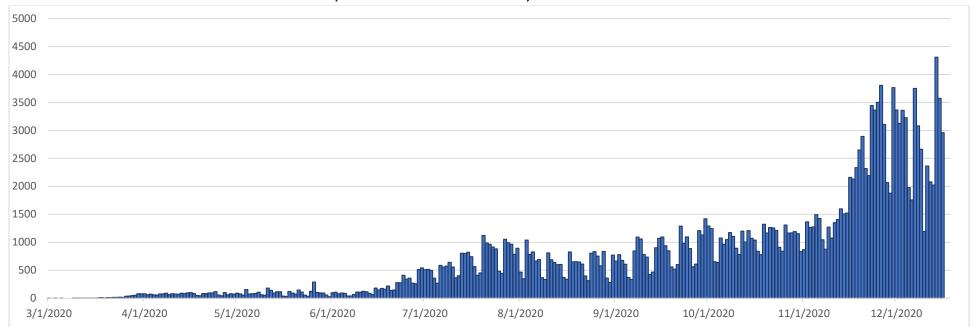
| Comorbidities                             | Number (%)   |
|---|--------------|
| At least 1 chronic condition <sup>3</sup> | 1,435 (66.9) |
| Chronic heart or circulatory disease      | 1,063 (49.6) |
| Diabetes                                  | 693 (32.3)   |
| Chronic renal failure                     | 362 (16.9)   |
| Chronic lung failure                      | 448 (20.9)   |
| Chronic liver failure                     | 50 (2.3)     |

<sup>&</sup>lt;sup>3</sup>Chronic conditions include; chronic heart or circulatory disease, diabetes, chronic lung failure, chronic liver failure and renal failure.



# RECOVERED CASES

Distribution of recovered cases of COVID-19, March - December 2020, Oklahoma



Note: A recovered case is an individual currently not hospitalized or deceased AND 14 days after the onset of symptoms

## **IMPACT OF MASK MANDATES**

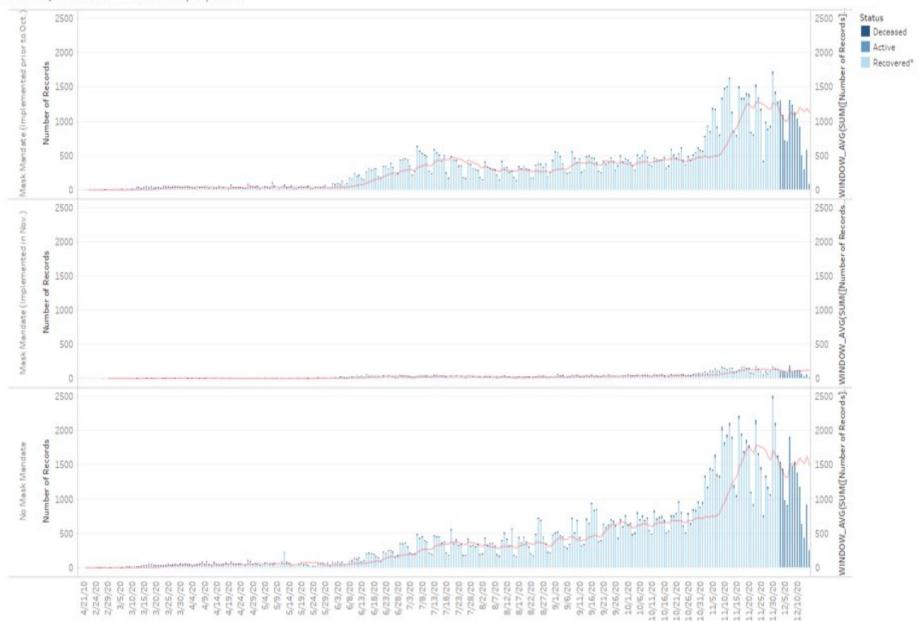
There are several important factors to consider in examining the data on case rates in mask mandate communities vs. those without:

- 1. As can be seen in this week's figure, there have been several municipalities adopt a mask mandate recently. Because mask usage prevents new infections but does not impact those currently in the incubation period, it is not appropriate to include these recent additions in the same group as communities that adopted mandates prior to October. Indeed, it is likely that increasing disease rates in these communities influenced the decision to adopt mandates.
- 2. The percentage change in case rates provided represent only a comparison from one single day to another. The full difference in rates can only be estimated by comparing data on all days within the period of interest. Such analysis is beyond the scope of this summary.
- 3. Mask mandates have been implemented primarily in densely populated metropolitan areas. Experience has shown that, in absence of mitigation efforts, such urban areas will have higher rates of disease transmission than in less populated areas. This can be observed in the graph above in the period before mid-July. The rate of increase was clearly higher in those communities that eventually adopted mask mandates. If urban populations have rates at or below those of less populated areas, it is likely that mitigation efforts are having a beneficial impact. Of course, mask mandates are not the only mitigation effort being employed, and it is not possible to determine what effect that alone has.

|   | 7 Day Average Number of Cases by date of Onset* with 7 day lag |       |       |       |       | Percent | Percent             |                         |
|---|--|-------|-------|-------|-------|---------|---------------------|-------------------------|
|   | 1-Aug  | 1-Sep | 1-Oct | 1-Nov | 1-Dec | 15-Dec  | Change 8/1 to 12/15 | Change<br>11/1 to 12/15 |
| Mask Cities (Prior to Oct.)                             | 330  | 291   | 379   | 478   | 1,249 | 1,128   | 242%                | 136%                    |
| per 100,000 Pop'l                                       | 20.5   | 18.1  | 23.5  | 29.7  | 77.5  | 70.0    |                     | 130%                    |
| Mask Cities (Nov.)                                      | 25   | 21    | 37    | 48    | 138   | 116     | 364%                | 142%                    |
| per 100,000 Pop'l                                       | 17.7   | 14.9  | 26.2  | 34.0  | 97.6  | 82.1    |                     | 14270                   |
| No Mask Areas   | 319  | 386   | 628   | 717   | 1,641 | 1,497   | 369%                | 109%                    |
| per 100,000 Pop'l                                       | 14.5   | 17.5  | 28.5  | 32.5  | 74.5  | 67.9    |                     | 10976                   |
| Mask (Prior to Oct.) vs No Mask<br>Incidence Difference | 41%  | 3%    | -17%  | -9%   | 4%    | 3%      |                     |                         |

# **IMPACT OF MASK MANDATES (continued)**

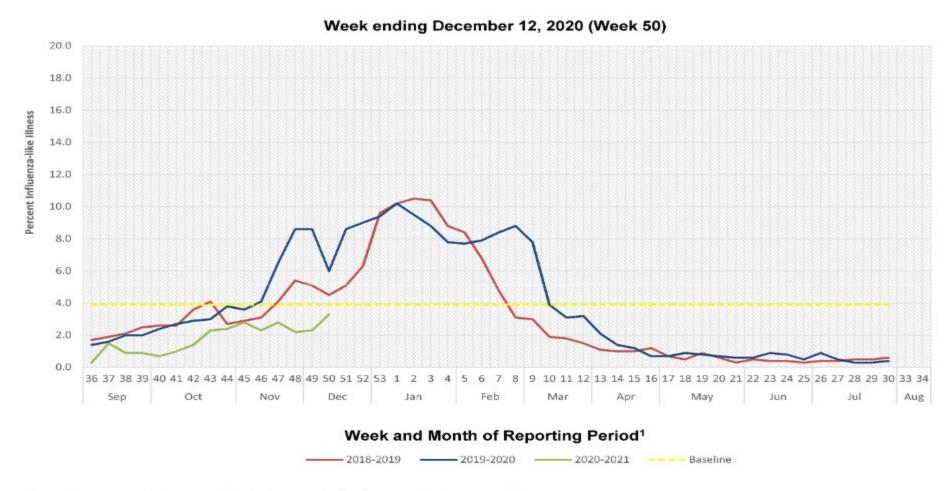
Status by Date of Onset as of 12/17/2020



The trends of sum of Number of Records and WINDOW\_AVG(SUM([Number of Records]), -14, -7) for Event Dt Day broken down by Mask Mandate. For pane Sum of Number of Records: Color shows details about Status. The view is filtered on Status, which keeps Active, Deceased and Recovered\*.

#### SYMPTOMS CRITERIA

# WEEKLY PERCENT OF INFLUENZA-LIKE ILLNESS BASED ON TOTAL PATIENT VISITS TO SENTINEL CLINICIANS, OKLAHOMA VIRAL RESPIRATORY ILLNESS SURVEILLANCE SYSTEM, 2018-2021



<sup>1</sup>These units correspond to the number of weeks in a year and allow for a comparison between multiple seasons.

**Interpretation**: Data on Influenza-Like Illness (ILI) decreased to 3.3% of outpatient visits exhibiting fever with cough or sore throat. This week's value of 3.3% is below Oklahoma's baseline ILI of 3.9%.

Note: Data current up to week ending December 12, 2020 (Week 50).

**Source:** <a href="https://oklahoma.gov/content/dam/ok/en/health/health2/aem-documents/prevention-and-preparedness/acute-disease-service/disease-information/flu-view">https://oklahoma.gov/content/dam/ok/en/health/health2/aem-documents/prevention-and-preparedness/acute-disease-service/disease-information/flu-view</a>

## **COVID-19 RELATED EMERGENCY DEPARTMENT VISITS**

Oklahoma State Syndromic Surveillance of COVID-19 related ED Visits April 1- December 16, 2020

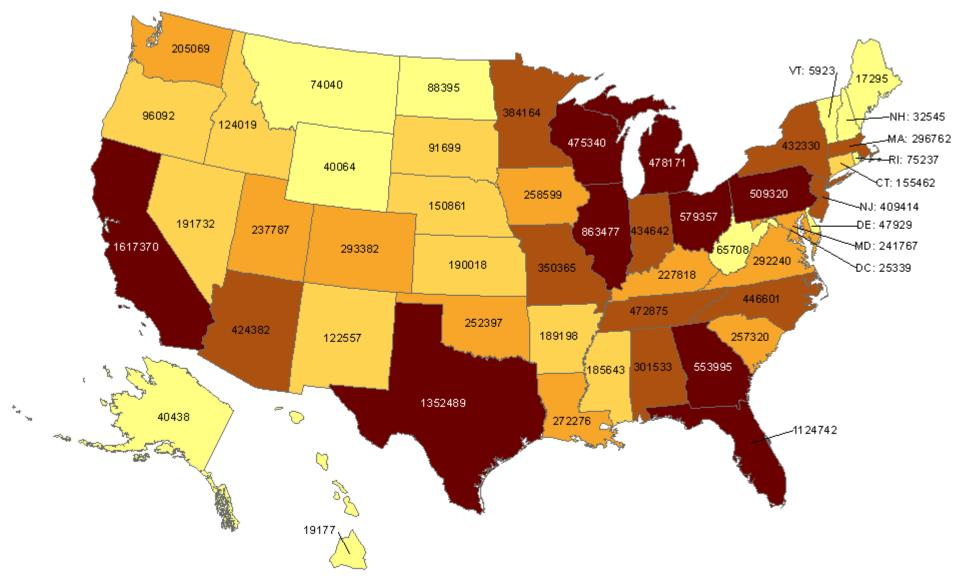


**Interpretation**: Data from syndromic surveillance shows that the number of COVID-19 related emergency department visits has been within the expected range for the past 2 weeks as indicated by the blue dots on the observed line.

## **OKLAHOMA IN COMPARISON**

# **Total number of reported COVID-19 cases**

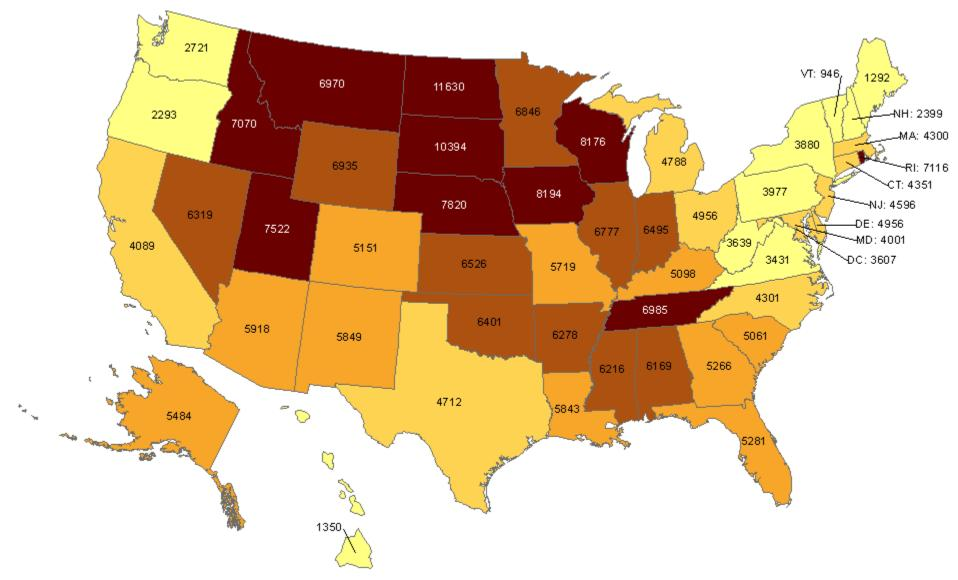
Oklahoma ranks 25 (out of all States and DC) in the total number of reported COVID-19 cases in the US.



Data from CDC. Available at <a href="https://www.cdc.gov/covid-data-tracker/index.html">https://www.cdc.gov/covid-data-tracker/index.html</a> Data as of December 16, 2020

# **Cumulative incidence of reported COVID-19 cases**

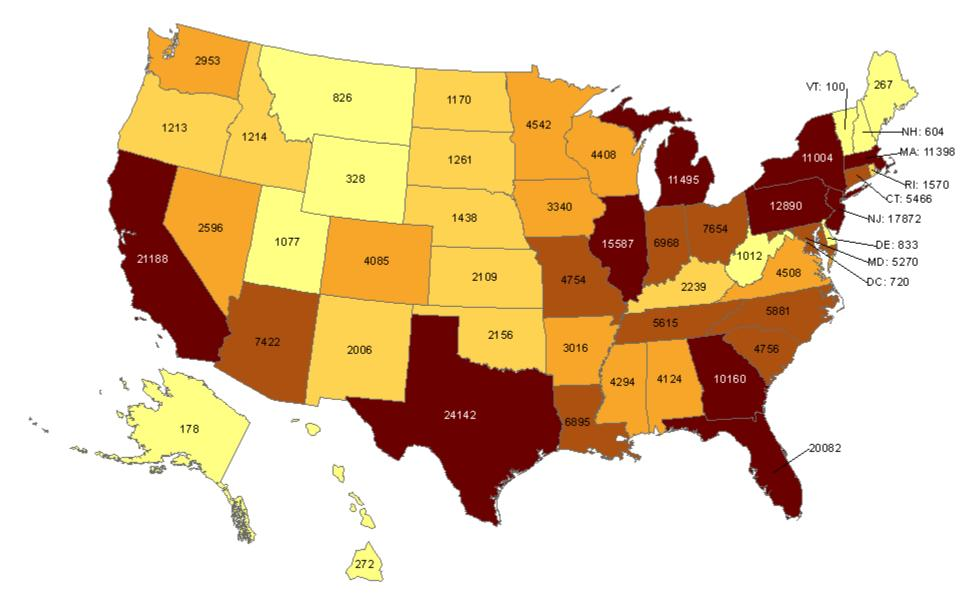
Oklahoma ranks 16 (out of all States and DC) in the cumulative incidence (per 100,000 persons) of reported COVID-19 cases in the US.



Data from CDC. Available at <a href="https://www.cdc.gov/covid-data-tracker/index.html">https://www.cdc.gov/covid-data-tracker/index.html</a> Data as of December 16, 2020

# **Total number of reported COVID-19 deaths**

Oklahoma ranks 32 (out of all States and DC) in the total number of reported COVID-19 deaths in the US.

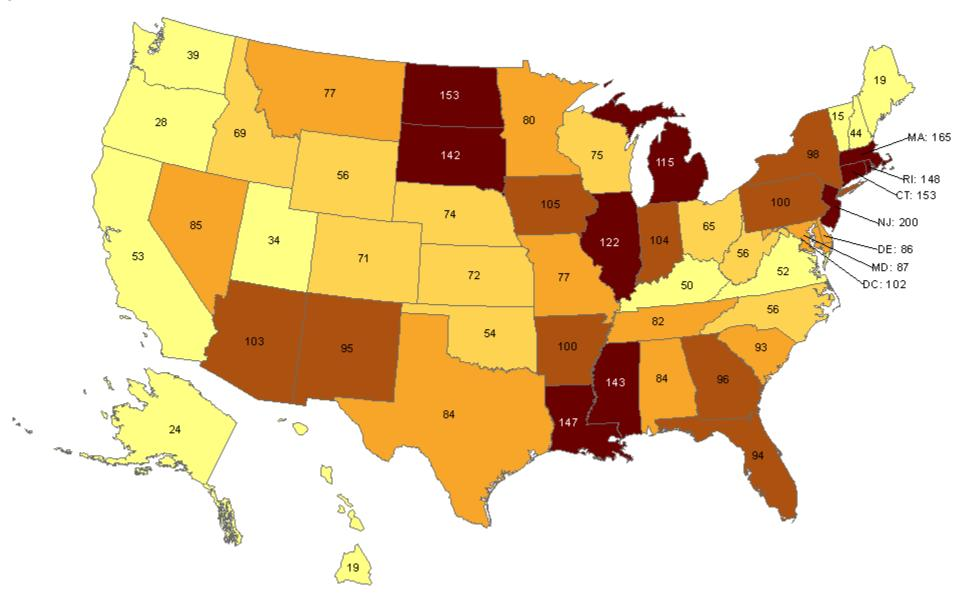


Data from CDC. Available at <a href="https://www.cdc.gov/covid-data-tracker/index.html">https://www.cdc.gov/covid-data-tracker/index.html</a> Data as of December 16, 2020

NOTE: CDC numbers include both Confirmed and Probable cases.

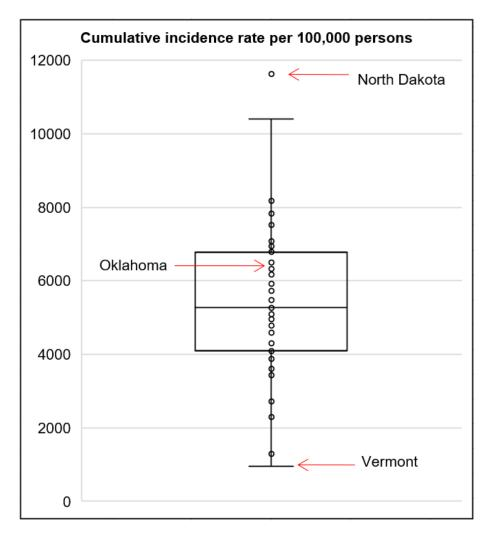
# **Cumulative death rate of reported COVID-19 cases**

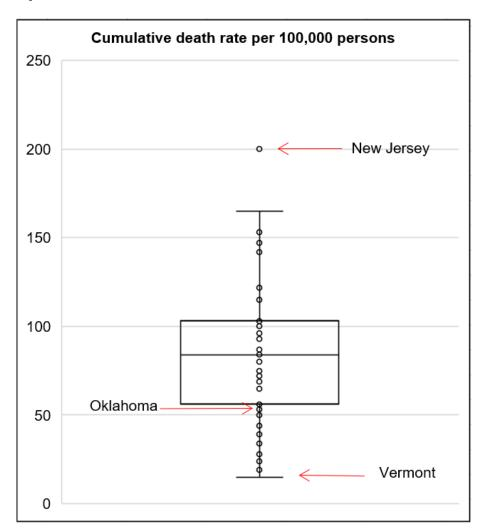
Oklahoma ranks **40** (out of all States and DC) in the cumulative death rate (per 100,000 persons) of reported COVID-19 cases in the US.



Data from CDC. Available at <a href="https://www.cdc.gov/covid-data-tracker/index.html">https://www.cdc.gov/covid-data-tracker/index.html</a> Data as of December 16, 2020

# Cumulative incidence and cumulative death rate of reported COVID-19 cases





**Interpretation**: Oklahoma has cumulative incidence that is **above the median** of the US and cumulative death rate **below the median** of the US.

.....

# **OKLAHOMA EXCESS DEATH ANALYSIS**

- + indicates observed count above threshold
- Predicted number of deaths from all causes
- threshold for excess deaths

## Weekly number of deaths (from all causes)

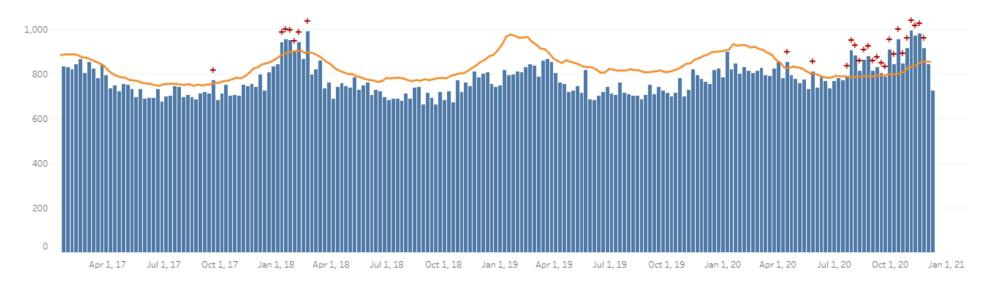


Figure notes: Contains data up to the week-ending date of December 5, 2020. Data in recent weeks are incomplete. Only 60% of the death records are submitted to NCHS within 1-days of the date of death, and completeness varies by jurisdiction.

Source: CDC, National Center for Health Statistics, https://www.cdc.gov/nchs/nvss/vsrr/covid19/excess\_deaths.htm#dashboard, Dec 17, 2020 9AM

.....

# **COVID-19 LTC OR NURSING HOME ASSOCIATED CASES BY COUNTY**

Status as of Midnight December 16 2020

Data are preliminary and are subject to change as cases are processed.

| County of Residence | Cases | Recovered** | Deaths |
|---------------------|-------|-------------|--------|
| Adair               | 4     | 3           | 0      |
| Alfalfa             | 4     | 4           | 0      |
| Atoka               | 68    | 51          | 1      |
| Beaver              | 15    | 12          | 1      |
| Beckham             | 83    | 72          | 2      |
| Blaine              | 22    | 19          | 0      |
| Bryan               | 128   | 102         | 11     |
| Caddo               | 141   | 117         | 15     |
| Canadian            | 167   | 153         | 3      |
| Carter              | 26    | 17          | 2      |
| Cherokee            | 63    | 30          | 2      |
| Choctaw             | 82    | 78          | 1      |
| Cleveland           | 531   | 434         | 62     |
| Coal                | 64    | 55          | 3      |
| Comanche            | 110   | 77          | 8      |
| Cotton              | 43    | 37          | 4      |
| Craig               | 29    | 21          | 1      |
| Creek               | 148   | 127         | 10     |
| Custer              | 147   | 88          | 12     |

| County of Residence | Cases | Recovered** | Deaths |
|---------------------|-------|-------------|--------|
| Delaware            | 172   | 126         | 25     |
| Dewey               | 5     | 3           | 1      |
| Ellis               | 5     | 5           | 0      |
| Garfield            | 155   | 137         | 9      |
| Garvin              | 25    | 19          | 1      |
| Grady               | 132   | 109         | 12     |
| Grant               | 12    | 11          | 1      |
| Greer               | 50    | 41          | 6      |
| Harmon              | 12    | 11          | 0      |
| Harper              | 2     | 2           | 0      |
| Haskell             | 56    | 50          | 3      |
| Hughes              | 20    | 18          | 0      |
| Jackson             | 103   | 71          | 14     |
| Jefferson           | 19    | 16          | 0      |
| Johnston            | 6     | 5           | 0      |
| Kay                 | 95    | 71          | 3      |
| Kingfisher          | 102   | 93          | 3      |
| Kiowa               | 41    | 33          | 3      |
| Latimer             | 18    | 14          | 1      |
| Le Flore            | 187   | 172         | 12     |
| Lincoln             | 126   | 98          | 21     |
| Logan               | 84    | 61          | 1      |
| Love                | 25    | 23          | 0      |

| County of Residence | Cases | Recovered** | Deaths |
|---------------------|-------|-------------|--------|
| Major               | 67    | 61          | 3      |
| Marshall            | 13    | 12          | 0      |
| Mayes               | 57    | 28          | 2      |
| McClain             | 106   | 92          | 6      |
| McCurtain           | 95    | 71          | 16     |
| McIntosh            | 92    | 36          | 4      |
| Murray              | 30    | 28          | 0      |
| Muskogee            | 205   | 144         | 13     |
| Noble               | 130   | 125         | 1      |
| Nowata              | 49    | 49          | 0      |
| Okfuskee            | 10    | 10          | 0      |
| Oklahoma            | 1,573 | 1,344       | 143    |
| Okmulgee            | 69    | 65          | 0      |
| Osage               | 66    | 52          | 6      |
| Ottawa              | 163   | 131         | 5      |
| Pawnee              | 32    | 10          | 0      |
| Payne               | 128   | 114         | 4      |
| Pittsburg           | 181   | 154         | 15     |
| Pontotoc            | 47    | 37          | 1      |
| Pottawatomie        | 153   | 139         | 6      |
| Pushmataha          | 41    | 37          | 4      |
| Roger Mills         | 1     | 1           | 0      |
| Rogers              | 356   | 260         | 40     |

| County of Residence | Cases | Recovered** | Deaths |
|---------------------|-------|-------------|--------|
| Seminole            | 97    | 89          | 3      |
| Sequoyah            | 67    | 60          | 2      |
| Stephens            | 108   | 81          | 3      |
| Texas               | 66    | 55          | 4      |
| Tillman             | 28    | 25          | 2      |
| Tulsa               | 869   | 688         | 97     |
| Wagoner             | 93    | 77          | 12     |
| Washington          | 260   | 218         | 34     |
| Washita             | 25    | 14          | 1      |
| Woods               | 29    | 22          | 1      |
| Woodward            | 54    | 48          | 3      |
| Total               | 8,687 | 7,063       | 685    |

<sup>\*\*</sup>Recovered: Currently not hospitalized or deceased and 14 days after onset/report.

# COVID-19 LTC OR NURSING HOME ASSOCIATED CASES BY FACILITY

Status as of Midnight December 16, 2020

Data are preliminary and are subject to change as cases are processed.

| Facility                                      | Cases | Recovered** | Deaths |
|---|-------|-------------|--------|
| Aberdeen Heights Assisted Living Community    | 9     | 5           | 0      |
| Aberdeen Memory Care of Tulsa                 | 6     | 3           | 2      |
| Accel at Crystal Park                         | 28    | 16          | 6      |
| Ada Care Center                               | 3     | 2           | 0      |
| Adams PARC Post Acute Recovery Center         | 98    | 83          | 13     |
| Albert Hall                                   | 7     | 7           | 0      |
| Ambassador Manor Nursing Center               | 21    | 12          | 3      |
| Anadarko Nursing & Rehab                      | 32    | 27          | 1      |
| Antlers Manor                                 | 1     | 1           | 0      |
| Arbor House Assisted Living Center - Norman   | 11    | 7           | 1      |
| Arbor House Assisted Living Center of Mustang | 33    | 28          | 2      |
| Arbor House Reminisce                         | 34    | 30          | 2      |
| Arbor Village                                 | 8     | 8           | 0      |
| Artesian Home                                 | 6     | 6           | 0      |
| Ash Street Place                              | 3     | 2           | 0      |
| Ashbrook Village                              | 5     | 4           | 0      |
| Aspen Health and Rehab                        | 9     | 7           | 0      |
| Atoka Manor                                   | 62    | 45          | 1      |
| Autumn Leaves of Edmond                       | 34    | 30          | 4      |
| Autumn Leaves of Southwest Oklahoma City      | 3     | 2           | 1      |

| Facility   | Cases | Recovered** | Deaths |
|--|-------|-------------|--------|
| Autumn Leaves of Tulsa                           | 1     | 1           | 0      |
| Avondale Cottage of Pryor                        | 1     | 1           | 0      |
| Avonlea Cottage of Seminole                      | 15    | 14          | 0      |
| Avonlea Cottage of Shawnee, LLC                  | 9     | 8           | 0      |
| Ayers Nursing Home                               | 17    | 11          | 3      |
| Ballard Nursing Center                           | 24    | 20          | 1      |
| Baptist Village of Hugo                          | 59    | 56          | 1      |
| Baptist Village of Oklahoma City                 | 46    | 39          | 4      |
| Baptist Village of Owasso                        | 15    | 15          | 0      |
| Barnsdall Nursing Home                           | 2     | 2           | 0      |
| Bartlesville Assisted Living                     | 23    | 20          | 0      |
| Bartlesville Health and Rehabilitation Community | 103   | 79          | 20     |
| Beacon Ridge                                     | 5     | 5           | 0      |
| Beadles Nursing Home                             | 25    | 19          | 1      |
| Beare Manor                                      | 1     | 1           | 0      |
| Beaver County Nursing Home                       | 16    | 13          | 1      |
| Belfair of McAlester                             | 10    | 9           | 0      |
| Belfair of Shawnee                               | 1     | 1           | 0      |
| Bell Avenue Nursing Center                       | 18    | 16          | 2      |
| Bellarose Senior Living                          | 1     | 1           | 0      |
| Bellevue Health and Rehabilitation               | 90    | 75          | 10     |
| Betty Ann Nursing Center                         | 3     | 2           | 0      |
| Billings Fairchild Center, Inc                   | 129   | 127         | 0      |

| Facility   | Cases | Recovered** | Deaths |
|--|-------|-------------|--------|
| Binger Nursing and Rehabilitation                | 56    | 45          | 10     |
| Blue Ridge Place                                 | 1     | 1           | 0      |
| Blue River Healthcare, Inc                       | 1     | 1           | 0      |
| Boyce Manor Nursing Home                         | 13    | 12          | 0      |
| Bradford Village Healthcare Center: Nursing Home | 14    | 9           | 1      |
| Brentwood Extended Care & Rehab                  | 14    | 7           | 0      |
| Broadway Living Center                           | 2     | 1           | 0      |
| Broadway Manor Nursing Home                      | 39    | 28          | 4      |
| Broken Arrow Assisted Living                     | 6     | 5           | 1      |
| Broken Arrow Nursing Home, Inc.                  | 32    | 28          | 4      |
| Broken Bow Nursing Home                          | 56    | 41          | 11     |
| Brookdale Bartlesville North                     | 18    | 15          | 3      |
| Brookdale Bartlesville South                     | 9     | 9           | 0      |
| Brookdale Broken Arrow                           | 10    | 8           | 2      |
| Brookdale Cedar Ridge                            | 6     | 6           | 0      |
| Brookdale Chickasha                              | 19    | 16          | 3      |
| Brookdale Claremore                              | 3     | 2           | 0      |
| Brookdale Durant                                 | 26    | 21          | 1      |
| Brookdale Edmond Santa Fe                        | 3     | 3           | 0      |
| Brookdale Muskogee                               | 19    | 9           | 5      |
| Brookdale Norman                                 | 1     | 1           | 0      |
| Brookdale Shawnee                                | 1     | 1           | 0      |
| Brookdale Stillwater                             | 1     | 1           | 0      |

| Facility                                 | Cases | Recovered** | Deaths |
|--|-------|-------------|--------|
| Brookdale Tulsa 71st and Sheridan        | 65    | 51          | 12     |
| Brookdale Tulsa Midtown                  | 5     | 2           | 0      |
| Brookdale Tulsa South                    | 5     | 4           | 0      |
| Brookdale Village                        | 3     | 3           | 0      |
| Brookdale Weatherford                    | 8     | 1           | 0      |
| Brookridge Retirement Community          | 5     | 2           | 0      |
| Brookside Nursing Center                 | 7     | 7           | 0      |
| Brookwood Skilled Nursing and Therapy    | 5     | 3           | 1      |
| Burford Manor                            | 11    | 11          | 0      |
| Callaway Nursing Home                    | 10    | 6           | 0      |
| Capitol Hill Skilled Nursing and Therapy | 46    | 39          | 7      |
| Carnegie Nursing Home, Inc.              | 39    | 31          | 3      |
| Cedar Creek Nursing Center               | 10    | 7           | 0      |
| Cedar Crest Manor                        | 5     | 5           | 0      |
| Cedarcrest Care Center                   | 46    | 38          | 6      |
| Center of Family Love                    | 7     | 7           | 0      |
| Chandler Therapy & Living Center, LLC    | 53    | 43          | 9      |
| Checotah Nursing Center                  | 3     | 1           | 0      |
| Cherokee County Nursing Center           | 12    | 5           | 0      |
| Chickasha Nursing Center, Inc            | 11    | 9           | 1      |
| Chisholm Trail Assisted Living           | 7     | 6           | 0      |
| Choctaw Nation Nursing Home              | 36    | 32          | 4      |
| Cimarron Nursing Center                  | 14    | 11          | 1      |

| Facility                                       | Cases | Recovered** | Deaths |
|--|-------|-------------|--------|
| Cimarron Pointe Care Center                    | 24    | 19          | 1      |
| Claremore Skilled Nursing and Therapy          | 11    | 10          | 0      |
| Cleveland Manor Nursing & Rehab                | 10    | 3           | 0      |
| Clinton Therapy & Living Center                | 1     | 1           | 0      |
| Colonial Manor II                              | 11    | 11          | 0      |
| Colonial Manor Nursing Home                    | 23    | 19          | 1      |
| Colonial Park Manor, LLC                       | 4     | 4           | 0      |
| Colonial Terrace Care Center                   | 3     | 3           | 0      |
| Community Health Care of Gore                  | 7     | 6           | 0      |
| Community Health Center                        | 10    | 9           | 1      |
| Copp's Residential Care, Inc                   | 1     | 1           | 0      |
| Cordell Christian                              | 6     | 6           | 0      |
| Corn Heritage Village and Rehab                | 15    | 12          | 1      |
| Corn Heritage Village and Rehab of Weatherford | 36    | 28          | 4      |
| Cottonwood Creek Skilled Nursing & Therapy     | 12    | 6           | 0      |
| Country Club Care                              | 19    | 12          | 0      |
| Country Club at Woodland Hills                 | 7     | 6           | 0      |
| Country Lane                                   | 2     | 1           | 0      |
| Country Place                                  | 1     | 1           | 0      |
| Countryside Estates                            | 3     | 3           | 0      |
| Countrywood Assisted Living and Memory Care    | 12    | 9           | 0      |
| Covenant Living at Inverness                   | 12    | 10          | 1      |
| Covenant Living of Bixby                       | 1     | 1           | 0      |

| Facility  | Cases | Recovered** | Deaths |
|---|-------|-------------|--------|
| Coweta Manor Nursing Home                       | 63    | 52          | 11     |
| Creekside Village                               | 2     | 2           | 0      |
| Cross Timbers Nursing and Rehabilitation        | 46    | 41          | 3      |
| Crossroads Residential Care                     | 7     | 4           | 1      |
| Dr W F & Mada Dunaway Manor                     | 39    | 32          | 2      |
| Drumright Nursing Home                          | 11    | 11          | 0      |
| Eastgate Village Retirement Center              | 55    | 46          | 2      |
| Eastwood Manor                                  | 48    | 31          | 0      |
| Edith Kassanavoid Gordon Assisted Living Center | 1     | 1           | 0      |
| Edmond Healthcare Center                        | 45    | 36          | 8      |
| El Reno Post-Acute Rehabilitation Center        | 4     | 4           | 0      |
| Elk City Nursing Center                         | 8     | 5           | 0      |
| Elk Crossing                                    | 21    | 15          | 2      |
| Elkwood Assisted Living and Memory Care         | 25    | 22          | 1      |
| Elmbrook Home                                   | 5     | 5           | 0      |
| Elmwood Manor Nursing Home                      | 11    | 11          | 0      |
| Emerald Care Center Claremore                   | 119   | 103         | 6      |
| Emerald Care Center Midwest                     | 25    | 21          | 2      |
| Emerald Care Center Southwest LLC               | 51    | 48          | 2      |
| Emerald Care Center Tulsa                       | 10    | 9           | 0      |
| Emerald Square Assisted Living Community        | 3     | 3           | 0      |
| English Village Manor                           | 40    | 23          | 5      |
| Enid Senior Care                                | 12    | 11          | 1      |

| Facility   | Cases | Recovered** | Deaths |
|--|-------|-------------|--------|
| Epworth Villa Health Services                        | 17    | 16          | 1      |
| Eufaula Manor Nursing and Rehabilitation Center      | 66    | 21          | 1      |
| Fairfax Manor  | 9     | 6           | 0      |
| Fairmont Skilled Nursing and Therapy                 | 76    | 72          | 4      |
| Fairview Fellowship Home for Senior Citizens, Inc    | 68    | 63          | 2      |
| Family Care Center of Fairland                       | 2     | 2           | 0      |
| Family Care Center of Kingston                       | 4     | 3           | 0      |
| Featherstone Assisted Living Community of Moore      | 36    | 32          | 4      |
| First Shamrock Care Center                           | 3     | 3           | 0      |
| Forest Hills Care and Rehabilitation Center          | 13    | 8           | 1      |
| Forrest Manor Nursing Center                         | 6     | 6           | 0      |
| Fort Gibson Nursing Home                             | 12    | 4           | 1      |
| Fountain View Manor, Inc                             | 6     | 6           | 0      |
| FountainBrook Assisted Living and Memory Support     | 6     | 6           | 0      |
| Four Seasons Rehabilitation & Care                   | 6     | 5           | 0      |
| Franciscan Villa                                     | 102   | 89          | 12     |
| Garland Road Nursing and Rehab Center                | 7     | 6           | 0      |
| Gatesway Foundation, Inc                             | 3     | 3           | 0      |
| Glade Avenue Assisted Living                         | 2     | 2           | 0      |
| Glade Avenue South                                   | 6     | 2           | 2      |
| Glenhaven Retirement Village                         | 22    | 20          | 2      |
| Glenwood Healthcare                                  | 17    | 13          | 4      |
| Go Ye Village Continuum of Care Retirement Community | 5     | 2           | 1      |

| Facility  | Cases | Recovered** | Deaths |
|---|-------|-------------|--------|
| Golden Age Nursing Home of Guthrie, LLC           | 66    | 44          | 1      |
| Golden Oaks Village                               | 28    | 22          | 5      |
| Grace Living Center - Clinton                     | 5     | 4           | 0      |
| Grace Living Center - Jenks                       | 20    | 14          | 4      |
| Grace Living Center - Norman                      | 88    | 73          | 12     |
| Grace Living Center - Stillwater                  | 12    | 10          | 0      |
| Grace Living Center - Tahlequah East Shawnee      | 1     | 1           | 0      |
| Gracewood Health and Rehab                        | 42    | 32          | 6      |
| Gran Grans Place                                  | 1     | 1           | 0      |
| Grand Lake Villa                                  | 31    | 19          | 6      |
| Grandwood Assisted Living, LC                     | 36    | 31          | 3      |
| Green Country Care Center                         | 19    | 16          | 3      |
| Green Country Village Assisted Living Center      | 4     | 3           | 0      |
| Green Tree at Sand Springs                        | 1     | 1           | 0      |
| Greenbrier Nursing Home                           | 10    | 9           | 0      |
| Greenbrier Village Residential Living, LLC        | 2     | 2           | 0      |
| Gregston Nursing Home, Inc.                       | 8     | 7           | 0      |
| Grove Nursing Center                              | 82    | 66          | 16     |
| Harrah Nursing Center                             | 44    | 39          | 3      |
| Haskell County Nursing Center, Inc                | 52    | 46          | 3      |
| Hays House  | 36    | 36          | 0      |
| Heartsworth Center for Nursing and Rehabilitation | 29    | 20          | 2      |
| Heartsworth House Assisted Living                 | 1     | 1           | 0      |

| Facility  | Cases | Recovered** | Deaths |
|---|-------|-------------|--------|
| Heatheridge Residential Care Center                 | 1     | 1           | 0      |
| Heavener Nursing & Rehab                            | 52    | 43          | 7      |
| Hennessey Nursing & Rehab                           | 75    | 73          | 2      |
| Henryetta Community Skilled Healthcare & Rehab      | 3     | 3           | 0      |
| Hensley Nursing & Rehab                             | 30    | 27          | 2      |
| Heritage Assisted Living                            | 3     | 3           | 0      |
| Heritage Community                                  | 28    | 24          | 2      |
| Heritage Hills Living & Rehabilitation Center       | 1     | 1           | 0      |
| Heritage Manor                                      | 29    | 28          | 1      |
| Heritage Park                                       | 5     | 5           | 0      |
| Heritage Point of Tulsa                             | 1     | 1           | 0      |
| Heritage Villa Nursing Center                       | 13    | 12          | 0      |
| Heritage Village Nursing Home                       | 6     | 3           | 0      |
| Heritage at Brandon Place Health and Rehabilitation | 52    | 42          | 4      |
| High Cedar Residential Care                         | 1     | 0           | 0      |
| Higher Call Nursing Center                          | 6     | 0           | 0      |
| Highland Park Health Care                           | 6     | 6           | 0      |
| Hill Nursing Home, Inc                              | 15    | 13          | 1      |
| Hillcrest Manor Nursing Center                      | 3     | 1           | 0      |
| Hillcrest Nursing Center                            | 19    | 18          | 1      |
| Hobart Nursing & Rehab                              | 20    | 18          | 1      |
| Holiday Heights Nursing Home                        | 7     | 4           | 1      |
| Homestead Residential Care                          | 1     | 0           | 0      |

| Facility  | Cases | Recovered** | Deaths |
|---|-------|-------------|--------|
| Homestead of Bethany, LLC                           | 8     | 7           | 0      |
| Homestead of Hugo                                   | 20    | 19          | 0      |
| Homestead of Owasso                                 | 1     | 1           | 0      |
| Ignite Medical Resort Norman, LLC                   | 45    | 33          | 6      |
| Ignite Medical Resort OKC                           | 96    | 85          | 11     |
| Iris Memory Care of Edmond                          | 6     | 6           | 0      |
| Jan Frances Care Center                             | 8     | 3           | 0      |
| John H. Johnson Care Suites                         | 3     | 3           | 0      |
| Kenwood Manor                                       | 19    | 17          | 1      |
| Kingwood Skilled Nursing and Therapy                | 3     | 1           | 0      |
| Lake Country Nursing Center                         | 27    | 25          | 0      |
| Lake Drive Care and Rehabilitation Center           | 39    | 39          | 0      |
| Lakeland Manor, Inc                                 | 9     | 7           | 1      |
| Lakeview Nursing & Rehab                            | 18    | 13          | 2      |
| Landmark of Midwest City Rehabilitation and Nursing | 41    | 34          | 4      |
| Lane Nursing & Ventilator Care                      | 2     | 1           | 0      |
| Latimer Nursing Home                                | 1     | 0           | 0      |
| Legacy Village of Stillwater                        | 15    | 15          | 0      |
| Legend at 71st St                                   | 8     | 6           | 1      |
| Legend at Council Road                              | 5     | 5           | 0      |
| Legend at Mingo Road                                | 4     | 4           | 0      |
| Legend at Rivendell                                 | 56    | 49          | 5      |
| Leisure Village Health Care Center                  | 15    | 10          | 0      |

| Facility                                   | Cases | Recovered** | Deaths |
|--|-------|-------------|--------|
| Lexington Nursing Home                     | 10    | 10          | 0      |
| Liberty Place                              | 1     | 1           | 0      |
| Lindsay Nursing & Rehab                    | 6     | 5           | 0      |
| Linwood Village Nursing & Retirement Apts  | 14    | 14          | 0      |
| Lyndale at Edmond                          | 2     | 2           | 0      |
| Magnolia Creek Skilled Nursing and Therapy | 37    | 25          | 7      |
| Mangum Skilled Nursing and Therapy         | 54    | 45          | 6      |
| Maple Lawn Nursing and Rehabilitation      | 19    | 16          | 1      |
| Maplewood Care Center                      | 11    | 9           | 0      |
| Marlow Nursing & Rehab                     | 13    | 7           | 0      |
| McAlester Nursing & Rehab                  | 40    | 30          | 1      |
| McCall's Chapel School, Inc #11            | 2     | 2           | 0      |
| McCall's Chapel School, Inc #13            | 1     | 1           | 0      |
| McCall's Chapel School, Inc #4             | 1     | 1           | 0      |
| McCall's Chapel School, Inc #7             | 1     | 1           | 0      |
| McCall's Chapel School, Inc #8             | 1     | 1           | 0      |
| McCall's Chapel School, Inc #9             | 1     | 1           | 0      |
| McLoud Nursing Center                      | 3     | 3           | 0      |
| McMahon-Tomlinson Nursing Center           | 20    | 15          | 2      |
| Meadow Brook Residential Care              | 26    | 25          | 0      |
| Meadowbrook Nursing Center                 | 6     | 1           | 0      |
| Meadowlake Estates                         | 78    | 72          | 4      |
| Meadowlakes Retirement Village             | 1     | 1           | 0      |

| Facility   | Cases | Recovered** | Deaths |
|--|-------|-------------|--------|
| Medical Park West Rehabilitation                   | 7     | 4           | 2      |
| Medicallodges Dewey                                | 4     | 4           | 0      |
| Meeker Nursing Center                              | 44    | 28          | 11     |
| Memorial Heights Nursing Center                    | 24    | 17          | 4      |
| Memorial Nursing Center                            | 25    | 23          | 1      |
| Memory Care Center at Emerald                      | 4     | 3           | 0      |
| Meridian Nursing Home                              | 4     | 4           | 0      |
| Miami Nursing Center, LLC                          | 79    | 73          | 3      |
| Mid-Del Skilled Nursing and Therapy                | 25    | 22          | 0      |
| Mitchell Manor                                     | 51    | 49          | 2      |
| Monroe Manor                                       | 11    | 9           | 0      |
| Montereau, Inc Assisted Living                     | 3     | 3           | 0      |
| Montereau, Inc LTC/SNF                             | 5     | 5           | 0      |
| Montevista Rehabilitation and Skilled Care         | 8     | 3           | 1      |
| Mooreland Heritage Manor                           | 20    | 19          | 0      |
| Muscogee (Creek) Nation Skilled Nursing Facility   | 1     | 1           | 0      |
| Muskogee Nursing Center                            | 13    | 7           | 0      |
| New Hope Retirement & Care Center                  | 1     | 1           | 0      |
| Noble Health Care Center                           | 13    | 12          | 0      |
| North County Assisted Living                       | 2     | 2           | 0      |
| North County Center for Nursing and Rehabilitation | 3     | 1           | 1      |
| North Winds Living Center                          | 1     | 1           | 0      |
| Northhaven Place                                   | 10    | 8           | 1      |

| Facility   | Cases | Recovered** | Deaths |
|--|-------|-------------|--------|
| Northwest Nursing Center                           | 2     | 2           | 0      |
| Oak Hills Living Center                            | 15    | 14          | 1      |
| Oakridge Home                                      | 1     | 1           | 0      |
| Oakridge Nursing Center                            | 54    | 43          | 5      |
| Okemah Care Center                                 | 1     | 1           | 0      |
| Oklahoma Methodist Manor                           | 22    | 14          | 2      |
| Oklahoma Veterans Center, Ardmore Division         | 4     | 1           | 0      |
| Oklahoma Veterans Center, Claremore Division       | 211   | 131         | 35     |
| Oklahoma Veterans Center, Clinton Division         | 111   | 56          | 7      |
| Oklahoma Veterans Center, Lawton-Ft. Sill Division | 17    | 15          | 0      |
| Oklahoma Veterans Center, Norman Division          | 76    | 50          | 21     |
| Oklahoma Veterans Center, Sulfur Division          | 14    | 14          | 0      |
| Oklahoma Veterans Center, Talihina Division        | 24    | 19          | 3      |
| Osage Nursing Home, LLC                            | 4     | 4           | 0      |
| Oxford Glen at Owasso                              | 13    | 6           | 0      |
| Perry Green Valley Nursing Center, LLC             | 7     | 5           | 1      |
| Pleasant Valley Health Care Center                 | 7     | 7           | 0      |
| Pocola Health & Rehab                              | 56    | 53          | 3      |
| Ponca City Nursing and Rehabilitation              | 19    | 16          | 0      |
| Prairie House Assisted Living & Memory Care        | 6     | 3           | 0      |
| Prairie Pointe at Stroud                           | 10    | 10          | 0      |
| Primrose Retirement Community of Shawnee           | 11    | 10          | 0      |
| Primrose Retirement Community of Stillwater        | 3     | 3           | 0      |

| Facility  | Cases | Recovered** | Deaths |
|---|-------|-------------|--------|
| Providence House                                      | 1     | 0           | 0      |
| Providence Place                                      | 1     | 1           | 0      |
| Purcell Care Center, LLC                              | 13    | 8           | 1      |
| Quail Creek Senior Living                             | 23    | 18          | 4      |
| Quail Ridge Living Center, Inc (Colcord, OK)          | 17    | 10          | 0      |
| Quail Ridge Senior Living                             | 24    | 17          | 6      |
| Quinton Manor Nursing Home                            | 10    | 10          | 0      |
| RT 66 Residential Care Home, LLC                      | 6     | 5           | 0      |
| Rainbow Health Care Community: Nursing Home           | 66    | 56          | 4      |
| Rambling Oaks (Norman)                                | 24    | 19          | 2      |
| Rambling Oaks Courtyard Assisted Living & Memory Care | 4     | 4           | 0      |
| Ranch Terrace Nursing Home                            | 21    | 18          | 2      |
| Ranchwood Nursing Center                              | 30    | 29          | 1      |
| Reliant Living Center                                 | 11    | 8           | 0      |
| Reliant Living Center of Del City                     | 2     | 2           | 0      |
| River Oaks Skilled Nursing                            | 41    | 39          | 1      |
| Riverside Health Services LLC                         | 3     | 3           | 0      |
| Robert M Greer Center                                 | 1     | 1           | 0      |
| Rolling Hills Care Center                             | 22    | 19          | 0      |
| Ruth Wilson Hurley Manor                              | 70    | 61          | 3      |
| Saint Simeons Episcopal Home                          | 17    | 17          | 0      |
| Sand Plum Assisted Living Community                   | 2     | 1           | 0      |
| Sand Springs Nursing and Rehabilitation               | 5     | 5           | 0      |

| Facility                                    | Cases | Recovered** | Deaths |
|---|-------|-------------|--------|
| Seiling Nursing Center                      | 7     | 4           | 1      |
| Seminole Care and Rehabilitation Center     | 74    | 67          | 3      |
| Seminole Pioneer Nursing Home               | 1     | 1           | 0      |
| Senior Star The Brook                       | 3     | 3           | 0      |
| Senior Suites Healthcare                    | 9     | 6           | 1      |
| Senior Village                              | 9     | 6           | 0      |
| Sequoyah East Nursing Center, LLC           | 13    | 13          | 0      |
| Sequoyah Manor                              | 39    | 36          | 1      |
| Sequoyah Pointe Living Center               | 14    | 12          | 0      |
| Shady Rest Care Center                      | 24    | 5           | 0      |
| Shanoan Springs Nursing and Rehabilitation  | 53    | 47          | 3      |
| Share Medical Center                        | 2     | 2           | 0      |
| Shattuck Nursing Center                     | 4     | 4           | 0      |
| Shawn Manor Nursing Home                    | 1     | 1           | 0      |
| Shawnee Care Center                         | 3     | 1           | 0      |
| Shawnee Colonial Estates Nursing Home       | 68    | 62          | 6      |
| Sherwood Manor Nursing Home                 | 4     | 1           | 0      |
| Sienna Extended Care & Rehab                | 36    | 35          | 1      |
| Skiatook Nursing Home                       | 42    | 34          | 6      |
| Sommerset Neighborhood                      | 1     | 1           | 0      |
| South Park East                             | 44    | 39          | 1      |
| South Pointe Rehabilitation and Care Center | 170   | 147         | 13     |
| Southbrook Healthcare, Inc.                 | 4     | 2           | 1      |

| Facility                                       | Cases | Recovered** | Deaths |
|--|-------|-------------|--------|
| Southern Hills Rehabilitation Center           | 74    | 63          | 10     |
| Southern Oaks Care Center                      | 20    | 3           | 0      |
| Southern Plaza Assisted Living and Memory Care | 27    | 25          | 0      |
| Southern Pointe Living Center                  | 40    | 31          | 5      |
| Spanish Cove Housing Authority                 | 9     | 9           | 0      |
| Spiro Nursing Home, Inc.                       | 34    | 34          | 0      |
| St. Ann's Skilled Nursing and Therapy          | 82    | 67          | 14     |
| St. Katharine Drexel Retirement Center         | 7     | 6           | 0      |
| Storey Oaks                                    | 48    | 46          | 0      |
| Stroud Health Care Center South                | 6     | 6           | 0      |
| Summers Healthcare, LLC                        | 7     | 6           | 0      |
| Sunset Estates of Purcell                      | 67    | 63          | 4      |
| Tamarack Retirement Center                     | 18    | 14          | 2      |
| Teal Creek Assisted Living & Memory Care       | 3     | 3           | 0      |
| Tealridge Assisted Living                      | 9     | 8           | 0      |
| Temple Manor Nursing Home                      | 42    | 36          | 3      |
| Ten Oaks Place                                 | 4     | 3           | 0      |
| The Arbors Assisted Living Center              | 7     | 6           | 0      |
| The Brentwood Senior Living                    | 18    | 12          | 1      |
| The Chateau                                    | 10    | 8           | 1      |
| The Commons                                    | 42    | 41          | 0      |
| The Commons - AL                               | 1     | 1           | 0      |
| The Cottage Extended Care                      | 10    | 8           | 1      |

| Facility   | Cases | Recovered** | Deaths |
|--|-------|-------------|--------|
| The Courtyards at Claremore Assisted Living      | 7     | 5           | 1      |
| The Courtyards at Magnolia Creek                 | 9     | 9           | 0      |
| The Fountains at Canterbury Health Center        | 29    | 24          | 1      |
| The Gardens                                      | 1     | 1           | 0      |
| The Gardens at Rivermont                         | 1     | 1           | 0      |
| The Golden Rule Home                             | 43    | 41          | 0      |
| The Grand at Bethany Skilled Nursing and Therapy | 3     | 3           | 0      |
| The Health Center at Concordia                   | 27    | 23          | 1      |
| The Health Center at Concordia ALC               | 7     | 7           | 0      |
| The Heaven House Elmwood                         | 1     | 1           | 0      |
| The Highlands at Owasso                          | 17    | 11          | 1      |
| The King's Daughters & Sons Nursing Home         | 10    | 10          | 0      |
| The Lakes  | 8     | 6           | 1      |
| The Linden at Stonehaven Square                  | 10    | 5           | 4      |
| The Living Center                                | 30    | 25          | 3      |
| The Mansion at Waterford                         | 21    | 19          | 2      |
| The Neighborhoods at Baptist Village of Ada      | 1     | 1           | 0      |
| The Neighborhoods at Baptist Village of Elk City | 7     | 7           | 0      |
| The Oaks Healthcare Center                       | 3     | 3           | 0      |
| The Parke Assisted Living                        | 3     | 3           | 0      |
| The Regency Skilled Nursing and Therapy          | 4     | 4           | 0      |
| The Renaissance of Stillwater - Assisted Living  | 3     | 3           | 0      |
| The Springs Skilled Nursing and Therapy          | 32    | 24          | 1      |

| Facility                                  | Cases | Recovered** | Deaths |
|---|-------|-------------|--------|
| The Timbers Skilled Nursing and Therapy   | 61    | 47          | 8      |
| The Veraden                               | 2     | 1           | 0      |
| The Villages at Southern Hills            | 74    | 59          | 12     |
| The Willows                               | 1     | 1           | 0      |
| The Wilshire Skilled Nursing and Therapy  | 3     | 3           | 0      |
| The Wolfe Living Center at Summit Ridge   | 12    | 9           | 1      |
| Timberwood Assisted Living & Memory Care  | 1     | 1           | 0      |
| Touchmark at Coffee Creek                 | 5     | 5           | 0      |
| Town of Vici Nursing Home                 | 3     | 2           | 0      |
| Tulsa Assisted Living and Memory Care     | 3     | 3           | 0      |
| Tulsa Nursing Center                      | 29    | 26          | 1      |
| Tuscany Village Nursing Center            | 22    | 19          | 1      |
| Tuttle Care Center                        | 22    | 20          | 2      |
| University Park Skilled Nursing & Therapy | 42    | 21          | 0      |
| University Village                        | 26    | 23          | 2      |
| Via Christi Village Ponca City            | 34    | 17          | 0      |
| Vian Nursing & Rehab, LLC                 | 9     | 6           | 1      |
| Victorian Estates                         | 2     | 2           | 0      |
| Village Health Care Center                | 11    | 11          | 0      |
| Village Lodge of Ardmore Village          | 3     | 2           | 0      |
| Village at Oakwood                        | 5     | 4           | 1      |
| Village on the Park                       | 38    | 31          | 6      |
| Wagoner Health & Rehab                    | 6     | 6           | 0      |

| Facility   | Cases | Recovered** | Deaths |
|--|-------|-------------|--------|
| Walnut Grove Living Center                           | 67    | 53          | 12     |
| Warr Acres Nursing Center                            | 18    | 16          | 1      |
| Washita Valley Living Center                         | 4     | 3           | 0      |
| Weatherwood Assisted Living and Memory Care          | 4     | 4           | 0      |
| Wellington Parke, LLC                                | 2     | 2           | 0      |
| West Wind Assisted Living                            | 14    | 12          | 1      |
| Westbrook Gardens                                    | 6     | 5           | 1      |
| Westbrook Healthcare, Inc                            | 16    | 13          | 0      |
| Westhaven Nursing Home                               | 76    | 69          | 2      |
| Westview Cottages                                    | 4     | 4           | 0      |
| Wewoka Healthcare Center                             | 2     | 2           | 0      |
| Wildewood Skilled Nursing and Therapy                | 5     | 4           | 1      |
| Wilkins Health and Rehabilitation Community          | 17    | 12          | 0      |
| Willow Creek Health Care                             | 1     | 0           | 0      |
| Willow Haven Nursing Home                            | 28    | 24          | 3      |
| Willow Park Health Care Center                       | 23    | 11          | 4      |
| Willowood at Mustang Assisted Living and Memory Care | 3     | 3           | 0      |
| Windridge Nursing and Rehabilitation Center          | 14    | 11          | 2      |
| Windsor Hills Nursing Center                         | 4     | 3           | 1      |
| Woodland Park Home, Inc                              | 5     | 4           | 0      |
| Woodlands Skilled Nursing & Therapy                  | 2     | 1           | 0      |
| Woodward Skilled Nursing and Therapy                 | 31    | 27          | 3      |
| York Manor Nursing Home                              | 12    | 8           | 1      |

| Facility      | Cases | Recovered** | Deaths |
|---------------|-------|-------------|--------|
| Zarrow Pointe | 10    | 6           | 1      |
| Total         | 8,687 | 7,063       | 685    |

<sup>\*\*</sup>Recovered: Currently not hospitalized or deceased and 14 days after onset/report.

## **ACKNOWLEDGEMENT**

| The weekly report is made by possible through the efforts of county and city public health and healthcare professionals. |  |
|--|--|
|  |  |

## **NOTES**

Every effort is made to ensure accuracy and the data is up-to-date for the time period reported. For daily updates on COVID-19, please visit <a href="https://coronavirus.health.ok.gov/">https://coronavirus.health.ok.gov/</a>

## **DISCLAIMER**

The purpose of publishing aggregated statistical COVID-19 data through the OSDH Dashboard, the Executive Order Report, and the Weekly Epidemiology and Surveillance Report is to support the needs of the general public in receiving important and necessary information regarding the state of the health and safety of the citizens of Oklahoma. These resources may be used only for statistical purposes and may not be used in any way that would determine the identity of any reported cases.