#### **OKLAHOMA COVID-19 WEEKLY REPORT**

Weekly Epidemiology and Surveillance Report January 22 - 28, 2021



PURPOSE To provide up-to-date weekly epidemiological data on COVID-19 in Oklahoma.

#### **SNAPSHOT**

	Jan 22 – Jan 28	Change <sup>1</sup>	Total
Cases	18,384	-0.8%	381,430
Recovered cases <sup>2</sup>	21,701	-8.3%	348,836
Deaths	283	9.7%	3,423

1. Change from the week of Jan 15- Jan 21, 2020.

2. Currently not hospitalized or deceased and 14 days after onset/report.

## **KEY POINTS**

- 18,384 cases were reported in the past week
   0.8 decrease from the week before (Jan 15 Jan 21)
- 283 deaths were reported in the past week
   9.7% increase from the week before (Jan 15 Jan 21)
- 21,478 (5.6%) cases have been hospitalized
- 3,139,837 specimens have been tested in total
- 373,279 vaccine doses have been administered in total

<u>CAS</u>	<u>SES</u>	DEA	THS
Persons aged 50 and over	Females	Persons aged 50 and over	Males
34%	53%	95%	56%
of cases	of cases	of deaths	of deaths

The average age of cases was **41** years.

The youngest case was **less than a year old** and the oldest case was **100+ years**.

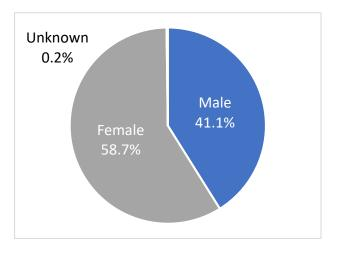
The average age of individuals who died was 75 years.

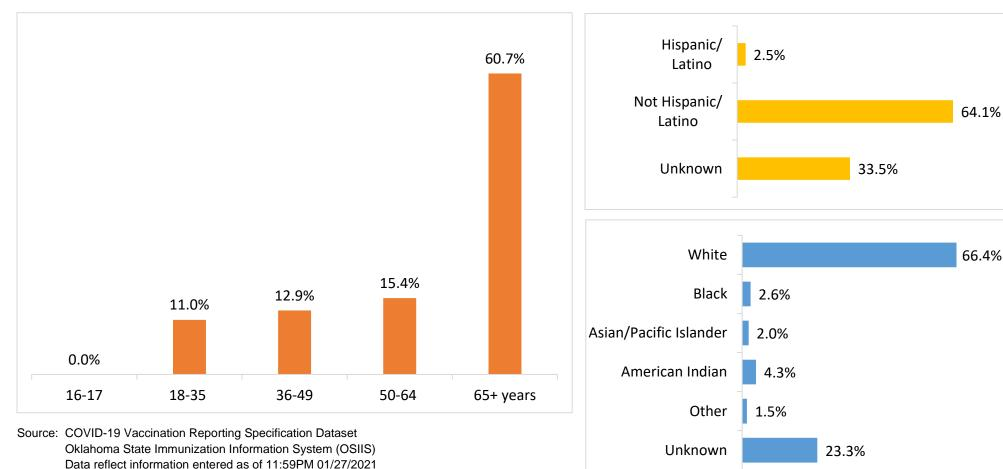
The youngest individual to die from COVID-19 was less than 15 years and the oldest was **100+ years**.

# **COVID- 19 VACCINE DATA BY TOTAL AND KEY METRICS**

	Jan 22 – Jan 28	Total Number
Doses Allocated	20,575	511,350
Doses Administered	95,128	373,279
- Prime	72,705	315,034
- Boost	22,423	58,245

Allocation amount does not include 97,500 doses that have been allocated to Walgreens and CVS Pharmacies



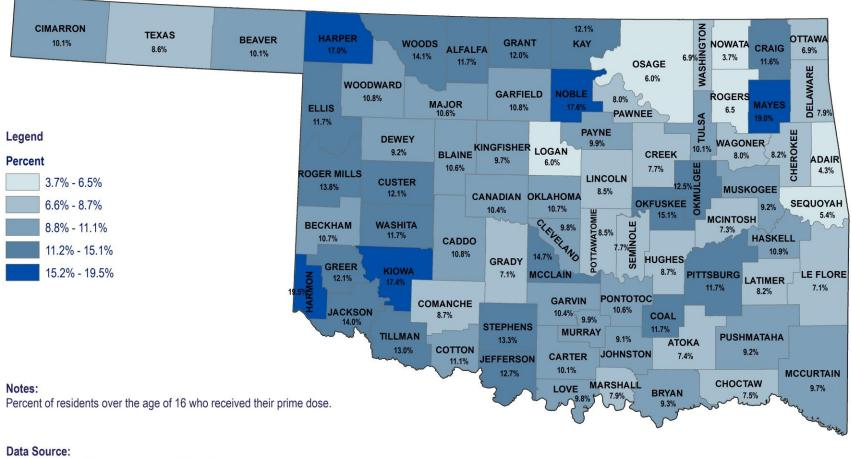


#### **COVID- 19 VACCINE DATA**

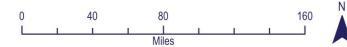
Demographic Summary	Total Population 216 years of age	People who received Prime Dose	Percent who received Prime Dose
Oklahoma	3,110,214	315,034	10.1%
Gender			
Male	1,527,522 (49.1%)	129,552	8.5%
Female	1,582,692 (50.9%)	184,898	11.7%
Unknown	-	584	
Age Group			
16-17	105,481 (3.4%)	149	0.1%
18-35	976,999 (31.4%)	34,770	3.6%
36-49	675,766 (21.7%)	40,540	6.0%
50-64	716,836 (23%)	48,390	6.8%
65+	635,132 (20.4%)	191,182	30.1%
Race			
White	2,366,465 (76.1%)	209,066	8.8%
Black	236,099 (7.6%)	8,308	3.5%
Asian/PI	82,291 (2.6%)	6,280	7.6%
American Indian	271,001 (8.7%)	13,456	5.0%
Other	154,358 (5%)	4,668	3.0%
Unknown	-	73,256	
Ethnicity			
Hispanic	286,504 (9.2%)	7,748	2.7%
Not Hispanic	2,823,710 (90.8%)	201,868	7.1%
Unknown	-	105,418	

Data Source: 1.Single-race Population Estimates, United States, 2010-2019. July 1st resident population by state, age, sex, single-race, and Hispanic origin, on CDC WONDER Online Database. Vintage 2019 estimates released by U.S. Census Bureau on June 25, 2020COVID-19 2. Vaccination Reporting Specification (CVRS) Dataset - Oklahoma State Immunization Information System ( (OSIIS); Data reflect information entered as of 11:59PM 1/27/2021

# **Oklahoma COVID-19 Prime Dose Vaccine Administration**



2021 Oklahoma State Immunization Information System Oklahoma State Department of Health



Projection/Coordinate System: USGS Albers Equal Area Conic

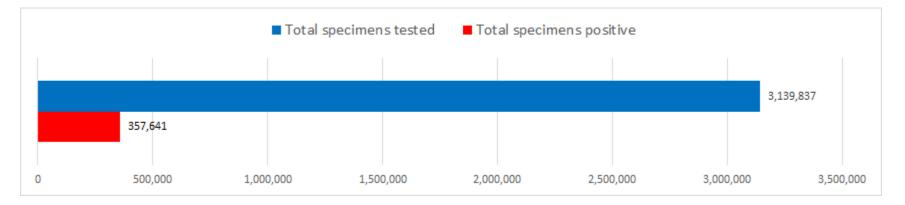
Disclaimer: This map is a compilation of records, information and data from various city, county and state offices and other sources, affecting the area shown, and is the best representation of the data available at the time. The map and data are to be used for reference purposes only. The user acknowledges and accepts all inherent limitations of the map, including the fact that the data are dynamic and in a constant state of maintenance. Created: 01.29.2021



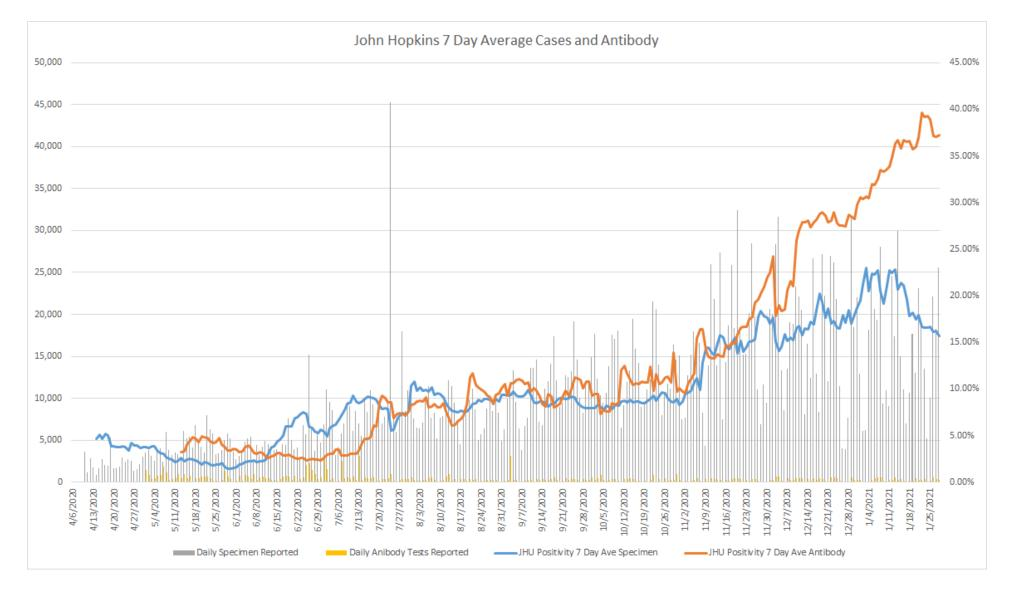
#### **DISEASE TESTING**

	Jan 22 – Jan 28	Total Number
Specimens tested, count	113,844	3,139,837
Specimens positive, count	14,025	357,641
Percent positive	12.3%	12.5%
Johns Hopkins positivity %	15.7%	12.1%
Antibody tested, count	2,089	115,559
Antibody positive, count	778	11,794
Antibody percent positive	37.2%	10.2%

Source: This data is obtained outside of individual case data reported to the OSDH Acute Disease Service and comes from a daily survey of state and private laboratories and facilities that are performing Covid-19 testing. Note: Specimen counts may not reflect unique individuals.



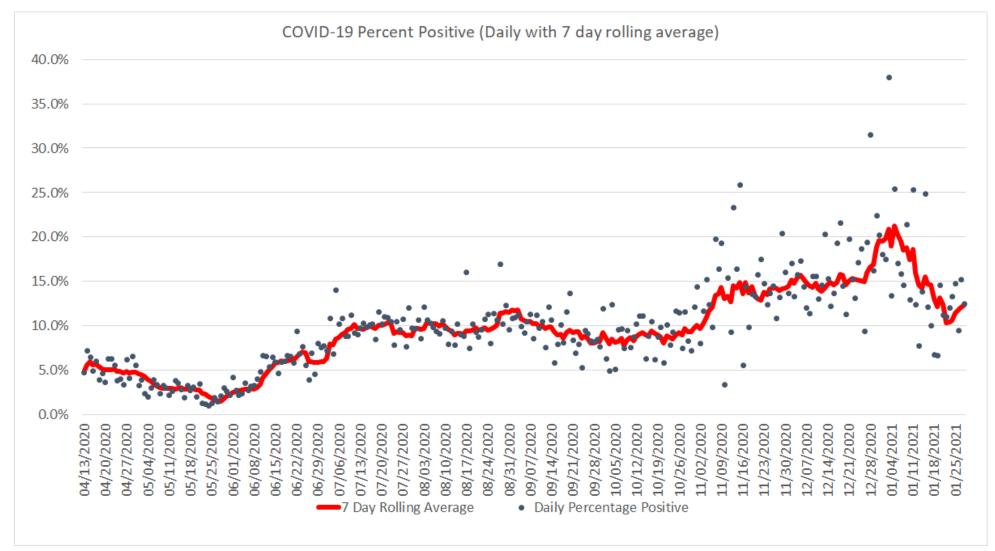
#### JOHNS HOPKINS 7 DAY AVERAGE POSITIVITY RATE FOR SPECIMEN AND ANTIBODY CASES



#### Oklahoma, January 28, 2021

Source: This data is obtained outside of individual case data reported to the OSDH Acute Disease Service and comes from a daily survey of state and private laboratories and facilities that are performing Covid-19 testing.

Note: On July 24, 2020 fourteen labs began reporting to OSDH that had been testing since May 18, 2020.



#### COVID-19 TESTS DAILY PERCENT POSITIVE WITH 7 DAY ROLLING AVERAGE

#### Oklahoma, January 28, 2020

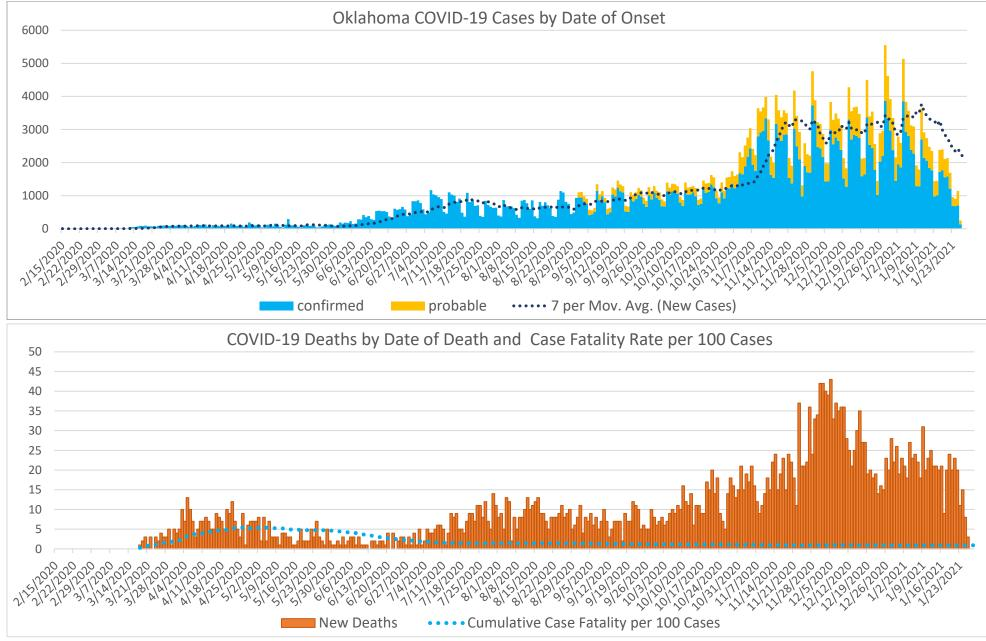
Source: This data is obtained outside of individual case data reported to the OSDH Acute Disease Service and comes from a daily survey of state and private laboratories and facilities that are performing Covid-19 testing.

## EPIDEMIOLOGICAL ESTIMATES

	Estimate	Notes / Interpretation
Cases		
Cumulative incidence*	9,673.4 (per 100,000 persons)	From March 7, 2020 to January 28, 2021 there were about 9,673 (per 100,000) new cases of COVID-19 in Oklahoma.
Absolute change in cumulative incidence from previous week	-4.0 (per 100,000 persons)	Compared to January 15 – January 21 there were 4 (per 100,000) less cases of COVID-19 reported in Oklahoma during the past week (Jan 22– Jan 28).
Disease Severity		
Case-fatality risk (crude)	0.9%	The estimate is not adjusted for the lag time from reporting to death (i.e., delay between the time someone dies and the time their death is reported). The fatality estimate could be lower due to cases that were undiagnosed or had milder symptoms.
Cumulative Hospitalization rate (overall)	544.7 (per 100,000 persons)	About 544 people per 100,000 have ever been hospitalized for COVID-19 during this outbreak.

#### **CASES AND DEATHS**

New cases (by date of onset) and new deaths (by date of death) of COVID-19 in Oklahoma, February 2020–January 2021



Please note the different axes for new cases (top—from 0 to 6,000 for new cases) and new deaths (bottom—from 0 to 50 for new deaths). Additionally, a 7-day lag has been applied to the trend line based on information collected to-date for 7/19 and 7/25 where within 7 days of onset date approximately 80% of the cases had been reported.

	Case			aths	Cumulative Incidence Rate <sup>2</sup>	Cumulative Mortality Rate <sup>2</sup>
	count (%) <sup>1</sup> count (%) <sup>1,3</sup>		<b>、</b> <i>7</i>	Incluence Nale	wortanty Rate-	
Oklahoma	381,4	30	34	423	9,673.4	86.8
Gender						
Male	179,492	(47.1)	1932	(56.4)	9,190.4	98.9
Female	201,938	(52.9)	1491	(43.6)	10,147.5	74.9
Unknown	0	(0.0)	0	(0.0)		
Age group						
Under 1- 4	7,270	(1.9)	0	(0.0)	2,791.5	0.0
5-14	25,845	(6.8)	1	(0.0)	4,804.7	0.2
15-24	66,863	(17.5)	3	(0.1)	12,432.0	0.6
25-34	62,914	(16.5)	24	(0.7)	11,581.7	4.4
35-44	60,863	(16.0)	54	(1.6)	12,411.2	11.0
45-54	54,084	(14.2)	175	(5.1)	11,749.5	38.0
55-64	48,044	(12.6)	447	(13.1)	9,736.5	90.6
65-74	31,653	(8.3)	877	(25.6)	8,825.7	244.5
75-84	16,577	(4.3)	970	(28.3)	8,831.1	516.8
85+	7,310	(1.9)	872	(25.5)	9,986.9	1191.3
Unknown	7	(0.0)				
Race						
American Indian or Alaska Native	37,626	(9.9)	309	(9.0)	12,248.7	100.6
Asian or Pacific Islander	6,967	(1.8)	46	(1.3)	7,867.6	51.9
Black or African American	20,551	(5.4)	206	(6.0)	7,143.7	71.6
Multiracial/Other	12,701	(3.3)	94	(2.7)	3,069.7	22.7
White	216,945	(56.9)	2477	(72.4)	7,623.1	87.0
Unknown	86,640	(22.7)	291	(8.5)		
Ethnicity						
Hispanic or Latino	38,935	(10.2)	184	(5.4)	9,074.1	42.9
Not Hispanic or Latino	235,909	(61.8)	2789	(81.5)	6,713.4	79.4
Unknown/Other	106,586	(27.9)	450	(13.1)		

### **DEMOGRAPHIC INFORMATION AS OF JANUARY 28, 2021**

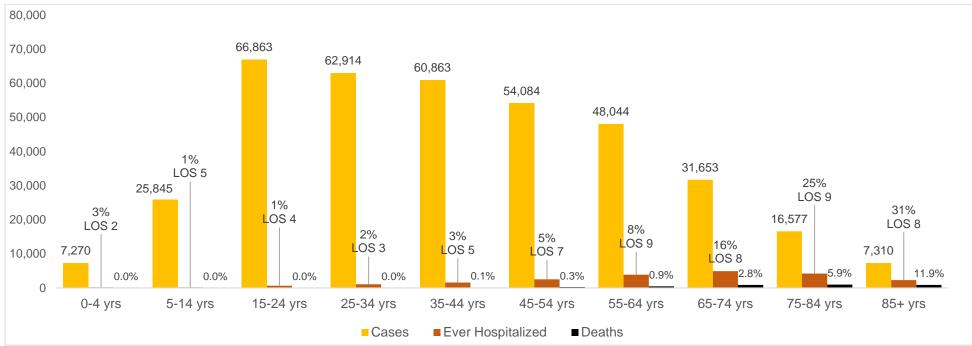
1. Percentages may not add up to 100 due to rounding.

2. Rate per 100,000 population

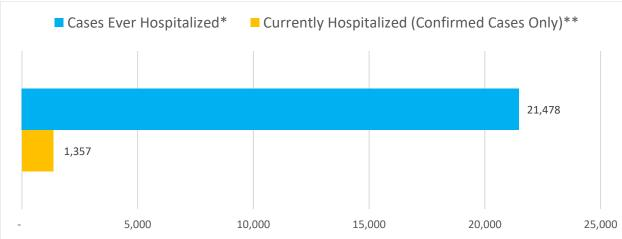
3. One death was previously misidentified as occurring in the under 1-4 age group within the December 24<sup>th</sup> Weekly Epi Report, this has been corrected.

AGE DISTRIBUTION C	)F NEW CASES/D	EATHS FROM JAN	UARY 22 - JANUARY	<sup>′</sup> 28
Age group	New Cases	Percentage	New Deaths	Percentage
Under 1- 4	444	1.2%	0	0.0%
5-14	1,828	5.0%	0	0.0%
15-24	3,460	9.4%	0	0.0%
25-34	2,817	7.6%	1	0.2%
35-44	2,780	7.5%	8	1.5%
45-54	2,549	6.9%	15	2.8%
55-64	2,188	5.9%	37	6.8%
65-74	1,314	3.6%	61	11.3%
75-84	722	2.0%	87	16.1%
85+	282	0.8%	74	13.7%

#### CUMULATIVE CASES, PERCENT HOSPITALIZED, AVERAGE LENGTH OF STAY (NOV CASES) AND **DEATHS BY AGE GROUP**



#### HOSPITALIZATIONS



**21,478 Ever Hospitalized Cases** (includes discharged, deceased, currently hospitalized and recovered).

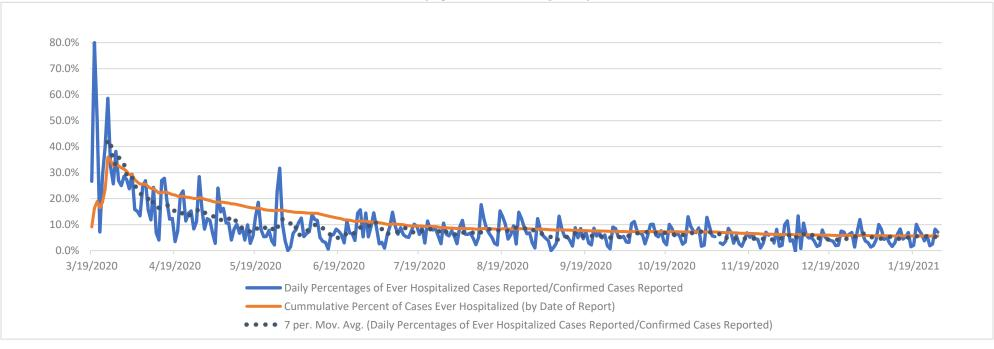
Average age of cases hospitalized: 62.7

Average age of cases not hospitalized: 39.4

\*Ever hospitalized includes discharged, deceased, currently hospitalized and recovered as of 1/28/2021.

\*\*Source OSDH Beds Survey. Note, facility response rate of 94% on 1/28/2021. This total reflects all cases as reported by Acute, Focus, Rehabilitation and Tribal facilities that responded to the survey on this date.

#### PERCENT OF CASES EVER HOSPITALIZED (by date of report)



#### Source: OSDH Acute Disease Registry

COVID-19 Weekly Epidemiology Report / January 22 - 28, 2021 / Updated January 28, 2021

#### AT-RISK SETTINGS HEALTHCARE & NON-HEALTHCARE

Status	Non-Healthcare Worker count (%)	Healthcare Worker count (%)
Active	28,666 (7.8)	505 (3.5)
Deceased	3,389 (0.9)	34 (0.2)
Recovered	335,052 (91.3)	13,784 (96.2)
Total	367,107	14,323

#### CORRECTIONAL FACILITIES<sup>1</sup>

	Cases (%)	Deaths (%)
Inmates	4,344 (76.7)	34 (91.9)
Staff	1,323 (23.3)	3 (8.1)
Total	5,667	37

<sup>1</sup>Correctional facilities include prisons, jails, and juvenile detention center

### LONG TERM CARE (LTC) FACILITIES<sup>2</sup>

	Cases (%)	Deaths (%)
Residents	7,296 (62.2)	951 (99.1)
Staff	4,440 (37.8)	9 (0.9)
Total	11,736	960

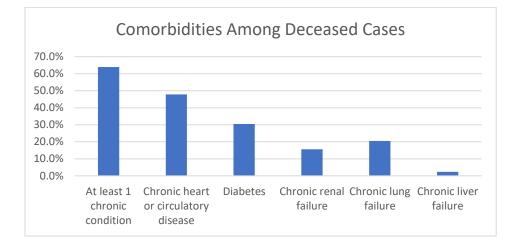
<sup>2</sup>Long term care facility or nursing home.

Detailed counts of LTC Cases by County and Facility can be found at the end of this report.

#### **COMORBIDITIES AMONG DECEASED CASES**

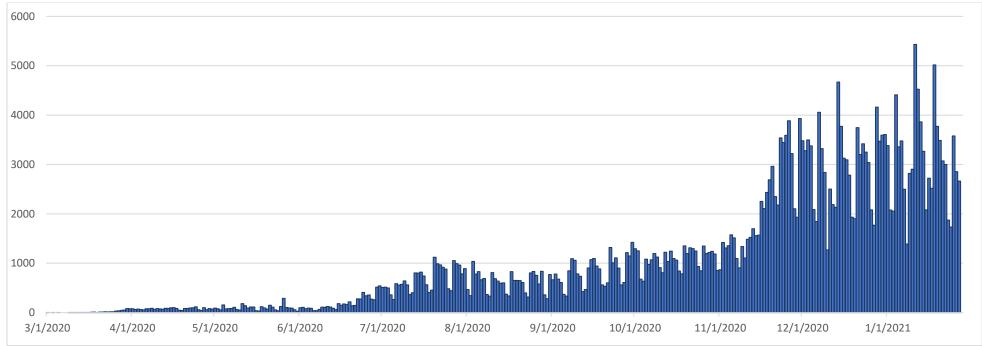
Comorbidities	Number (%)
At least 1 chronic condition <sup>3</sup>	2,187 (63.9)
Chronic heart or circulatory disease	1,638 (47.9)
Diabetes	1,043 (30.5)
Chronic renal failure	535 (15.6)
Chronic lung failure	700 (20.4)
Chronic liver failure	80 (2.3)

<sup>3</sup>Chronic conditions include; chronic heart or circulatory disease, diabetes, chronic lung failure, chronic liver failure and renal failure.



#### **RECOVERED CASES**

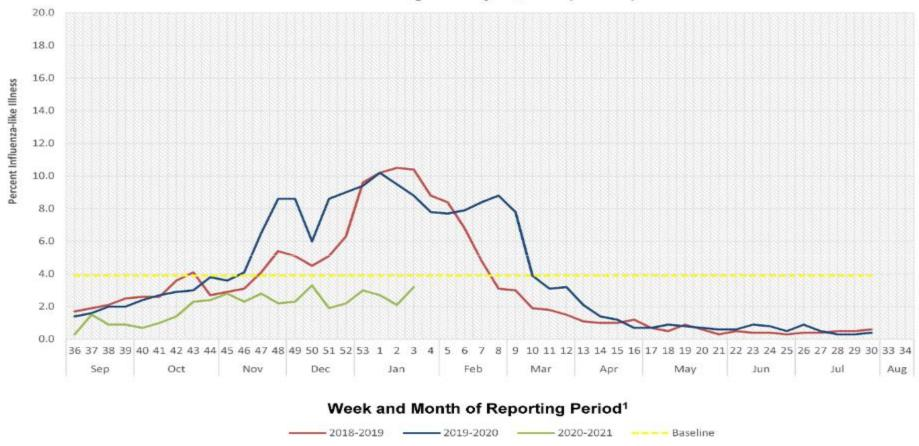
#### Distribution of recovered cases of COVID-19, March 2020 - January 2021, Oklahoma



Note: A recovered case is an individual currently not hospitalized or deceased AND 14 days after the onset of symptoms

#### **SYMPTOMS CRITERIA**

# WEEKLY PERCENT OF INFLUENZA-LIKE ILLNESS BASED ON TOTAL PATIENT VISITS TO SENTINEL CLINICIANS, OKLAHOMA VIRAL RESPIRATORY ILLNESS SURVEILLANCE SYSTEM, 2018-2021



Week ending January 23, 2021 (Week 3)

1These units correspond to the number of weeks in a year and allow for a comparison between multiple seasons.

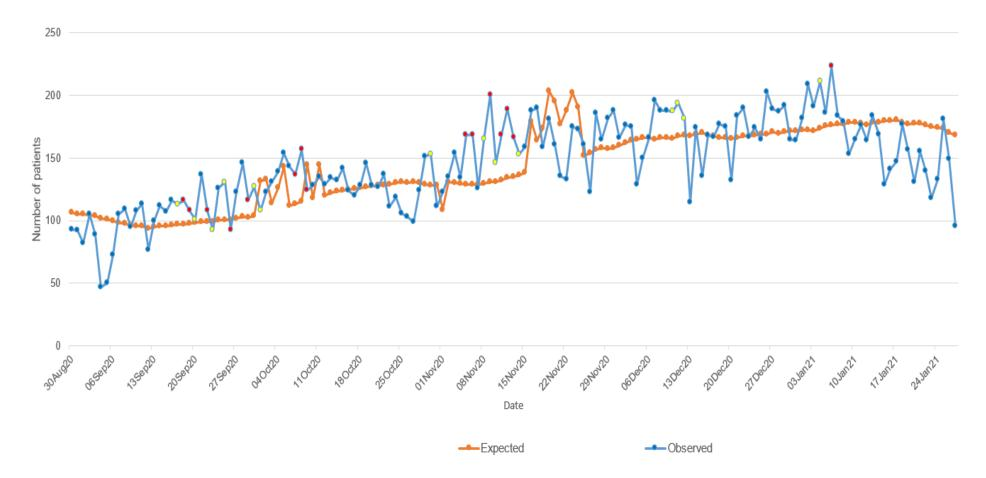
**Interpretation**: Data on Influenza-Like Illness (ILI) increased to 3.2% of outpatient visits exhibiting fever with cough or sore throat. This week's value of 3.2% is below Oklahoma's baseline ILI of 3.9%.

Note: Data current up to week ending January 23, 2021 (Week 3).

Source: <u>https://oklahoma.gov/content/dam/ok/en/health/health2/aem-documents/prevention-and-preparedness/acute-disease-service/disease-information/flu-view</u>

#### **COVID-19 RELATED EMERGENCY DEPARTMENT VISITS**

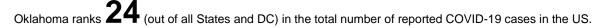
Oklahoma State Syndromic Surveillance of COVID-19 related ED Visits August 30, 2020 - January 27, 2021

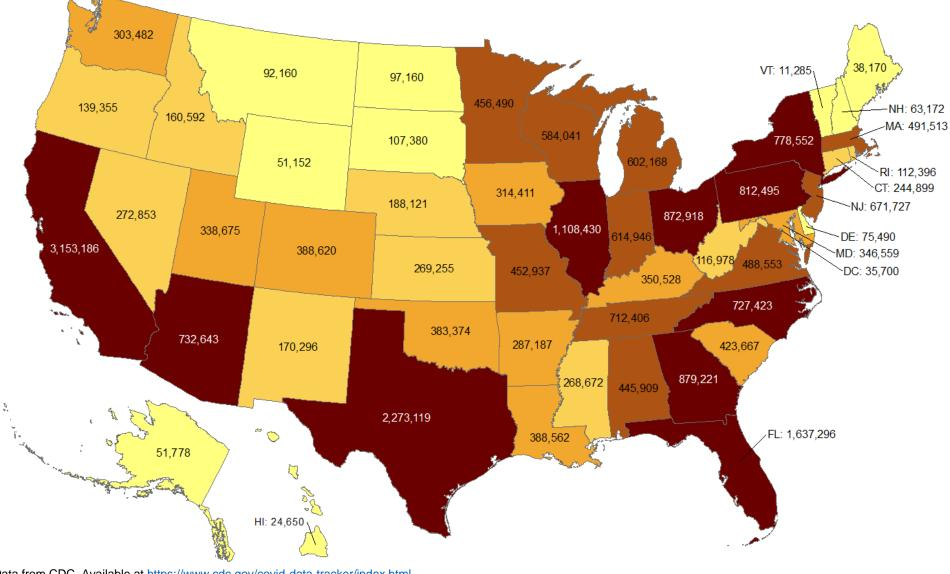


**Interpretation**: Data from syndromic surveillance shows that the number of COVID-19 related emergency department visits has been within the expected range for the past 2 weeks as indicated by the blue dots on the observed line.

### **OKLAHOMA IN COMPARISON**

# **Total number of reported COVID-19 cases**

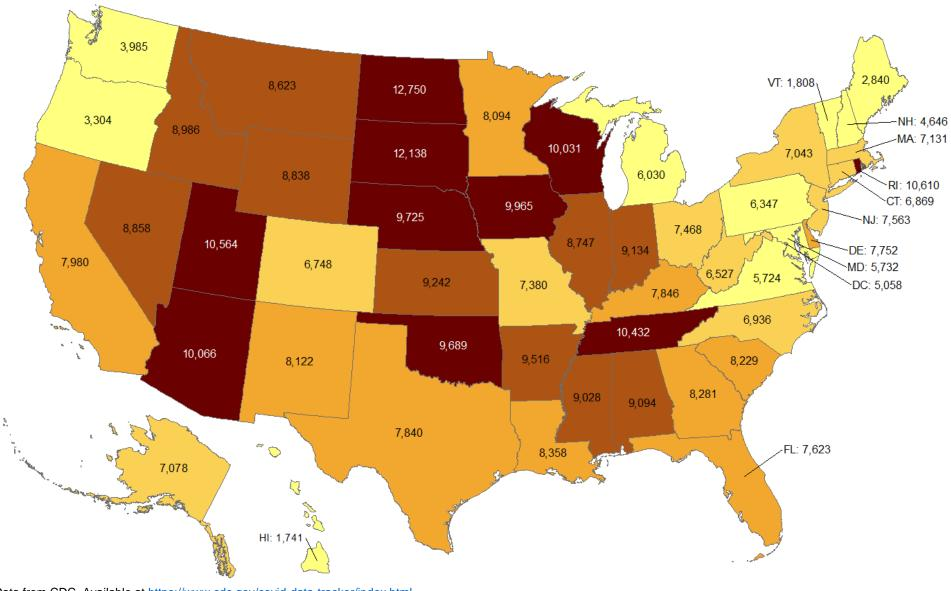




Data from CDC. Available at <u>https://www.cdc.gov/covid-data-tracker/index.html</u> Data as of January 27, 2021 NOTE: CDC numbers include both Confirmed and Probable cases.

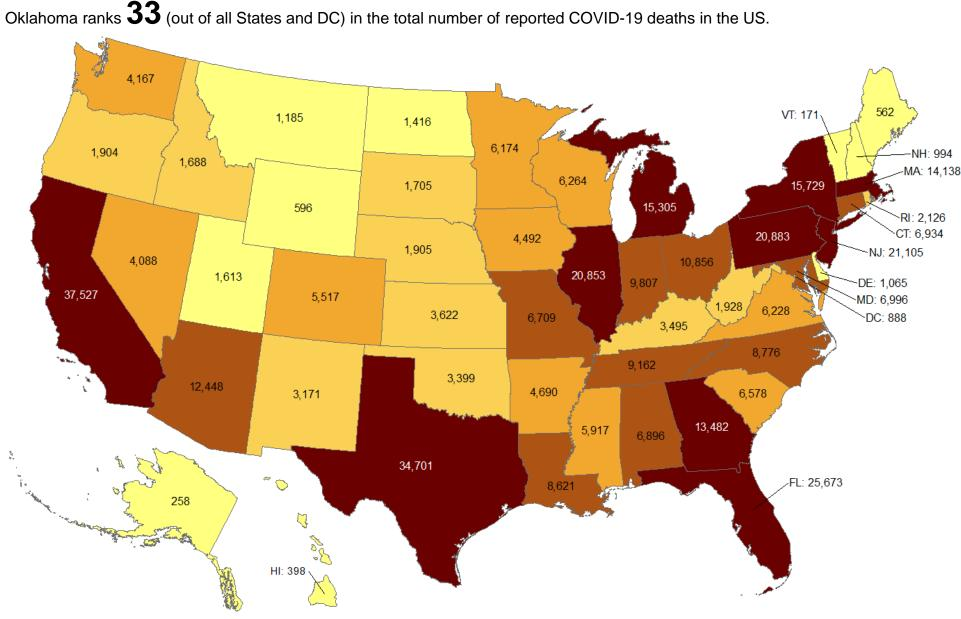
#### **Cumulative incidence of reported COVID-19 cases**

Oklahoma ranks **10** (out of all States and DC) in the cumulative incidence (per 100,000 persons) of reported COVID-19 cases in the US.



Data from CDC. Available at <u>https://www.cdc.gov/covid-data-tracker/index.html</u> Data as of January 27, 2021

#### **Total number of reported COVID-19 deaths**

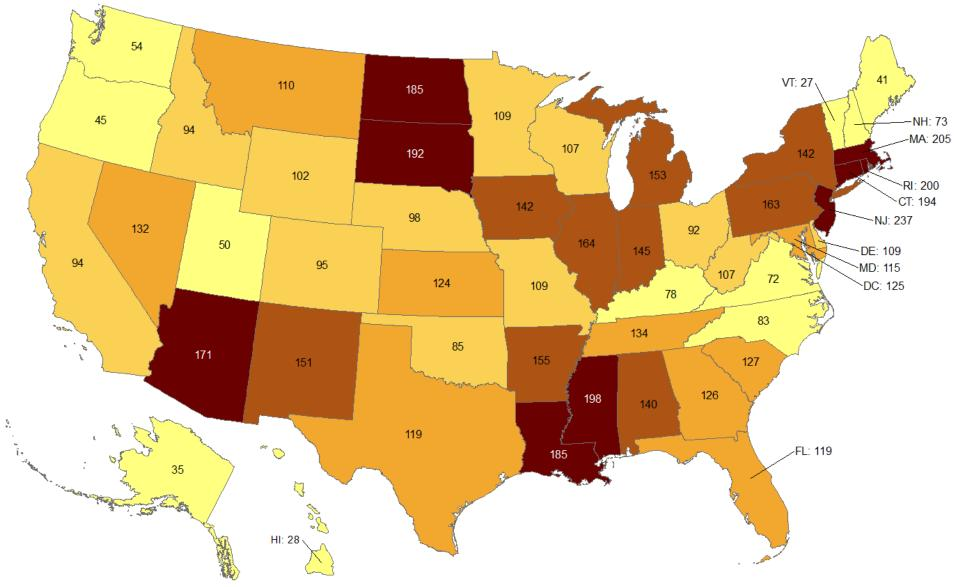


Data from CDC. Available at <u>https://www.cdc.gov/covid-data-tracker/index.html</u> Data as of January 27, 2021

NOTE: CDC numbers include both Confirmed and Probable cases.

#### Cumulative death rate of reported COVID-19 cases

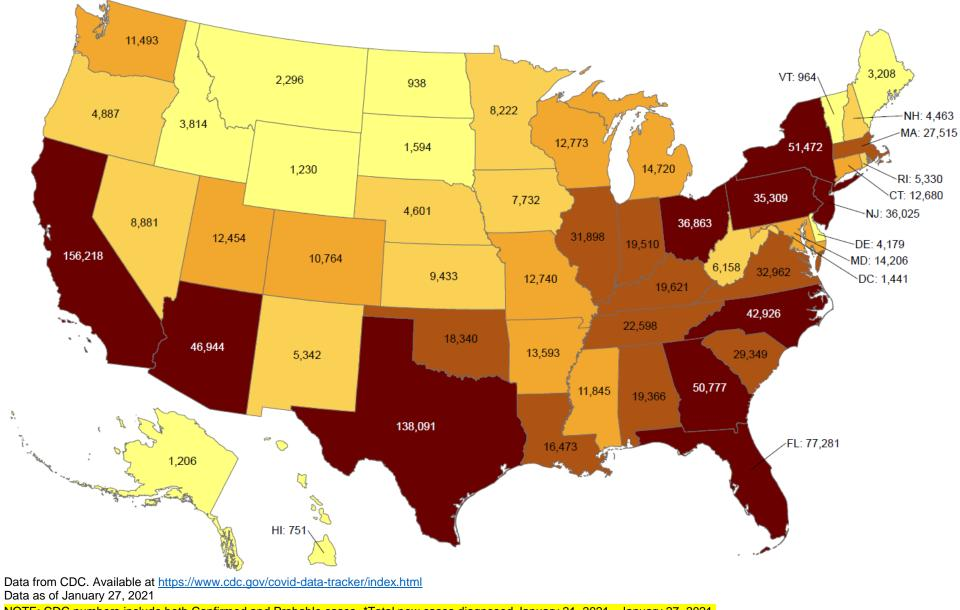
Oklahoma ranks **40** (out of all States and DC) in the cumulative death rate (per 100,000 persons) of reported COVID-19 cases in the US.



Data from CDC. Available at <u>https://www.cdc.gov/covid-data-tracker/index.html</u> Data as of January 27, 2021

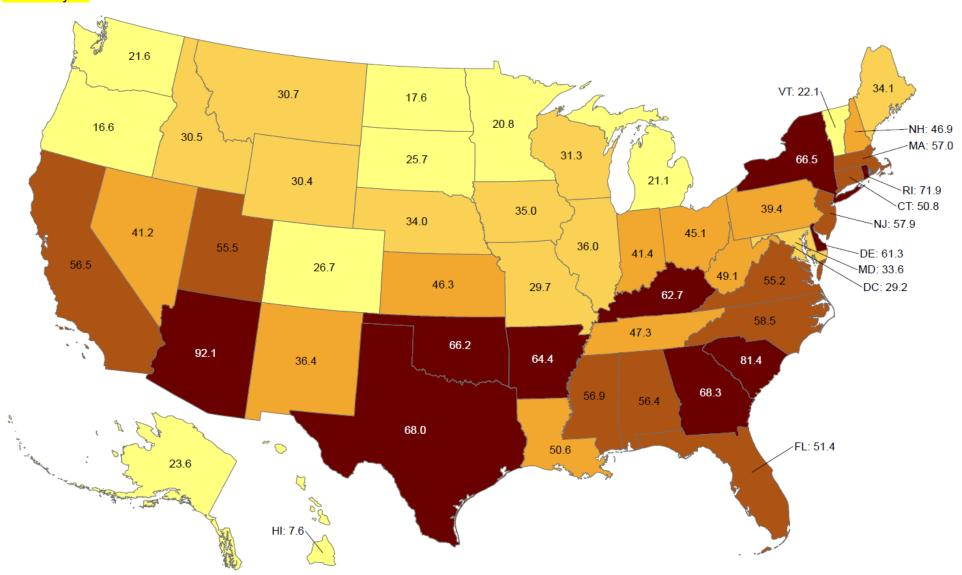
#### Total number of reported COVID-19 cases in last 7 days

Oklahoma ranks **19** (out of all States and DC) in the total number of reported COVID-19 cases in the last 7 days.



#### Cumulative incidence of reported COVID-19 cases in last 7 days

Oklahoma ranks 7 (out of all States and DC) in the cumulative incidence (per 100,000 persons) of reported COVID-19 cases in the last 7 days\*.

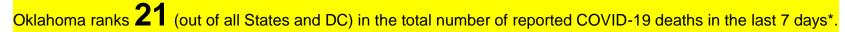


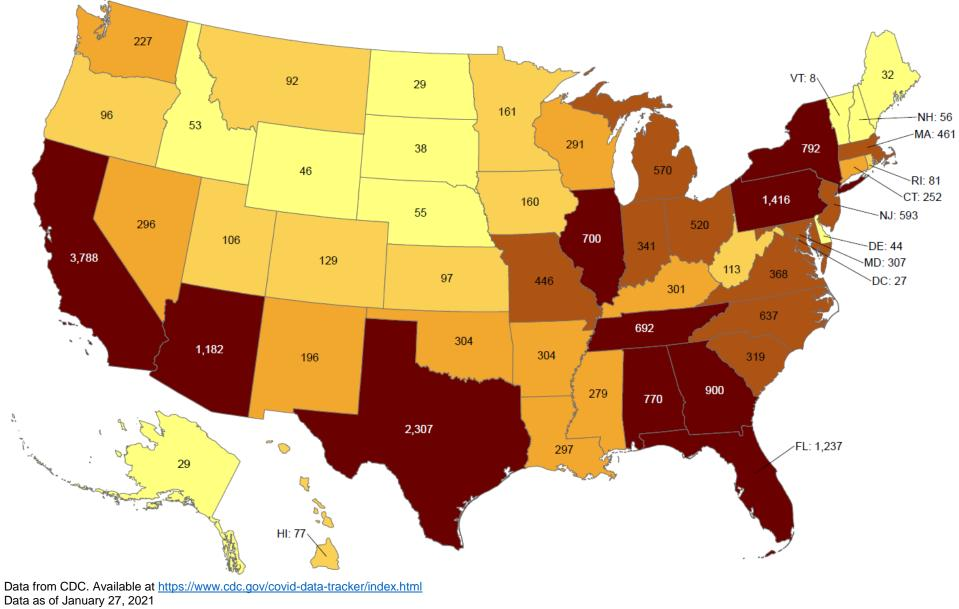
Data from CDC. Available at <u>https://www.cdc.gov/covid-data-tracker/index.html</u> Data as of January 27, 2021

NOTE: \*Totals per 100,000 people in the last 7 days are calculated as the 7-day moving average of new cases or deaths (January 27, 2021 + 6 preceding days divided by 7) per 100,000 people using the U.S. Census Bureau, 2019.

COVID-19 Weekly Epidemiology Report / January 22 - 28, 2021 / Updated January 28, 2021

### Total number of reported COVID-19 deaths in last 7 days

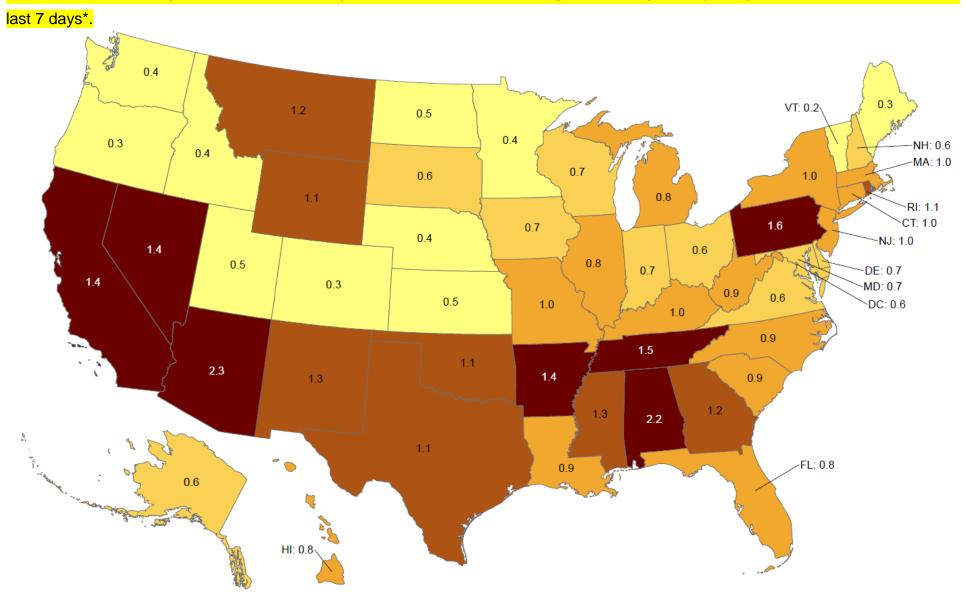




NOTE: CDC numbers include both Confirmed and Probable cases. \*Total new deaths diagnosed January 21, 2021 - January 27, 2021.

#### Cumulative death rate of reported COVID-19 cases in last 7 days

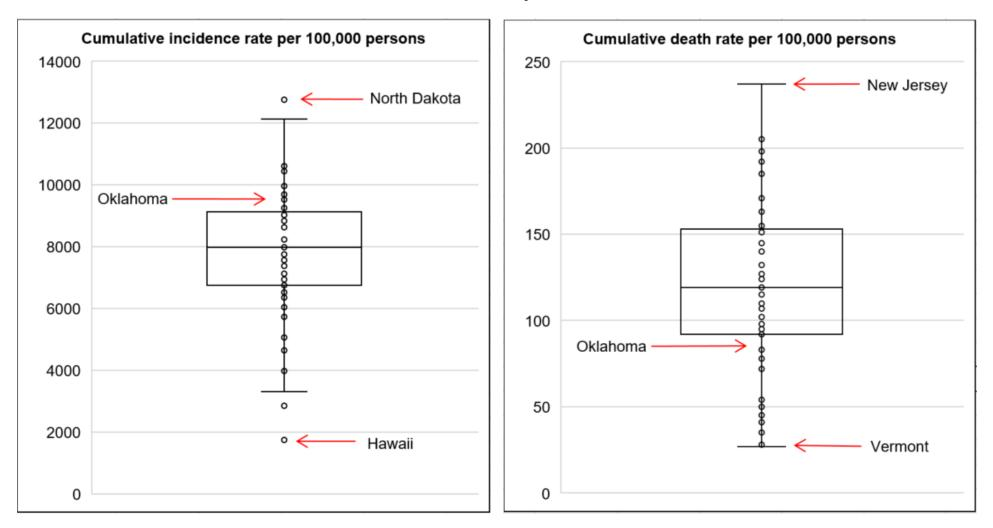
Oklahoma ranks 13 (out of all States and DC) in the cumulative death rate (per 100,000 persons) of reported COVID-19 cases in the



Data from CDC. Available at <u>https://www.cdc.gov/covid-data-tracker/index.html</u> Data as of January 27, 2021

NOTE: \*Totals per 100,000 people in the last 7 days are calculated as the 7-day moving average of new cases or deaths (January 27, 2021 + 6 preceding days divided by 7) per 100,000 people using the U.S. Census Bureau, 2019.

#### Cumulative incidence and cumulative death rate of reported COVID-19 cases



Interpretation: Oklahoma has cumulative incidence that is above the 75<sup>th</sup> percentile of the US and cumulative death rate below the 25<sup>th</sup> percentile of the US.

# **OKLAHOMA EXCESS DEATH ANALYSIS**

- + indicates observed count above threshold
- Predicted number of deaths from all causes
- threshold for excess deaths

#### Weekly number of deaths (from all causes)

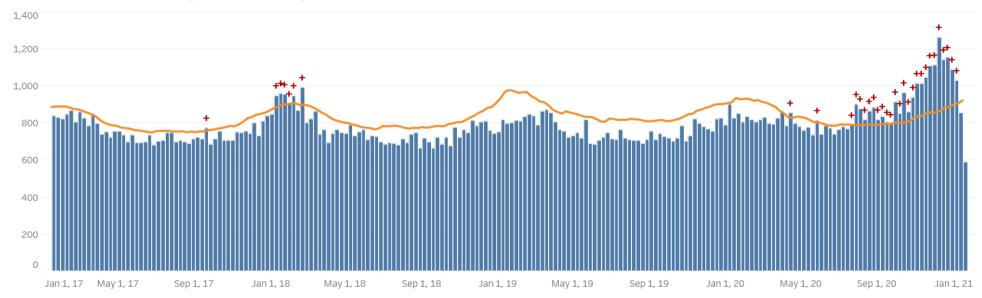


Figure notes: Contains data up to the week-ending date of January 16, 2021. Data in recent weeks are incomplete. Only 60% of the death records are submitted to NCHS within 1-days of the date of death, and completeness varies by jurisdiction.

Source: CDC, National Center for Health Statistics, https://www.cdc.gov/nchs/nvss/vsrr/covid19/excess\_deaths.htm#dashboard, Jan 28, 2021 12PM

### COVID-19 LTC OR NURSING HOME ASSOCIATED CASES BY COUNTY

Status as of Midnight January 27 2021

Data are preliminary and are subject to change as cases are processed.

County of Residence	Cases	Recovered**	Deaths
Adair	37	27	4
Alfalfa	7	6	0
Atoka	87	79	4
Beaver	20	17	2
Beckham	142	125	7
Blaine	49	46	0
Bryan	160	128	13
Caddo	162	138	18
Canadian	198	178	8
Carter	142	124	10
Cherokee	152	135	11
Choctaw	105	100	3
Cleveland	667	552	75
Coal	70	60	5
Comanche	203	146	17
Cotton	49	39	9
Craig	42	36	2
Creek	229	204	14
Custer	212	168	31

County of Residence	Cases	Recovered**	Deaths
Delaware	205	163	30
Dewey	17	16	1
Ellis	7	7	0
Garfield	196	173	9
Garvin	79	73	2
Grady	200	174	20
Grant	14	13	1
Greer	54	44	7
Harmon	54	53	1
Harper	2	2	0
Haskell	58	52	3
Hughes	27	25	0
Jackson	111	82	17
Jefferson	25	23	2
Johnston	30	28	0
Кау	197	166	14
Kingfisher	112	102	5
Kiowa	46	38	5
Latimer	44	37	4
Le Flore	218	195	12
Lincoln	136	110	21
Logan	112	96	7
Love	30	27	1

County of Residence	Cases	Recovered**	Deaths
Major	74	68	3
Marshall	26	24	1
Mayes	116	107	2
McClain	152	140	9
McCurtain	96	72	16
McIntosh	113	93	6
Murray	47	44	0
Muskogee	368	275	20
Noble	153	145	1
Nowata	55	52	0
Okfuskee	18	17	0
Oklahoma	1,732	1,480	157
Okmulgee	81	79	0
Osage	85	76	7
Ottawa	242	224	7
Pawnee	107	90	11
Payne	146	132	7
Pittsburg	278	248	20
Pontotoc	63	55	3
Pottawatomie	195	178	8
Pushmataha	43	38	4
Roger Mills	2	2	0
Rogers	421	326	44

County of Residence	Cases	Recovered**	Deaths
Seminole	143	128	4
Sequoyah	94	80	5
Stephens	231	221	5
Texas	70	62	7
Tillman	30	27	2
Tulsa	1,230	970	158
Wagoner	161	136	13
Washington	324	262	38
Washita	39	32	1
Woods	37	34	3
Woodward	57	52	3
Total	11,736	9,976	960

<u>\*\*Recovered</u>: Currently not hospitalized or deceased and 14 days after onset/report.

# COVID-19 LTC OR NURSING HOME ASSOCIATED CASES BY FACILITY

#### Status as of Midnight January 27, 2021

Data are preliminary and are subject to change as cases are processed.

Facility	Cases	Recovered**	Deaths
Aberdeen Heights Assisted Living Community	11	10	0
Aberdeen Memory Care of Tulsa	6	2	3
Accel at Crystal Park	43	28	7
Ada Care Center	6	5	0
Adams PARC Post Acute Recovery Center	104	87	14
Albert Hall	7	7	0
Alcis Place	1	1	0
Ambassador Manor Nursing Center	25	16	5
Anadarko Nursing & Rehab	42	37	1
Angelwood Assisted Living and Memory Care	1	0	0
Antlers Manor	1	1	0
Arbor House Assisted Living Center - Norman	20	14	5
Arbor House Assisted Living Center of Mustang	34	26	5
Arbor House Reminisce	35	27	8
Arbor Village	10	10	0
Artesian Home	11	10	0
Ash Street Place	3	3	0
Ashbrook Village	5	5	0
Aspen Health and Rehab	12	12	0
Atoka Manor	79	71	4

Facility	Cases	Recovered**	Deaths
Autumn Leaves of Edmond	34	30	4
Autumn Leaves of Southwest Oklahoma City	3	2	1
Autumn Leaves of Tulsa	3	1	1
Avondale Cottage of Pryor	1	1	0
Avonlea Cottage of Seminole	19	18	0
Avonlea Cottage of Shawnee, LLC	10	9	0
Ayers Nursing Home	18	12	3
Ballard Nursing Center	25	21	3
Baptist Village of Hugo	60	57	1
Baptist Village of Oklahoma City	59	45	4
Baptist Village of Owasso	54	45	3
Baptist Village of Owasso AL	26	20	0
Barnsdall Nursing Home	2	2	0
Bartlesville Assisted Living	23	20	0
Bartlesville Health and Rehabilitation Community	106	83	21
Beacon Ridge	13	13	0
Beadles Nursing Home	31	28	3
Beare Manor	29	24	4
Beaver County Nursing Home	20	17	2
Belfair of McAlester	10	9	0
Belfair of Shawnee	2	2	0
Bell Avenue Nursing Center	22	18	2
Bellarose Senior Living	3	3	0

Facility	Cases	Recovered**	Deaths
Bellevue Health and Rehabilitation	101	83	11
Betty Ann Nursing Center	11	9	0
Beverly Place	1	1	0
Billings Fairchild Center, Inc	130	128	0
Binger Nursing and Rehabilitation	61	50	11
Blue Ridge Place	1	1	0
Blue River Healthcare, Inc	25	23	0
Boyce Manor Nursing Home	13	13	0
Bradford Village Healthcare Center: Nursing Home	16	9	2
Brentwood Extended Care & Rehab	21	19	0
Broadway Living Center	5	4	1
Broadway Manor Nursing Home	45	33	5
Broken Arrow Assisted Living	7	5	2
Broken Arrow Nursing Home, Inc.	34	29	4
Broken Bow Nursing Home	56	41	11
Brookdale Ada	2	2	0
Brookdale Bartlesville North	20	17	3
Brookdale Bartlesville South	13	11	0
Brookdale Broken Arrow	10	8	2
Brookdale Cedar Ridge	10	9	0
Brookdale Chickasha	20	17	3
Brookdale Claremore	6	4	1
Brookdale Durant	27	22	1

COVID-19 Weekly Epidemiology Report / January 22 - 28, 2021 / Updated January 28, 2021

Facility	Cases	Recovered**	Deaths
Brookdale Edmond Danforth	18	15	0
Brookdale Edmond Santa Fe	5	5	0
Brookdale Enid	1	1	0
Brookdale Muskogee	23	12	6
Brookdale Norman	1	1	0
Brookdale Owasso	2	2	0
Brookdale Shawnee	1	0	1
Brookdale Stillwater	5	4	1
Brookdale Tulsa 71st and Sheridan	65	52	12
Brookdale Tulsa Midtown	12	7	1
Brookdale Tulsa South	5	4	1
Brookdale Village	3	3	0
Brookdale Weatherford	14	11	2
Brookridge Retirement Community	6	3	0
Brookside Nursing Center	7	7	0
Brookwood Skilled Nursing and Therapy	6	4	1
Burford Manor	13	13	0
Callaway Nursing Home	12	12	0
Canoe Brook Ardmore	1	1	0
Capitol Hill Skilled Nursing and Therapy	47	40	7
Carnegie Nursing Home, Inc.	39	31	5
Cedar Creek Nursing Center	81	71	3
Cedar Crest Manor	6	5	0

Facility	Cases	Recovered**	Deaths
Cedarcrest Care Center	49	39	7
Center of Family Love	7	7	0
Chandler Therapy & Living Center, LLC	57	45	9
Checotah Nursing Center	8	5	0
Cherokee County Nursing Center	65	65	0
Chickasha Nursing Center, Inc	12	10	2
Chisholm Trail Assisted Living	20	19	0
Choctaw Nation Nursing Home	37	32	4
Cimarron Nursing Center	17	13	1
Cimarron Pointe Care Center	27	23	2
Claremore Skilled Nursing and Therapy	12	10	1
Cleveland Manor Nursing & Rehab	59	54	5
Clinton Therapy & Living Center	5	5	0
Colonial Manor II	57	56	1
Colonial Manor Nursing Home	23	19	2
Colonial Park Manor, LLC	5	4	0
Colonial Terrace Care Center	25	21	0
Community Health Care of Gore	11	10	0
Community Health Center	11	10	1
Copp's Residential Care, Inc	2	2	0
Cordell Christian	10	8	0
Corn Heritage Village and Rehab	27	25	1
Corn Heritage Village and Rehab of Weatherford	43	36	7

Facility	Cases	Recovered**	Deaths
Cottonwood Creek Skilled Nursing & Therapy	30	27	2
Country Club Care	82	82	0
Country Club at Woodland Hills	7	6	0
Country Lane	3	2	0
Country Place	1	1	0
Countryside Estates	14	7	0
Countrywood Assisted Living and Memory Care	12	9	2
Covenant Living at Inverness	26	24	1
Covenant Living of Bixby	5	1	0
Coweta Manor Nursing Home	68	57	11
Creek Place	3	3	0
Creekside Village	10	3	0
Cross Timbers Nursing and Rehabilitation	46	41	3
Crossroads Residential Care	8	5	1
Crystal Place, LLC	1	1	0
Dogwood Creek Retirement Center	3	0	0
Dr W F & Mada Dunaway Manor	40	35	5
Drumright Nursing Home	46	43	0
Duncan Assisted Living	18	17	0
Duncan Community Residence	1	1	0
Eastgate Village Retirement Center	92	69	3
Eastwood Manor	92	90	1
Edith Kassanavoid Gordon Assisted Living Center	2	2	0

Facility	Cases	Recovered**	Deaths
Edmond Healthcare Center	45	36	8
El Reno Post-Acute Rehabilitation Center	7	6	1
Elk City Nursing Center	58	51	4
Elk Crossing	30	26	3
Elkwood Assisted Living and Memory Care	25	22	1
Elmbrook Home	8	8	0
Elmwood Manor Nursing Home	11	11	0
Emerald Care Center Claremore	122	109	6
Emerald Care Center Midwest	26	21	3
Emerald Care Center Southwest LLC	52	49	2
Emerald Care Center Tulsa	16	15	0
Emerald Square Assisted Living Community	3	3	0
English Village Manor	47	33	9
Enid Senior Care	14	13	1
Epworth Villa Health Services	27	24	1
Eufaula Manor Nursing and Rehabilitation Center	77	68	4
Fairfax Manor	12	12	0
Fairmont Skilled Nursing and Therapy	78	74	4
Fairview Fellowship Home for Senior Citizens, Inc	81	75	2
Family Care Center of Fairland	2	2	0
Family Care Center of Kingston	13	13	0
Featherstone Assisted Living Community of Ada	3	2	0
Featherstone Assisted Living Community of Moore	37	33	4

Facility	Cases	Recovered**	Deaths
First Shamrock Care Center	4	4	0
Forest Hills Care and Rehabilitation Center	18	12	3
Forrest Manor Nursing Center	46	33	0
Fort Gibson Nursing Home	17	14	1
Fountain View Manor, Inc	7	7	0
FountainBrook Assisted Living and Memory Support	7	7	0
Four Seasons Rehabilitation & Care	36	29	1
Franciscan Villa	120	101	16
Garland Road Nursing and Rehab Center	9	9	0
Gatesway Foundation, Inc	3	3	0
Glade Avenue Assisted Living	4	3	0
Glade Avenue South	6	2	2
Glenhaven Retirement Village	63	57	5
Glenwood Healthcare	19	12	6
Go Ye Village Continuum of Care Retirement Community	5	2	3
Golden Age Nursing Home of Guthrie, LLC	83	69	7
Golden Oaks Village	34	27	5
Grace Living Center - Clinton	12	8	1
Grace Living Center - Jenks	29	18	7
Grace Living Center - Norman	88	74	12
Grace Living Center - Stillwater	13	12	1
Grace Living Center - Tahlequah East Shawnee	2	1	1
Gracewood Health and Rehab	44	33	6

Facility	Cases	Recovered**	Deaths
Gran Grans Place	1	1	0
Grand Lake Villa	33	19	7
Grandwood Assisted Living, LC	40	35	4
Green Country Care Center	27	23	4
Green Country Village Assisted Living Center	4	4	0
Green Tree at Sand Springs	6	5	1
Greenbrier Nursing Home	10	10	0
Greenbrier Village Residential Living, LLC	6	5	0
Gregston Nursing Home, Inc.	10	10	0
Grove Nursing Center	92	76	16
Harborchase of Oklahoma City	1	1	0
Harrah Nursing Center	46	40	3
Haskell County Nursing Center, Inc	55	49	3
Hays House	37	37	0
Heartsworth Center for Nursing and Rehabilitation	36	32	3
Heartsworth House Assisted Living	1	1	0
Heatheridge Residential Care Center	21	8	2
Heavener Nursing & Rehab	54	45	7
Hennessey Nursing & Rehab	77	75	2
Henryetta Community Skilled Healthcare & Rehab	3	3	0
Hensley Nursing & Rehab	36	30	3
Heritage Assisted Living	4	4	0
Heritage Community	31	28	2

Facility	Cases	Recovered**	Deaths
Heritage Hills Living & Rehabilitation Center	62	58	0
Heritage Manor	30	29	1
Heritage Park	6	4	2
Heritage Point of Tulsa	1	1	0
Heritage Villa Nursing Center	18	14	2
Heritage Village Nursing Home	11	9	0
Heritage at Brandon Place Health and Rehabilitation	56	46	4
High Cedar Residential Care	1	1	0
Higher Call Nursing Center	37	36	1
Highland Park Health Care	8	8	0
Hill Nursing Home, Inc	16	14	1
Hillcrest Manor Nursing Center	6	2	4
Hillcrest Nursing Center	20	19	0
Hobart Nursing & Rehab	23	21	2
Holiday Heights Nursing Home	11	10	1
Home of Hope Elmwood House	1	1	0
Home of Hope Scraper House	1	0	0
Homestead Residential Care	2	1	0
Homestead of Bethany, LLC	9	8	0
Homestead of Hugo	42	40	2
Homestead of Owasso	7	7	0
Ignite Medical Resort Norman, LLC	47	35	7
Ignite Medical Resort OKC	100	89	11

Facility	Cases	Recovered**	Deaths
Iris Memory Care of Edmond	6	6	0
Jacquelyn House	2	2	0
Jan Frances Care Center	12	11	0
John H. Johnson Care Suites	5	5	0
Kenwood Manor	23	21	1
Kingwood Skilled Nursing and Therapy	26	22	1
Lake Country Nursing Center	30	28	1
Lake Drive Care and Rehabilitation Center	41	41	0
Lakeland Manor, Inc	13	11	1
Lakeview Nursing & Rehab	20	14	2
Landmark of Midwest City Rehabilitation and Nursing	42	35	4
Lane Nursing & Ventilator Care	2	2	0
Latimer Nursing Home	24	20	3
Legacy Village of Stillwater	16	16	0
Legend at 71st St	8	7	1
Legend at Council Road	6	6	0
Legend at Mingo Road	4	4	0
Legend at Rivendell	56	49	5
Leisure Village Health Care Center	49	39	6
Lexington Nursing Home	14	12	0
Liberty Place	2	2	0
Lindsay Nursing & Rehab	25	21	0
Linwood Village Nursing & Retirement Apts	14	14	0

Facility	Cases	Recovered**	Deaths
Lyndale at Edmond	2	2	0
Magnolia Creek Skilled Nursing and Therapy	38	25	8
Mangum Skilled Nursing and Therapy	55	46	6
Maple Lawn Nursing and Rehabilitation	20	17	1
Maplewood Care Center	23	18	1
Marlow Nursing & Rehab	16	15	1
McAlester Nursing & Rehab	48	44	2
McCall's Chapel School, Inc #11	2	2	0
McCall's Chapel School, Inc #13	1	1	0
McCall's Chapel School, Inc #4	1	1	0
McCall's Chapel School, Inc #7	1	1	0
McCall's Chapel School, Inc #8	1	1	0
McCall's Chapel School, Inc #9	1	1	0
McLoud Nursing Center	4	4	0
McMahon-Tomlinson Nursing Center	34	22	2
Meadow Brook Residential Care	28	27	0
Meadowbrook Nursing Center	34	31	0
Meadowlake Estates	80	74	5
Meadowlakes Retirement Village	1	1	0
Medical Park West Rehabilitation	8	5	2
Medicallodges Dewey	4	4	0
Meeker Nursing Center	46	34	11
Memorial Heights Nursing Center	24	17	4

Facility	Cases	Recovered**	Deaths
Memorial Nursing Center	25	23	1
Memory Care Center at Emerald	4	3	0
Meridian Nursing Home	15	14	0
Miami Nursing Center, LLC	84	74	3
Mid-Del Skilled Nursing and Therapy	25	22	0
Mitchell Manor	52	50	2
Monroe Manor	11	7	2
Montereau, Inc Assisted Living	7	6	1
Montereau, Inc LTC/SNF	6	6	0
Montevista Rehabilitation and Skilled Care	16	10	2
Mooreland Heritage Manor	21	20	0
Muscogee (Creek) Nation Skilled Nursing Facility	1	1	0
Muskogee Nursing Center	19	10	0
New Hope Retirement & Care Center	3	3	0
Noble Health Care Center	14	14	0
North County Assisted Living	6	4	1
North County Center for Nursing and Rehabilitation	32	30	2
North Winds Living Center	1	1	0
Northhaven Place	10	8	1
Northwest Nursing Center	2	2	0
Nowata Nursing Center	4	3	0
Oak Hills Living Center	18	16	1
Oakridge Home	11	10	1

COVID-19 Weekly Epidemiology Report / January 22 - 28, 2021 / Updated January 28, 2021

Facility	Cases	Recovered**	Deaths
Oakridge Nursing Center	58	47	5
Okemah Care Center	1	1	0
Oklahoma Methodist Manor	32	25	2
Oklahoma Methodist Manor AL	3	3	0
Oklahoma Veterans Center, Ardmore Division	29	19	5
Oklahoma Veterans Center, Claremore Division	248	176	35
Oklahoma Veterans Center, Clinton Division	141	109	20
Oklahoma Veterans Center, Lawton-Ft. Sill Division	35	24	3
Oklahoma Veterans Center, Norman Division	83	56	21
Oklahoma Veterans Center, Sulfur Division	28	24	0
Oklahoma Veterans Center, Talihina Division	28	23	3
Okmulgee Terrace	1	1	0
Osage Nursing Home, LLC	6	4	0
Oxford Glen at Owasso	25	21	4
Parkland Manor	1	1	0
Parkview Pointe Senior Living	1	1	0
Pauls Valley Care Center	1	1	0
Perry Green Valley Nursing Center, LLC	28	22	1
Pleasant Valley Health Care Center	60	50	0
Pocola Health & Rehab	60	57	3
Ponca City Nursing and Rehabilitation	67	60	4
Prairie House Assisted Living & Memory Care	7	5	0
Prairie Pointe at Stroud	10	9	0

Facility	Cases	Recovered**	Deaths
Primrose Retirement Community of Shawnee	13	10	0
Primrose Retirement Community of Stillwater	3	3	0
Providence House	3	3	0
Providence Place	1	1	0
Purcell Care Center, LLC	40	37	2
Quail Creek Senior Living	23	18	4
Quail Ridge Living Center, Inc (Colcord, OK)	34	33	1
Quail Ridge Senior Living	26	19	6
Quinton Manor Nursing Home	10	10	0
RT 66 Residential Care Home, LLC	7	4	0
Rainbow Health Care Community: Nursing Home	71	62	5
Rambling Oaks (Norman)	29	23	2
Rambling Oaks Courtyard Assisted Living & Memory Care	9	9	0
Ranch Terrace Nursing Home	21	19	2
Ranchwood Nursing Center	32	31	1
Reliant Living Center	11	9	0
Reliant Living Center of Del City	2	2	0
River Oaks Skilled Nursing	41	39	2
Riverside Health Services LLC	15	11	0
Robert M Greer Center	1	1	0
Rolling Hills Care Center	26	21	2
Ruth Wilson Hurley Manor	74	64	5
Saint Simeons Episcopal Home	21	19	0

Facility	Cases	Recovered**	Deaths
Sand Plum Assisted Living Community	5	3	1
Sand Springs Nursing and Rehabilitation	6	6	0
Seiling Nursing Center	7	6	1
Seminole Care and Rehabilitation Center	79	70	3
Seminole Pioneer Nursing Home	20	19	0
Seminole Place	2	2	0
Senior Star The Brook	3	3	0
Senior Suites Healthcare	11	9	2
Senior Village	11	7	2
Sequoyah East Nursing Center, LLC	13	13	0
Sequoyah Manor	55	49	4
Sequoyah Pointe Living Center	24	21	1
Shady Rest Care Center	27	27	0
Shanoan Springs Nursing and Rehabilitation	62	54	6
Share Medical Center	3	3	0
Shattuck Nursing Center	5	5	0
Shawn Manor Nursing Home	2	2	0
Shawnee Care Center	34	33	1
Shawnee Colonial Estates Nursing Home	71	65	6
Sherwood Manor Nursing Home	13	10	2
Shiloh Manor	2	2	0
Sienna Extended Care & Rehab	38	36	1
Skiatook Nursing Home	43	37	6

Facility	Cases	Recovered**	Deaths
Skyview Nursing Center	1	1	0
Sommerset Neighborhood	20	17	1
South Park East	45	40	2
South Pointe Rehabilitation and Care Center	179	155	14
Southbrook Healthcare, Inc.	35	32	1
Southern Hills Rehabilitation Center	84	70	11
Southern Oaks Care Center	55	43	7
Southern Plaza Assisted Living and Memory Care	28	27	0
Southern Pointe Living Center	40	31	6
Spanish Cove Housing Authority	12	12	0
Spiro Nursing Home, Inc.	43	39	0
St. Ann's Skilled Nursing and Therapy	84	67	15
St. Katharine Drexel Retirement Center	7	7	0
Stilwell Nursing Home, LLC	31	23	4
Stonecreek Assisted Living and Memory Care	5	5	0
Storey Oaks	48	46	0
Stroud Health Care Center South	7	7	0
Summers Healthcare, LLC	30	29	0
Sunset Estates of Purcell	80	76	4
Tamarack Retirement Center	18	14	2
Teal Creek Assisted Living & Memory Care	4	4	0
Tealridge Assisted Living	9	9	0
Temple Manor Nursing Home	44	35	7

Facility	Cases	Recovered**	Deaths
Ten Oaks Place	11	5	4
The Arbors Assisted Living Center	8	7	0
The Brentwood Senior Living	20	13	1
The Chateau	11	7	2
The Commons	56	53	0
The Commons - AL	2	1	0
The Cottage Extended Care	25	16	5
The Courtyards at Claremore Assisted Living	7	5	1
The Courtyards at Magnolia Creek	9	9	0
The Fountains at Canterbury Health Center	31	27	1
The Gardens	15	13	1
The Gardens at Rivermont	2	2	0
The Golden Rule Home	48	44	0
The Grand at Bethany Skilled Nursing and Therapy	4	4	0
The Health Center at Concordia	28	25	1
The Health Center at Concordia ALC	8	8	0
The Heaven House Elmwood	1	1	0
The Highlands at Owasso	30	22	5
The King's Daughters & Sons Nursing Home	11	11	0
The Lakes	12	9	1
The Linden at Stonehaven Square	15	9	6
The Living Center	35	27	3
The Lodge at Brookline	14	12	2

Facility	Cases	Recovered**	Deaths
The Mansion at Waterford	21	19	2
The Neighborhoods at Baptist Village of Ada	3	3	0
The Neighborhoods at Baptist Village of Elk City	8	8	0
The Neighborhoods at Baptist Village of Okmulgee	1	1	0
The Oaks Healthcare Center	4	3	0
The Parke Assisted Living	9	5	2
The Regency Skilled Nursing and Therapy	7	7	0
The Renaissance of Stillwater - Assisted Living	3	3	0
The Springs Skilled Nursing and Therapy	39	27	3
The Timbers Skilled Nursing and Therapy	65	53	7
The Veraden	4	4	0
The Villages at Southern Hills	81	64	14
The Willows	1	1	0
The Wilshire Skilled Nursing and Therapy	4	4	0
The Wolfe Living Center at Summit Ridge	14	11	1
Tidwell Living Center	1	1	0
Timberwood Assisted Living & Memory Care	1	1	0
Touchmark at Coffee Creek	5	5	0
Town Village Assisted Living	2	1	0
Town of Vici Nursing Home	18	18	0
Tulsa Assisted Living and Memory Care	3	3	0
Tulsa Nursing Center	31	28	1
Tuscany Village Nursing Center	22	19	1

Facility	Cases	Recovered**	Deaths
Tuttle Care Center	26	24	2
University Park Skilled Nursing & Therapy	64	56	4
University Village	38	29	4
Via Christi Village Ponca City	74	67	3
Vian Nursing & Rehab, LLC	19	11	1
Victorian Estates	2	2	0
Village Health Care Center	11	11	0
Village Lodge of Ardmore Village	9	8	1
Village at Oakwood	8	7	1
Village on the Park	40	33	6
Villagio of Oklahoma City	1	0	1
Wagoner Health & Rehab	39	31	0
Wagoner Health & Rehab Res Care	7	6	0
Walnut Grove Living Center	68	54	12
Warr Acres Nursing Center	19	17	1
Washita Valley Living Center	34	32	1
Weatherwood Assisted Living and Memory Care	10	10	0
Wellington Parke, LLC	4	3	0
West Wind Assisted Living	21	20	1
Westbrook Gardens	6	5	1
Westbrook Healthcare, Inc	19	18	1
Westhaven Nursing Home	77	70	2
Westview Cottages	8	6	0

Facility	Cases	Recovered**	Deaths
Wewoka Healthcare Center	9	7	0
Whispering Oaks	1	1	0
Wildewood Skilled Nursing and Therapy	6	5	1
Wildwood Care Center, Inc	26	24	2
Wilkins Health and Rehabilitation Community	19	18	0
Willow Creek Health Care	1	1	0
Willow Haven Nursing Home	31	24	4
Willow Park Health Care Center	66	56	6
Willow Place	1	1	0
Willowood at Mustang Assisted Living and Memory Care	5	5	0
Wilson Nursing Center	28	28	0
Windridge Nursing and Rehabilitation Center	14	11	2
Windsor Hills Nursing Center	6	5	1
Woodland Park Home, Inc	5	4	0
Woodlands Skilled Nursing & Therapy	3	2	0
Woodview Home, Inc.	17	16	0
Woodward Skilled Nursing and Therapy	32	28	3
York Manor Nursing Home	42	39	2
Zarrow Pointe	15	11	2
Total	11,736	9,976	960

<u>\*\*Recovered</u>: Currently not hospitalized or deceased and 14 days after onset/report.

## ACKNOWLEDGEMENT

The weekly report is made by possible through the efforts of county and city public health and healthcare professionals.

## NOTES

Every effort is made to ensure accuracy and the data is up-to-date for the time period reported. For daily updates on COVID-19, please visit <u>https://coronavirus.health.ok.gov/</u>

## DISCLAIMER

The purpose of publishing aggregated statistical COVID-19 data through the OSDH Dashboard, the Executive Order Report, and the Weekly Epidemiology and Surveillance Report is to support the needs of the general public in receiving important and necessary information regarding the state of the health and safety of the citizens of Oklahoma. These resources may be used only for statistical purposes and may not be used in any way that would determine the identity of any reported cases.