OKLAHOMA COVID-19 WEEKLY REPORT

Weekly Epidemiology and Surveillance Report February 12– February 18, 2021



PURPOSE To provide up-to-date weekly epidemiological data on COVID-19 in Oklahoma.

SNAPSHOT

	Feb 12 – Feb 18	Change ¹	Total
Cases	7,075	-42.6%	416,476
Recovered cases ²	12,626	-20.6%	394,968
Deaths	164	-38.6%	4,112

CAS	SES_	<u>DEA</u>	THS
Persons aged 50 and over	Females	Persons aged 50 and over	Males
34%	53%	95%	57%
of <u>cases</u>	of <u>cases</u>	of <u>deaths</u>	of <u>deaths</u>

KEY POINTS

- 7,075 cases were reported in the past week
 42.6% decrease from the week before (Feb 5 Feb 11)
- **164** deaths were reported in the past week 38.6% decrease from the week before (Feb 5 Feb 11)
- 23,464 (5.6%) cases have been hospitalized
- 3,383,210 specimens have been tested in total
- **681,466** vaccine doses have been administered in total

The average age of cases was 41 years.

The youngest case was **less than a year old** and the oldest case was **100+ years**.

The average age of individuals who died was **75** years.

The youngest individual to die from COVID-19 was less than 15 years and the oldest was 100+ years.

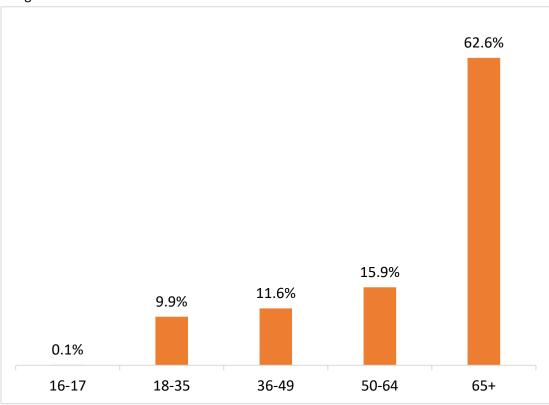
^{1.} Change from the week of Feb 5- Feb 11, 2021.

^{2.} Currently not hospitalized or deceased and 14 days after onset/report.

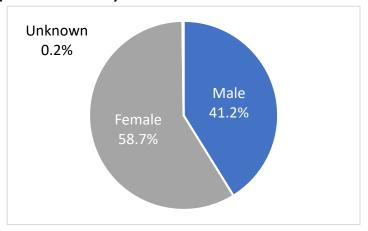
COVID- 19 VACCINE DATA BY TOTAL AND KEY METRICS (Prime Dose)

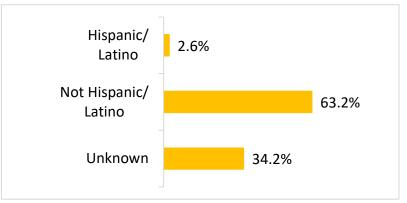
	Feb 12- Feb 18	Total Number
Doses Allocated	171,300	893,550
Doses Administered	60,720	681,466
- Prime	30,074	477,397
- Boost	30,646	204,069

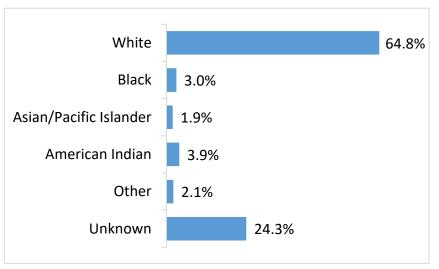
Allocation amount does not include 97,500 doses that have been allocated to Walgreens and CVS Pharmacies



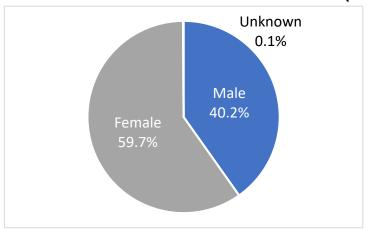
Source: COVID-19 Vaccination Reporting Specification Dataset
Oklahoma State Immunization Information System (OSIIS)
Data reflect information entered as of 11:59PM 2/17/2021

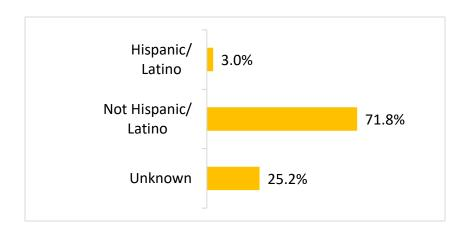


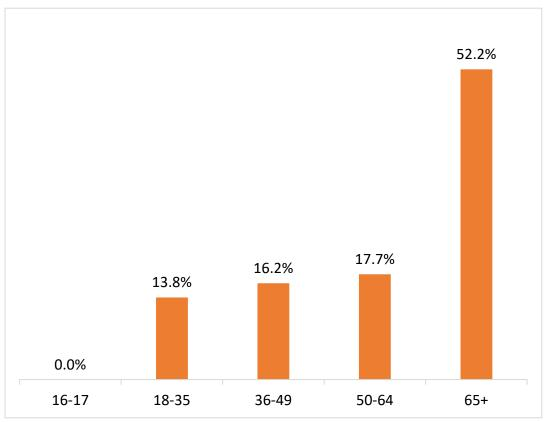


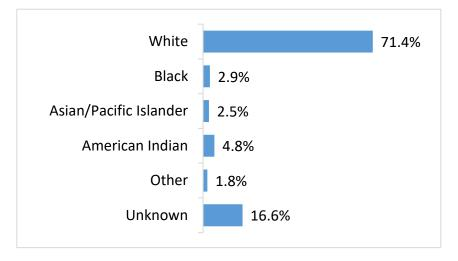


COVID- 19 VACCINE KEY METRICS (Series Complete)









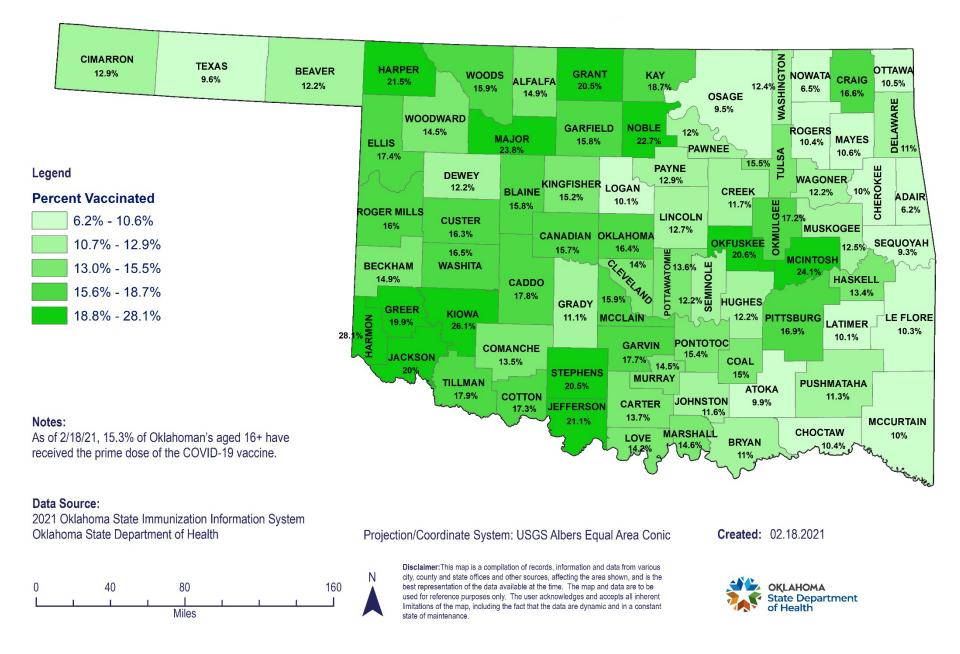
Data Source: COVID-19 Vaccination Reporting Specification Dataset Oklahoma State Immunization Information System (OSIIS) Data reflect information entered as of 11:59PM 2/17/2021

COVID- 19 VACCINE DATA

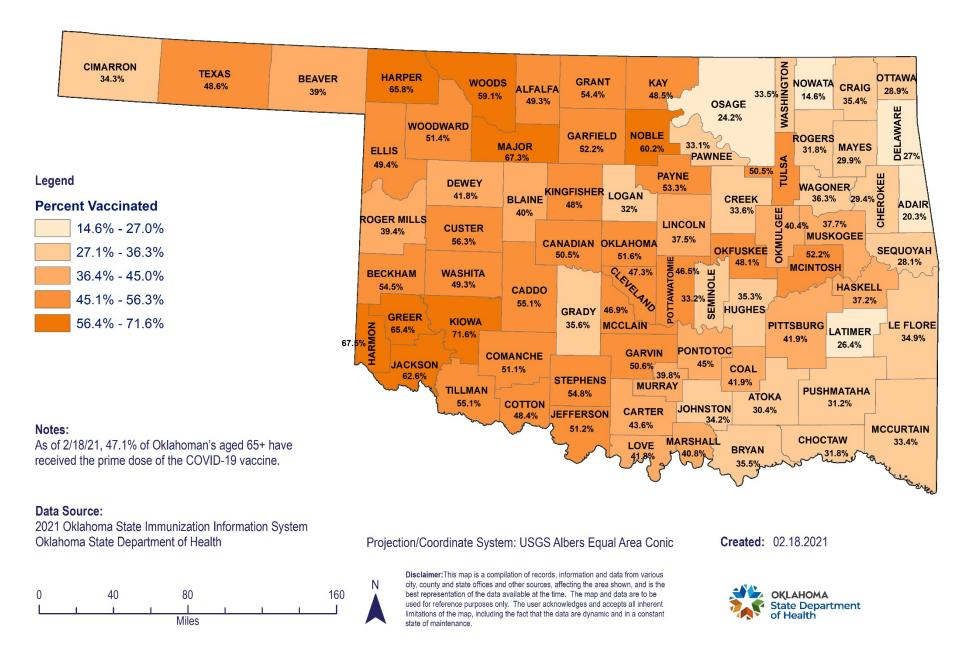
Demographic Summary	Total Population ≥16 years of age	People who received Prime Dose	People who have Completed the Series
Oklahoma	3,110,214	477,397 (15.3%)	204,069 (6.6%)
Gender			•
Male	1,528,522 (49.1%)	196,543 (12.9%)	81,963 (5.4%)
Female	1,582,692 (50.9%)	279,950 (17.7%)	121,849 (7.7%)
Unknown	-	904	257
Age Group			
16-17	105,481 (3.4%)	321 (0.3%)	67 (0.1%)
18-35	976,999 (31.4%)	47,067 (4.8%)	28,255 (2.9%)
36-49	675,766 (21.7%)	55,209 (8.2%)	33,050 (4.9%)
50-64	716,836 (23%)	75,815 (10.6%)	36,197 (5.0%)
65+	635,132 (20.4%)	298,979 (47.1%)	106,500 (16.8%)
Race			
White	2,366,465 (76.1%)	309,366 (13.1%)	145,653 (6.2%)
Black	236,099 (7.6%)	14,106 (6.0%)	5,974 (2.5%)
Asian/PI	82,291 (2.6%)	9,129 (11.1%)	5,175 (6.3%)
American Indian	281,001 (8.7%)	18,671 (6.9%	9,681 (3.6%)
Other	154,358 (5%)	10,193 (6.6%)	3,675 (2.4%)
Unknown	-	115,932	33,911
Ethnicity			
Hispanic	286,504 (9.2%)	12,518 (4.4%)	6,123 (2.1%)
Not Hispanic	2,823,710 (90.8%)	301,555 (10.7%)	146,451 (5.2%)
Unknown	-	163,324	51,495

Data Source: 1.Single-race Population Estimates, United States, 2010-2019. July 1st resident population by state, age, sex, single-race, and Hispanic origin, on CDC WONDER Online Database. Vintage 2019 estimates released by U.S. Census Bureau on June 25, 2020 COVID-19 2. Vaccination Reporting Specification (CVRS) Dataset - Oklahoma State Immunization Information System (OSIIS); Data reflect information entered as of 11:59PM 2/17/2021

OKLAHOMA COVID-19 PRIME DOSE COUNTY LEVEL VACCINE ADMINISTRATION FOR AGES 16+



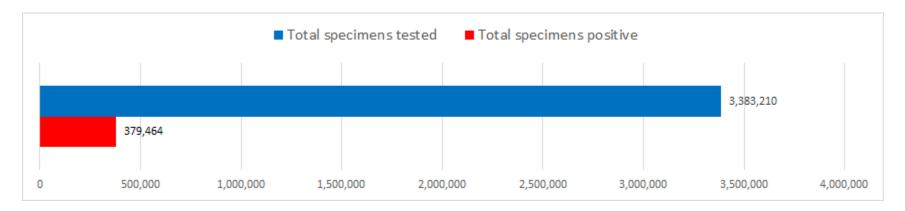
OKLAHOMA COVID-19 PRIME DOSE COUNTY LEVEL VACCINE ADMINISTRATION FOR AGES 65+



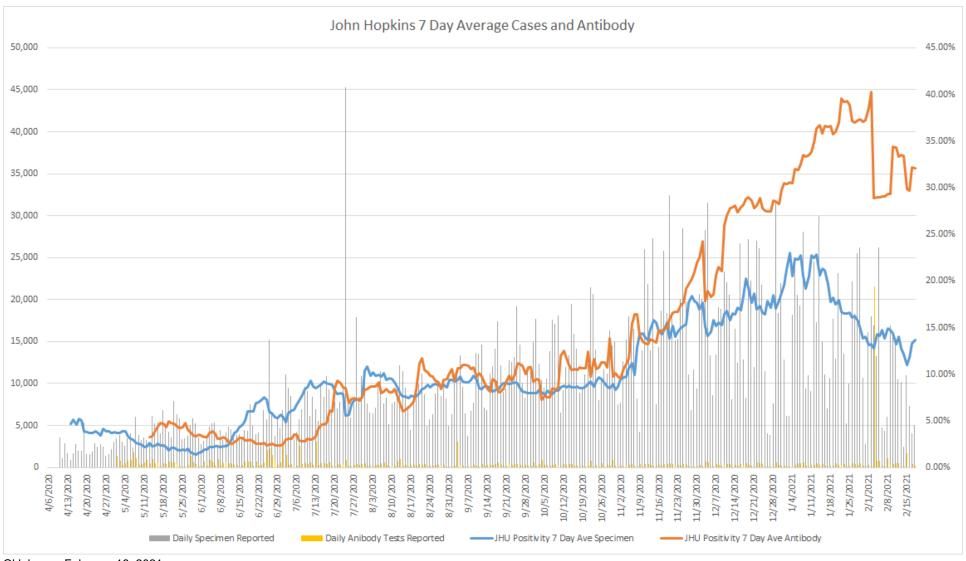
DISEASE TESTING

	Feb 12 – Feb 18	Total Number
Specimens tested, count	50,580	3,383,210
Specimens positive, count	3,163	379,464
Percent positive	6.3%	11.2%
Johns Hopkins positivity %	13.7%	12.2%
Antibody tested, count	2,978	145,659
Antibody positive, count	957	20,802
Antibody percent positive	32.1%	14.3%

Source: This data is obtained outside of individual case data reported to the OSDH Acute Disease Service and comes from a daily survey of state and private laboratories and facilities that are performing Covid-19 testing. Note: Specimen counts may not reflect unique individuals.



JOHNS HOPKINS 7 DAY AVERAGE POSITIVITY RATE FOR SPECIMEN AND ANTIBODY CASES



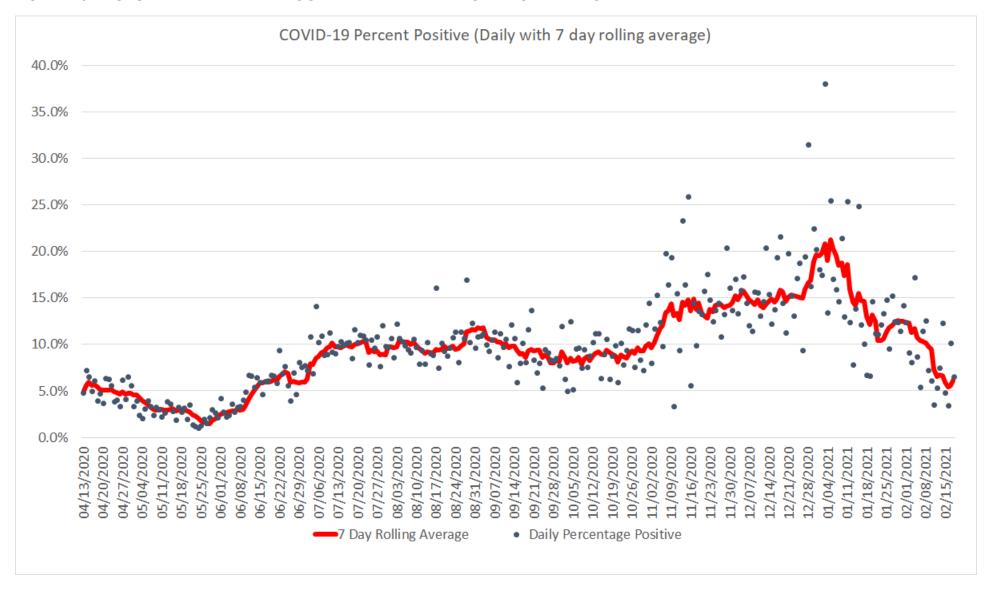
Oklahoma, February 18, 2021

Source: This data is obtained outside of individual case data reported to the OSDH Acute Disease Service and comes from a daily survey of state and private laboratories and facilities that are performing Covid-19 testing.

Note: On July 24, 2020 fourteen labs began reporting to OSDH that had been testing since May 18, 2020.

Note: On February 3, 2021 a laboratory conducting a large amount of anti-body testing began reporting to OSDH.

COVID-19 TESTS DAILY PERCENT POSITIVE WITH 7 DAY ROLLING AVERAGE



Oklahoma, February 18, 2021

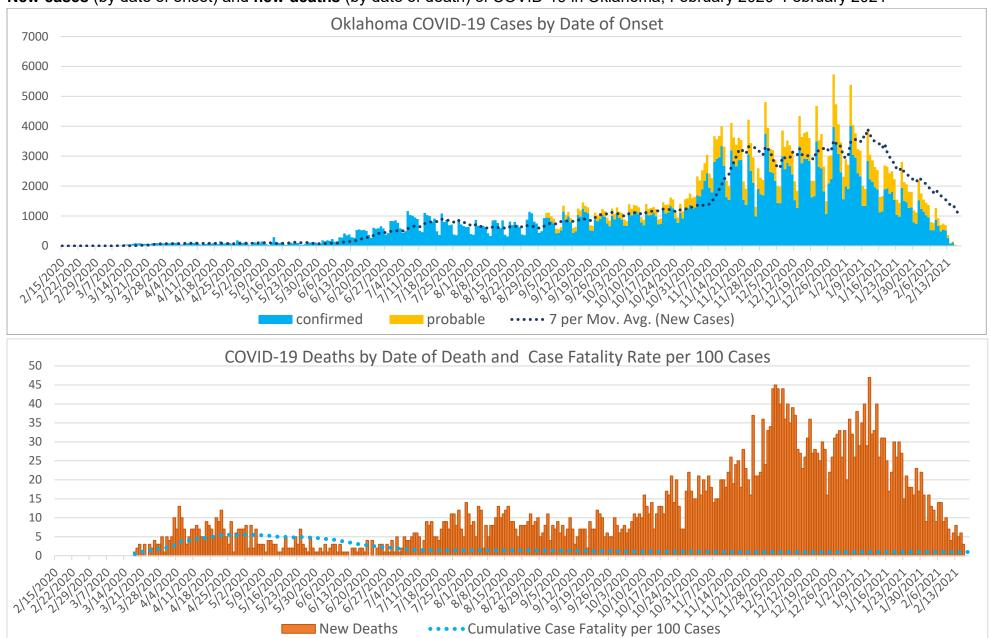
Source: This data is obtained outside of individual case data reported to the OSDH Acute Disease Service and comes from a daily survey of state and private laboratories and facilities that are performing Covid-19 testing.

EPIDEMIOLOGICAL ESTIMATES

	Estimate	Notes / Interpretation
Cases		
Cumulative incidence*	10,562.2 (per 100,000 persons)	From March 7, 2020 to February 18, 2021 there were about 10,562 (per 100,000) new cases of COVID-19 in Oklahoma.
Absolute change in cumulative incidence from previous week	-133.4 (per 100,000 persons)	Compared to February 5 – February 11 there were 133 (per 100,000) less cases of COVID-19 reported in Oklahoma during the past week (Feb 12– Feb 18).
Disease Severity		
Case-fatality risk (crude)	1.0%	The estimate is not adjusted for the lag time from reporting to death (i.e., delay between the time someone dies and the time their death is reported). The fatality estimate could be lower due to cases that were undiagnosed or had milder symptoms.
Cumulative Hospitalization rate (overall)	595.1 (per 100,000 persons)	About 595 people per 100,000 have ever been hospitalized for COVID-19 during this outbreak.

CASES AND DEATHS

New cases (by date of onset) and new deaths (by date of death) of COVID-19 in Oklahoma, February 2020–February 2021



Please note the different axes for new cases (top—from 0 to 7,000 for new cases) and new deaths (bottom—from 0 to 50 for new deaths). Additionally, a 7-day lag has been applied to the trend line based on information collected to-date for 7/19 and 7/25 where within 7 days of onset date approximately 80% of the cases had been reported.

DEMOGRAPHIC INFORMATION AS OF FEBRUARY 18, 2021

		Cases Deaths count (%) ^{1,3}		Cumulative Incidence Rate ²	Cumulative Mortality Rate ²	
Oklahoma	· · · · · · · · · · · · · · · · · · ·		10,562.2	104.3		
Gender	410,4	70		112	10,362.2	104.3
Male	400 440	(47.4)	0040	(57.4)	40.044.0	400.0
Female	196,110	(47.1)	2348	(57.1)	10,041.2	120.2
	220,366	(52.9)	1764	(42.9)	11,073.5	88.6
Unknown	0	(0.0)	0	(0.0)		
Age group		(4.6)		(0.0)		
Under 1- 4	7,904	(1.9)	0	(0.0)	3,035.0	0.0
5-14	29,256	(7.0)	1	(0.0)	5,438.9	0.2
15-24	72,969	(17.5)	4	(0.1)	13,567.3	0.7
25-34	68,529	(16.5)	26	(0.6)	12,615.4	4.8
35-44	66,333	(15.9)	67	(1.6)	13,526.6	13.7
45-54	59,059	(14.2)	209	(5.1)	12,830.3	45.4
55-64	52,477	(12.6)	550	(13.4)	10,634.8	111.5
65-74	34,243	(8.2)	1042	(25.3)	9,547.9	290.5
75-84	17,846	(4.3)	1170	(28.5)	9,507.2	623.3
85+	7,858	(1.9)	1043	(25.4)	10,735.6	1424.9
Unknown	2	(0.0)				
Race						
American Indian or Alaska Native	40,853	(9.8)	360	(8.8)	13,299.2	117.2
Asian or Pacific Islander	7,578	(1.8)	54	(1.3)	8,557.6	61.0
Black or African American	22,426	(5.4)	249	(6.1)	7,795.5	86.6
Multiracial/Other	13,946	(3.3)	107	(2.6)	3,370.6	25.9
White	237,571	(57.0)	2964	(72.1)	8,347.8	104.1
Unknown	94,102	(22.6)	378	(9.2)	·	
Ethnicity	·	, ,		, ,		
Hispanic or Latino	41,985	(10.1)	210	(5.1)	9,784.9	48.9
Not Hispanic or Latino	260,431	(62.5)	3326	(80.9)	7,411.2	94.6
Unknown/Other	114,060	(27.4)	576	(14.0)	•	

^{1.} Percentages may not add up to 100 due to rounding.

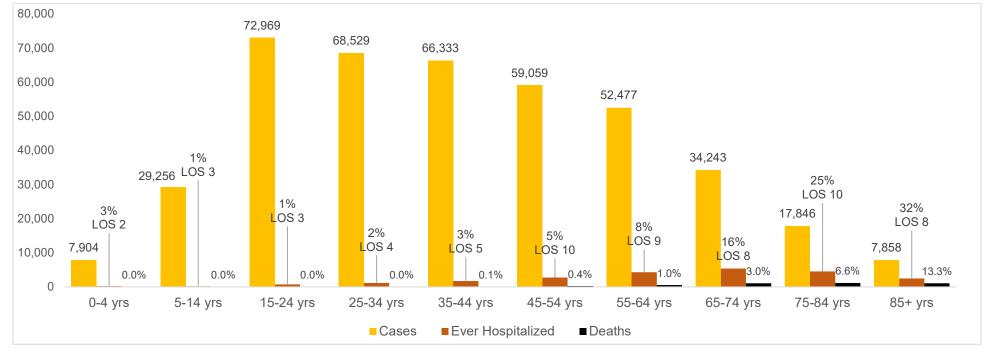
^{2.} Rate per 100,000 population

^{3.} One death was previously misidentified as occurring in the under 1-4 age group within the December 24th Weekly Epi Report, this has been corrected.

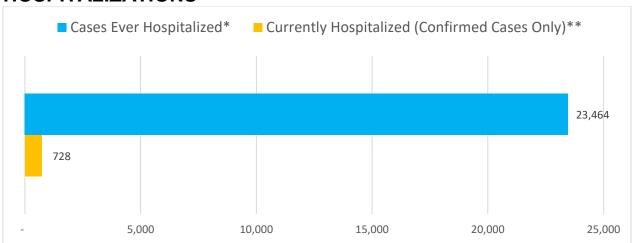
AGE DISTRIBUTION OF NEW CASES/DEATHS FROM FEBRUARY 12 – FEBRUARY 18

Age group	New Cases	Percentage	New Deaths	Percentage
Under 1- 4	79	1.1%	0	0.0%
5-14	560	7.9%	0	0.0%
15-24	1,233	17.4%	0	0.0%
25-34	1,242	17.5%	0	0.0%
35-44	1,148	16.2%	2	1.2%
45-54	1,067	15.1%	10	6.1%
55-64	878	12.4%	32	19.5%
65-74	514	7.3%	28	17.1%
75-84	264	3.7%	47	28.7%
85+	101	1.4%	45	27.4%

CUMULATIVE CASES, PERCENT HOSPITALIZED, AVERAGE LENGTH OF STAY (DEC CASES) AND DEATHS BY AGE GROUP



HOSPITALIZATIONS



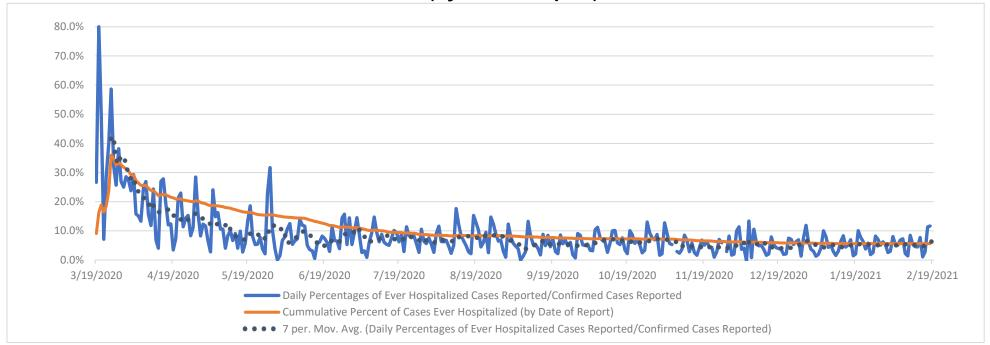
23,464 Ever Hospitalized Cases (includes discharged, deceased, currently hospitalized and recovered).

Average age of cases hospitalized: 62.7

Average age of cases not hospitalized: 39.3

^{**}Source OSDH Beds Survey. Note, facility response rate of 92% on 02/18/2021. This total reflects all cases as reported by Acute, Focus, Rehabilitation and Tribal facilities that responded to the survey on this date.





Source: OSDH Acute Disease Registry

^{*}Ever hospitalized includes discharged, deceased, currently hospitalized and recovered as of 02/18/2021.

.....

AT-RISK SETTINGS HEALTHCARE & NON-HEALTHCARE

Status	Non-Healthcare Worker count (%)	Healthcare Worker count (%)
Active	17,080 (4.3)	316 (2.1)
Deceased	4,074 (1.0)	38 (0.3)
Recovered	380,206 (94.7)	14,762 (97.7)
Total	401,360	15,116

CORRECTIONAL FACILITIES¹

	Cases (%)	Deaths (%)
Inmates	4,495 (76.3)	35 (92.1)
Staff	1,396 (23.7)	3 (7.9)
Total	5,891	38

¹Correctional facilities include prisons, jails, and juvenile detention center

LONG TERM CARE (LTC) FACILITIES²

	Cases (%)	Deaths (%)
Residents	7,613 (62.0)	1,061 (99.1)
Staff	4,666 (38.0)	10 (0.9)
Total	12,279	1,071

²Long term care facility or nursing home.

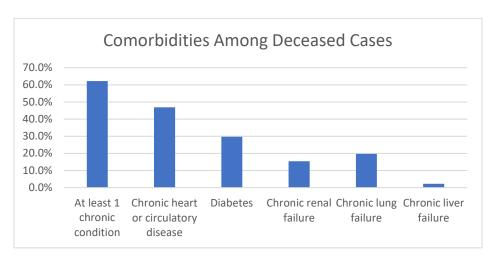
Detailed counts of LTC Cases by County and Facility can be found at the end of this report.

.....

COMORBIDITIES AMONG DECEASED CASES

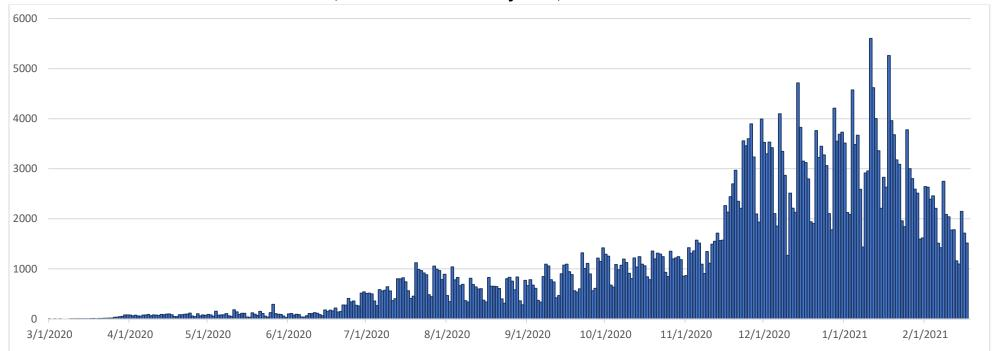
Comorbidities	Number (%)
At least 1 chronic condition ³	2,559 (62.2)
Chronic heart or circulatory disease	1,928 (46.9)
Diabetes	1,223 (29.7)
Chronic renal failure	633 (15.4)
Chronic lung failure	811 (19.7)
Chronic liver failure	94 (2.3)

³Chronic conditions include; chronic heart or circulatory disease, diabetes, chronic lung failure, chronic liver failure and renal failure.



RECOVERED CASES

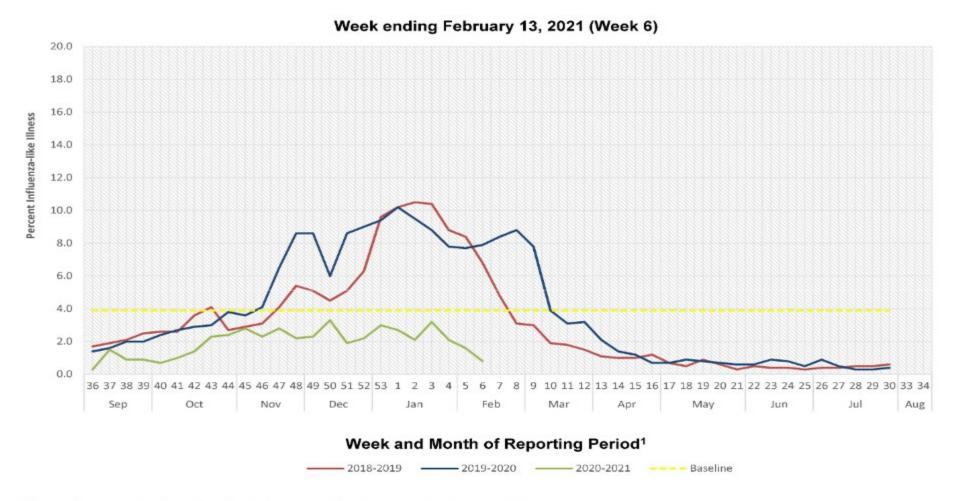
Distribution of recovered cases of COVID-19, March 2020 - February 2021, Oklahoma



Note: A recovered case is an individual currently not hospitalized or deceased AND 14 days after the onset of symptoms

SYMPTOMS CRITERIA

WEEKLY PERCENT OF INFLUENZA-LIKE ILLNESS BASED ON TOTAL PATIENT VISITS TO SENTINEL CLINICIANS, OKLAHOMA VIRAL RESPIRATORY ILLNESS SURVEILLANCE SYSTEM, 2018-2021



¹These units correspond to the number of weeks in a year and allow for a comparison between multiple seasons.

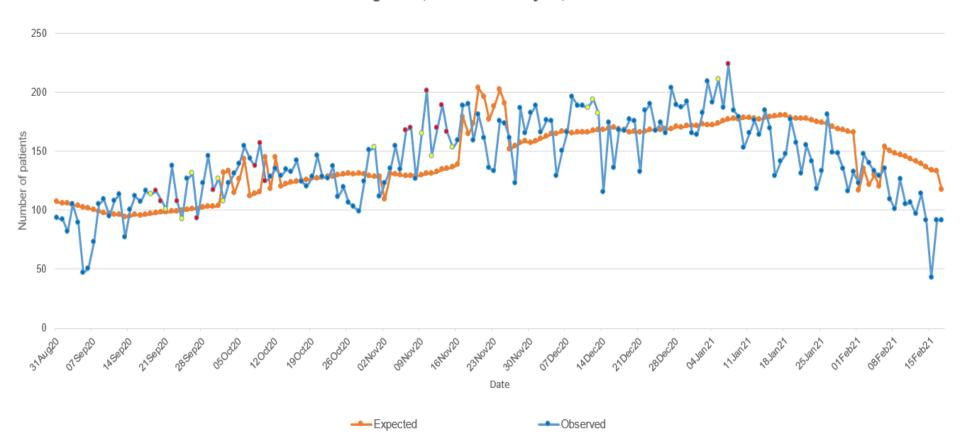
Interpretation: Data on Influenza-Like Illness (ILI) decreased to 0.8% of outpatient visits exhibiting fever with cough or sore throat. This week's value of 0.8% is below Oklahoma's baseline ILI of 3.9%.

Note: Data current up to week ending February 13, 2021 (Week 6).

Source: https://oklahoma.gov/content/dam/ok/en/health/health2/aem-documents/prevention-and-preparedness/acute-disease-service/disease-information/flu-view

COVID-19 RELATED EMERGENCY DEPARTMENT VISITS

Oklahoma State Syndromic Surveillance of COVID-19 related ED Visits August 30, 2020 – February 17, 2021

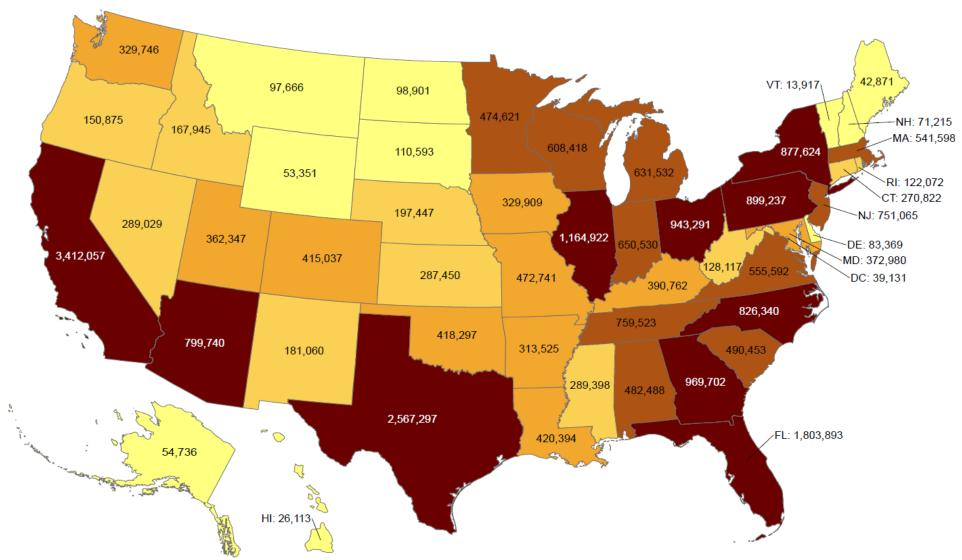


Interpretation: Data from syndromic surveillance shows that the number of COVID-19 related emergency department visits has been within the expected range for the past 2 weeks as indicated by the blue dots on the observed line.

OKLAHOMA IN COMPARISON

Total number of reported COVID-19 cases

Oklahoma ranks 23 (out of all States and DC) in the total number of reported COVID-19 cases in the US.

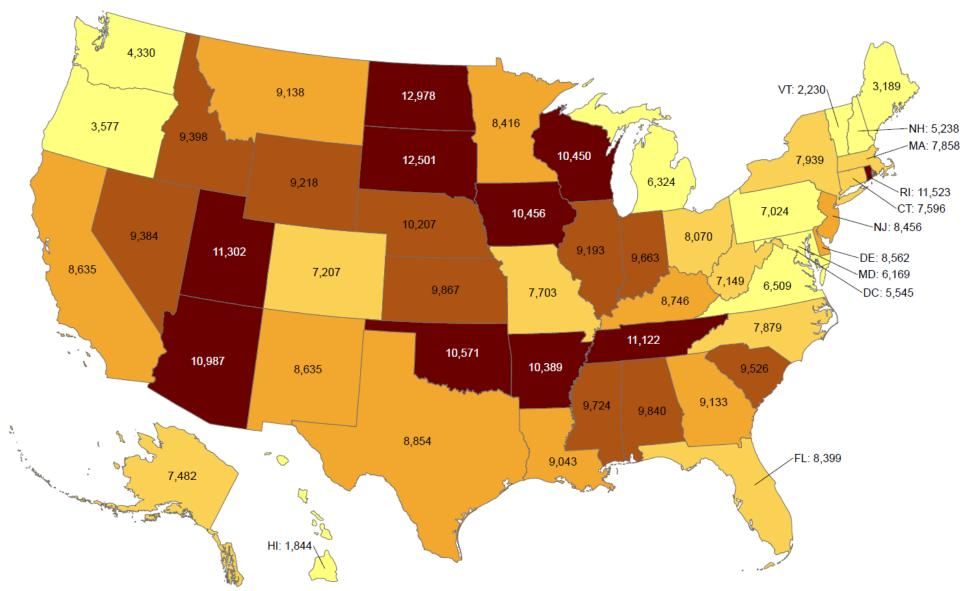


Data from CDC. Available at https://www.cdc.gov/covid-data-tracker/index.html
Data as of February 17, 2021

NOTE: CDC numbers include both Confirmed and Probable cases.

Cumulative incidence of reported COVID-19 cases

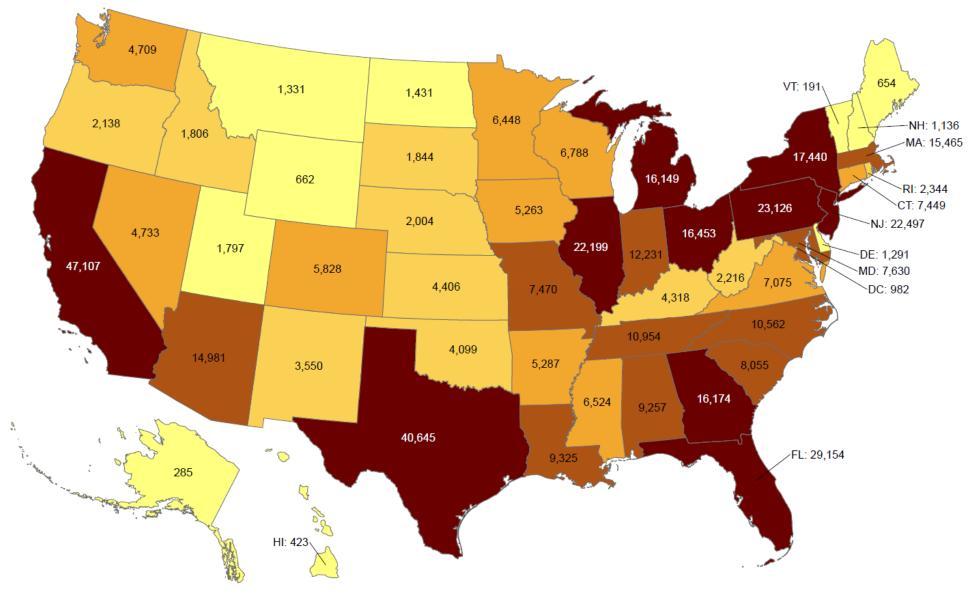
Oklahoma ranks 7 (out of all States and DC) in the cumulative incidence (per 100,000 persons) of reported COVID-19 cases in the US.



Data from CDC. Available at https://www.cdc.gov/covid-data-tracker/index.html
Data as of February 17, 2021

Total number of reported COVID-19 deaths

Oklahoma ranks 33 (out of all States and DC) in the total number of reported COVID-19 deaths in the US.

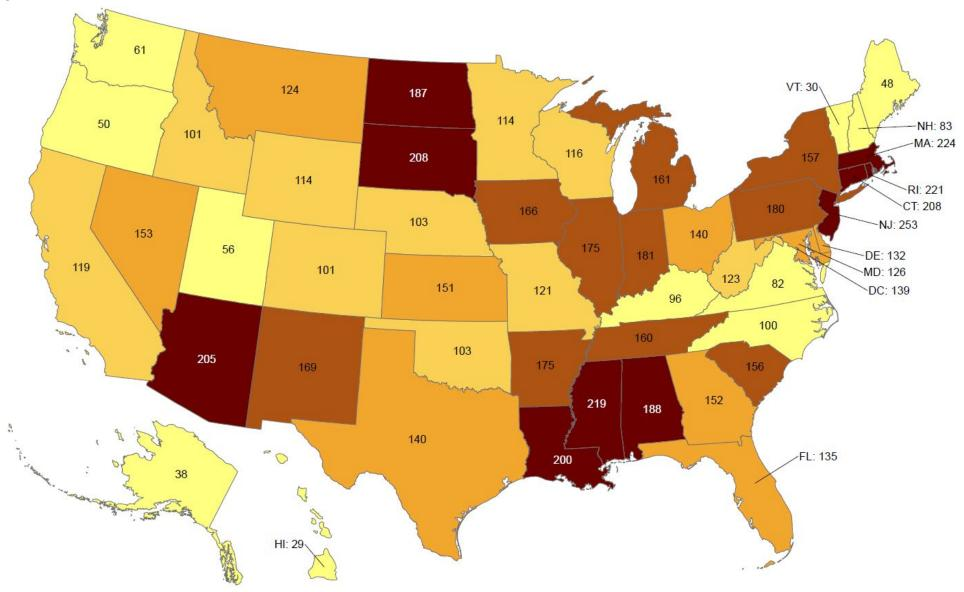


Data from CDC. Available at https://www.cdc.gov/covid-data-tracker/index.html Data as of February 17, 2021

NOTE: CDC numbers include both Confirmed and Probable cases.

Cumulative death rate of reported COVID-19 cases

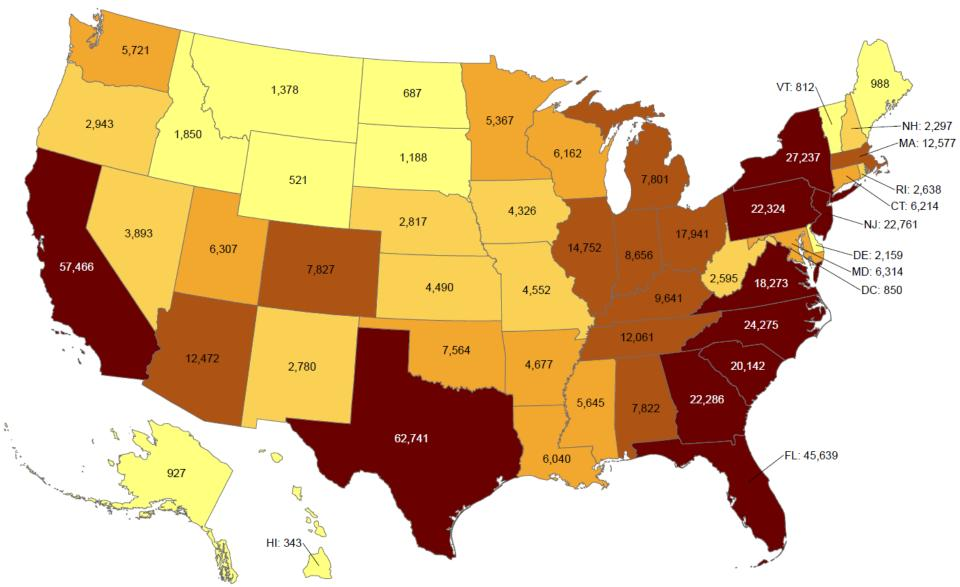
Oklahoma ranks **37** (out of all States and DC) in the cumulative death rate (per 100,000 persons) of reported COVID-19 cases in the US.



Data from CDC. Available at https://www.cdc.gov/covid-data-tracker/index.html
Data as of February 17, 2021

Total number of reported COVID-19 cases in last 7 days

Oklahoma ranks **21** (out of all States and DC) in the total number of reported COVID-19 cases in the last 7 days.

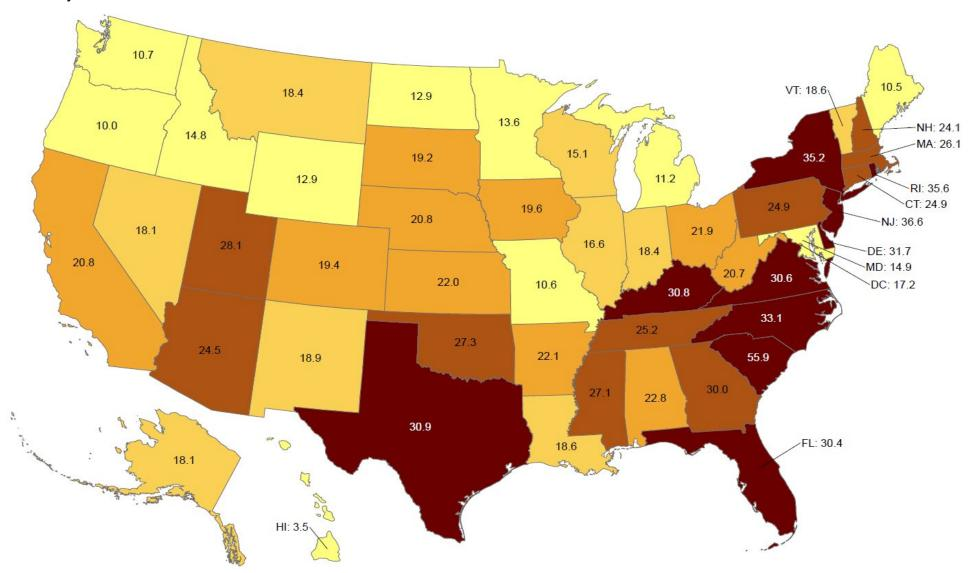


Data from CDC. Available at https://www.cdc.gov/covid-data-tracker/index.html Data as of February 17, 2021

NOTE: CDC numbers include both Confirmed and Probable cases. Total new cases reported February 11, 2021 – February 17, 2021.

Cumulative incidence of reported COVID-19 cases in last 7 days

Oklahoma ranks 13 (out of all States and DC) in the cumulative incidence (per 100,000 persons) of reported COVID-19 cases in the last 7 days.

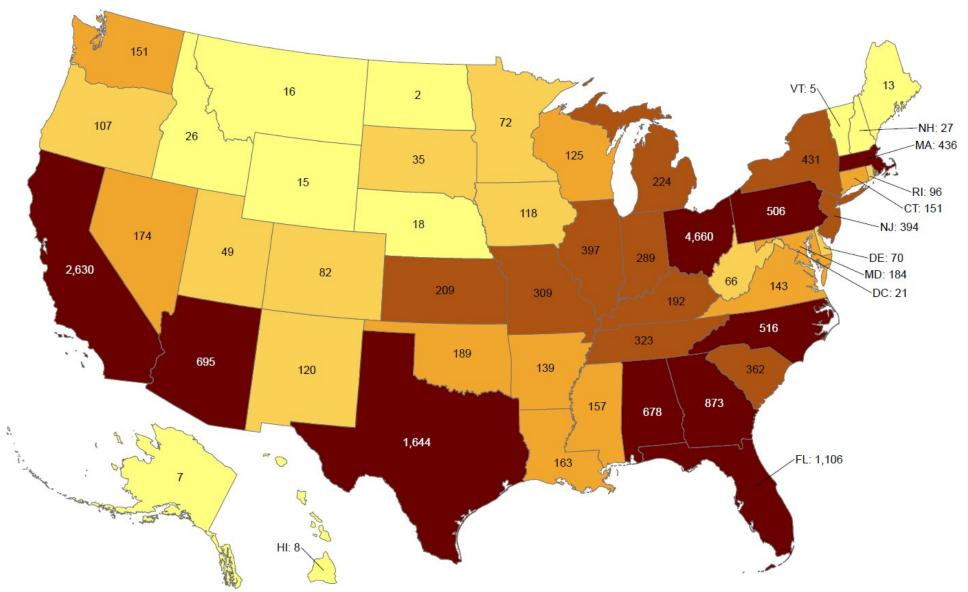


Data from CDC. Available at https://www.cdc.gov/covid-data-tracker/index.html
Data as of February 17, 2021

NOTE: Totals per 100,000 people in the last 7 days are calculated as the 7-day moving average of new cases or deaths (February 17, 2021 + 6 preceding days divided by 7) per 100,000 people using the U.S. Census Bureau, 2019.

Total number of reported COVID-19 deaths in last 7 days

Oklahoma ranks 21 (out of all States and DC) in the total number of reported COVID-19 deaths in the last 7 days.

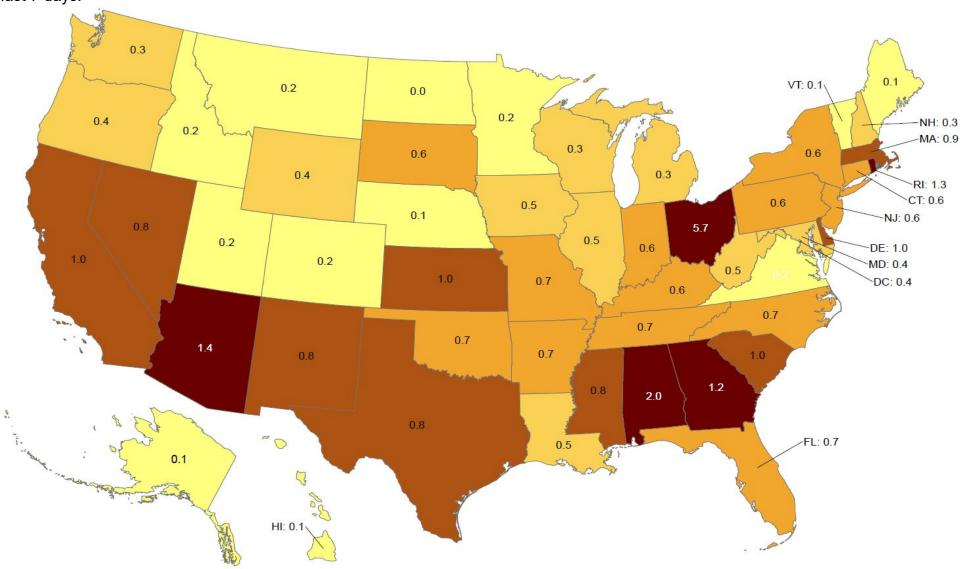


Data from CDC. Available at https://www.cdc.gov/covid-data-tracker/index.html Data as of February 17, 2021

NOTE: CDC numbers include both Confirmed and Probable cases. Total new deaths reported February 11, 2021 – February 17, 2021.

Cumulative death rate of reported COVID-19 cases in last 7 days

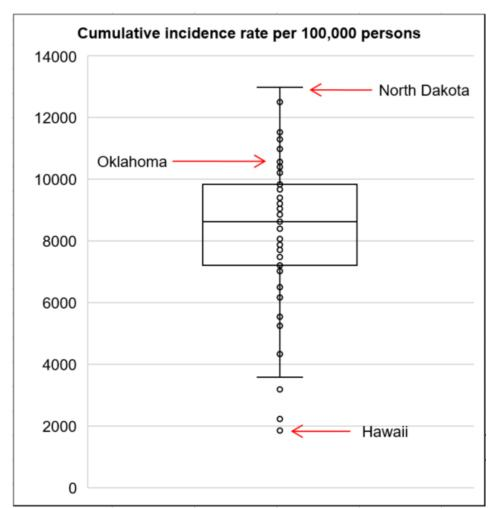
Oklahoma ranks 19 (out of all States and DC) in the cumulative death rate (per 100,000 persons) of reported COVID-19 cases in the last 7 days.

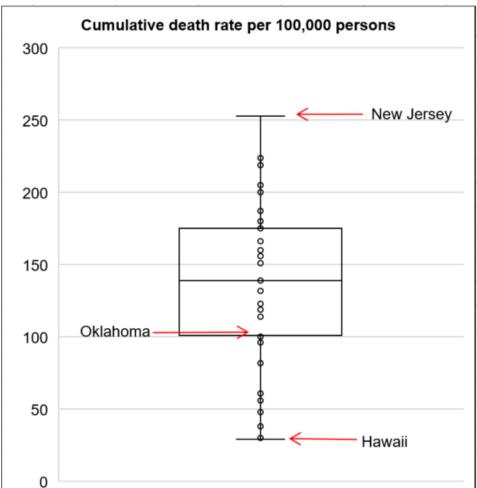


Data from CDC. Available at https://www.cdc.gov/covid-data-tracker/index.html
Data as of February 17, 2021

NOTE: Totals per 100,000 people in the last 7 days are calculated as the 7-day moving average of new cases or deaths (February 17, 2021 + 6 preceding days divided by 7) per 100,000 people using the U.S. Census Bureau, 2019.

Cumulative incidence and cumulative death rate of reported COVID-19 cases





Interpretation: Oklahoma has cumulative incidence that is above the 75th percentile of the US and cumulative death rate below the median of the US.

......

OKLAHOMA EXCESS DEATH ANALYSIS

- + indicates observed count above threshold
- Predicted number of deaths from all causes
- upper bound threshold for excess deaths

Weekly number of deaths (from all causes)



Figure notes: Contains data up to the week-ending date of January 30, 2021. Data in recent weeks are incomplete. Only 60% of the death records are submitted to NCHS within 1-days of the date of death, and completeness varies by jurisdiction.

Source: CDC, National Center for Health Statistics, https://www.cdc.gov/nchs/nvss/vsrr/covid19/excess_deaths.htm#dashboard, Feb 18, 2021 4:30PM

.....

COVID-19 LTC OR NURSING HOME ASSOCIATED CASES BY COUNTY

Status as of 7:00 AM February 18, 2021

Data are preliminary and are subject to change as cases are processed.

County of Residence	Cases	Recovered**	Deaths
Adair	37	30	4
Alfalfa	9	9	0
Atoka	88	80	4
Beaver	20	16	3
Beckham	144	126	9
Blaine	51	47	0
Bryan	165	132	13
Caddo	165	139	19
Canadian	218	199	10
Carter	165	141	17
Cherokee	155	134	15
Choctaw	106	100	4
Cleveland	686	578	80
Coal	72	60	8
Comanche	226	176	20
Cotton	51	40	9
Craig	42	37	2
Creek	235	211	16
Custer	216	169	35

County of Residence	Cases	Recovered**	Deaths
Delaware	232	189	33
Dewey	17	16	1
Ellis	7	7	0
Garfield	200	181	9
Garvin	83	76	6
Grady	206	177	23
Grant	14	13	1
Greer	54	44	7
Harmon	55	54	1
Harper	2	2	0
Haskell	58	52	3
Hughes	29	27	0
Jackson	112	83	17
Jefferson	28	25	2
Johnston	32	31	1
Kay	201	177	18
Kingfisher	113	102	6
Kiowa	46	38	5
Latimer	44	37	4
Le Flore	251	233	13
Lincoln	139	113	23
Logan	118	98	9
Love	30	27	1

County of Residence	Cases	Recovered**	Deaths
Major	76	69	4
Marshall	25	25	0
Mayes	117	109	2
McClain	154	142	10
McCurtain	97	72	16
McIntosh	117	94	7
Murray	52	52	0
Muskogee	398	317	23
Noble	154	151	1
Nowata	78	74	0
Okfuskee	19	17	0
Oklahoma	1,779	1,529	169
Okmulgee	83	82	0
Osage	94	83	8
Ottawa	246	229	10
Pawnee	106	88	14
Payne	148	134	7
Pittsburg	319	291	21
Pontotoc	69	59	4
Pottawatomie	211	190	14
Pushmataha	44	40	4
Roger Mills	2	2	0
Rogers	435	331	48

County of Residence	Cases	Recovered**	Deaths
Seminole	155	140	4
Sequoyah	102	89	5
Stephens	244	231	6
Texas	70	62	7
Tillman	30	27	2
Tulsa	1,291	1,052	173
Wagoner	169	151	13
Washington	338	283	41
Washita	40	35	1
Woods	38	35	3
Woodward	57	52	3
Total	12,279	10,563	1,071

^{**}Recovered: Currently not hospitalized or deceased and 14 days after onset/report.

COVID-19 LTC OR NURSING HOME ASSOCIATED CASES BY FACILITY

Status as of 7:00 AM February 18, 2021

Data are preliminary and are subject to change as cases are processed.

Facility	Cases	Recovered**	Deaths
Aberdeen Heights Assisted Living Community	11	9	1
Aberdeen Memory Care of Tulsa	6	2	3
Accel at Crystal Park	51	42	7
Ada Care Center	7	6	0
Adams PARC Post Acute Recovery Center	105	87	15
Albert Hall	7	7	0
Alcis Place	1	1	0
Ambassador Manor Nursing Center	26	17	5
Anadarko Nursing & Rehab	43	38	1
Angelwood Assisted Living and Memory Care	1	1	0
Antlers Manor	1	1	0
Arbor House Assisted Living Center - Norman	21	16	4
Arbor House Assisted Living Center of Mustang	37	29	5
Arbor House Assisted Living of Midwest City	1	1	0
Arbor House Reminisce	36	28	8
Arbor Village	10	10	0
Artesian Home	14	14	0
Ash Street Place	5	4	0
Ashbrook Village	5	5	0
Aspen Health and Rehab	13	12	0

Facility	Cases	Recovered**	Deaths
Atoka Manor	80	72	4
Autumn Leaves of Edmond	34	30	4
Autumn Leaves of Southwest Oklahoma City	3	2	1
Autumn Leaves of Tulsa	5	4	1
Avondale Cottage of Pryor	1	1	0
Avonlea Cottage of Seminole	19	18	0
Avonlea Cottage of Shawnee, LLC	10	9	0
Ayers Nursing Home	19	12	3
Ballard Nursing Center	25	21	3
Baptist Village of Hugo	61	58	1
Baptist Village of Oklahoma City	64	57	4
Baptist Village of Owasso	55	47	5
Baptist Village of Owasso AL	26	25	0
Barnsdall Nursing Home	13	10	1
Bartlesville Assisted Living	23	20	0
Bartlesville Health and Rehabilitation Community	106	83	21
Beacon Ridge	13	13	0
Beadles Nursing Home	31	28	3
Beare Manor	31	26	4
Beaver County Nursing Home	20	16	3
Beehive Homes of Broken Arrow	1	1	0
Belfair of McAlester	10	9	0
Belfair of Shawnee	2	2	0

Facility	Cases	Recovered**	Deaths
Bell Avenue Nursing Center	22	18	2
Bellarose Senior Living	7	6	1
Bellevue Health and Rehabilitation	105	86	14
Betty Ann Nursing Center	21	20	0
Beverly Place	1	1	0
Billings Fairchild Center, Inc	130	128	0
Binger Nursing and Rehabilitation	62	50	11
Blue Ridge Place	1	1	0
Blue River Healthcare, Inc	26	25	1
Boyce Manor Nursing Home	13	13	0
Bradford Village Healthcare Center: Nursing Home	19	13	2
Brentwood Extended Care & Rehab	21	19	0
Broadway Living Center	5	4	1
Broadway Manor Nursing Home	45	32	6
Broken Arrow Assisted Living	7	5	2
Broken Arrow Nursing Home, Inc.	35	31	4
Broken Bow Nursing Home	56	41	11
Brookdale Ada	3	3	0
Brookdale Bartlesville North	22	19	3
Brookdale Bartlesville South	15	13	1
Brookdale Broken Arrow	12	9	2
Brookdale Cedar Ridge	10	10	0
Brookdale Chickasha	20	15	5

Facility	Cases	Recovered**	Deaths
Brookdale Claremore	6	4	1
Brookdale Durant	27	22	1
Brookdale Edmond Danforth	20	18	1
Brookdale Edmond Santa Fe	5	5	0
Brookdale Enid	2	1	0
Brookdale Muskogee	23	12	6
Brookdale Norman	1	1	0
Brookdale Owasso	2	2	0
Brookdale Shawnee	1	0	1
Brookdale Stillwater	5	4	1
Brookdale Tulsa 71st and Sheridan	66	53	12
Brookdale Tulsa Midtown	12	7	1
Brookdale Tulsa South	5	4	1
Brookdale Village	3	3	0
Brookdale Weatherford	14	11	2
Brookridge Retirement Community	8	6	0
Brookside Nursing Center	7	7	0
Brookwood Skilled Nursing and Therapy	6	4	1
Burford Manor	13	13	0
Calera Manor, LLC	1	0	0
Callaway Nursing Home	12	12	0
Canoe Brook Ardmore	1	1	0
Capitol Hill Skilled Nursing and Therapy	47	40	7

Facility	Cases	Recovered**	Deaths
Carnegie Nursing Home, Inc.	39	30	6
Cedar Creek Nursing Center	78	73	3
Cedar Crest Manor	15	12	0
Cedarcrest Care Center	50	40	7
Center of Family Love	7	7	0
Chandler Therapy & Living Center, LLC	58	48	9
Checotah Nursing Center	8	6	0
Cherokee County Nursing Center	65	62	3
Chickasha Nursing Center, Inc	12	9	3
Chisholm Trail Assisted Living	20	19	0
Choctaw Nation Nursing Home	37	33	4
Cimarron Nursing Center	17	13	2
Cimarron Pointe Care Center	27	23	2
Claremore Skilled Nursing and Therapy	13	10	2
Cleveland Manor Nursing & Rehab	59	52	7
Clinton Therapy & Living Center	5	5	0
Colonial Manor II	58	57	1
Colonial Manor Nursing Home	23	17	4
Colonial Park Manor, LLC	5	4	0
Colonial Terrace Care Center	26	25	0
Community Health Care of Gore	11	10	0
Community Health Center	11	10	1
Copp's Residential Care, Inc	3	3	0

Facility	Cases	Recovered**	Deaths
Cordell Christian	11	10	0
Corn Heritage Village and Rehab	27	26	1
Corn Heritage Village and Rehab of Weatherford	46	37	7
Cottonwood Creek Skilled Nursing & Therapy	32	27	3
Country Club Care	89	89	0
Country Club at Woodland Hills	8	6	0
Country Lane	3	2	0
Country Place	1	1	0
Countryside Estates	16	14	0
Countrywood Assisted Living and Memory Care	12	9	2
Covenant Living at Inverness	28	26	1
Covenant Living of Bixby	5	5	0
Coweta Manor Nursing Home	69	58	11
Creek Place	3	3	0
Creekside Village	13	13	0
Cross Timbers Nursing and Rehabilitation	47	42	3
Crossroads Residential Care	8	5	1
Crystal Place, LLC	1	1	0
Dogwood Creek Retirement Center	6	3	0
Dorset Place - Assisted Living	1	1	0
Dr W F & Mada Dunaway Manor	40	35	5
Drumright Nursing Home	46	44	1
Duncan Assisted Living	19	18	0

Facility	Cases	Recovered**	Deaths
Duncan Community Residence	1	1	0
Eastgate Village Retirement Center	100	88	3
Eastwood Manor	93	91	1
Eden Care - The Greens	1	1	0
Edith Kassanavoid Gordon Assisted Living Center	2	2	0
Edmond Healthcare Center	45	36	8
El Reno Post-Acute Rehabilitation Center	8	6	2
Elk City Nursing Center	59	50	6
Elk Crossing	33	26	4
Elkwood Assisted Living and Memory Care	25	22	1
Elmbrook Home	9	9	0
Elmwood Manor Nursing Home	11	11	0
Emerald Care Center Claremore	124	110	6
Emerald Care Center Midwest	27	22	3
Emerald Care Center Southwest LLC	52	49	2
Emerald Care Center Tulsa	17	16	0
Emerald Square Assisted Living Community	3	3	0
English Village Manor	47	33	9
Enid Senior Care	14	13	1
Epworth Villa Health Services	29	28	1
Eufaula Manor Nursing and Rehabilitation Center	77	67	5
Fairfax Manor	12	12	0
Fairmont Skilled Nursing and Therapy	78	74	4

Facility	Cases	Recovered**	Deaths
Fairview Fellowship Home for Senior Citizens, Inc	84	79	2
Family Care Center of Fairland	2	2	0
Family Care Center of Kingston	13	13	0
Featherstone Assisted Living Community of Ada	3	2	0
Featherstone Assisted Living Community of Moore	37	33	4
First Shamrock Care Center	4	4	0
Forest Hills Care and Rehabilitation Center	18	13	3
Forrest Manor Nursing Center	51	48	0
Fort Gibson Nursing Home	18	16	1
Fountain View Manor, Inc	8	8	0
FountainBrook Assisted Living and Memory Support	8	8	0
Four Seasons Rehabilitation & Care	36	29	1
Franciscan Villa	122	105	16
Garland Road Nursing and Rehab Center	9	9	0
Gatesway Foundation, Inc	3	3	0
Glade Avenue Assisted Living	4	4	0
Glade Avenue South	6	2	2
Glenhaven Retirement Village	64	60	4
Glenwood Healthcare	18	12	6
Go Ye Village Continuum of Care Retirement Community	7	4	3
Golden Age Nursing Home of Guthrie, LLC	84	67	9
Golden Oaks Village	36	28	5
Grace Living Center - Clinton	12	7	2

Facility	Cases	Recovered**	Deaths
Grace Living Center - Jenks	29	20	8
Grace Living Center - Norman	88	74	12
Grace Living Center - Stillwater	14	12	1
Grace Living Center - Tahlequah East Shawnee	2	1	1
Gracewood Health and Rehab	44	34	6
Gran Grans Place	1	1	0
Grand Lake Villa	33	20	7
Grandwood Assisted Living, LC	39	34	4
Green Country Care Center	27	23	4
Green Country Village Assisted Living Center	4	4	0
Green Tree at Sand Springs	15	14	1
Greenbrier Nursing Home	11	11	0
Greenbrier Village Residential Living, LLC	6	6	0
Gregston Nursing Home, Inc.	10	10	0
Grove Nursing Center	93	76	17
Harborchase of Oklahoma City	1	1	0
Harrah Nursing Center	46	40	4
Haskell County Nursing Center, Inc	55	49	3
Hays House	37	37	0
Heartsworth Center for Nursing and Rehabilitation	36	32	3
Heartsworth House Assisted Living	1	1	0
Heatheridge Residential Care Center	21	14	2
Heavener Nursing & Rehab	55	45	7

Facility	Cases	Recovered**	Deaths
Hennessey Nursing & Rehab	78	75	2
Henryetta Community Skilled Healthcare & Rehab	3	3	0
Hensley Nursing & Rehab	36	31	3
Heritage Assisted Living	4	4	0
Heritage Community	31	28	2
Heritage Hills Living & Rehabilitation Center	68	66	1
Heritage Manor	30	29	1
Heritage Park	6	3	3
Heritage Point of Oklahoma City	2	2	0
Heritage Point of Tulsa	1	1	0
Heritage Skilled Nursing & Therapy	2	2	0
Heritage Villa Nursing Center	20	13	4
Heritage Village Nursing Home	12	9	0
Heritage at Brandon Place Health and Rehabilitation	56	47	4
High Cedar Residential Care	1	1	0
Higher Call Nursing Center	37	33	4
Highland Park Health Care	8	8	0
Hill Nursing Home, Inc	16	14	1
Hillcrest Manor Nursing Center	6	2	4
Hillcrest Nursing Center	21	20	0
Hobart Nursing & Rehab	23	21	2
Holiday Heights Nursing Home	11	10	1
Home of Hope Elmwood House	1	1	0

Facility	Cases	Recovered**	Deaths
Home of Hope Scraper House	1	0	0
Homestead Residential Care	2	2	0
Homestead of Bethany, LLC	9	7	1
Homestead of Hugo	43	40	3
Homestead of Owasso	14	7	0
Ignite Medical Resort Norman, LLC	47	35	7
Ignite Medical Resort OKC	102	91	11
Iris Memory Care of Edmond	6	6	0
Jacquelyn House	2	2	0
Jan Frances Care Center	13	13	0
John H. Johnson Care Suites	7	7	0
Kenwood Manor	23	21	1
Kingwood Skilled Nursing and Therapy	26	22	1
Lake Country Nursing Center	30	28	1
Lake Drive Care and Rehabilitation Center	41	41	0
Lakeland Manor, Inc	13	11	1
Lakeview Nursing & Rehab	20	15	2
Landmark of Midwest City Rehabilitation and Nursing	43	36	5
Lane Nursing & Ventilator Care	2	2	0
Latimer Nursing Home	24	20	3
Legacy Village of Stillwater	16	16	0
Legend at 71st St	16	15	1
Legend at Council Road	7	7	0

Facility	Cases	Recovered**	Deaths
Legend at Mingo Road	4	4	0
Legend at Rivendell	59	52	5
Leisure Village Health Care Center	49	39	7
Lexington Nursing Home	14	13	1
Liberty Place	2	2	0
Lindsay Nursing & Rehab	28	25	2
Linwood Village Nursing & Retirement Apts	14	14	0
Lyndale at Edmond	2	2	0
Magnolia Creek Skilled Nursing and Therapy	38	26	8
Mangum Skilled Nursing and Therapy	55	46	6
Maple Lawn Nursing and Rehabilitation	20	17	1
Maplewood Care Center	25	22	1
Marlow Nursing & Rehab	16	15	1
McAlester Nursing & Rehab	49	46	2
McCall's Chapel School, Inc #11	2	2	0
McCall's Chapel School, Inc #13	1	1	0
McCall's Chapel School, Inc #4	1	1	0
McCall's Chapel School, Inc #7	1	1	0
McCall's Chapel School, Inc #8	1	1	0
McCall's Chapel School, Inc #9	1	1	0
McLoud Nursing Center	5	5	0
McMahon-Tomlinson Nursing Center	41	35	3
Meadow Brook Residential Care	28	27	0

Facility	Cases	Recovered**	Deaths
Meadowbrook Nursing Center	34	30	0
Meadowlake Estates	82	74	6
Meadowlakes Retirement Village	1	1	0
Medical Park West Rehabilitation	8	5	2
Medicallodges Dewey	4	4	0
Meeker Nursing Center	48	33	14
Memorial Heights Nursing Center	25	17	4
Memorial Nursing Center	25	23	1
Memory Care Center at Emerald	4	3	0
Meridian Nursing Home	16	16	0
Miami Nursing Center, LLC	86	80	3
Mid-Del Skilled Nursing and Therapy	25	22	0
Mitchell Manor	83	81	2
Monroe Manor	11	7	2
Montereau, Inc Assisted Living	9	7	1
Montereau, Inc LTC/SNF	7	7	0
Montevista Rehabilitation and Skilled Care	19	13	2
Mooreland Heritage Manor	21	20	0
Muscogee (Creek) Nation Skilled Nursing Facility	1	1	0
Muskogee Nursing Center	19	11	0
New Hope Retirement & Care Center	3	3	0
Noble Health Care Center	15	14	0
North County Assisted Living	6	4	1

Facility	Cases	Recovered**	Deaths
North County Center for Nursing and Rehabilitation	32	30	2
North Winds Living Center	1	1	0
Northhaven Place	10	8	1
Northwest Nursing Center	3	3	0
Nowata Nursing Center	4	3	0
Oak Hills Living Center	18	16	1
Oakridge Home	11	10	1
Oakridge Nursing Center	58	47	5
Okemah Care Center	1	1	0
Oklahoma Methodist Manor AL	4	4	0
Oklahoma Methodist Manor NH	33	29	2
Oklahoma Veterans Center, Ardmore Division	30	19	8
Oklahoma Veterans Center, Claremore Division	252	180	35
Oklahoma Veterans Center, Clinton Division	142	110	23
Oklahoma Veterans Center, Lawton-Ft. Sill Division	38	28	3
Oklahoma Veterans Center, Norman Division	85	55	24
Oklahoma Veterans Center, Sulfur Division	36	33	0
Oklahoma Veterans Center, Talihina Division	29	24	3
Okmulgee Terrace	1	1	0
Osage Nursing Home, LLC	30	27	0
Oxford Glen at Owasso	25	21	4
Parkhill North Nursing Home	17	15	2
Parkland Manor	1	1	0

Facility	Cases	Recovered**	Deaths
Parkview Pointe Senior Living	1	1	0
Pauls Valley Care Center	1	1	0
Perry Green Valley Nursing Center, LLC	29	28	1
Pleasant Valley Health Care Center	76	59	2
Pocola Health & Rehab	60	56	4
Ponca City Nursing and Rehabilitation	67	60	5
Prairie House Assisted Living & Memory Care	7	4	2
Prairie Pointe at Stroud	10	9	0
Primrose Retirement Community of Shawnee	13	12	0
Primrose Retirement Community of Stillwater	3	3	0
Providence House	4	4	0
Providence Place	1	1	0
Purcell Care Center, LLC	40	36	3
Quail Creek Senior Living	23	18	4
Quail Ridge Living Center, Inc (Colcord, OK)	34	33	1
Quail Ridge Senior Living	26	19	6
Quinton Manor Nursing Home	10	10	0
RT 66 Residential Care Home, LLC	7	4	0
Rainbow Health Care Community: Nursing Home	72	62	5
Rambling Oaks (Norman)	29	24	2
Rambling Oaks Courtyard Assisted Living & Memory Care	9	9	0
Ranch Terrace Nursing Home	21	19	2
Ranchwood Nursing Center	34	33	1

Facility	Cases	Recovered**	Deaths
Reliant Living Center	11	9	1
Reliant Living Center of Del City	3	2	0
River Oaks Skilled Nursing	41	38	2
Riverside Health Services LLC	17	17	0
Robert M Greer Center	1	1	0
Rolling Hills Care Center	26	21	3
Ruth Wilson Hurley Manor	74	62	8
Saint Simeons Episcopal Home	27	24	0
Sand Plum Assisted Living Community	12	11	1
Sand Springs Nursing and Rehabilitation	6	6	0
Seiling Nursing Center	7	5	2
Seminole Care and Rehabilitation Center	87	78	3
Seminole Pioneer Nursing Home	20	19	0
Seminole Place	2	2	0
Senior Star The Brook	3	3	0
Senior Suites Healthcare	11	9	2
Senior Village	11	7	2
Sequoyah East Nursing Center, LLC	14	14	0
Sequoyah Manor	55	48	5
Sequoyah Pointe Living Center	24	20	2
Shady Rest Care Center	27	27	0
Shanoan Springs Nursing and Rehabilitation	62	54	6
Share Medical Center	5	5	0

Facility	Cases	Recovered**	Deaths
Shattuck Nursing Center	5	5	0
Shawn Manor Nursing Home	2	2	0
Shawnee Care Center	35	30	5
Shawnee Colonial Estates Nursing Home	72	63	8
Sherwood Manor Nursing Home	15	11	3
Shiloh Manor	2	2	0
Sienna Extended Care & Rehab	38	37	1
Skiatook Nursing Home	43	37	6
Skyview Nursing Center	3	3	0
Sommerset Neighborhood	23	22	1
South Park East	46	39	2
South Pointe Rehabilitation and Care Center	181	154	15
Southbrook Healthcare, Inc.	35	32	1
Southern Hills Rehabilitation Center	84	70	12
Southern Oaks Care Center	55	42	8
Southern Plaza Assisted Living and Memory Care	30	29	0
Southern Pointe Living Center	42	33	6
Southridge Place	1	1	0
Spanish Cove Housing Authority	15	12	0
Spiro Nursing Home, Inc.	50	50	0
St. Ann's Skilled Nursing and Therapy	85	69	15
St. Katharine Drexel Retirement Center	9	9	0
Stilwell Nursing Home, LLC	31	26	4

Facility	Cases	Recovered**	Deaths
Stonecreek Assisted Living and Memory Care	6	5	1
Storey Oaks	48	45	1
Stroud Health Care Center South	8	8	0
Summers Healthcare, LLC	30	29	0
Sunset Estates of Purcell	81	77	4
Tamarack Retirement Center	18	14	2
Teal Creek Assisted Living & Memory Care	6	6	0
Tealridge Assisted Living	11	11	0
Temple Manor Nursing Home	44	36	7
Ten Oaks Place	11	6	4
The Arbors Assisted Living Center	8	7	0
The Brentwood Senior Living	20	13	1
The Chateau	10	6	2
The Commons	57	56	0
The Commons - AL	2	2	0
The Cottage Extended Care	26	17	6
The Courtyards at Claremore Assisted Living	7	5	1
The Courtyards at Magnolia Creek	9	9	0
The Fountains at Canterbury Health Center	31	27	1
The Gardens	16	14	2
The Gardens at Rivermont	3	3	0
The Golden Rule Home	55	49	1
The Grand at Bethany Skilled Nursing and Therapy	7	6	0

Facility	Cases	Recovered**	Deaths
The Health Center at Concordia	29	27	1
The Health Center at Concordia ALC	8	8	0
The Heaven House Elmwood	1	1	0
The Highlands at Owasso	31	23	5
The King's Daughters & Sons Nursing Home	12	12	0
The Lakes	12	10	1
The Legend at Jefferson's Garden	1	1	0
The Linden at Stonehaven Square	15	9	6
The Living Center	35	29	3
The Lodge at Brookline	14	12	2
The Mansion at Waterford	21	19	2
The Neighborhoods at Baptist Village of Ada	3	3	0
The Neighborhoods at Baptist Village of Elk City	9	9	0
The Neighborhoods at Baptist Village of Okmulgee	1	1	0
The Oaks Healthcare Center	27	25	0
The Parke Assisted Living	17	15	2
The Regency Skilled Nursing and Therapy	13	13	0
The Renaissance of Stillwater - Assisted Living	4	4	0
The Springs Skilled Nursing and Therapy	43	30	3
The Timbers Skilled Nursing and Therapy	66	55	7
The Veraden	6	6	0
The Villages at Southern Hills	81	63	15
The Willows	1	1	0

Facility	Cases	Recovered**	Deaths
The Wilshire Skilled Nursing and Therapy	5	5	0
The Wolfe Living Center at Summit Ridge	16	13	1
Tidwell Living Center	1	1	0
Timberwood Assisted Living & Memory Care	1	1	0
Touchmark at Coffee Creek	5	5	0
Town Village Assisted Living	2	2	0
Town of Vici Nursing Home	18	18	0
Tulsa Assisted Living and Memory Care	3	3	0
Tulsa Nursing Center	31	28	1
Tuscany Village Nursing Center	23	20	1
Tuttle Care Center	27	25	2
University Park Skilled Nursing & Therapy	64	55	5
University Village	38	32	4
Van Buren House Assisted Living	2	1	0
Via Christi Village Ponca City	75	70	3
Vian Nursing & Rehab, LLC	23	18	1
Victorian Estates	8	7	1
Village Health Care Center	11	11	0
Village Lodge of Ardmore Village	10	9	1
Village at Oakwood	8	7	1
Village on the Park	40	33	6
Villagio of Oklahoma City	1	0	1
Wagoner Health & Rehab	42	41	0

Facility	Cases	Recovered**	Deaths
Wagoner Health & Rehab Res Care	7	6	0
Walnut Grove Living Center	68	54	12
Warr Acres Nursing Center	19	17	1
Washita Valley Living Center	34	31	3
Weatherwood Assisted Living and Memory Care	10	10	0
Wellington Parke, LLC	4	4	0
West Wind Assisted Living	21	20	1
Westbrook Gardens	6	5	1
Westbrook Healthcare, Inc	19	18	1
Westhaven Nursing Home	77	70	2
Westview Cottages	8	6	0
Wewoka Healthcare Center	12	10	0
Whispering Oaks	3	2	0
Wildewood Skilled Nursing and Therapy	6	5	1
Wildwood Care Center, Inc	26	24	2
Wilkins Health and Rehabilitation Community	20	19	0
Willow Creek Health Care	2	1	0
Willow Haven Nursing Home	31	23	6
Willow Park Health Care Center	66	55	7
Willow Place	2	2	0
Willowood at Mustang Assisted Living and Memory Care	5	5	0
Wilson Nursing Center	46	39	5
Windridge Nursing and Rehabilitation Center	14	11	2

Facility	Cases	Recovered**	Deaths
Windsor Hills Nursing Center	6	5	1
Woodland Park Home, Inc	6	5	0
Woodlands Skilled Nursing & Therapy	3	3	0
Woodview Home, Inc.	18	18	0
Woodward Skilled Nursing and Therapy	32	28	3
York Manor Nursing Home	43	39	2
Zarrow Pointe	15	11	2
Total	12,279	10,563	1,071

^{**}Recovered: Currently not hospitalized or deceased and 14 days after onset/report.

ACKNOWLEDGEMENT

The weekly report is made by possible through the efforts of county and city public health and healthcare professionals.

NOTES

Every effort is made to ensure accuracy and the data is up-to-date for the time period reported.

For daily updates on COVID-19, please visit https://coronavirus.health.ok.gov/

.....

DISCLAIMER

The purpose of publishing aggregated statistical COVID-19 data through the OSDH Dashboard, the Executive Order Report, and the Weekly Epidemiology and Surveillance Report is to support the needs of the general public in receiving important and necessary information regarding the state of the health and safety of the citizens of Oklahoma. These resources may be used only for statistical purposes and may not be used in any way that would determine the identity of any reported cases.