OKLAHOMA COVID-19 WEEKLY REPORT

Weekly Epidemiology and Surveillance Report February 19– February 25, 2021



PURPOSE To provide up-to-date weekly epidemiological data on COVID-19 in Oklahoma.

SNAPSHOT

	Feb 19 – Feb 25	Change ¹	Total
Cases	5,680	- 19.7%	422,156
Recovered cases ²	9,342	-26.0%	404,310
Deaths	190	15.9%	4,302

CAS	<u>CASES</u>		THS
Persons aged 50 and over	Females	Persons aged 50 and over	Males
34%	53%	95%	57%
of <u>cases</u>	of <u>cases</u>	of <u>deaths</u>	of <u>deaths</u>

KEY POINTS

- 5,680 cases were reported in the past week
 19.7% decrease from the week before (Feb 12 Feb 18)
- 190 deaths were reported in the past week
 15.9% increase from the week before (Feb 12 Feb 18)
- 23,813 (5.6%) cases have been hospitalized
- 3,474,706 specimens have been tested in total
- 839,401 vaccine doses have been administered in total

The average age of cases was 41 years.

The youngest case was **less than a year old** and the oldest case was **100+ years**.

The average age of individuals who died was **75** years.

The youngest individual to die from COVID-19 was less than 15 years and the oldest was 100+ years.

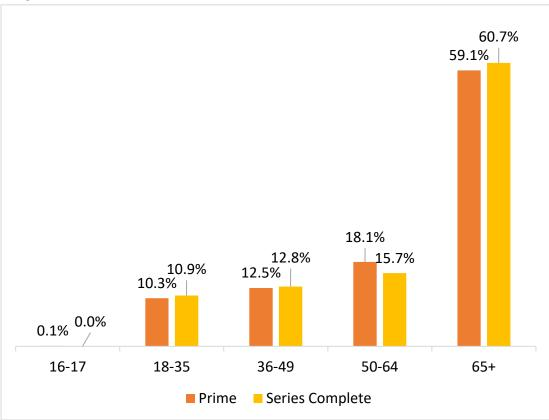
^{1.} Change from the week of Feb 12- Feb 18, 2021.

^{2.} Currently not hospitalized or deceased and 14 days after onset/report.

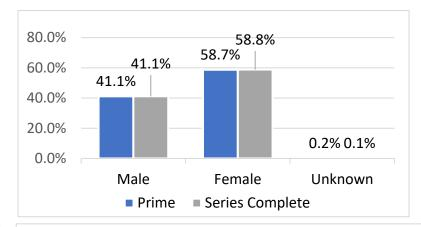
COVID- 19 VACCINE DATA BY TOTAL AND KEY METRICS

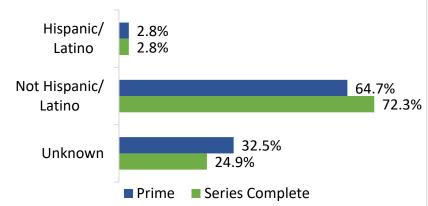
	Feb 19– Feb 25	Total Number
Doses Allocated	76,110	969,660
Doses Administered	157,935	839,401
- Prime	68,607	546,004
- Boost	89,328	293,397

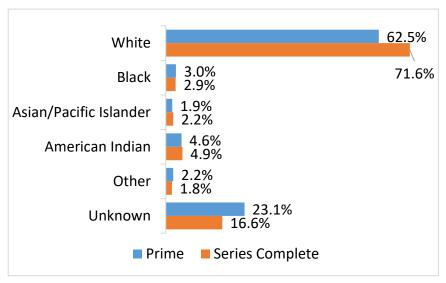
Allocation amount does not include 97,500 doses that have been allocated to Walgreens and CVS Pharmacies



Source: COVID-19 Vaccination Reporting Specification Dataset
Oklahoma State Immunization Information System (OSIIS)
Data reflect information entered as of 11:59PM 2/24/2021





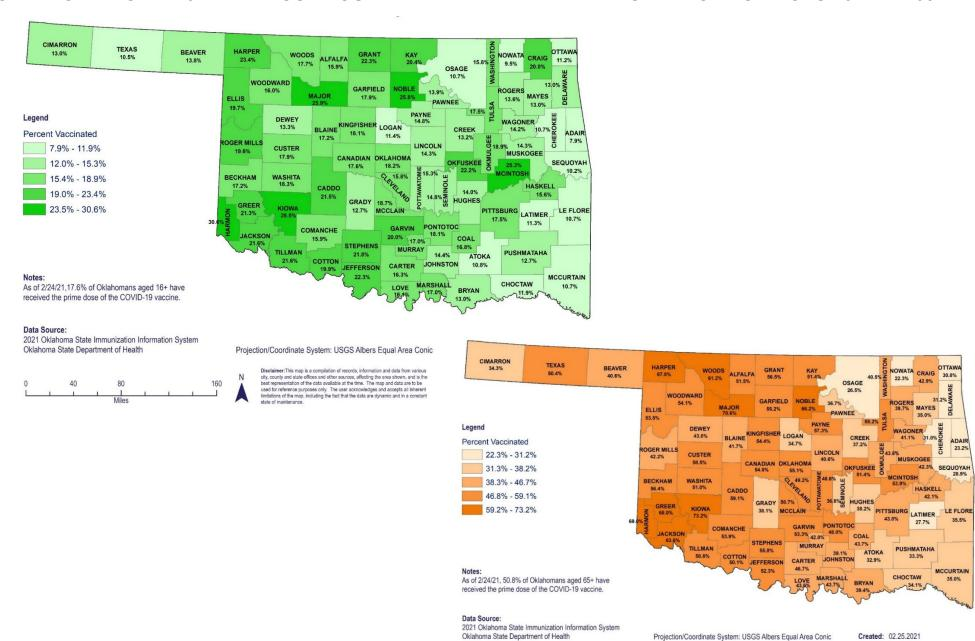


COVID- 19 VACCINE DATA

Demographic Summary	Total Population ≥16 years of age	People who received Prime Dose	People who have Completed the Series
Oklahoma	3,110,214	546,004 (17.6%)	293,397 (9.4%)
Gender			
Male	1,528,522 (49.1%)	224,620 (14.7%)	120,651 (7.9%)
Female	1,582,692 (50.9%)	320,409 (20.2%)	172,431 (10.9%)
Unknown	-	975	315
Age Group			
16-17	105,481 (3.4%)	425 (0.4%)	95 (0.1%)
18-35	976,999 (31.4%)	56,162 (5.7%)	31,836 (3.3%)
36-49	675,766 (21.7%)	68,032 (10.1%)	37,476 (5.5%)
50-64	716,836 (23%)	98,647 (13.8%)	45,947 (6.4%)
65+	635,132 (20.4%)	322,731 (50.8%)	178,043 (28.0%)
Race			
White	2,366,465 (76.1%)	355,948 (15.0%)	210,119 (8.9%)
Black	236,099 (7.6%)	16,223 (6.9%)	8,416 (3.6%)
Asian/PI	82,291 (2.6%)	10,446 (12.7%)	6,481 (7.9%)
American Indian	281,001 (8.7%)	25,234 (9.3%)	14,430 (5.3%)
Other	154,358 (5%)	11,868 (7.7%)	5,208 (3.4%)
Unknown	-	126,285	48,743
Ethnicity			
Hispanic	286,504 (9.2%)	15,350 (5.4%)	8,151 (2.8%)
Not Hispanic	2,823,710 (90.8%)	353,359 (12.5%)	212,106 (7.5%)
Unknown	-	177,295	73,140

Data Source: 1.Single-race Population Estimates, United States, 2010-2019. July 1st resident population by state, age, sex, single-race, and Hispanic origin, on CDC WONDER Online Database. Vintage 2019 estimates released by U.S. Census Bureau on June 25, 2020 COVID-19 2. Vaccination Reporting Specification (CVRS) Dataset - Oklahoma State Immunization Information System (OSIIS); Data reflect information entered as of 11:59PM 2/24/2021

OKLAHOMA COVID-19 PRIME DOSE COUNTY LEVEL VACCINE ADMINISTRATION FOR AGES 16+ AND 65+

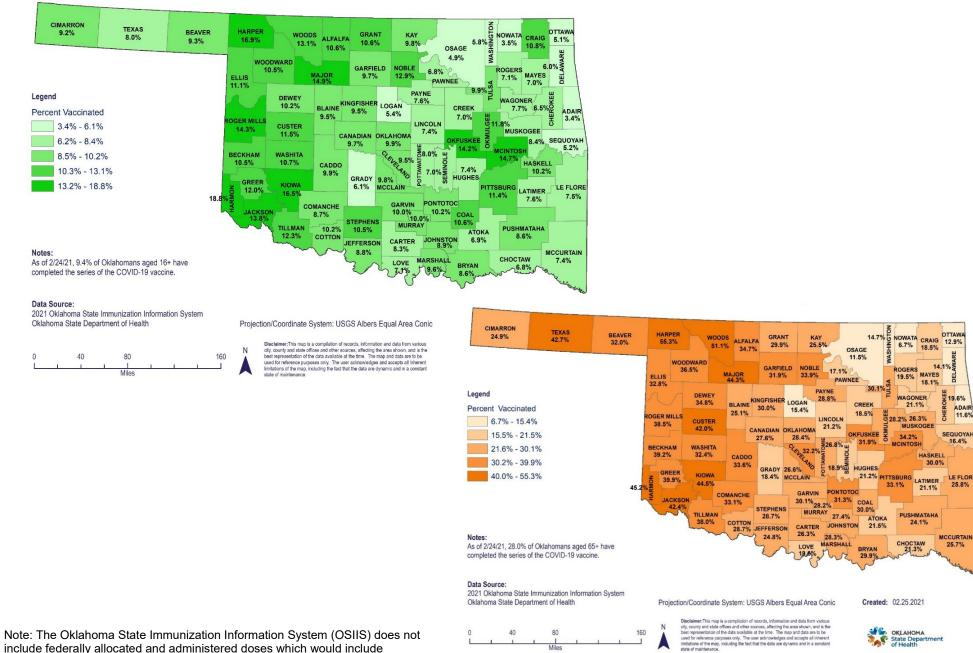


Note: The Oklahoma State Immunization Information System (OSIIS) does not include federally allocated and administered doses which would include Indian Health Services/tribal and VA health centers.

State Department of Health

Disclaimer: This map is a compilation of records, information and data from various oily, county and state offices and other sources, affecting the area shown, and is the best representation of the data validate affect the time. The map and data are to be used for reference purposes only. The user advancedages and scopes all interest institutions of the map, including the fact that the data are dynamic and in a constant institutions of the map, including the fact that the data are dynamic and in a constant

OKLAHOMA COVID-19 SERIES COMPLETE COUNTY LEVEL VACCINE ADMINISTRATION FOR AGES 16+ **AND 65+**

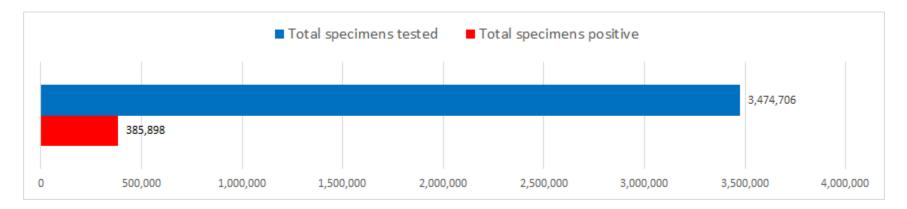


include federally allocated and administered doses which would include Indian Health Services/tribal and VA health centers.

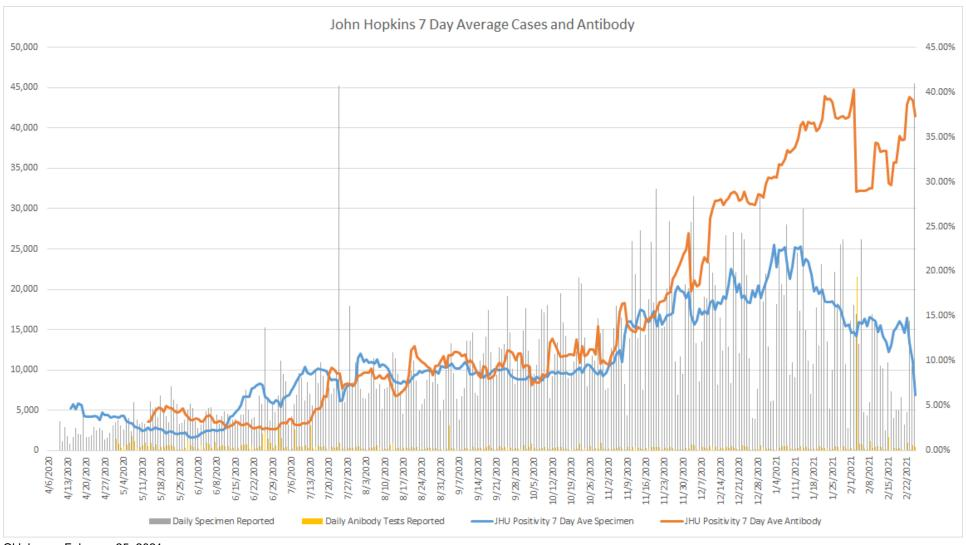
DISEASE TESTING

	Feb 19 – Feb 25	Total Number
Specimens tested, count	91,496	3,474,706
Specimens positive, count	6,434	385,898
Percent positive	7.0%	11.1%
Johns Hopkins positivity %	6.2%	12.1%
Antibody tested, count	2,545	148,204
Antibody positive, count	958	21,760
Antibody percent positive	37.4%	14.7%

Source: This data is obtained outside of individual case data reported to the OSDH Acute Disease Service and comes from a daily survey of state and private laboratories and facilities that are performing Covid-19 testing. Note: Specimen counts may not reflect unique individuals.



JOHNS HOPKINS 7 DAY AVERAGE POSITIVITY RATE FOR SPECIMEN AND ANTIBODY CASES



Oklahoma, February 25, 2021

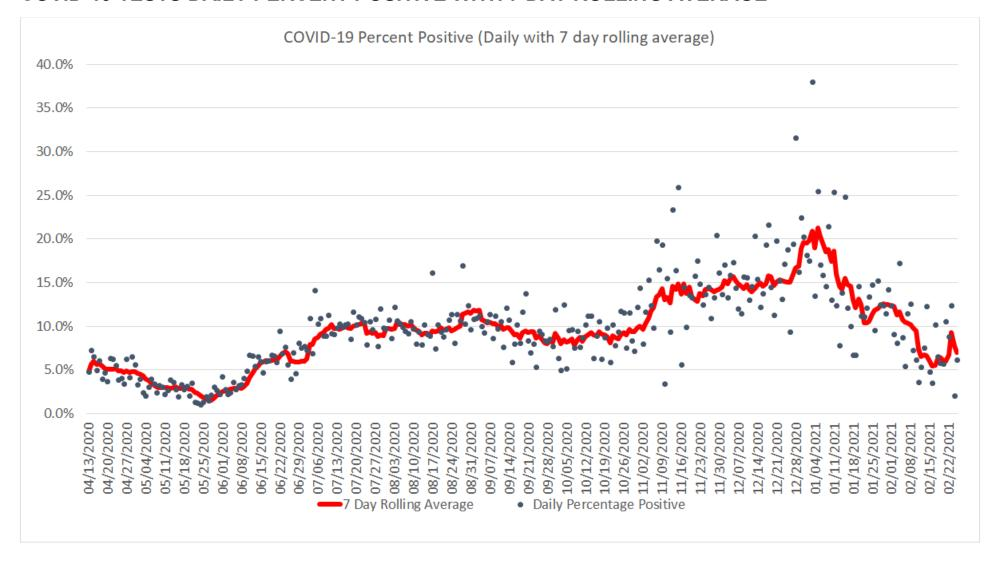
Source: This data is obtained outside of individual case data reported to the OSDH Acute Disease Service and comes from a daily survey of state and private laboratories and facilities that are performing Covid-19 testing.

Note: On July 24, 2020 fourteen labs began reporting to OSDH that had been testing since May 18, 2020.

Note: On February 3, 2021 a laboratory conducting a large amount of anti-body testing began reporting to OSDH.

Note: On February 3, 2021 fifteen labs halted reporting to OSDH; those same fifteen labs resumed reporting on February 24, 2021 aggregately.

COVID-19 TESTS DAILY PERCENT POSITIVE WITH 7 DAY ROLLING AVERAGE



Oklahoma, February 25, 2021

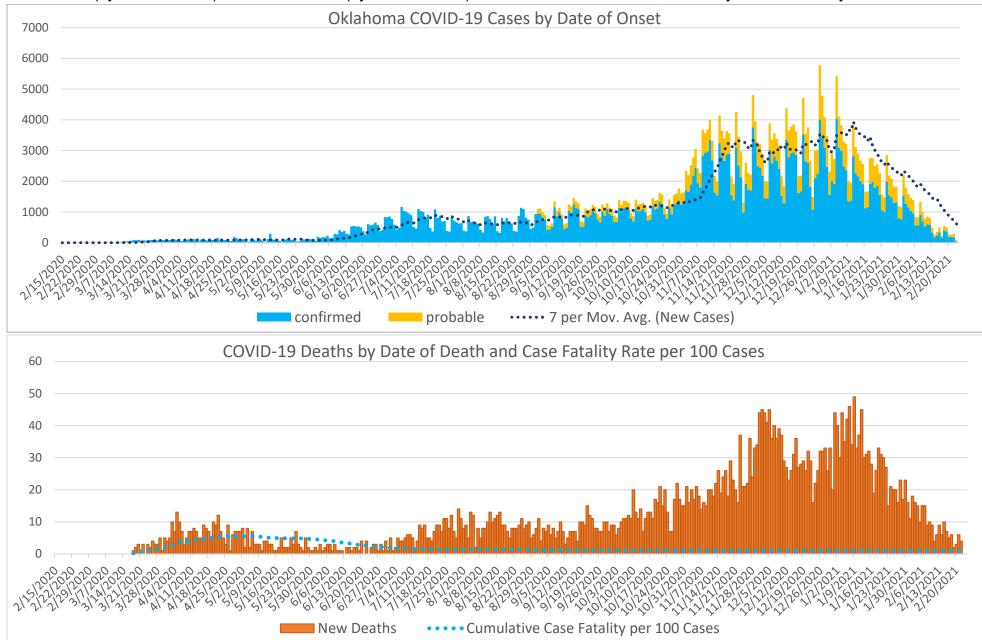
Source: This data is obtained outside of individual case data reported to the OSDH Acute Disease Service and comes from a daily survey of state and private laboratories and facilities that are performing Covid-19 testing.

EPIDEMIOLOGICAL ESTIMATES

	Estimate	Notes / Interpretation
Cases		
Cumulative incidence*	10,706.25 (per 100,000 persons)	From March 7, 2020 to February 25, 2021 there were about 10,706 (per 100,000) new cases of COVID-19 in Oklahoma.
Absolute change in cumulative incidence from previous week	-35.4 (per 100,000 persons)	Compared to February 12 – February 18 there were 35 (per 100,000) less cases of COVID-19 reported in Oklahoma during the past week (Feb 19– Feb 25).
Disease Severity		
Case-fatality risk (crude)	1.0%	The estimate is not adjusted for the lag time from reporting to death (i.e., delay between the time someone dies and the time their death is reported). The fatality estimate could be lower due to cases that were undiagnosed or had milder symptoms.
Cumulative Hospitalization rate (overall)	603.9 (per 100,000 persons)	About 603 people per 100,000 have ever been hospitalized for COVID-19 during this outbreak.

CASES AND DEATHS

New cases (by date of onset) and new deaths (by date of death) of COVID-19 in Oklahoma, February 2020–February 2021



Please note the different axes for new cases (top—from 0 to 7,000 for new cases) and new deaths (bottom—from 0 to 60 for new deaths). Additionally, a 7-day lag has been applied to the trend line based on information collected to-date for 7/19 and 7/25 where within 7 days of onset date approximately 80% of the cases had been reported.

DEMOGRAPHIC INFORMATION AS OF FEBRUARY 25, 2021

	Cases Deaths count (%) ¹ count (%) ^{1,3}			Cumulative Incidence Rate ²	Cumulative Mortality Rate ²	
Oklahoma	422,1	· · ·		302	10,706.3	109.1
Gender	,				,	
Male	198,763	(47.1)	2459	(57.2)	10,177.1	125.9
Female	223,393	(52.9)	1843	(42.8)	11,225.6	92.6
Unknown	0	(0.0)	0	(0.0)		
Age group						
Under 1- 4	8,037	(1.9)	0	(0.0)	3,086.1	0.0
5-14	29,644	(7.0)	1	(0.0)	5,511.0	0.2
15-24	73,792	(17.5)	4	(0.1)	13,720.3	0.7
25-34	69,472	(16.5)	27	(0.6)	12,789.0	5.0
35-44	67,271	(15.9)	69	(1.6)	13,717.9	14.1
45-54	59,828	(14.2)	215	(5.0)	12,997.3	46.7
55-64	53,286	(12.6)	577	(13.4)	10,798.8	116.9
65-74	34,646	(8.2)	1092	(25.4)	9,660.2	304.5
75-84	18,111	(4.3)	1228	(28.5)	9,648.3	654.2
85+	8,065	(1.9)	1089	(25.3)	11,018.4	1487.8
Unknown	4	(0.0)				
Race						
American Indian or Alaska Native	41,263	(9.8)	375	(8.7)	13,432.7	122.1
Asian or Pacific Islander	7,718	(1.8)	57	(1.3)	8,715.7	64.4
Black or African American	22,733	(5.4)	257	(6.0)	7,902.2	89.3
Multiracial/Other	14,124	(3.3)	112	(2.6)	3,413.6	27.1
White	240,622	(57.0)	3100	(72.1)	8,455.0	108.9
Unknown	95,696	(22.7)	401	(9.3)		
Ethnicity						
Hispanic or Latino	42,487	(10.1)	222	(5.2)	9,901.9	51.7
Not Hispanic or Latino	264,255	(62.6)	3461	(80.5)	7,520.1	98.5
Unknown/Other	115,414	(27.3)	619	(14.4)		

^{1.} Percentages may not add up to 100 due to rounding.

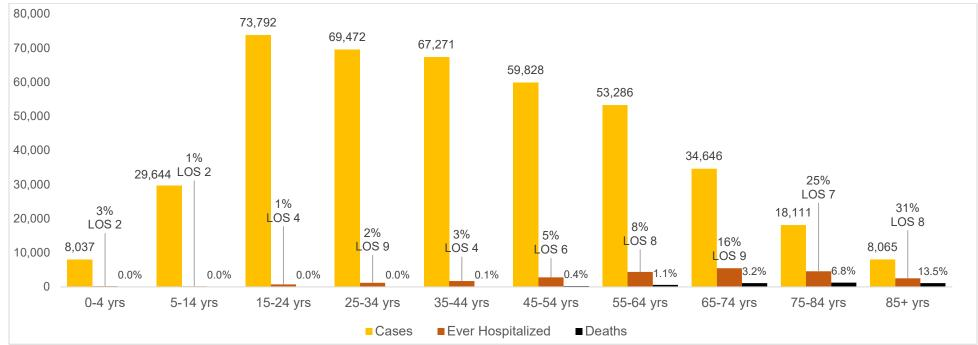
^{2.} Rate per 100,000 population

^{3.} One death was previously misidentified as occurring in the under 1-4 age group within the December 24th Weekly Epi Report, this has been corrected.

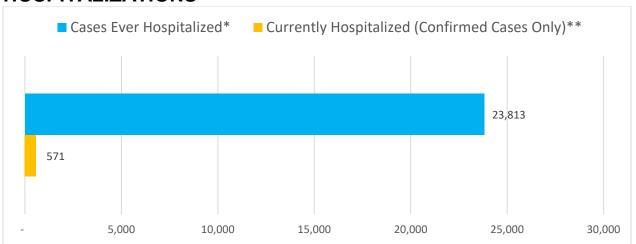
AGE DISTRIBUTION OF NEW CASES/DEATHS FROM FEBRUARY 19 - FEBRUARY 25

Age group	New Cases	Percentage	New Deaths	Percentage
Under 1- 4	133	2.3%	0	0.0%
5-14	388	6.8%	0	0.0%
15-24	823	14.5%	0	0.0%
25-34	943	16.6%	1	0.5%
35-44	938	16.5%	2	1.1%
45-54	769	13.5%	6	3.2%
55-64	809	14.2%	27	14.2%
65-74	403	7.1%	50	26.3%
75-84	265	4.7%	58	30.5%
85+	207	3.6%	46	24.2%

CUMULATIVE CASES, PERCENT HOSPITALIZED, AVERAGE LENGTH OF STAY (JAN CASES) AND DEATHS BY AGE GROUP



HOSPITALIZATIONS



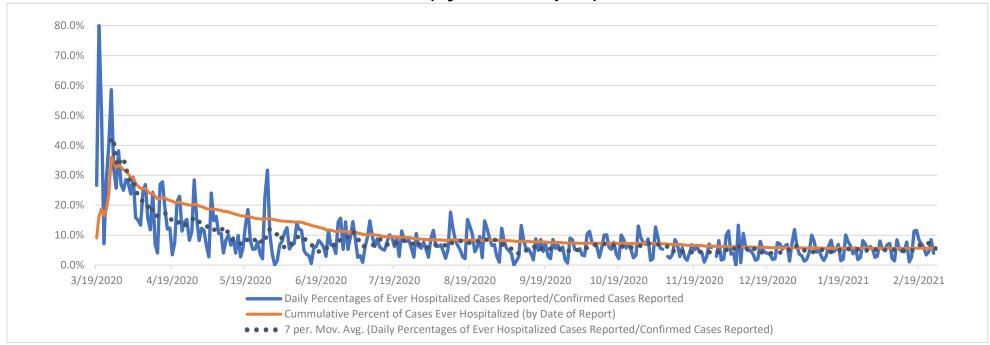
23,813 Ever Hospitalized Cases (includes discharged, deceased, currently hospitalized and recovered).

Average age of cases hospitalized: 62.6

Average age of cases not hospitalized: 39.3

^{**}Source OSDH Beds Survey. Note, facility response rate of 90% on 02/25/2021. This total reflects all cases as reported by Acute, Focus, Rehabilitation and Tribal facilities that responded to the survey on this date.





Source: OSDH Acute Disease Registry

^{*}Ever hospitalized includes discharged, deceased, currently hospitalized and recovered as of 02/25/2021.

.....

AT-RISK SETTINGS HEALTHCARE & NON-HEALTHCARE

Status	Non-Healthcare Worker count (%)	Healthcare Worker count (%)
Active	13,289 (3.3)	255 (1.7)
Deceased	4,264 (1.1)	38 (0.3)
Recovered	389,389 (95.7)	14,921 (98.1)
Total	406,942	15,214

CORRECTIONAL FACILITIES¹

	Cases (%)	Deaths (%)
Inmates	4,528 (76.3)	35 (89.7)
Staff	1,405 (23.7)	4 (10.3)
Total	5,933	39

¹Correctional facilities include prisons, jails, and juvenile detention center

LONG TERM CARE (LTC) FACILITIES²

	Cases (%)	Deaths (%)
Residents	7,767 (62.2)	1,100 (99.1)
Staff	4,717 (37.8)	10 (0.9)
Total	12,484	1,110

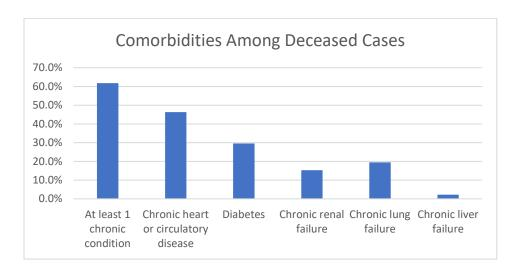
²Long term care facility or nursing home.

Detailed counts of LTC Cases by County and Facility can be found at the end of this report.

COMORBIDITIES AMONG DECEASED CASES

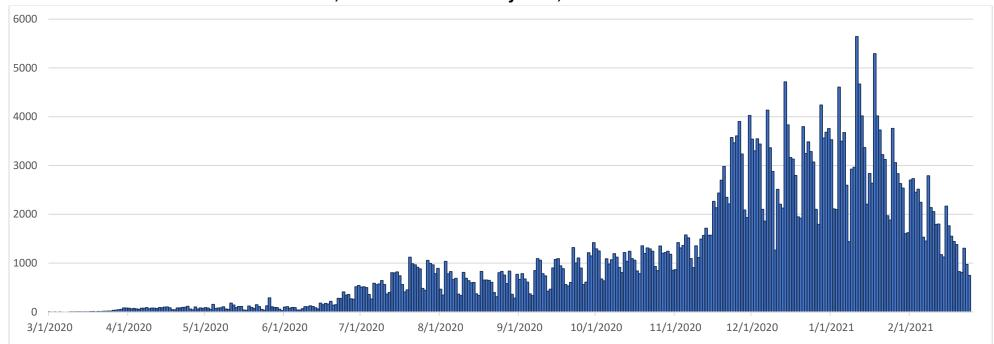
Comorbidities	Number (%)
At least 1 chronic condition ³	2,658 (61.8)
Chronic heart or circulatory disease	1,992 (46.3)
Diabetes	1,273 (29.6)
Chronic renal failure	659 (15.3)
Chronic lung failure	839 (19.5)
Chronic liver failure	95 (2.2)

³Chronic conditions include; chronic heart or circulatory disease, diabetes, chronic lung failure, chronic liver failure and renal failure.



RECOVERED CASES

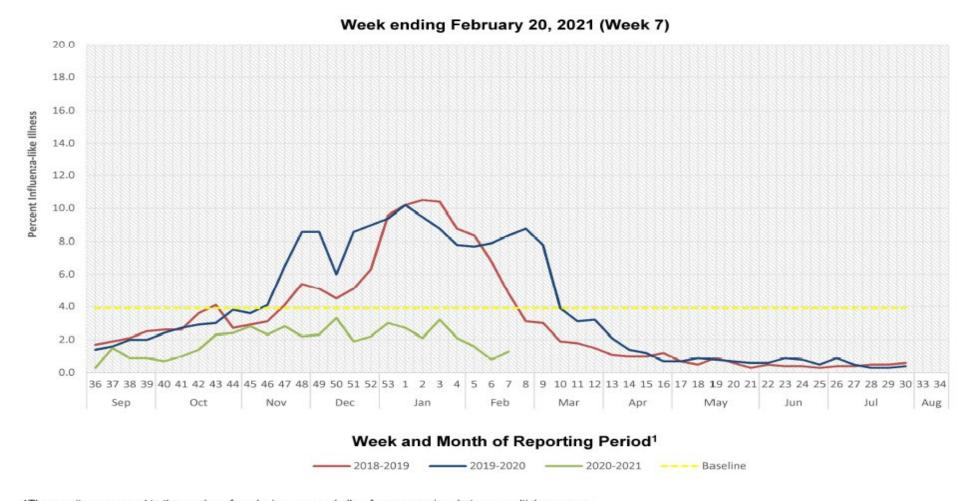
Distribution of recovered cases of COVID-19, March 2020 - February 2021, Oklahoma



Note: A recovered case is an individual currently not hospitalized or deceased AND 14 days after the onset of symptoms

SYMPTOMS CRITERIA

WEEKLY PERCENT OF INFLUENZA-LIKE ILLNESS BASED ON TOTAL PATIENT VISITS TO SENTINEL CLINICIANS, OKLAHOMA VIRAL RESPIRATORY ILLNESS SURVEILLANCE SYSTEM, 2018-2021



¹These units correspond to the number of weeks in a year and allow for a comparison between multiple seasons.

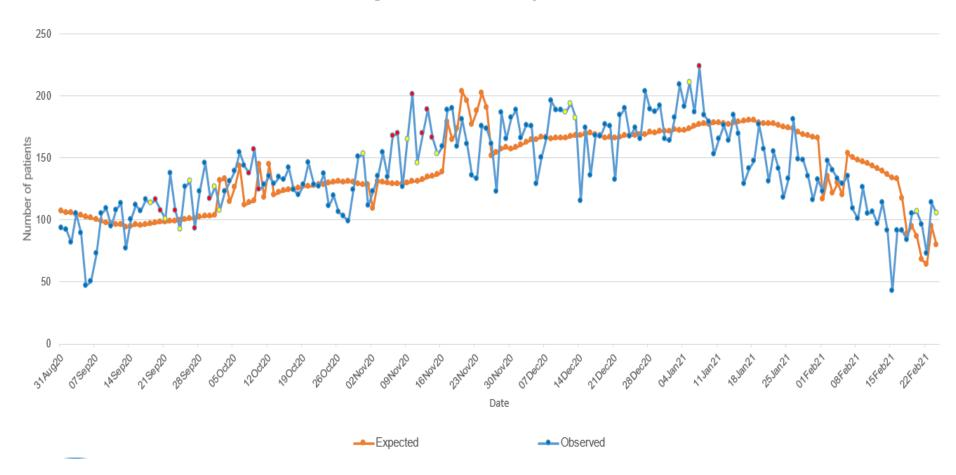
Interpretation: Data on Influenza-Like Illness (ILI) increased to 1.3% of outpatient visits exhibiting fever with cough or sore throat. This week's value of 1.3% is below Oklahoma's baseline ILI of 3.9%.

Note: Data current up to week ending February 20, 2021 (Week 7).

Source: https://oklahoma.gov/content/dam/ok/en/health/health2/aem-documents/prevention-and-preparedness/acute-disease-service/disease-information/flu-view

COVID-19 RELATED EMERGENCY DEPARTMENT VISITS

Oklahoma State Syndromic Surveillance of COVID-19 related ED Visits August 30, 2020 – February 24, 2021



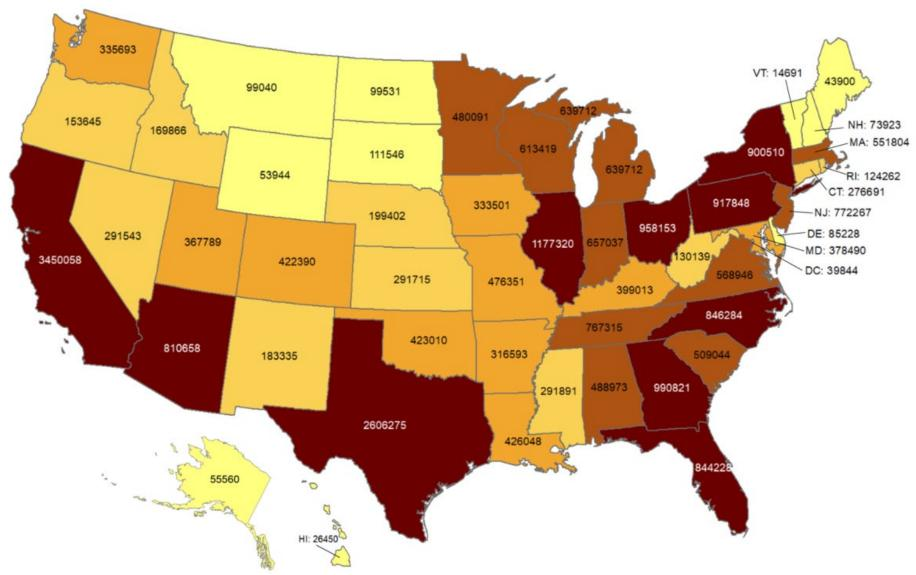
Interpretation: Data from syndromic surveillance shows that the number of COVID-19 related emergency department visits has been within the expected range for the past 2 weeks with the exception of 2 days as indicated by the blue dots on the observed line.

.....

OKLAHOMA IN COMPARISON

Total number of reported COVID-19 cases

Oklahoma ranks 23 (out of all States and DC) in the total number of reported COVID-19 cases in the US.

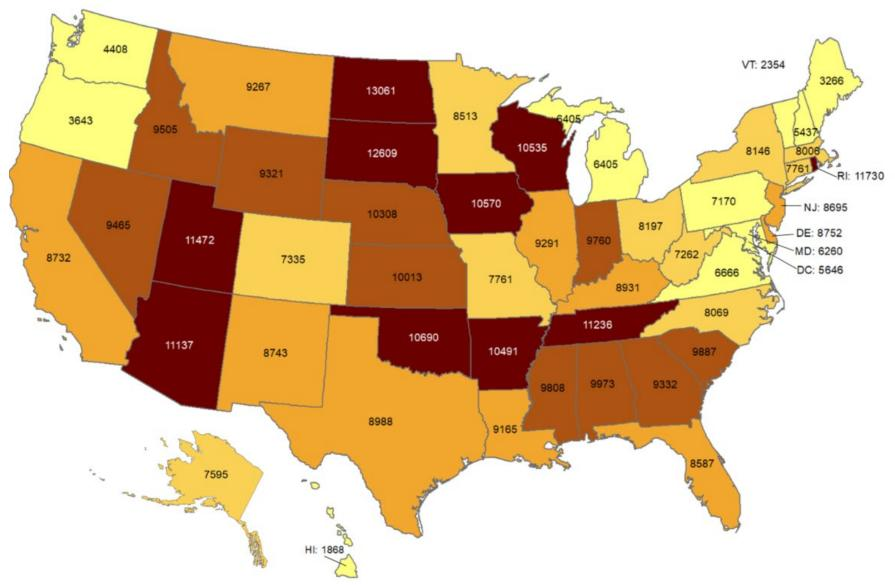


Data from CDC. Available at https://www.cdc.gov/covid-data-tracker/index.html Data as of February 24, 2021

NOTE: CDC numbers include both Confirmed and Probable cases.

Cumulative incidence of reported COVID-19 cases

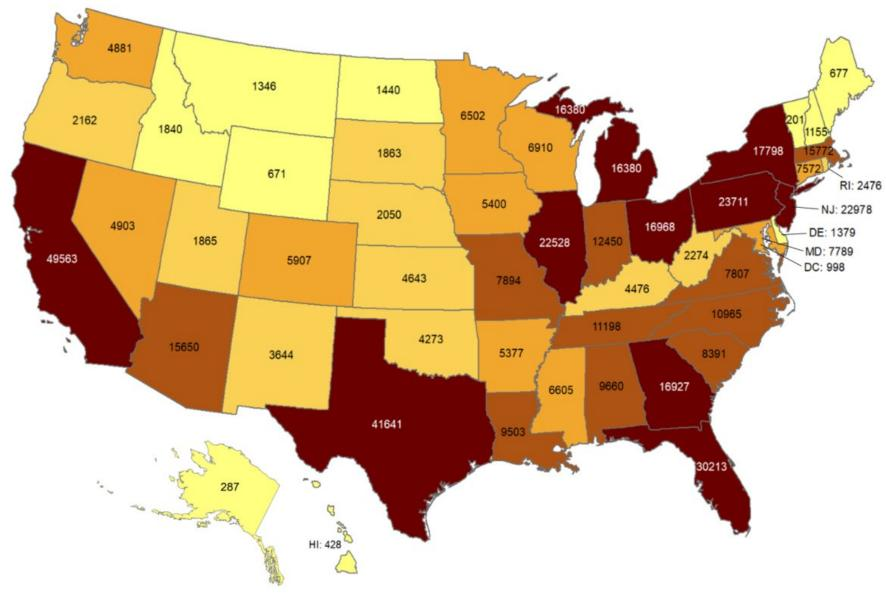
Oklahoma ranks 7 (out of all States and DC) in the cumulative incidence (per 100,000 persons) of reported COVID-19 cases in the US.



Data from CDC. Available at https://www.cdc.gov/covid-data-tracker/index.html
Data as of February 24, 2021

Total number of reported COVID-19 deaths

Oklahoma ranks ${f 33}$ (out of all States and DC) in the total number of reported COVID-19 deaths in the US.

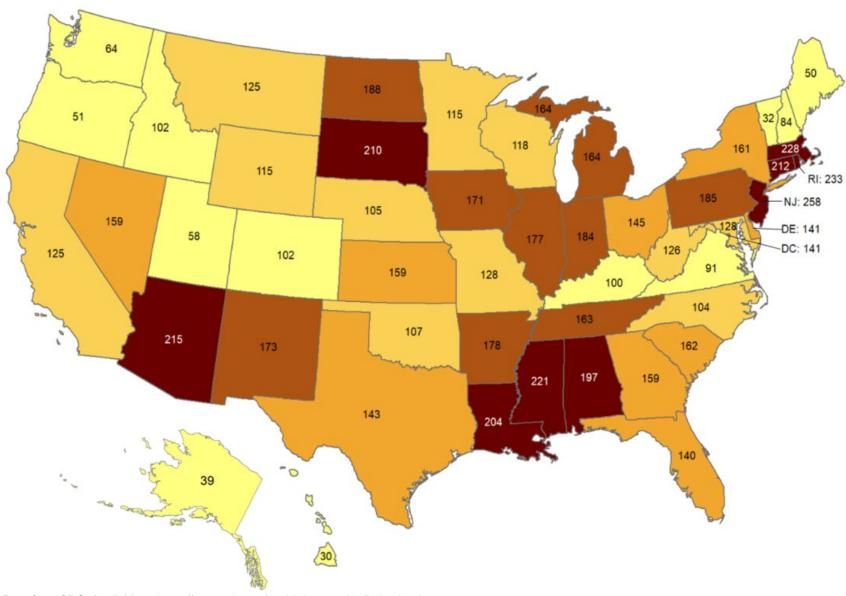


Data from CDC. Available at https://www.cdc.gov/covid-data-tracker/index.html
Data as of February 24, 2021

NOTE: CDC numbers include both Confirmed and Probable cases.

Cumulative death rate of reported COVID-19 cases

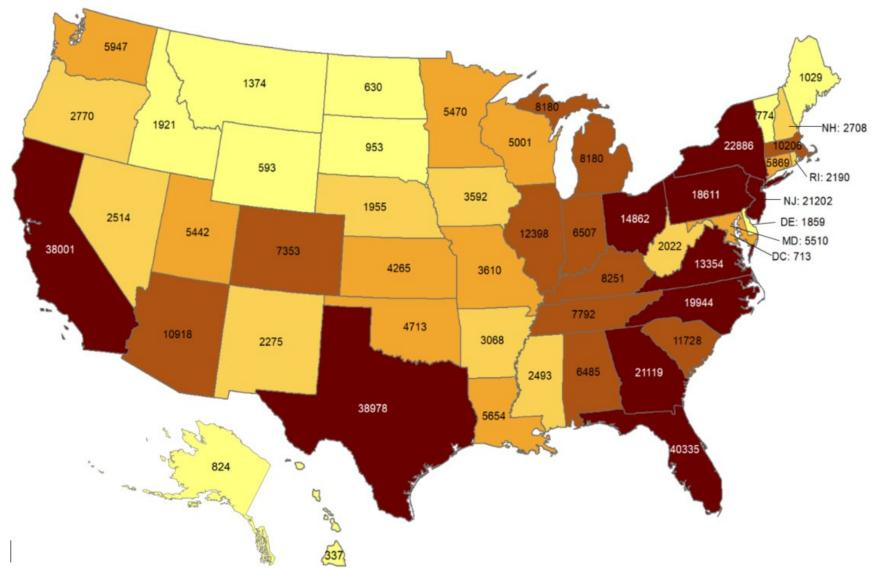
Oklahoma ranks **37** (out of all States and DC) in the cumulative death rate (per 100,000 persons) of reported COVID-19 cases in the US.



Data from CDC. Available at https://www.cdc.gov/covid-data-tracker/index.html Data as of February 24, 2021

Total number of reported COVID-19 cases in last 7 days

Oklahoma ranks **28** (out of all States and DC) in the total number of reported COVID-19 cases in the last 7 days.

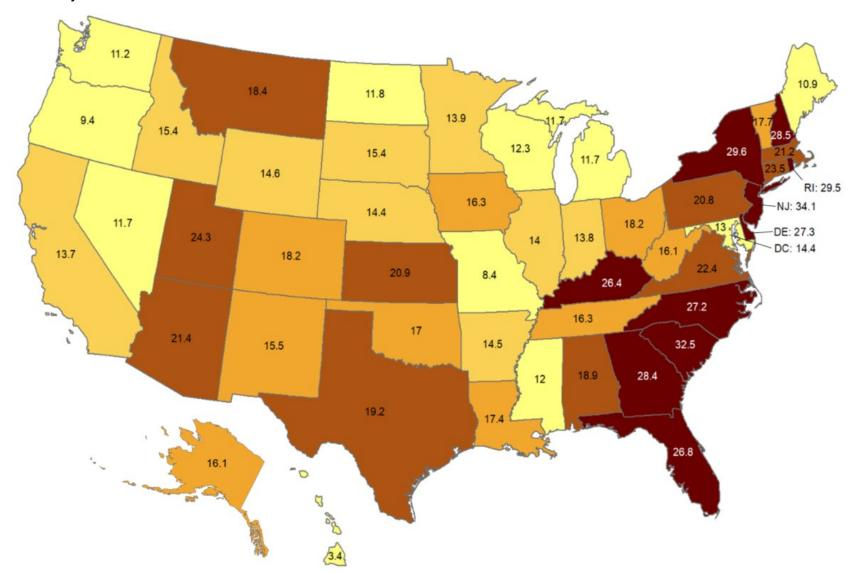


Data from CDC. Available at https://www.cdc.gov/covid-data-tracker/index.html Data as of February 24, 2021

NOTE: CDC numbers include both Confirmed and Probable cases. Total new cases reported February 18, 2021 – February 24, 2021.

Cumulative incidence of reported COVID-19 cases in last 7 days

Oklahoma ranks 17 (out of all States and DC) in the cumulative incidence (per 100,000 persons) of reported COVID-19 cases in the last 7 days.

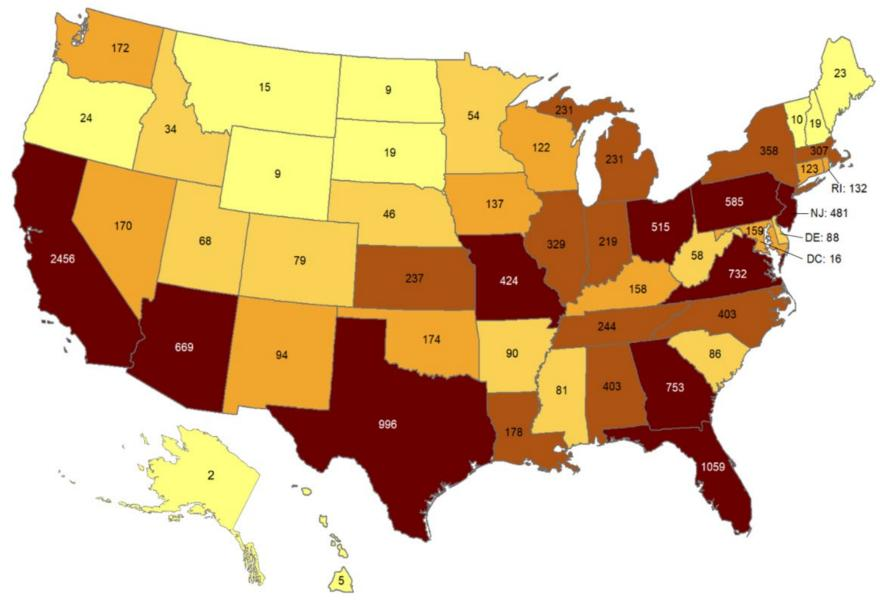


Data from CDC. Available at https://www.cdc.gov/covid-data-tracker/index.html Data as of February 24, 2021

NOTE: Totals per 100,000 people in the last 7 days are calculated as the 7-day moving average of new cases or deaths (February 24, 2021 + 6 preceding days divided by 7) per 100,000 people using the U.S. Census Bureau, 2019.

Total number of reported COVID-19 deaths in last 7 days

Oklahoma ranks 21 (out of all States and DC) in the total number of reported COVID-19 deaths in the last 7 days.

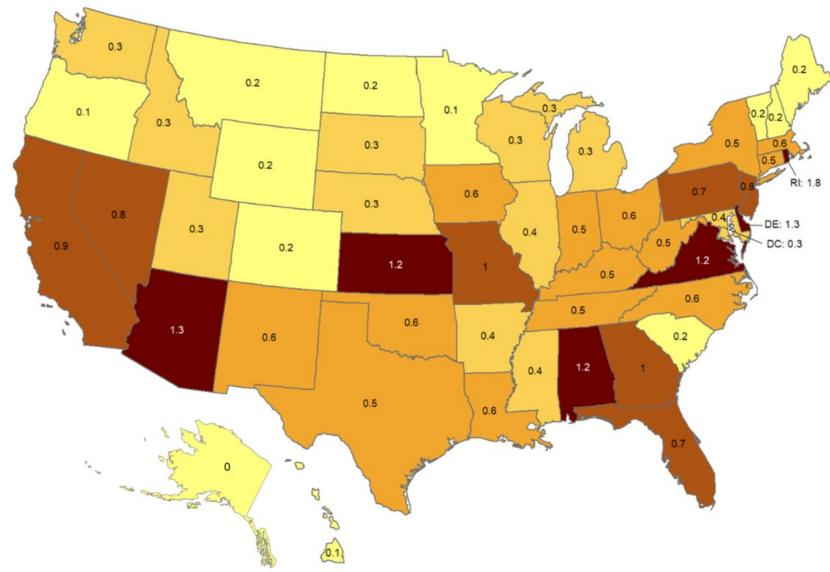


Data from CDC. Available at https://www.cdc.gov/covid-data-tracker/index.html Data as of February 24, 2021

NOTE: CDC numbers include both Confirmed and Probable cases. Total new deaths reported February 18, 2021 – February 24, 2021.

Cumulative death rate of reported COVID-19 cases in last 7 days

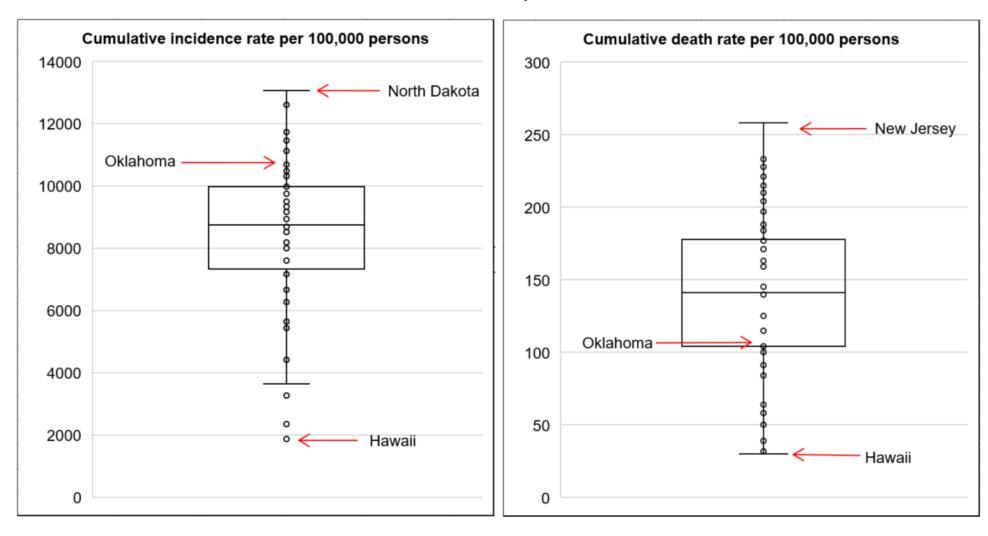
Oklahoma ranks 14 (out of all States and DC) in the cumulative death rate (per 100,000 persons) of reported COVID-19 cases in the last 7 days.



Data from CDC. Available at https://www.cdc.gov/covid-data-tracker/index.html Data as of February 24, 2021

NOTE: Totals per 100,000 people in the last 7 days are calculated as the 7-day moving average of new cases or deaths (February 24, 2021 + 6 preceding days divided by 7) per 100,000 people using the U.S. Census Bureau, 2019.

Cumulative incidence and cumulative death rate of reported COVID-19 cases



Interpretation: Oklahoma has cumulative incidence that is above the 75th percentile of the US and cumulative death rate below the median of the US.

......

OKLAHOMA EXCESS DEATH ANALYSIS

- + indicates observed count above threshold
- Predicted number of deaths from all causes
- upper bound threshold for excess deaths

Weekly number of deaths (from all causes)



Figure notes: Contains data up to the week-ending date of February 13, 2021. Data in recent weeks are incomplete. Only 60% of the death records are submitted to NCHS within 1-days of the date of death, and completeness varies by jurisdiction.

Source: CDC, National Center for Health Statistics, https://www.cdc.gov/nchs/nvss/vsrr/covid19/excess_deaths.htm#dashboard, Feb 25, 2021 10:00AM

.....

COVID-19 LTC OR NURSING HOME ASSOCIATED CASES BY COUNTY

Status as of 7:00 AM February 25, 2021

Data are preliminary and are subject to change as cases are processed.

County of Residence	Cases	Recovered**	Deaths
Adair	38	30	5
Alfalfa	9	9	0
Atoka	88	80	5
Beaver	20	16	3
Beckham	144	125	10
Blaine	51	48	1
Bryan	165	132	14
Caddo	166	139	19
Canadian	229	206	10
Carter	166	141	19
Cherokee	156	133	16
Choctaw	106	100	4
Cleveland	687	579	82
Coal	72	60	8
Comanche	230	177	20
Cotton	51	41	9
Craig	42	37	2
Creek	242	219	16
Custer	223	178	36

County of Residence	Cases	Recovered**	Deaths
Delaware	232	189	33
Dewey	17	16	1
Ellis	7	7	0
Garfield	202	183	10
Garvin	83	76	6
Grady	209	180	23
Grant	14	13	1
Greer	55	44	7
Harmon	55	54	1
Harper	2	2	0
Haskell	58	52	3
Hughes	29	28	0
Jackson	113	84	17
Jefferson	28	24	3
Johnston	33	32	1
Kay	202	179	18
Kingfisher	113	103	6
Kiowa	46	38	5
Latimer	44	37	4
Le Flore	252	233	13
Lincoln	139	113	23
Logan	153	131	10
Love	30	27	1

County of Residence	Cases	Recovered**	Deaths
Major	75	68	4
Marshall	25	25	0
Mayes	122	112	2
McClain	155	141	11
McCurtain	97	72	17
McIntosh	122	98	7
Murray	53	52	1
Muskogee	401	322	26
Noble	154	151	1
Nowata	78	77	0
Okfuskee	19	18	0
Oklahoma	1,834	1,573	183
Okmulgee	85	83	0
Osage	109	99	8
Ottawa	247	228	11
Pawnee	107	89	15
Payne	151	138	7
Pittsburg	320	292	21
Pontotoc	69	62	4
Pottawatomie	216	194	15
Pushmataha	44	40	4
Roger Mills	2	2	0
Rogers	437	340	48

County of Residence	Cases	Recovered**	Deaths
Seminole	156	144	4
Sequoyah	102	91	6
Stephens	244	234	6
Texas	70	62	7
Tillman	30	27	2
Tulsa	1,312	1,073	174
Wagoner	172	155	13
Washington	339	287	41
Washita	41	36	1
Woods	38	35	3
Woodward	57	52	3
Total	12,484	10,767	1,110

^{**}Recovered: Currently not hospitalized or deceased and 14 days after onset/report.

COVID-19 LTC OR NURSING HOME ASSOCIATED CASES BY FACILITY

Status as of 7:00 AM February 25, 2021

Data are preliminary and are subject to change as cases are processed.

Facility	Cases	Recovered**	Deaths
Aberdeen Heights Assisted Living Community	12	9	1
Aberdeen Memory Care of Tulsa	6	2	3
Accel at Crystal Park	52	41	8
Ada Care Center	7	6	0
Adams PARC Post Acute Recovery Center	105	87	15
Albert Hall	7	7	0
Alcis Place	1	1	0
Ambassador Manor Nursing Center	28	18	5
Anadarko Nursing & Rehab	42	37	1
Angelwood Assisted Living and Memory Care	1	1	0
Antlers Manor	1	1	0
Arbor House Assisted Living Center - Norman	22	16	5
Arbor House Assisted Living Center of Mustang	37	29	5
Arbor House Assisted Living of Midwest City	2	2	0
Arbor House Reminisce	36	28	8
Arbor Village	10	10	0
Artesian Home	15	14	1
Ash Street Place	5	4	0
Ashbrook Village	5	5	0
Aspen Health and Rehab	13	13	0

Facility	Cases	Recovered**	Deaths
Atoka Manor	80	72	5
Autumn Leaves of Edmond	34	30	4
Autumn Leaves of Southwest Oklahoma City	3	2	1
Autumn Leaves of Tulsa	6	4	1
Avondale Cottage of Pryor	1	1	0
Avonlea Cottage of Seminole	19	18	0
Avonlea Cottage of Shawnee, LLC	10	9	0
Ayers Nursing Home	19	13	3
Ballard Nursing Center	25	21	3
Baptist Village of Hugo	61	58	1
Baptist Village of Oklahoma City	64	57	4
Baptist Village of Owasso	55	47	5
Baptist Village of Owasso AL	26	25	0
Barnsdall Nursing Home	13	12	1
Bartlesville Assisted Living	23	20	0
Bartlesville Health and Rehabilitation Community	106	83	21
Beacon Ridge	13	13	0
Beadles Nursing Home	31	28	3
Beare Manor	31	26	4
Beaver County Nursing Home	20	16	3
Beehive Homes of Broken Arrow	1	1	0
Belfair of McAlester	10	9	0
Belfair of Shawnee	2	2	0

Facility	Cases	Recovered**	Deaths
Bell Avenue Nursing Center	22	18	2
Bellarose Senior Living	8	7	1
Bellevue Health and Rehabilitation	106	88	13
Betty Ann Nursing Center	21	20	0
Beverly Place	1	1	0
Billings Fairchild Center, Inc	130	128	0
Binger Nursing and Rehabilitation	62	50	11
Blue Ridge Place	1	1	0
Blue River Healthcare, Inc	26	25	1
Boyce Manor Nursing Home	13	13	0
Bradford Village Healthcare Center: Nursing Home	19	13	2
Brentwood Extended Care & Rehab	21	18	1
Broadway Living Center	5	4	1
Broadway Manor Nursing Home	45	32	6
Broken Arrow Assisted Living	7	5	2
Broken Arrow Nursing Home, Inc.	35	31	4
Broken Bow Nursing Home	56	41	11
Brookdale Ada	3	3	0
Brookdale Bartlesville North	22	19	3
Brookdale Bartlesville South	15	14	1
Brookdale Broken Arrow	12	10	2
Brookdale Cedar Ridge	10	9	1
Brookdale Chickasha	21	15	5

Facility	Cases	Recovered**	Deaths
Brookdale Claremore	6	4	1
Brookdale Durant	27	21	2
Brookdale Edmond Danforth	20	18	2
Brookdale Edmond Santa Fe	5	5	0
Brookdale Enid	3	2	0
Brookdale Muskogee	23	12	6
Brookdale Norman	1	1	0
Brookdale Owasso	2	2	0
Brookdale Shawnee	1	0	1
Brookdale Stillwater	5	4	1
Brookdale Tulsa 71st and Sheridan	66	53	12
Brookdale Tulsa Midtown	12	7	1
Brookdale Tulsa South	5	4	1
Brookdale Village	3	3	0
Brookdale Weatherford	14	11	2
Brookridge Retirement Community	8	6	0
Brookside Nursing Center	7	7	0
Brookwood Skilled Nursing and Therapy	6	4	1
Burford Manor	14	13	0
Calera Manor, LLC	1	0	0
Callaway Nursing Home	12	12	0
Canoe Brook Ardmore	1	1	0
Capitol Hill Skilled Nursing and Therapy	47	40	7

Facility	Cases	Recovered**	Deaths
Carnegie Nursing Home, Inc.	39	30	6
Cedar Creek Nursing Center	78	73	3
Cedar Crest Manor	18	13	0
Cedarcrest Care Center	50	40	7
Center of Family Love	7	7	0
Chandler Therapy & Living Center, LLC	58	48	9
Checotah Nursing Center	8	6	0
Cherokee County Nursing Center	65	61	4
Chickasha Nursing Center, Inc	12	9	3
Chisholm Trail Assisted Living	20	19	0
Choctaw Nation Nursing Home	37	33	4
Cimarron Nursing Center	17	13	2
Cimarron Pointe Care Center	27	23	2
Claremore Skilled Nursing and Therapy	14	10	2
Cleveland Manor Nursing & Rehab	59	52	7
Clinton Therapy & Living Center	5	5	0
Colonial Manor II	58	57	1
Colonial Manor Nursing Home	23	17	4
Colonial Park Manor, LLC	5	4	0
Colonial Terrace Care Center	26	25	0
Community Health Care of Gore	11	10	0
Community Health Center	11	10	1
Copp's Residential Care, Inc	3	3	0

Facility	Cases	Recovered**	Deaths
Cordell Christian	11	10	0
Corn Heritage Village and Rehab	27	26	1
Corn Heritage Village and Rehab of Weatherford	46	39	7
Cottonwood Creek Skilled Nursing & Therapy	33	28	3
Country Club Care	89	89	0
Country Club at Woodland Hills	8	7	0
Country Lane	3	2	0
Country Place	1	1	0
Countryside Estates	16	14	0
Countrywood Assisted Living and Memory Care	12	9	2
Covenant Living at Inverness	28	26	1
Covenant Living of Bixby	5	5	0
Coweta Manor Nursing Home	69	58	11
Creek Place	3	3	0
Creekside Village	14	14	0
Cross Timbers Nursing and Rehabilitation	58	53	3
Crossroads Residential Care	14	11	1
Crystal Place, LLC	1	1	0
Dogwood Creek Retirement Center	6	3	0
Dorset Place - Assisted Living	1	1	0
Dr W F & Mada Dunaway Manor	40	35	5
Drumright Nursing Home	46	44	1
Duncan Assisted Living	19	18	0

Facility	Cases	Recovered**	Deaths
Duncan Community Residence	1	1	0
Eastgate Village Retirement Center	100	90	3
Eastwood Manor	93	91	1
Eden Care - The Greens	1	1	0
Edith Kassanavoid Gordon Assisted Living Center	2	2	0
Edmond Healthcare Center	46	37	8
El Reno Post-Acute Rehabilitation Center	10	8	2
Elk City Nursing Center	59	50	6
Elk Crossing	33	28	4
Elkwood Assisted Living and Memory Care	25	21	2
Elmbrook Home	9	9	0
Elmwood Manor Nursing Home	11	11	0
Emerald Care Center Claremore	124	112	6
Emerald Care Center Midwest	27	22	3
Emerald Care Center Southwest LLC	52	49	2
Emerald Care Center Tulsa	22	21	0
Emerald Square Assisted Living Community	3	3	0
English Village Manor	47	33	9
Enid Senior Care	14	13	1
Epworth Villa Health Services	30	28	2
Eufaula Manor Nursing and Rehabilitation Center	77	67	5
Fairfax Manor	29	28	0
Fairmont Skilled Nursing and Therapy	78	74	4

Facility	Cases	Recovered**	Deaths
Fairview Fellowship Home for Senior Citizens, Inc	83	78	2
Family Care Center of Fairland	2	2	0
Family Care Center of Kingston	13	13	0
Faye's Place	7	7	0
Featherstone Assisted Living Community of Ada	3	2	0
Featherstone Assisted Living Community of Moore	37	33	4
First Shamrock Care Center	4	4	0
Forest Hills Care and Rehabilitation Center	25	19	3
Forrest Manor Nursing Center	52	50	0
Fort Gibson Nursing Home	18	16	1
Fountain View Manor, Inc	8	8	0
FountainBrook Assisted Living and Memory Support	10	10	0
Four Seasons Rehabilitation & Care	36	29	1
Franciscan Villa	122	106	16
Garland Road Nursing and Rehab Center	9	9	0
Gatesway Foundation, Inc	3	3	0
Glade Avenue Assisted Living	4	4	0
Glade Avenue South	6	2	2
Glenhaven Retirement Village	64	60	4
Glenwood Healthcare	19	13	6
Go Ye Village Continuum of Care Retirement Community	7	4	3
Golden Age Nursing Home of Guthrie, LLC	84	66	10
Golden Oaks Village	36	29	5

Facility	Cases	Recovered**	Deaths
Grace Living Center - Clinton	19	14	2
Grace Living Center - Jenks	36	27	8
Grace Living Center - Norman	88	74	12
Grace Living Center - Stillwater	15	14	1
Grace Living Center - Tahlequah East Shawnee	4	1	2
Gracewood Health and Rehab	44	34	6
Gran Grans Place	1	1	0
Grand Lake Villa	33	20	7
Grandwood Assisted Living, LC	39	34	4
Green Country Care Center	27	23	4
Green Country Village Assisted Living Center	4	4	0
Green Tree at Sand Springs	15	14	1
Greenbrier Nursing Home	11	11	0
Greenbrier Village Residential Living, LLC	7	7	0
Gregston Nursing Home, Inc.	10	10	0
Grove Nursing Center	93	76	17
Harborchase of Oklahoma City	1	1	0
Harrah Nursing Center	46	40	4
Haskell County Nursing Center, Inc	55	49	3
Hays House	37	37	0
Heartsworth Center for Nursing and Rehabilitation	36	32	3
Heartsworth House Assisted Living	1	1	0
Heatheridge Residential Care Center	21	14	2

Facility	Cases	Recovered**	Deaths
Heavener Nursing & Rehab	55	45	7
Hennessey Nursing & Rehab	78	76	2
Henryetta Community Skilled Healthcare & Rehab	3	3	0
Hensley Nursing & Rehab	36	31	3
Heritage Assisted Living	4	4	0
Heritage Community	31	28	2
Heritage Hills Living & Rehabilitation Center	68	66	1
Heritage Manor	30	29	1
Heritage Park	6	3	3
Heritage Point of Oklahoma City	2	2	0
Heritage Point of Tulsa	1	1	0
Heritage Skilled Nursing & Therapy	6	6	0
Heritage Villa Nursing Center	20	13	4
Heritage Village Nursing Home	12	10	0
Heritage at Brandon Place Health and Rehabilitation	56	47	4
High Cedar Residential Care	1	1	0
Higher Call Nursing Center	37	32	5
Highland Park Health Care	9	9	0
Hill Nursing Home, Inc	16	14	1
Hillcrest Manor Nursing Center	6	2	4
Hillcrest Nursing Center	21	20	0
Hobart Nursing & Rehab	23	21	2
Holiday Heights Nursing Home	12	11	1

Facility	Cases	Recovered**	Deaths
Home of Hope Elmwood House	1	1	0
Home of Hope Scraper House	1	0	0
Homestead Residential Care	2	2	0
Homestead of Bethany, LLC	9	7	1
Homestead of Hugo	43	40	3
Homestead of Owasso	14	14	0
Ignite Medical Resort Norman, LLC	47	35	7
Ignite Medical Resort OKC	102	91	11
Iris Memory Care of Edmond	10	10	0
Jacquelyn House	2	2	0
Jan Frances Care Center	13	13	0
John H. Johnson Care Suites	9	9	0
Kenwood Manor	23	21	1
Kingwood Skilled Nursing and Therapy	26	22	1
Lake Country Nursing Center	30	28	1
Lake Drive Care and Rehabilitation Center	41	41	0
Lakeland Manor, Inc	13	11	1
Lakeview Nursing & Rehab	20	15	2
Landmark of Midwest City Rehabilitation and Nursing	43	36	5
Lane Nursing & Ventilator Care	2	2	0
Latimer Nursing Home	24	20	3
Legacy Village of Stillwater	16	16	0
Legend at 71st St	16	15	1

Facility	Cases	Recovered**	Deaths
Legend at Council Road	7	7	0
Legend at Mingo Road	4	4	0
Legend at Rivendell	59	51	6
Leisure Village Health Care Center	48	39	6
Lexington Nursing Home	14	13	1
Liberty Place	2	2	0
Lindsay Nursing & Rehab	28	25	2
Linwood Village Nursing & Retirement Apts	14	14	0
Lyndale at Edmond	2	2	0
Magnolia Creek Skilled Nursing and Therapy	39	26	8
Mangum Skilled Nursing and Therapy	56	46	6
Maple Lawn Nursing and Rehabilitation	20	17	2
Maplewood Care Center	25	24	1
Marlow Nursing & Rehab	16	15	1
McAlester Nursing & Rehab	49	46	2
McCall's Chapel School, Inc #11	2	2	0
McCall's Chapel School, Inc #13	1	1	0
McCall's Chapel School, Inc #4	1	1	0
McCall's Chapel School, Inc #7	1	1	0
McCall's Chapel School, Inc #8	1	1	0
McCall's Chapel School, Inc #9	1	1	0
McLoud Nursing Center	5	5	0
McMahon-Tomlinson Nursing Center	41	36	3

Facility	Cases	Recovered**	Deaths
Meadow Brook Residential Care	28	27	0
Meadowbrook Nursing Center	34	30	0
Meadowlake Estates	84	76	6
Meadowlakes Retirement Village	1	1	0
Medical Park West Rehabilitation	8	5	2
Medicallodges Dewey	4	4	0
Meeker Nursing Center	48	33	14
Memorial Heights Nursing Center	25	17	5
Memorial Nursing Center	25	23	1
Memory Care Center at Emerald	4	3	0
Meridian Nursing Home	16	16	0
Miami Nursing Center, LLC	87	80	3
Mid-Del Skilled Nursing and Therapy	25	22	0
Mitchell Manor	83	81	2
Monroe Manor	11	7	2
Montereau, Inc Assisted Living	9	7	1
Montereau, Inc LTC/SNF	7	7	0
Montevista Rehabilitation and Skilled Care	19	12	2
Mooreland Heritage Manor	21	20	0
Muscogee (Creek) Nation Skilled Nursing Facility	1	1	0
Muskogee Nursing Center	19	11	0
New Hope Retirement & Care Center	3	3	0
Noble Health Care Center	15	14	1

Facility	Cases	Recovered**	Deaths
North County Assisted Living	6	4	1
North County Center for Nursing and Rehabilitation	32	30	2
North Winds Living Center	2	2	0
Northhaven Place	10	8	1
Northwest Nursing Center	3	3	0
Nowata Nursing Center	4	3	0
Oak Hills Living Center	18	16	1
Oakridge Home	11	10	1
Oakridge Nursing Center	58	47	5
Okemah Care Center	1	1	0
Oklahoma Methodist Manor AL	4	4	0
Oklahoma Methodist Manor NH	33	29	2
Oklahoma Veterans Center, Ardmore Division	30	20	8
Oklahoma Veterans Center, Claremore Division	253	182	35
Oklahoma Veterans Center, Clinton Division	142	110	24
Oklahoma Veterans Center, Lawton-Ft. Sill Division	38	29	3
Oklahoma Veterans Center, Norman Division	85	56	24
Oklahoma Veterans Center, Sulfur Division	36	36	0
Oklahoma Veterans Center, Talihina Division	29	24	3
Okmulgee Terrace	1	1	0
Osage Nursing Home, LLC	30	30	0
Oxford Glen at Owasso	25	20	5
Parkhill North Nursing Home	21	16	2

Facility	Cases	Recovered**	Deaths
Parkland Manor	1	1	0
Parkview Pointe Senior Living	1	1	0
Pauls Valley Care Center	1	1	0
Perry Green Valley Nursing Center, LLC	29	28	1
Pleasant Valley Health Care Center	78	61	2
Pocola Health & Rehab	60	56	4
Ponca City Nursing and Rehabilitation	67	60	5
Prairie House Assisted Living & Memory Care	8	4	2
Prairie Pointe at Stroud	10	9	0
Primrose Retirement Community of Shawnee	13	12	0
Primrose Retirement Community of Stillwater	3	3	0
Providence House	8	8	0
Providence Place	1	1	0
Purcell Care Center, LLC	40	36	3
Quail Creek Senior Living	23	18	4
Quail Ridge Living Center, Inc (Colcord, OK)	34	33	1
Quail Ridge Senior Living	26	19	6
Quinton Manor Nursing Home	10	10	0
RT 66 Residential Care Home, LLC	7	4	0
Rainbow Health Care Community: Nursing Home	81	72	5
Rambling Oaks (Norman)	29	24	2
Rambling Oaks Courtyard Assisted Living & Memory Care	9	9	0
Ranch Terrace Nursing Home	21	19	2

Facility	Cases	Recovered**	Deaths
Ranchwood Nursing Center	35	33	1
Reliant Living Center	19	17	1
Reliant Living Center of Del City	3	3	0
River Oaks Skilled Nursing	44	38	2
Riverside Health Services LLC	17	17	0
Robert M Greer Center	1	1	0
Rolling Hills Care Center	26	21	3
Ruth Wilson Hurley Manor	74	62	8
Saint Simeons Episcopal Home	27	25	0
Sand Plum Assisted Living Community	12	11	1
Sand Springs Nursing and Rehabilitation	6	6	0
Seiling Nursing Center	7	5	2
Seminole Care and Rehabilitation Center	88	79	3
Seminole Pioneer Nursing Home	20	20	0
Seminole Place	2	2	0
Senior Star The Brook	3	3	0
Senior Suites Healthcare	11	9	2
Senior Village	11	7	2
Sequoyah East Nursing Center, LLC	14	14	0
Sequoyah Manor	55	48	5
Sequoyah Pointe Living Center	24	20	2
Shady Rest Care Center	27	27	0
Shanoan Springs Nursing and Rehabilitation	62	54	6

Facility	Cases	Recovered**	Deaths
Share Medical Center	5	5	0
Shattuck Nursing Center	5	5	0
Shawn Manor Nursing Home	2	2	0
Shawnee Care Center	35	29	6
Shawnee Colonial Estates Nursing Home	72	64	8
Sherwood Manor Nursing Home	15	11	3
Shiloh Manor	14	13	0
Sienna Extended Care & Rehab	38	36	2
Skiatook Nursing Home	43	37	6
Skyview Nursing Center	3	2	0
Sommerset Neighborhood	23	22	1
South Park East	46	39	2
South Pointe Rehabilitation and Care Center	189	157	23
Southbrook Healthcare, Inc.	35	32	1
Southern Hills Rehabilitation Center	84	70	12
Southern Oaks Care Center	55	42	9
Southern Plaza Assisted Living and Memory Care	30	29	0
Southern Pointe Living Center	42	34	6
Southridge Place	1	1	0
Spanish Cove Housing Authority	15	14	0
Spiro Nursing Home, Inc.	51	50	0
St. Ann's Skilled Nursing and Therapy	85	67	17
St. Katharine Drexel Retirement Center	10	10	0

Facility	Cases	Recovered**	Deaths
Stilwell Nursing Home, LLC	32	26	5
Stonecreek Assisted Living and Memory Care	6	4	2
Storey Oaks	48	45	1
Stroud Health Care Center South	8	8	0
Summers Healthcare, LLC	30	29	0
Sunset Estates of Purcell	83	77	5
Tamarack Retirement Center	18	14	2
Teal Creek Assisted Living & Memory Care	6	6	0
Tealridge Assisted Living	11	11	0
Temple Manor Nursing Home	44	36	7
Ten Oaks Place	11	6	4
The Arbors Assisted Living Center	8	7	0
The Brentwood Senior Living	20	13	1
The Chateau	10	6	2
The Commons	57	56	0
The Commons - AL	2	2	0
The Cottage Extended Care	26	17	6
The Courtyards at Claremore Assisted Living	7	5	1
The Courtyards at Magnolia Creek	9	9	0
The Fountains at Canterbury Health Center	31	27	1
The Gardens	16	14	2
The Gardens at Rivermont	3	3	0
The Golden Rule Home	55	50	1

Facility	Cases	Recovered**	Deaths
The Grand at Bethany Skilled Nursing and Therapy	7	6	0
The Health Center at Concordia	29	27	1
The Health Center at Concordia ALC	8	8	0
The Heaven House Elmwood	1	1	0
The Highlands at Owasso	31	23	5
The King's Daughters & Sons Nursing Home	12	12	0
The Lakes	12	10	1
The Legend at Jefferson's Garden	1	1	0
The Linden at Stonehaven Square	15	9	6
The Living Centre	35	28	4
The Lodge at Brookline	14	12	2
The Mansion at Waterford	21	19	2
The Neighborhoods at Baptist Village of Ada	3	3	0
The Neighborhoods at Baptist Village of Elk City	9	9	0
The Neighborhoods at Baptist Village of Okmulgee	1	1	0
The Nova Center	1	1	0
The Oaks Healthcare Center	27	25	0
The Parke Assisted Living	17	15	2
The Regency Skilled Nursing and Therapy	13	12	0
The Renaissance of Stillwater - Assisted Living	4	4	0
The Springs Skilled Nursing and Therapy	45	31	5
The Timbers Skilled Nursing and Therapy	66	55	7
The Veraden	9	9	0

Facility	Cases	Recovered**	Deaths
The Villages at Southern Hills	81	63	15
The Willows	1	1	0
The Wilshire Skilled Nursing and Therapy	5	5	0
The Wolfe Living Center at Summit Ridge	16	13	1
Tidwell Living Center	1	1	0
Timberwood Assisted Living & Memory Care	1	1	0
Touchmark at Coffee Creek	5	5	0
Town Village Assisted Living	2	2	0
Town of Vici Nursing Home	18	18	0
Tulsa Assisted Living and Memory Care	3	3	0
Tulsa Nursing Center	31	28	1
Tuscany Village Nursing Center	23	20	1
Tuttle Care Center	27	25	2
University Park Skilled Nursing & Therapy	64	55	5
University Village	38	32	4
Van Buren House Assisted Living	2	1	0
Via Christi Village Ponca City	75	71	3
Vian Nursing & Rehab, LLC	22	20	1
Victorian Estates	8	7	1
Village Health Care Center	11	11	0
Village Lodge of Ardmore Village	10	9	1
Village at Oakwood	8	7	1
Village on the Park	40	33	6

Facility	Cases	Recovered**	Deaths
Villagio of Oklahoma City	1	0	1
Wagoner Health & Rehab	42	41	0
Wagoner Health & Rehab Res Care	8	7	0
Walnut Grove Living Center	68	54	12
Warr Acres Nursing Center	20	18	1
Washita Valley Living Center	34	31	3
Weatherwood Assisted Living and Memory Care	10	10	0
Wellington Parke, LLC	4	4	0
West Wind Assisted Living	21	20	1
Westbrook Gardens	6	5	1
Westbrook Healthcare, Inc	19	17	2
Westhaven Nursing Home	77	70	2
Westview Cottages	33	30	0
Wewoka Healthcare Center	12	12	0
Whispering Oaks	3	3	0
Wildewood Skilled Nursing and Therapy	6	5	1
Wildwood Care Center, Inc	26	24	2
Wilkins Health and Rehabilitation Community	20	19	0
Willow Creek Health Care	2	1	0
Willow Haven Nursing Home	31	23	6
Willow Park Health Care Center	66	55	7
Willow Place	2	2	0
Willowood at Mustang Assisted Living and Memory Care	7	7	0

Facility	Cases	Recovered**	Deaths
Wilson Nursing Center	46	38	6
Windridge Nursing and Rehabilitation Center	14	11	2
Windsor Hills Nursing Center	6	5	1
Woodland Park Home, Inc	6	5	0
Woodlands Skilled Nursing & Therapy	3	3	0
Woodview Home, Inc.	18	18	0
Woodward Skilled Nursing and Therapy	32	28	3
York Manor Nursing Home	43	39	2
Zarrow Pointe	14	10	2
Total	12,484	10,767	1,110

^{**}Recovered: Currently not hospitalized or deceased and 14 days after onset/report.

ACKNOWLEDGEMENT

The weekly report is made by possible through the efforts of county and city public health and healthcare professionals.

NOTES

Every effort is made to ensure accuracy and the data is up-to-date for the time period reported.

For daily updates on COVID-19, please visit https://coronavirus.health.ok.gov/

DISCLAIMER

The purpose of publishing aggregated statistical COVID-19 data through the OSDH Dashboard, the Executive Order Report, and the Weekly Epidemiology and Surveillance Report is to support the needs of the general public in receiving important and necessary information regarding the state of the health and safety of the citizens of Oklahoma. These resources may be used only for statistical purposes and may not be used in any way that would determine the identity of any reported cases.