OKLAHOMA COVID-19 WEEKLY REPORT

Weekly Epidemiology and Surveillance Report April 4 – April 10, 2021



DEATHS

PURPOSE To provide up-to-date weekly epidemiological data on COVID-19 in Oklahoma.

SNAPSHOT

| | April 4 – 10 | Change ¹ | Total |
|------------------------------|--------------|---------------------|---------|
| Cases | 3,733 | 72.0% | 443,756 |
| Recovered cases ² | 3,627 | 248.1% | 427,029 |
| Deaths ³ | 28 | N/A | 6,697 |

^{1.} Change from the week of March 28- April 3, 2021.

| Persons aged 50 and over | Females | Persons aged 50 and over | Males |
|--------------------------------|----------------------------|--------------------------------|-----------------------------|
| 34% of <u>cases</u> | 53% of <u>cases</u> | 96% of <u>deaths</u> | 56% of <u>deaths</u> |

CASES

KEY POINTS

- 3,733 cases were reported in the past week
 72.0% increase from the week before (Mar 28– Apr 3)
- 28 deaths were reported in the past week
- 25,497 (5.8%) cases have been hospitalized
- 3,856,357 specimens have been tested in total
- 1,964,618 vaccine doses have been administered in total

- The average age of cases was 41 years and average age of individuals who died was 75 years
- The youngest case was less than a year old and the oldest case was 100+ years
- The youngest individual to die from COVID-19 was less than 15 years and the oldest was 100+ years

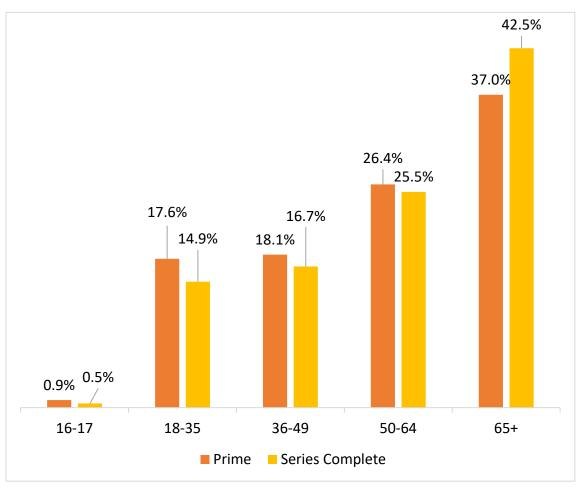
^{2.} Currently not hospitalized or deceased and 14 days after onset/report.

^{3.} Death count reported for the week March 28-April 3 included a large increase due to reconciliation efforts that have been undertaken to resolve the discrepancy in deaths reported in the state disease investigation system and those reported through Vital Records over the past year.

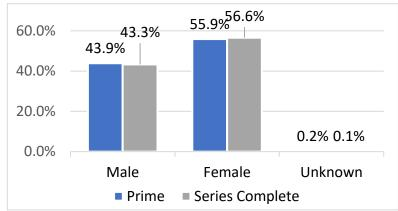
COVID- 19 VACCINE DATA BY TOTAL AND KEY METRICS

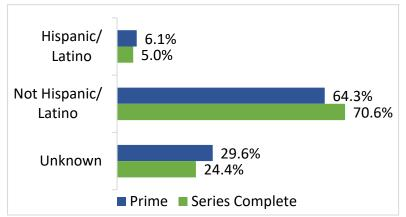
| | April 6- April 12 | Total Number |
|--------------------|-------------------|--------------|
| Doses Administered | 173,547 | 1,964,618 |
| - Prime | 58,910 | 1,144,104 |
| - Boost | 114,637 | 820,514 |

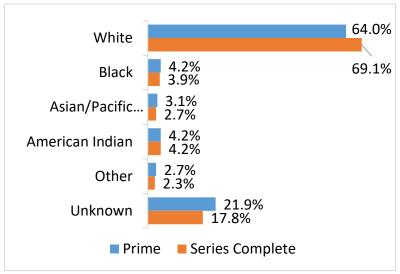
Doses administered amount does not include doses administered by federal entities in Oklahoma.



Source: COVID-19 Vaccination Reporting Specification Dataset Oklahoma State Immunization Information System (OSIIS). Data reflect information entered as of 11:59PM 4/12/2021





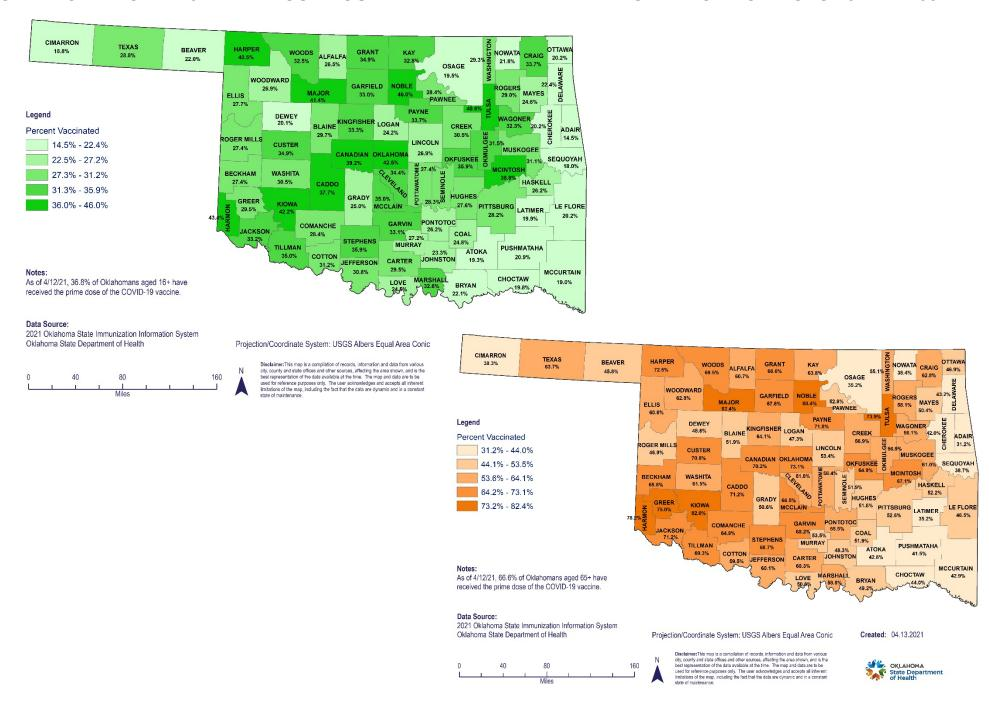


COVID- 19 VACCINE DATA

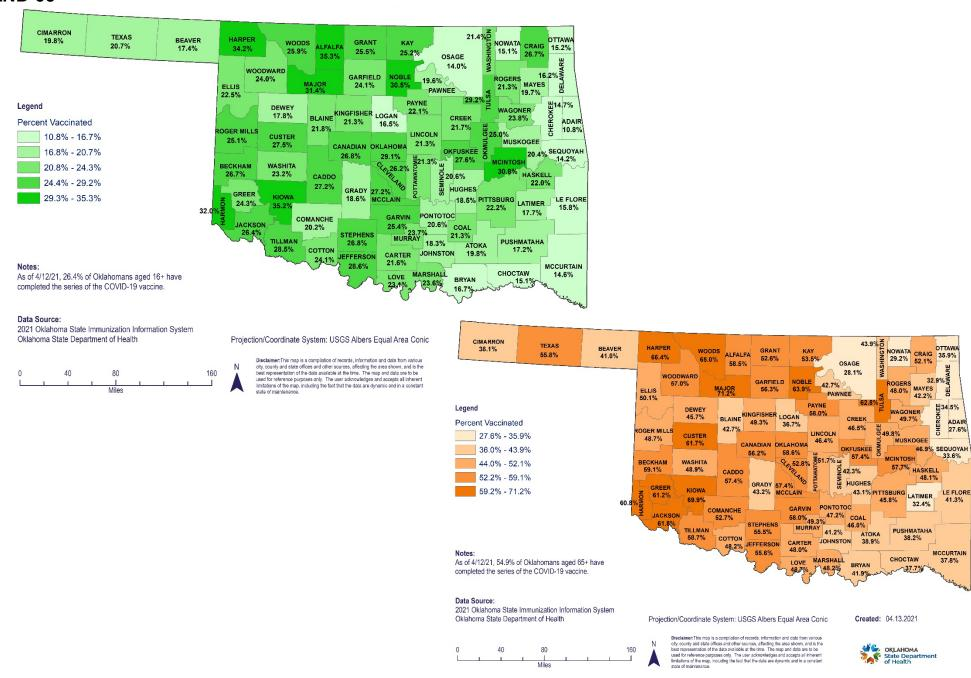
| Demographic Summary | Total Population ≥16 years of age | People who received Prime Dose | People who have Completed the Series |
|---------------------|--------------------------------------|-----------------------------------|---|
| Oklahoma | 3,110,214 | 1,144,104 (36.8%) | 820,514 (26.4%) |
| Gender | | • | • |
| Male | 1,528,522 (49.1%) | 502,629 (32.9%) | 355,143 (23.2%) |
| Female | 1,582,692 (50.9%) | 639,185 (40.4%) | 464,225 (29.3%) |
| Unknown | - | 2,290 | 1,146 |
| Age Group | | | |
| 16-17 | 105,481 (3.4%) | 10,787 (10.2%) | 3,848 (3.6%) |
| 18-35 | 976,999 (31.4%) | 201,292 (20.6%) | 122,037 (12.5%) |
| 36-49 | 675,766 (21.7%) | 207,566 (30.7%) | 137,077 (20.3%) |
| 50-64 | 716,836 (23%) | 301,578 (42.1%) | 209,020 (29.2%) |
| 65+ | 635,132 (20.4%) | 422,847 (66.6%) | 348,524 (54.9%) |
| Race | | | |
| White | 2,366,465 (76.1%) | 731,965 (30.9%) | 566,672 (23.9%) |
| Black | 236,099 (7.6%) | 47,997 (20.3%) | 32,284 (13.7%) |
| Asian/PI | 82,291 (2.6%) | 35,392 (43.0%) | 21,979 (26.7%) |
| American Indian | 281,001 (8.7%) | 47,544 (17.5%) | 34,807 (12.8%) |
| Other | 154,358 (5%) | 30,345 (19.7%) | 18,736 (12.1%) |
| Unknown | - | 250,861 | 146,036 |
| Ethnicity | | | |
| Hispanic | 286,504 (9.2%) | 69,370 (24.2%) | 40,637 (14.2%) |
| Not Hispanic | 2,823,710 (90.8%) | 736,125 (26.1%) | 579,344 (20.5%) |
| Unknown | - | 338,609 | 200,533 |

Data Source: 1.Single-race Population Estimates, United States, 2010-2019. July 1st resident population by state, age, sex, single-race, and Hispanic origin, on CDC WONDER Online Database. Vintage 2019 estimates released by U.S. Census Bureau on June 25, 2020 COVID-19 2. Vaccination Reporting Specification (CVRS) Dataset - Oklahoma State Immunization Information System (OSIIS); Data reflect information entered as of 11:59PM 4/12/2021

OKLAHOMA COVID-19 PRIME DOSE COUNTY LEVEL VACCINE ADMINISTRATION FOR AGES 16+ AND 65+



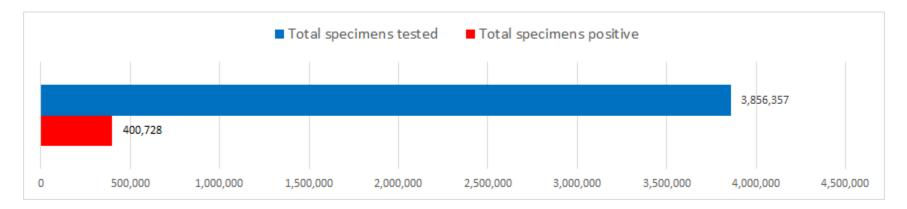
OKLAHOMA COVID-19 SERIES COMPLETE COUNTY LEVEL VACCINE ADMINISTRATION FOR AGES 16+ AND 65+



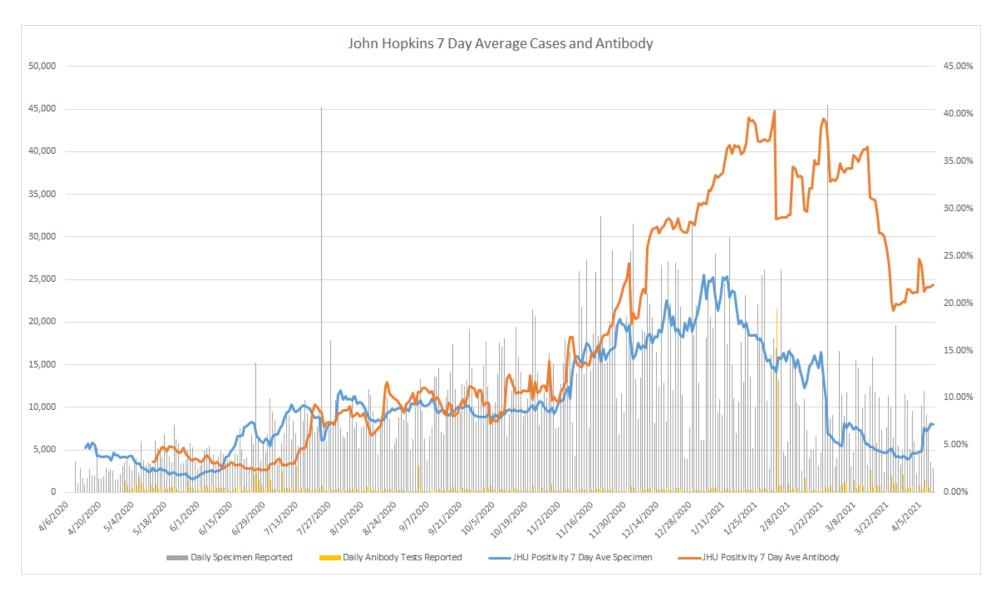
DISEASE TESTING

| | Apr 4 – Apr 10 | Total Number |
|----------------------------|----------------|--------------|
| Specimens tested, count | 49,925 | 3,856,357 |
| Specimens positive, count | 1,445 | 400,728 |
| Percent positive | 2.9% | 10.4% |
| Johns Hopkins positivity % | 7.2% | 11.4% |
| Antibody tested, count | 3,884 | 176,746 |
| Antibody positive, count | 852 | 29,455 |
| Antibody percent positive | 21.9% | 16.7% |

Source: This data is obtained outside of individual case data reported to the OSDH Acute Disease Service and comes from a daily survey of state and private laboratories and facilities that are performing Covid-19 testing. Note: Specimen counts may not reflect unique individuals.



JOHNS HOPKINS 7 DAY AVERAGE POSITIVITY RATE FOR SPECIMEN AND ANTIBODY CASES



Oklahoma, April 10, 2021

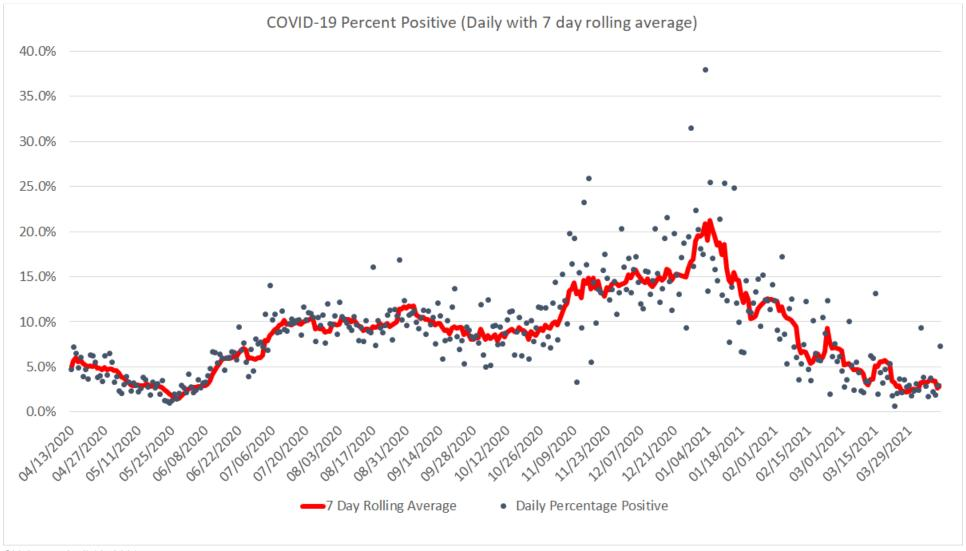
Source: This data is obtained outside of individual case data reported to the OSDH Acute Disease Service and comes from a daily survey of state and private laboratories and facilities that are performing Covid-19 testing.

Note: On July 24, 2020 fourteen labs began reporting to OSDH that had been testing since May 18, 2020.

Note: On February 3, 2021 a laboratory conducting a large amount of anti-body testing began reporting to OSDH.

Note: On February 3, 2021 fifteen labs halted reporting to OSDH; those same fifteen labs resumed reporting on February 24, 2021 aggregately.

COVID-19 TESTS DAILY PERCENT POSITIVE WITH 7 DAY ROLLING AVERAGE



Oklahoma, April 10, 2021

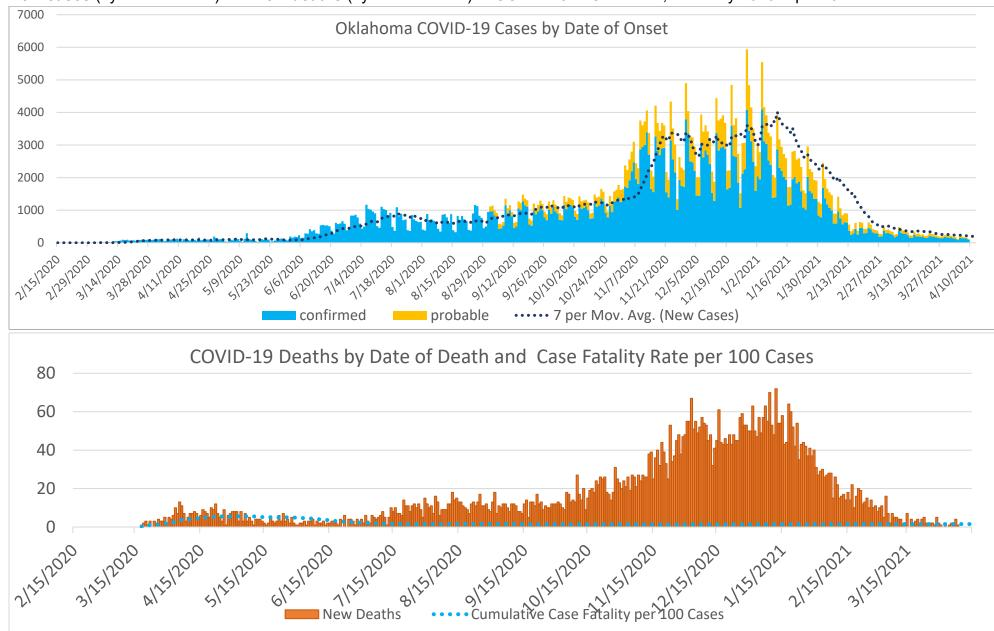
Source: This data is obtained outside of individual case data reported to the OSDH Acute Disease Service and comes from a daily survey of state and private laboratories and facilities that are performing Covid-19 testing.

EPIDEMIOLOGICAL ESTIMATES

| | Estimate | Notes / Interpretation |
|--|-----------------------------------|---|
| Cases | | |
| Cumulative incidence* | 11,254.0 (per 100,000 persons) | From March 7, 2020 to April 10, 2021 there were about 11,254 (per 100,000) new cases of COVID-19 in Oklahoma. |
| Absolute change in cumulative incidence from previous week | 39.6 (per 100,000 persons) | Compared to March 28 – April 3 there were 39.6 (per 100,000) more cases of COVID-19 reported in Oklahoma during the past week (April 4– April 10). |
| Disease Severity | | |
| Case-fatality risk (crude) | 1.5% | The estimate is not adjusted for the lag time from reporting to death (i.e., delay between the time someone dies and the time their death is reported). The fatality estimate could be lower due to cases that were undiagnosed or had milder symptoms. |
| Cumulative Hospitalization rate (overall) | 646.6 (per 100,000 persons) | About 646 people per 100,000 have ever been hospitalized for COVID-19 during this outbreak. |

CASES AND DEATHS

New cases (by date of onset) and new deaths (by date of death) of COVID-19 in Oklahoma, February 2020–April 2021



Please note the different axes for new cases (top—from 0 to 7,000 for new cases) and new deaths (bottom—from 0 to 80 for new deaths). Additionally, a 7-day lag has been applied to the COVID-19 case trend line based on information.

DEMOGRAPHIC INFORMATION AS OF APRIL 10, 2021

| | Cases | | | aths | Cumulative | Cumulative |
|----------------------------------|---------|------------------|------------------------|--------|-----------------------------|-----------------------------|
| | count | (%) ¹ | count (%) ¹ | | Incidence Rate ² | Mortality Rate ² |
| Oklahoma | 443,7 | 56 | 6, | 697 | 11,254.0 | 169.8 |
| Gender | | | | | | |
| Male | 209,328 | (47.2) | 3,753 | (56.0) | 10,718.0 | 192.2 |
| Female | 234,428 | (52.8) | 2,944 | (44.0) | 11,780.1 | 147.9 |
| Unknown | 0 | (0.0) | - | (0.0) | | |
| Age group | | | | | | |
| Under 1- 4 | 8,546 | (1.9) | - | (0.0) | 3,281.5 | - |
| 5-14 | 31,390 | (7.1) | 2 | (0.0) | 5,835.6 | 0.4 |
| 15-24 | 77,907 | (17.6) | 6 | (0.1) | 14,485.4 | 1.1 |
| 25-34 | 73,400 | (16.5) | 41 | (0.6) | 13,512.1 | 7.5 |
| 35-44 | 70,586 | (15.9) | 105 | (1.6) | 14,393.9 | 21.4 |
| 45-54 | 62,650 | (14.1) | 328 | (4.9) | 13,610.4 | 71.3 |
| 55-64 | 55,957 | (12.6) | 891 | (13.3) | 11,340.1 | 180.6 |
| 65-74 | 36,050 | (8.1) | 1,694 | (25.3) | 10,051.7 | 472.3 |
| 75-84 | 18,817 | (4.2) | 1,880 | (28.1) | 10,024.5 | 1,001.5 |
| 85+ | 8,448 | (1.9) | 1,750 | (26.1) | 11,541.6 | 2,390.8 |
| Unknown | 5 | (0.0) | | | | |
| Race | | | | | | |
| American Indian or Alaska Native | 42,909 | (9.7) | 586 | (8.8) | 13,968.5 | 190.8 |
| Asian or Pacific Islander | 8,220 | (1.9) | 76 | (1.1) | 9,282.6 | 85.8 |
| Black or African American | 24,332 | (5.5) | 423 | (6.3) | 8,458.0 | 147.0 |
| Multiracial/Other | 15,031 | (3.4) | 180 | (2.7) | 3,632.8 | 43.5 |
| White | 252,835 | (57.0) | 4,895 | (73.1) | 8,884.2 | 172.0 |
| Unknown | 100,429 | (22.6) | 537 | (8.0) | | |
| Ethnicity | | | | | | |
| Hispanic or Latino | 44,877 | (10.1) | 343 | (5.1) | 10,458.9 | 79.9 |
| Not Hispanic or Latino | 279,697 | (63.0) | 5,594 | (83.5) | 7,959.5 | 159.2 |
| Unknown/Other | 119,182 | (26.9) | 760 | (11.3) | | |

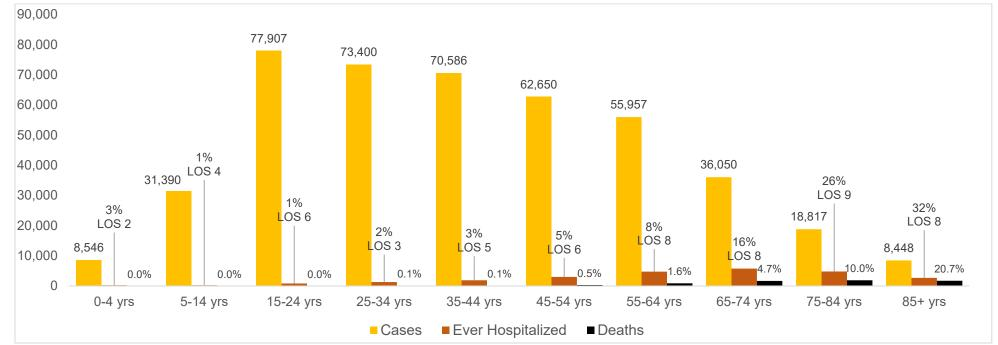
Percentages may not add up to 100 due to rounding.
 Rate per 100,000 population

AGE DISTRIBUTION OF NEW CASES/DEATHS FROM APRIL 4 - 10

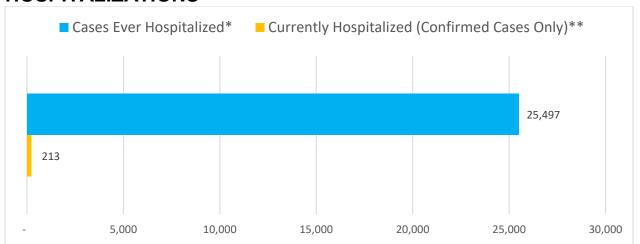
| Age group | New Cases | Percentage | New Deaths | Percentage |
|------------|-----------|------------|------------|------------|
| Under 1- 4 | 65 | 1.7% | 0 | 0.0% |
| 5-14 | 306 | 8.2% | 0 | 0.0% |
| 15-24 | 837 | 22.4% | 0 | 0.0% |
| 25-34 | 794 | 21.3% | 0 | 0.0% |
| 35-44 | 577 | 15.5% | 1 | 3.6% |
| 45-54 | 446 | 12.0% | 2 | 7.1% |
| 55-64 | 420 | 11.3% | 4 | 14.3% |
| 65-74 | 186 | 5.0% | 8 | 28.6% |
| 75-84 | 60 | 1.6% | 7 | 25.0% |
| 85+ | 41 | 1.1% | 6 | 21.4% |

CHMILLATIVE CASES DEDCENT HOSDITALIZED AVEDAGE LENGTH OF STAV (EER CASES) AND

CUMULATIVE CASES, PERCENT HOSPITALIZED, AVERAGE LENGTH OF STAY (FEB CASES) AND DEATHS BY AGE GROUP



HOSPITALIZATIONS

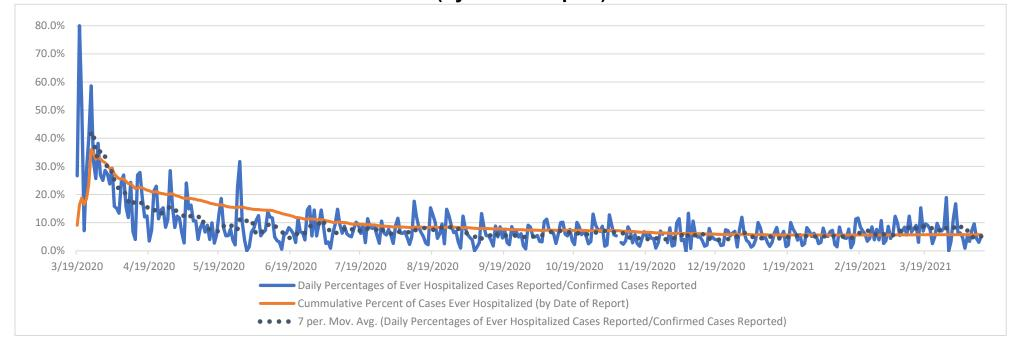


25,497 Ever Hospitalized Cases (includes discharged, deceased, currently hospitalized and recovered).

Average age of cases hospitalized: 62.3

Average age of cases not hospitalized: 39.2

PERCENT OF CASES EVER HOSPITALIZED (by date of report)



Source: OSDH Acute Disease Registry

^{*}Ever hospitalized includes discharged, deceased, currently hospitalized and recovered as of 04/10/2021.

^{**}Source OSDH Beds Survey. Note, facility response rate of 88% on 04/13/2021. This total reflects all cases as reported by Acute, Focus, Rehabilitation and Tribal facilities that responded to the survey on this date.

.....

AT-RISK SETTINGS

HEALTHCARE & NON-HEALTHCARE

| Status | Non-Healthcare Worker count (%) | Healthcare Worker count (%) |
|-----------|---------------------------------------|-----------------------------------|
| Active | 9,830 (2.3) | 200 (1.3) |
| Deceased | 6,645 (1.6) | 52 (0.3) |
| Recovered | 411,545 (96.2) | 15,484 (98.4) |
| Total | 428,020 | 15,736 |

CORRECTIONAL FACILITIES¹

| Cases (%) Deaths (%) | | | |
|----------------------|--------------|-----------|--|
| Inmates | 4,894 (76.8) | 44 (89.8) | |
| Staff | 1,482 (23.2) | 5 (10.2) | |
| Total | 6,376 | 49 | |

¹Correctional facilities include prisons, jails, and juvenile detention center

LONG TERM CARE (LTC) FACILITIES²

| | Cases (%) | Deaths (%) |
|-----------|--------------|--------------|
| Residents | 8,299 (62.7) | 1,563 (99.0) |
| Staff | 4,936 (37.3) | 16 (1.0) |
| Total | 13,235 | 1,579 |

²Long term care facility or nursing home.

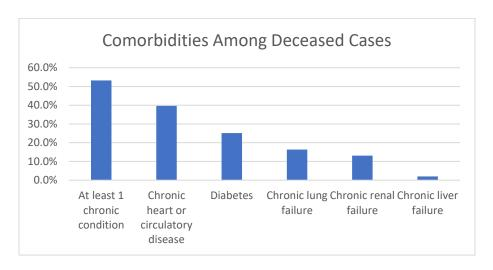
Detailed counts of LTC Cases by County and Facility can be found at the end of this report.

.....

COMORBIDITIES AMONG DECEASED CASES

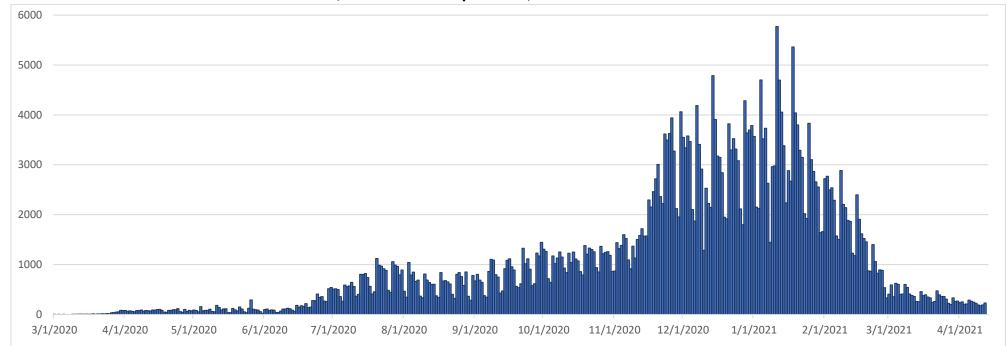
| Comorbidities | Number (%) |
|---|--------------|
| At least 1 chronic condition ⁴ | 3,566 (53.2) |
| Chronic heart or circulatory disease | 2,657 (39.7) |
| Diabetes | 1,682 (25.1) |
| Chronic lung failure | 1,095 (16.4) |
| Chronic renal failure | 876 (13.1) |
| Chronic liver failure | 136 (2.0) |

⁴Chronic conditions include chronic heart or circulatory disease, diabetes, chronic lung failure, chronic liver failure and renal failure.



RECOVERED CASES

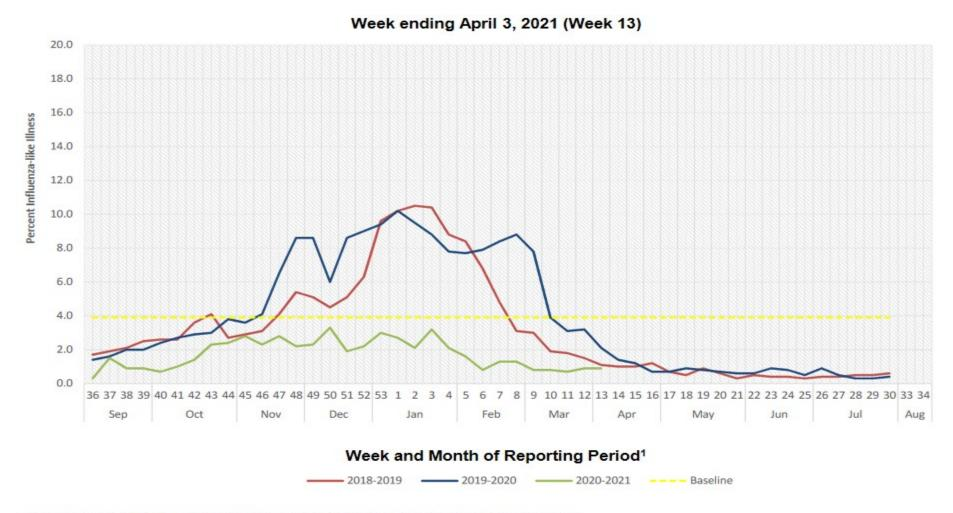
Distribution of recovered cases of COVID-19, March 2020 - April 2021, Oklahoma



Note: A recovered case is an individual currently not hospitalized or deceased AND 14 days after the onset of symptoms

SYMPTOMS CRITERIA

WEEKLY PERCENT OF INFLUENZA-LIKE ILLNESS BASED ON TOTAL PATIENT VISITS TO SENTINEL CLINICIANS, OKLAHOMA VIRAL RESPIRATORY ILLNESS SURVEILLANCE SYSTEM, 2018-2021



¹These units correspond to the number of weeks in a year and allow for a comparison between multiple seasons.

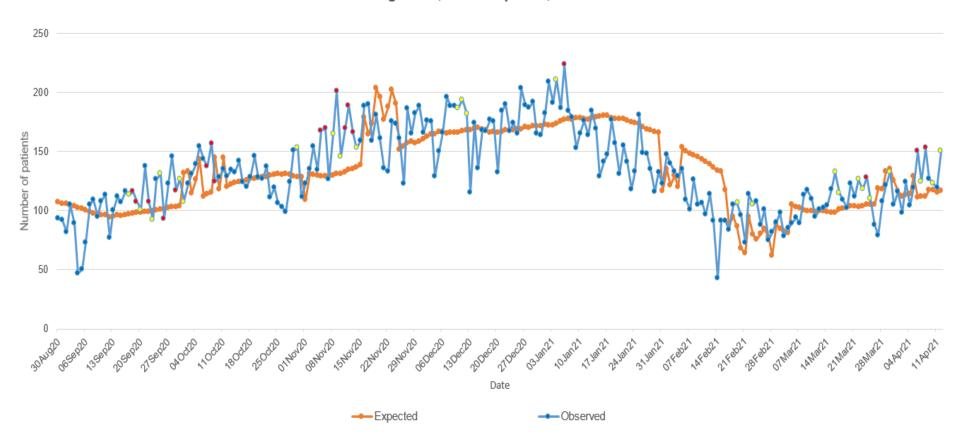
Interpretation: Data on Influenza-Like Illness (ILI) was unchanged at 0.9% of outpatient visits exhibiting fever with cough or sore throat. This week's value of 0.9% is below Oklahoma's baseline ILI of 3.9%.

Note: Data current up to week ending April 3, 2021 (Week 13).

Source: https://oklahoma.gov/content/dam/ok/en/health/health2/aem-documents/prevention-and-preparedness/acute-disease-service/disease-information/flu-view

COVID-19 RELATED EMERGENCY DEPARTMENT VISITS

Oklahoma State Syndromic Surveillance of COVID-19 related ED Visits August 30, 2020 – April 12, 2021

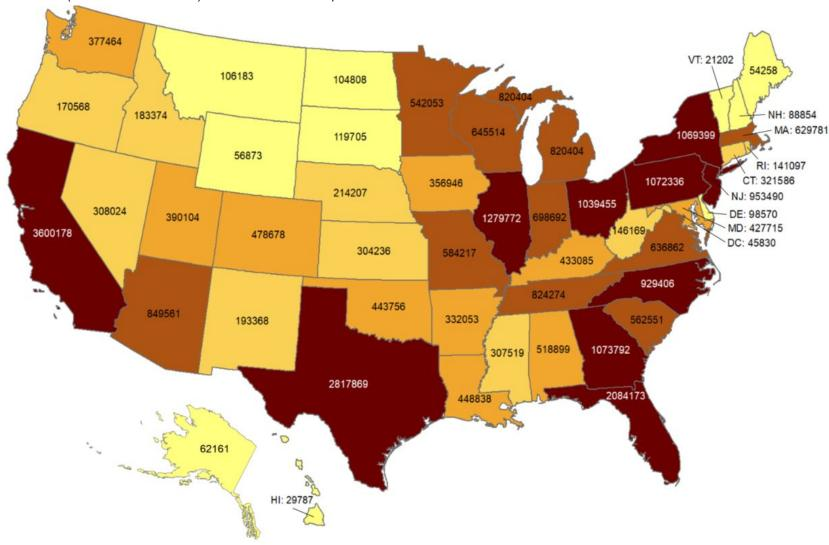


Interpretation: Data from syndromic surveillance shows that the number of COVID-19 related emergency department visits was significantly higher than the expected range on two days within the past 2 weeks as indicated by the red dots on the observed line.

OKLAHOMA IN COMPARISON

Total number of reported COVID-19 cases

Oklahoma ranks **24** (out of all States and DC) in the total number of reported COVID-19 cases in the US.

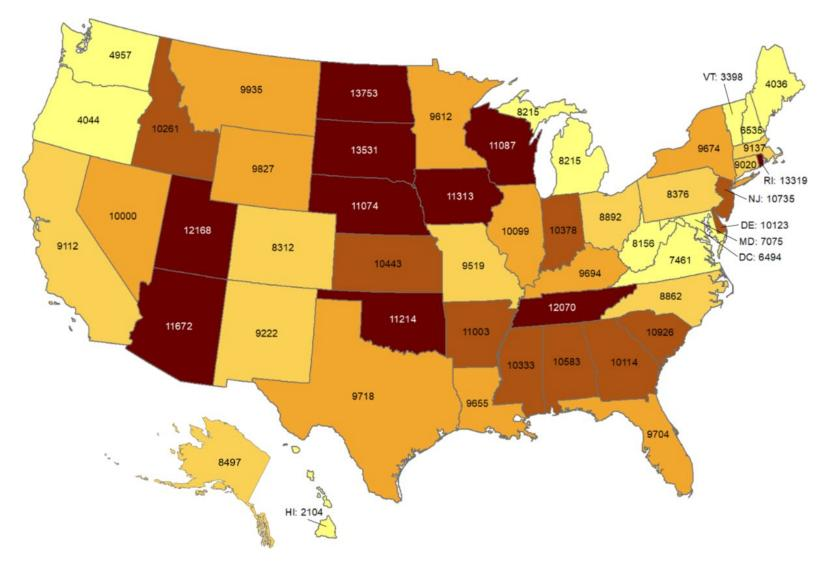


Data from CDC. Available at https://www.cdc.gov/covid-data-tracker/index.html
Data as of April 12, 2021

NOTE: CDC numbers include both Confirmed and Probable cases.

Cumulative incidence of reported COVID-19 cases

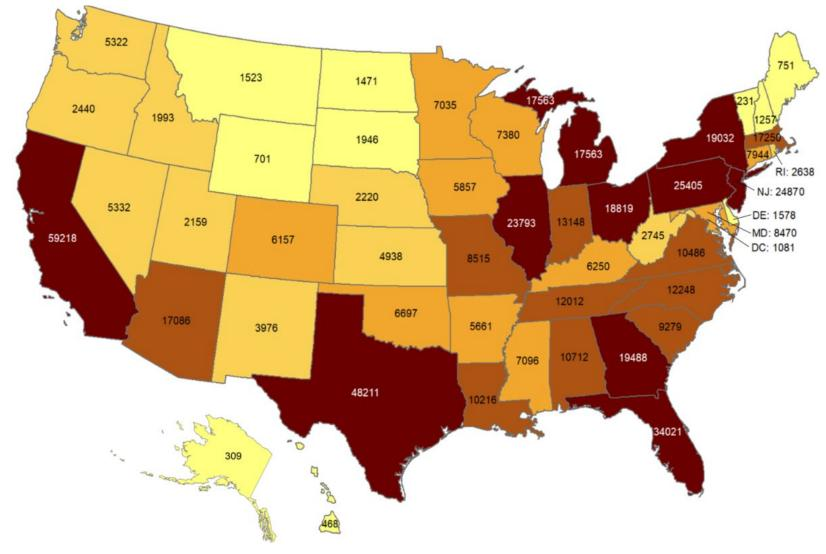
Oklahoma ranks **8** (out of all States and DC) in the cumulative incidence (per 100,000 persons) of reported COVID-19 cases in the US.



Data from CDC. Available at https://www.cdc.gov/covid-data-tracker/index.html Data as of April 12, 2021

Total number of reported COVID-19 deaths

Oklahoma ranks **26** (out of all States and DC) in the total number of reported COVID-19 deaths in the US.

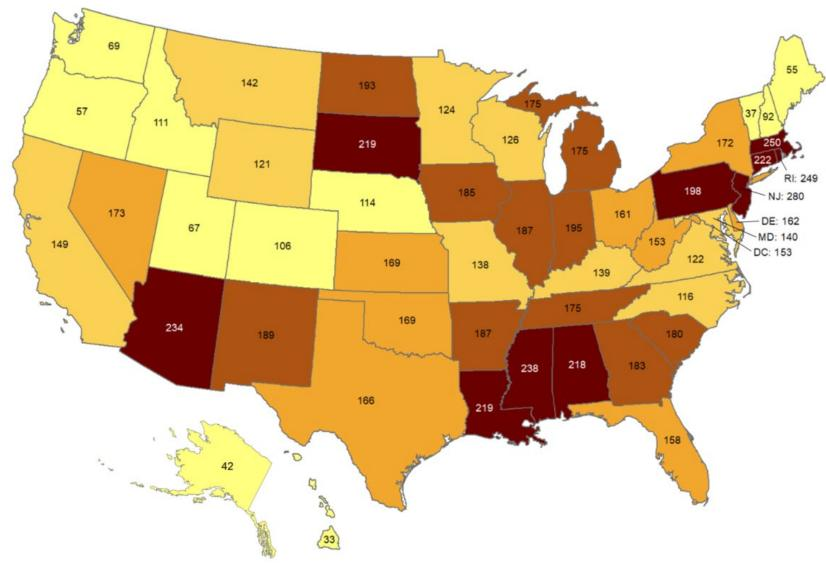


Data from CDC. Available at https://www.cdc.gov/covid-data-tracker/index.html
Data as of April 12, 2021

NOTE: CDC numbers include both Confirmed and Probable cases.

Cumulative death rate of reported COVID-19 cases

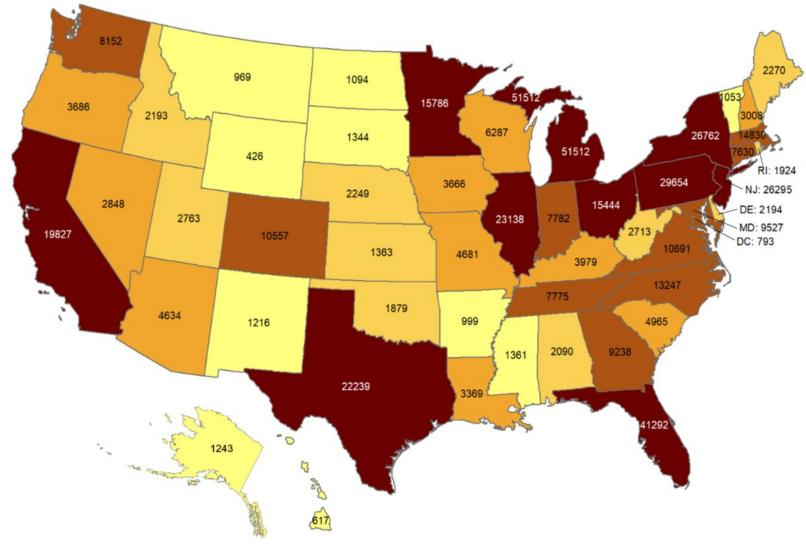
Oklahoma ranks 23 (out of all States and DC) in the cumulative death rate (per 100,000 persons) of reported COVID-19 cases in the US.



Data from CDC. Available at https://www.cdc.gov/covid-data-tracker/index.html Data as of April 12, 2021

Total number of reported COVID-19 cases in last 7 days

Oklahoma ranks **39** (out of all States and DC) in the total number of reported COVID-19 cases in the last 7 days.



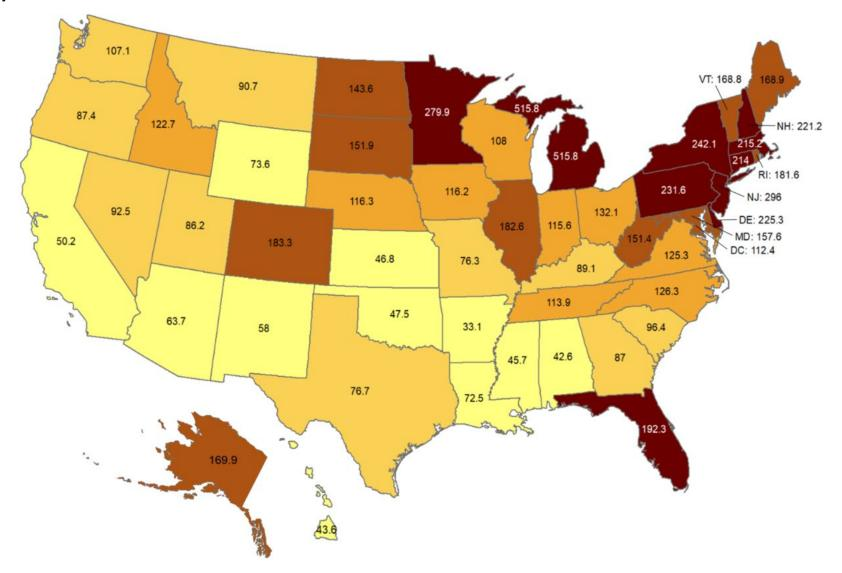
Data from CDC. Available at https://www.cdc.gov/covid-data-tracker/index.html

Data as of April 12, 2021

NOTE: CDC numbers include both Confirmed and Probable cases. Total new cases reported April 6, 2021 – April 12, 2021.

Cumulative incidence of reported COVID-19 cases in last 7 days

Oklahoma ranks **46** (out of all States and DC) in the cumulative incidence (per 100,000 persons) of reported COVID-19 cases in the last 7 days.

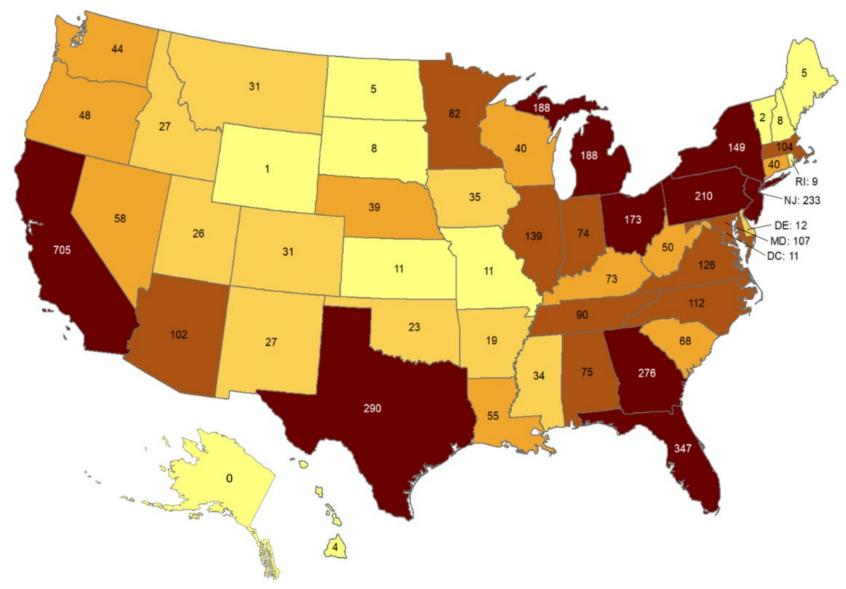


Data from CDC. Available at https://www.cdc.gov/covid-data-tracker/index.html Data as of April 12, 2021

NOTE: Totals per 100,000 people in the last 7 days are calculated as the 7-day moving average of new cases or deaths (April 12+ 6 preceding days divided by 7) per 100,000 people using the U.S. Census Bureau, 2019.

Total number of reported COVID-19 deaths in last 7 days

Oklahoma ranks 37 (out of all States and DC) in the total number of reported COVID-19 deaths in the last 7 days.

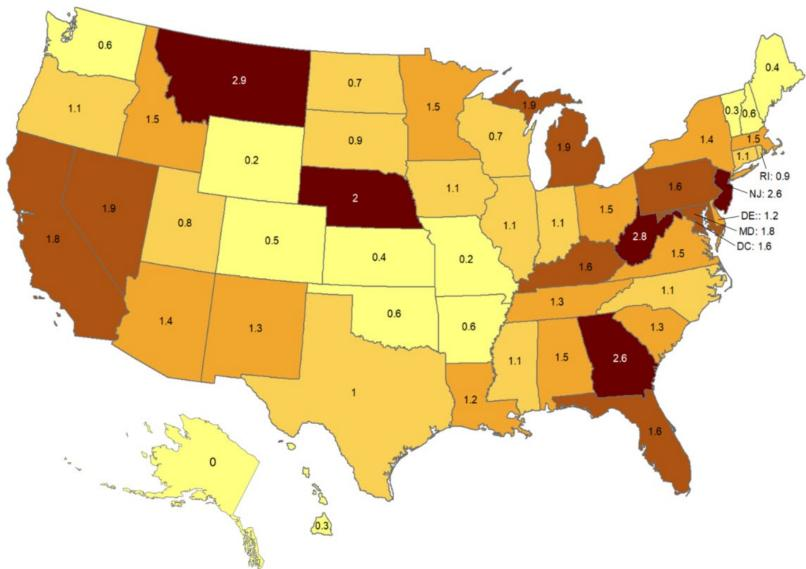


Data from CDC. Available at https://www.cdc.gov/covid-data-tracker/index.html Data as of April 12, 2021

NOTE: CDC numbers include both Confirmed and Probable cases. Total new cases reported April 6, 2021 – April 12, 2021.

Cumulative death rate of reported COVID-19 cases in last 7 days

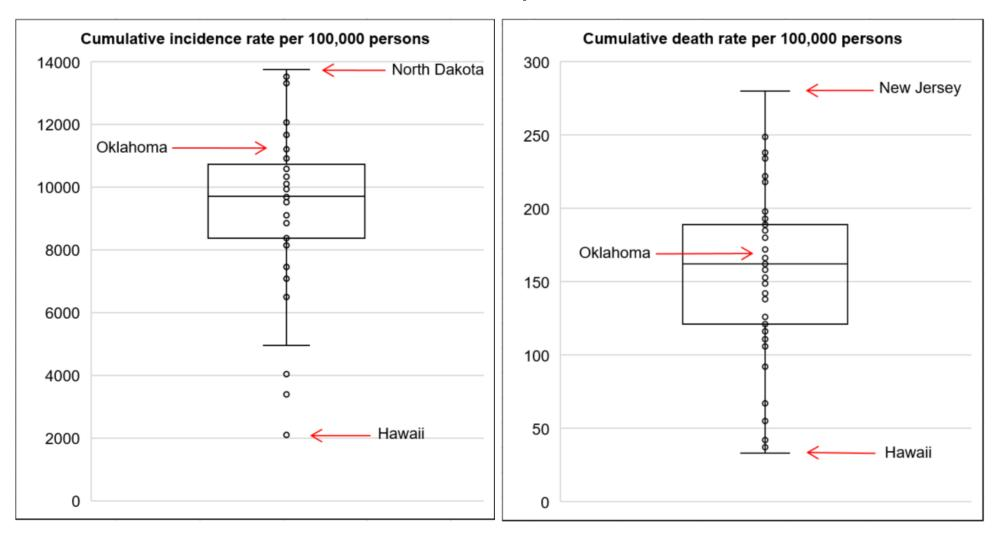
Oklahoma ranks **40** (out of all States and DC) in the cumulative death rate (per 100,000 persons) of reported COVID-19 cases in the last 7 days.



Data from CDC. Available at https://www.cdc.gov/covid-data-tracker/index.html Data as of April 12, 2021

NOTE: Totals per 100,000 people in the last 7 days are calculated as the 7-day moving average of new cases or deaths (April 12, 2021 + 6 preceding days divided by 7) per 100,000 people using the U.S. Census Bureau, 2019.

Cumulative incidence and cumulative death rate of reported COVID-19 cases



Interpretation: Oklahoma has cumulative incidence rate that is **above the 75**th **percentile** of the US and cumulative death rate that is between 50th and 75th percentile of the US.

......

OKLAHOMA EXCESS DEATH ANALYSIS

- + indicates observed count above threshold
- Predicted number of deaths from all causes
- upper bound threshold for excess deaths

Weekly number of deaths (from all causes)

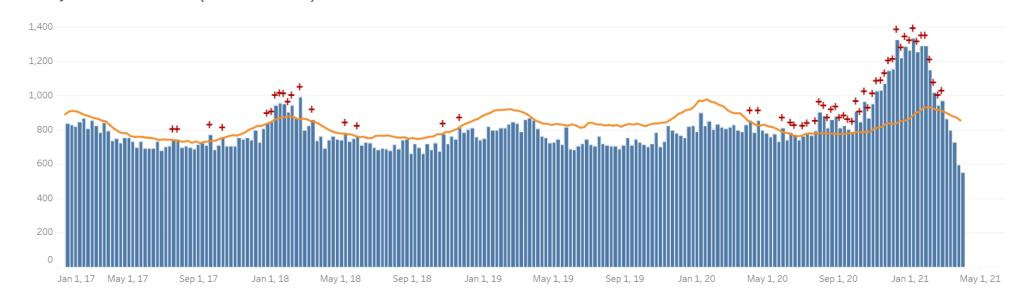


Figure notes: Contains data up to the week-ending date of March 27, 2021. Data in recent weeks are incomplete. Only 60% of the death records are submitted to NCHS within 1-days of the date of death, and completeness varies by jurisdiction.

Source: CDC, National Center for Health Statistics, https://www.cdc.gov/nchs/nvss/vsrr/covid19/excess_deaths.htm#dashboard, April 13, 2021 12PM

COVID-19 LTC OR NURSING HOME ASSOCIATED CASES BY COUNTY

Status as of 7:00 AM April 13, 2021

Data are preliminary and are subject to change as cases are processed.

| County of Residence | Cases | Recovered** | Deaths |
|---------------------|-------|-------------|--------|
| Adair | 39 | 30 | 6 |
| Alfalfa | 11 | 11 | 0 |
| Atoka | 91 | 83 | 6 |
| Beaver | 21 | 17 | 3 |
| Beckham | 166 | 142 | 16 |
| Blaine | 53 | 48 | 3 |
| Bryan | 180 | 144 | 18 |
| Caddo | 172 | 142 | 21 |
| Canadian | 234 | 209 | 16 |
| Carter | 175 | 139 | 29 |
| Cherokee | 158 | 127 | 25 |
| Choctaw | 107 | 98 | 6 |
| Cleveland | 759 | 619 | 114 |
| Coal | 72 | 60 | 8 |
| Comanche | 244 | 187 | 27 |
| Cotton | 51 | 42 | 9 |
| Craig | 46 | 41 | 3 |
| Creek | 244 | 216 | 22 |
| Custer | 239 | 186 | 46 |

| County of Residence | Cases | Recovered** | Deaths |
|---------------------|-------|-------------|--------|
| Delaware | 236 | 187 | 41 |
| Dewey | 18 | 17 | 1 |
| Ellis | 7 | 7 | 0 |
| Garfield | 287 | 252 | 28 |
| Garvin | 90 | 81 | 7 |
| Grady | 223 | 186 | 31 |
| Grant | 15 | 14 | 1 |
| Greer | 57 | 47 | 7 |
| Harmon | 56 | 55 | 1 |
| Harper | 3 | 2 | 1 |
| Haskell | 58 | 50 | 5 |
| Hughes | 34 | 32 | 1 |
| Jackson | 118 | 88 | 20 |
| Jefferson | 29 | 25 | 3 |
| Johnston | 34 | 29 | 5 |
| Kay | 206 | 177 | 24 |
| Kingfisher | 120 | 102 | 14 |
| Kiowa | 47 | 36 | 9 |
| Latimer | 44 | 35 | 6 |
| Le Flore | 256 | 235 | 16 |
| Lincoln | 141 | 115 | 24 |
| Logan | 155 | 128 | 18 |
| Love | 31 | 27 | 2 |

| County of Residence | Cases | Recovered** | Deaths |
|---------------------|-------|-------------|--------|
| Major | 78 | 65 | 11 |
| Marshall | 32 | 30 | 1 |
| Mayes | 121 | 109 | 5 |
| McClain | 156 | 139 | 14 |
| McCurtain | 100 | 73 | 19 |
| McIntosh | 126 | 103 | 11 |
| Murray | 58 | 55 | 2 |
| Muskogee | 413 | 323 | 44 |
| Noble | 157 | 152 | 3 |
| Nowata | 80 | 78 | 1 |
| Okfuskee | 41 | 39 | 1 |
| Oklahoma | 1,932 | 1,613 | 242 |
| Okmulgee | 95 | 92 | 1 |
| Osage | 113 | 99 | 13 |
| Ottawa | 251 | 225 | 20 |
| Pawnee | 109 | 86 | 20 |
| Payne | 152 | 138 | 8 |
| Pittsburg | 326 | 286 | 32 |
| Pontotoc | 73 | 60 | 7 |
| Pottawatomie | 225 | 199 | 21 |
| Pushmataha | 44 | 39 | 5 |
| Roger Mills | 3 | 1 | 1 |
| Rogers | 449 | 335 | 69 |

| County of Residence | Cases | Recovered** | Deaths |
|---------------------|--------|-------------|--------|
| Seminole | 163 | 149 | 7 |
| Sequoyah | 104 | 87 | 12 |
| Stephens | 250 | 230 | 17 |
| Texas | 70 | 60 | 9 |
| Tillman | 32 | 29 | 2 |
| Tulsa | 1,491 | 1,170 | 262 |
| Wagoner | 176 | 153 | 18 |
| Washington | 345 | 288 | 44 |
| Washita | 43 | 38 | 2 |
| Woods | 39 | 34 | 5 |
| Woodward | 61 | 54 | 7 |
| Total | 13,235 | 11,099 | 1,579 |

^{**}Recovered: Currently not hospitalized or deceased and 14 days after onset/report.

COVID-19 LTC OR NURSING HOME ASSOCIATED CASES BY FACILITY

Status as of 7:00 AM April 13, 2021

Data are preliminary and are subject to change as cases are processed.

| Facility | Cases | Recovered** | Deaths |
|---|-------|-------------|--------|
| Aberdeen Heights Assisted Living Community | 14 | 8 | 3 |
| Aberdeen Memory Care of Tulsa | 6 | 2 | 4 |
| Accel at Crystal Park | 51 | 40 | 9 |
| Ada Care Center | 7 | 6 | 0 |
| Adams PARC Post Acute Recovery Center | 106 | 86 | 19 |
| Albert Hall | 7 | 7 | 0 |
| Alcis Place | 1 | 1 | 0 |
| Ambassador Manor Nursing Center | 32 | 16 | 11 |
| Anadarko Nursing & Rehab | 42 | 35 | 2 |
| Angelwood Assisted Living and Memory Care | 1 | 1 | 0 |
| Antlers Manor | 1 | 1 | 0 |
| Arbor House Assisted Living Center - Norman | 22 | 13 | 8 |
| Arbor House Assisted Living Center of Mustang | 37 | 28 | 6 |
| Arbor House Assisted Living of Midwest City | 4 | 3 | 1 |
| Arbor House Reminisce | 36 | 28 | 8 |
| Arbor Village | 10 | 10 | 0 |
| Artesian Home | 15 | 14 | 1 |
| Ash Street Place | 5 | 5 | 0 |
| Ashbrook Village | 5 | 5 | 0 |
| Aspen Health and Rehab | 14 | 13 | 0 |

| Facility | Cases | Recovered** | Deaths |
|--|-------|-------------|--------|
| Atoka Manor | 81 | 73 | 6 |
| Autumn Leaves of Edmond | 34 | 30 | 4 |
| Autumn Leaves of Southwest Oklahoma City | 3 | 2 | 1 |
| Autumn Leaves of Tulsa | 6 | 5 | 1 |
| Avondale Cottage of Pryor | 1 | 1 | 0 |
| Avonlea Cottage of Seminole | 21 | 20 | 1 |
| Avonlea Cottage of Shawnee, LLC | 10 | 9 | 0 |
| Ayers Nursing Home | 19 | 11 | 6 |
| Ballard Nursing Center | 26 | 19 | 5 |
| Baptist Village of Hugo | 61 | 56 | 3 |
| Baptist Village of Oklahoma City | 64 | 56 | 5 |
| Baptist Village of Owasso | 57 | 44 | 10 |
| Baptist Village of Owasso AL | 26 | 25 | 1 |
| Barnsdall Nursing Home | 13 | 12 | 1 |
| Bartlesville Assisted Living | 23 | 20 | 0 |
| Bartlesville Health and Rehabilitation Community | 107 | 84 | 21 |
| Beacon Ridge | 13 | 13 | 0 |
| Beadles Nursing Home | 32 | 27 | 5 |
| Beare Manor | 31 | 21 | 9 |
| Beaver County Nursing Home | 21 | 17 | 3 |
| Beehive Homes of Broken Arrow | 1 | 1 | 0 |
| Belfair of McAlester | 10 | 9 | 1 |
| Belfair of Shawnee | 2 | 2 | 0 |

| Facility | Cases | Recovered** | Deaths |
|--|-------|-------------|--------|
| Bell Avenue Nursing Center | 44 | 37 | 4 |
| Bellarose Senior Living | 8 | 6 | 2 |
| Bellevue Health and Rehabilitation | 106 | 85 | 17 |
| Betty Ann Nursing Center | 22 | 20 | 1 |
| Beverly Place | 1 | 1 | 0 |
| Billings Fairchild Center, Inc | 132 | 129 | 1 |
| Binger Nursing and Rehabilitation | 63 | 50 | 11 |
| Blue Ridge Place | 1 | 1 | 0 |
| Blue River Healthcare, Inc | 26 | 21 | 5 |
| Boyce Manor Nursing Home | 13 | 12 | 1 |
| Bradford Village Healthcare Center: Nursing Home | 22 | 14 | 4 |
| Brentwood Extended Care & Rehab | 23 | 18 | 2 |
| Broadway Living Center | 5 | 4 | 1 |
| Broadway Manor Nursing Home | 45 | 31 | 8 |
| Broken Arrow Assisted Living | 7 | 5 | 2 |
| Broken Arrow Nursing Home, Inc. | 37 | 30 | 6 |
| Broken Bow Nursing Home | 56 | 41 | 11 |
| Brookdale Ada | 4 | 4 | 0 |
| Brookdale Bartlesville North | 23 | 20 | 3 |
| Brookdale Bartlesville South | 16 | 13 | 2 |
| Brookdale Broken Arrow | 12 | 10 | 2 |
| Brookdale Cedar Ridge | 11 | 9 | 2 |
| Brookdale Chickasha | 23 | 17 | 6 |

| Facility | Cases | Recovered** | Deaths |
|--|-------|-------------|--------|
| Brookdale Claremore | 6 | 4 | 1 |
| Brookdale Durant | 27 | 21 | 2 |
| Brookdale Edmond Danforth | 20 | 16 | 4 |
| Brookdale Edmond Santa Fe | 5 | 5 | 0 |
| Brookdale Enid | 3 | 3 | 0 |
| Brookdale Muskogee | 23 | 12 | 6 |
| Brookdale Norman | 1 | 1 | 0 |
| Brookdale Owasso | 2 | 2 | 0 |
| Brookdale Shawnee | 1 | 0 | 1 |
| Brookdale Stillwater | 5 | 4 | 1 |
| Brookdale Tulsa 71st and Sheridan | 67 | 53 | 13 |
| Brookdale Tulsa Midtown | 12 | 6 | 3 |
| Brookdale Tulsa South | 5 | 4 | 1 |
| Brookdale Village | 3 | 2 | 1 |
| Brookdale Weatherford | 14 | 11 | 2 |
| Brookridge Retirement Community | 8 | 6 | 0 |
| Brookside Nursing Center | 7 | 7 | 0 |
| Brookwood Skilled Nursing and Therapy | 8 | 6 | 1 |
| Burford Manor | 16 | 15 | 0 |
| Calera Manor, LLC | 2 | 1 | 0 |
| Callaway Nursing Home | 13 | 13 | 0 |
| Canoe Brook Ardmore | 1 | 1 | 0 |
| Capitol Hill Skilled Nursing and Therapy | 48 | 41 | 7 |

| Facility | Cases | Recovered** | Deaths |
|---------------------------------------|-------|-------------|--------|
| Carnegie Nursing Home, Inc. | 39 | 30 | 6 |
| Cedar Creek Nursing Center | 78 | 72 | 4 |
| Cedar Crest Manor | 26 | 24 | 0 |
| Cedarcrest Care Center | 53 | 42 | 8 |
| Center of Family Love | 15 | 14 | 0 |
| Chandler Therapy & Living Center, LLC | 59 | 49 | 9 |
| Checotah Nursing Center | 8 | 6 | 1 |
| Cherokee County Nursing Center | 65 | 56 | 9 |
| Chickasha Nursing Center, Inc | 13 | 10 | 3 |
| Chisholm Trail Assisted Living | 20 | 17 | 1 |
| Choctaw Nation Nursing Home | 37 | 32 | 5 |
| Cimarron Nursing Center | 18 | 12 | 4 |
| Cimarron Pointe Care Center | 26 | 22 | 3 |
| Claremore Skilled Nursing and Therapy | 14 | 10 | 2 |
| Cleveland Manor Nursing & Rehab | 62 | 52 | 10 |
| Clinton Therapy & Living Center | 5 | 5 | 0 |
| Colonial Manor II | 59 | 58 | 1 |
| Colonial Manor Nursing Home | 24 | 17 | 4 |
| Colonial Park Manor, LLC | 5 | 4 | 0 |
| Colonial Terrace Care Center | 26 | 25 | 0 |
| Community Health Care of Gore | 11 | 10 | 0 |
| Community Health Center | 11 | 10 | 1 |
| Copp's Residential Care, Inc | 3 | 3 | 0 |

| Facility | Cases | Recovered** | Deaths |
|--|-------|-------------|--------|
| Cordell Christian | 11 | 10 | 0 |
| Corn Heritage Village and Rehab | 27 | 26 | 1 |
| Corn Heritage Village and Rehab of Weatherford | 63 | 52 | 11 |
| Cottonwood Creek Skilled Nursing & Therapy | 33 | 26 | 5 |
| Country Club Care | 89 | 85 | 4 |
| Country Club at Woodland Hills | 8 | 7 | 0 |
| Country Lane | 3 | 2 | 0 |
| Country Place | 1 | 1 | 0 |
| Countryside Estates | 16 | 12 | 2 |
| Countrywood Assisted Living and Memory Care | 12 | 7 | 4 |
| Covenant Living at Inverness | 29 | 25 | 2 |
| Covenant Living of Bixby | 5 | 5 | 0 |
| Coweta Manor Nursing Home | 70 | 59 | 11 |
| Creek Place | 3 | 3 | 0 |
| Creekside Village | 14 | 14 | 0 |
| Cross Place | 1 | 1 | 0 |
| Cross Timbers Nursing and Rehabilitation | 58 | 53 | 3 |
| Crossroads Residential Care | 17 | 14 | 1 |
| Crystal Place, LLC | 1 | 1 | 0 |
| Dogwood Creek Retirement Center | 8 | 5 | 0 |
| Dorset Place - Assisted Living | 1 | 1 | 0 |
| Dr W F & Mada Dunaway Manor | 40 | 35 | 5 |
| Drumright Nursing Home | 46 | 44 | 1 |

| Facility | Cases | Recovered** | Deaths |
|---|-------|-------------|--------|
| Duncan Assisted Living | 19 | 18 | 1 |
| Duncan Community Residence | 1 | 1 | 0 |
| Eastgate Village Retirement Center | 100 | 87 | 8 |
| Eastwood Manor | 93 | 89 | 4 |
| Eden Care - The Greens | 1 | 1 | 0 |
| Edith Kassanavoid Gordon Assisted Living Center | 2 | 2 | 0 |
| Edmond Healthcare Center | 46 | 36 | 9 |
| El Reno Post-Acute Rehabilitation Center | 10 | 8 | 2 |
| Elk City Nursing Center | 59 | 48 | 8 |
| Elk Crossing | 36 | 29 | 7 |
| Elkwood Assisted Living and Memory Care | 25 | 21 | 3 |
| Elmbrook Home | 14 | 9 | 1 |
| Elmwood Manor Nursing Home | 14 | 13 | 0 |
| Emerald Care Center Claremore | 124 | 105 | 15 |
| Emerald Care Center Midwest | 72 | 62 | 5 |
| Emerald Care Center Southwest LLC | 58 | 55 | 2 |
| Emerald Care Center Tulsa | 39 | 34 | 4 |
| Emerald Square Assisted Living Community | 3 | 3 | 0 |
| English Village Manor | 49 | 34 | 11 |
| Enid Senior Care | 14 | 13 | 1 |
| Epworth Villa Health Services | 31 | 28 | 2 |
| Eufaula Manor Nursing and Rehabilitation Center | 78 | 67 | 7 |
| Fairfax Manor | 31 | 26 | 5 |

| Facility | Cases | Recovered** | Deaths |
|--|-------|-------------|--------|
| Fairmont Skilled Nursing and Therapy | 78 | 72 | 6 |
| Fairview Fellowship Home for Senior Citizens, Inc | 86 | 75 | 9 |
| Family Care Center of Fairland | 2 | 2 | 0 |
| Family Care Center of Kingston | 19 | 17 | 1 |
| Faye's Place | 7 | 7 | 0 |
| Featherstone Assisted Living Community of Ada | 4 | 2 | 0 |
| Featherstone Assisted Living Community of Moore | 37 | 32 | 5 |
| First Shamrock Care Center | 4 | 4 | 0 |
| Forest Hills Care and Rehabilitation Center | 27 | 20 | 6 |
| Forrest Manor Nursing Center | 52 | 49 | 1 |
| Fort Gibson Nursing Home | 21 | 14 | 4 |
| Fountain View Manor, Inc | 9 | 9 | 0 |
| FountainBrook Assisted Living and Memory Support | 10 | 10 | 0 |
| Four Seasons Rehabilitation & Care | 36 | 29 | 1 |
| Franciscan Villa | 124 | 105 | 19 |
| Garland Road Nursing and Rehab Center | 9 | 8 | 1 |
| Gatesway Foundation, Inc | 3 | 3 | 0 |
| Glade Avenue Assisted Living | 4 | 4 | 0 |
| Glade Avenue South | 6 | 1 | 3 |
| Glenhaven Retirement Village | 77 | 69 | 8 |
| Glenwood Healthcare | 20 | 12 | 8 |
| Go Ye Village Continuum of Care Retirement Community | 9 | 4 | 5 |
| Golden Age Nursing Home of Guthrie, LLC | 84 | 60 | 18 |

| Facility | Cases | Recovered** | Deaths |
|--|-------|-------------|--------|
| Golden Oaks Village | 37 | 27 | 9 |
| Grace Living Center - Buffalo | 1 | 0 | 1 |
| Grace Living Center - Clinton | 19 | 12 | 4 |
| Grace Living Center - Jenks | 40 | 30 | 9 |
| Grace Living Center - Norman | 88 | 70 | 17 |
| Grace Living Center - Stillwater | 15 | 14 | 1 |
| Grace Living Center - Tahlequah East Shawnee | 4 | 1 | 2 |
| Gracewood Health and Rehab | 44 | 33 | 8 |
| Gran Grans Place | 1 | 1 | 0 |
| Grand Lake Villa | 33 | 20 | 9 |
| Grandwood Assisted Living, LC | 40 | 34 | 6 |
| Green Country Care Center | 101 | 88 | 12 |
| Green Country Village Assisted Living Center | 4 | 4 | 0 |
| Green Tree at Sand Springs | 15 | 14 | 1 |
| Greenbrier Nursing Home | 48 | 46 | 2 |
| Greenbrier Village Residential Living, LLC | 13 | 13 | 0 |
| Gregston Nursing Home, Inc. | 12 | 11 | 1 |
| Grove Nursing Center | 93 | 74 | 19 |
| Harborchase of Oklahoma City | 1 | 1 | 0 |
| Harrah Nursing Center | 48 | 40 | 6 |
| Haskell Care Center | 8 | 8 | 0 |
| Haskell County Nursing Center, Inc | 55 | 47 | 5 |
| Hays House | 37 | 37 | 0 |

| Facility | Cases | Recovered** | Deaths |
|---|-------|-------------|--------|
| Heartsworth Center for Nursing and Rehabilitation | 38 | 34 | 3 |
| Heartsworth House Assisted Living | 1 | 1 | 0 |
| Heatheridge Residential Care Center | 21 | 13 | 5 |
| Heavener Nursing & Rehab | 55 | 44 | 8 |
| Hennessey Nursing & Rehab | 79 | 73 | 6 |
| Henryetta Community Skilled Healthcare & Rehab | 6 | 6 | 0 |
| Hensley Nursing & Rehab | 36 | 30 | 5 |
| Heritage Assisted Living | 4 | 4 | 0 |
| Heritage Community | 31 | 26 | 4 |
| Heritage Hills Living & Rehabilitation Center | 70 | 66 | 2 |
| Heritage Manor | 30 | 29 | 1 |
| Heritage Park | 7 | 4 | 3 |
| Heritage Point of Oklahoma City | 2 | 2 | 0 |
| Heritage Point of Tulsa | 6 | 6 | 0 |
| Heritage Skilled Nursing & Therapy | 6 | 6 | 0 |
| Heritage Villa Nursing Center | 21 | 14 | 4 |
| Heritage Village Nursing Home | 14 | 12 | 0 |
| Heritage at Brandon Place Health and Rehabilitation | 56 | 47 | 5 |
| High Cedar Residential Care | 1 | 1 | 0 |
| Higher Call Nursing Center | 37 | 31 | 6 |
| Highland Park Health Care | 9 | 7 | 1 |
| Hill Nursing Home, Inc | 16 | 14 | 1 |
| Hillcrest Manor Nursing Center | 7 | 2 | 5 |

| Facility | Cases | Recovered** | Deaths |
|---|-------|-------------|--------|
| Hillcrest Nursing Center | 21 | 19 | 1 |
| Hobart Nursing & Rehab | 23 | 20 | 3 |
| Holiday Heights Nursing Home | 12 | 10 | 2 |
| Home of Hope Elmwood House | 1 | 1 | 0 |
| Home of Hope Scraper House | 1 | 0 | 0 |
| Homestead Residential Care | 2 | 2 | 0 |
| Homestead of Bethany, LLC | 9 | 7 | 1 |
| Homestead of Hugo | 44 | 40 | 3 |
| Homestead of Owasso | 14 | 14 | 0 |
| Ignite Medical Resort Norman, LLC | 46 | 33 | 9 |
| Ignite Medical Resort OKC | 106 | 91 | 14 |
| Iris Memory Care of Edmond | 10 | 7 | 3 |
| Jacquelyn House | 2 | 2 | 0 |
| Jan Frances Care Center | 14 | 12 | 1 |
| John H. Johnson Care Suites | 9 | 9 | 0 |
| Kenwood Manor | 23 | 21 | 1 |
| Kingwood Skilled Nursing and Therapy | 28 | 22 | 3 |
| Lake Country Nursing Center | 30 | 27 | 2 |
| Lake Drive Care and Rehabilitation Center | 41 | 41 | 0 |
| Lakeland Manor, Inc | 14 | 12 | 2 |
| Lakeview Nursing & Rehab | 20 | 15 | 2 |
| Landmark of Midwest City Rehabilitation and Nursing | 43 | 36 | 5 |
| Lane Nursing & Ventilator Care | 2 | 2 | 0 |

| Facility | Cases | Recovered** | Deaths |
|--|-------|-------------|--------|
| Latimer Nursing Home | 24 | 19 | 4 |
| Legacy Village of Stillwater | 16 | 16 | 0 |
| Legend at 71st St | 16 | 13 | 3 |
| Legend at Council Road | 7 | 7 | 0 |
| Legend at Mingo Road | 4 | 4 | 0 |
| Legend at Rivendell | 60 | 47 | 12 |
| Leisure Village Health Care Center | 49 | 36 | 11 |
| Lexington Nursing Home | 15 | 13 | 2 |
| Liberty Place | 2 | 2 | 0 |
| Lindsay Nursing & Rehab | 33 | 28 | 3 |
| Linwood Village Nursing & Retirement Apts | 14 | 14 | 0 |
| Lyndale at Edmond | 2 | 2 | 0 |
| Magnolia Creek Skilled Nursing and Therapy | 41 | 28 | 9 |
| Mangum Skilled Nursing and Therapy | 57 | 48 | 6 |
| Maple Lawn Nursing and Rehabilitation | 20 | 15 | 4 |
| Maplewood Care Center | 27 | 23 | 3 |
| Marlow Nursing & Rehab | 16 | 15 | 1 |
| McAlester Nursing & Rehab | 50 | 46 | 3 |
| McCall's Chapel School, Inc #11 | 2 | 2 | 0 |
| McCall's Chapel School, Inc #13 | 1 | 1 | 0 |
| McCall's Chapel School, Inc #4 | 1 | 1 | 0 |
| McCall's Chapel School, Inc #7 | 1 | 1 | 0 |
| McCall's Chapel School, Inc #8 | 1 | 1 | 0 |

| Facility | Cases | Recovered** | Deaths |
|--|-------|-------------|--------|
| McCall's Chapel School, Inc #9 | 1 | 1 | 0 |
| McLoud Nursing Center | 5 | 5 | 0 |
| McMahon-Tomlinson Nursing Center | 42 | 36 | 4 |
| Meadow Brook Residential Care | 29 | 28 | 0 |
| Meadowbrook Nursing Center | 34 | 28 | 2 |
| Meadowlake Estates | 84 | 70 | 13 |
| Meadowlakes Retirement Village | 1 | 1 | 0 |
| Medical Park West Rehabilitation | 8 | 5 | 2 |
| Medicallodges Dewey | 4 | 4 | 0 |
| Meeker Nursing Center | 50 | 35 | 15 |
| Memorial Heights Nursing Center | 27 | 17 | 7 |
| Memorial Nursing Center | 27 | 25 | 1 |
| Memory Care Center at Emerald | 13 | 11 | 1 |
| Meridian Nursing Home | 16 | 15 | 1 |
| Miami Nursing Center, LLC | 87 | 78 | 6 |
| Mid-Del Skilled Nursing and Therapy | 25 | 21 | 1 |
| Miller's Residential Care, LLC | 1 | 1 | 0 |
| Mitchell Manor | 83 | 79 | 4 |
| Monroe Manor | 11 | 7 | 2 |
| Montereau, Inc Assisted Living | 9 | 6 | 2 |
| Montereau, Inc LTC/SNF | 8 | 8 | 0 |
| Montevista Rehabilitation and Skilled Care | 21 | 13 | 3 |
| Mooreland Heritage Manor | 25 | 23 | 2 |

| Facility | Cases | Recovered** | Deaths |
|--|-------|-------------|--------|
| Muscogee (Creek) Nation Skilled Nursing Facility | 1 | 1 | 0 |
| Muskogee Nursing Center | 20 | 11 | 0 |
| New Hope Retirement & Care Center | 3 | 3 | 0 |
| Noble Health Care Center | 80 | 73 | 3 |
| North County Assisted Living | 6 | 4 | 1 |
| North County Center for Nursing and Rehabilitation | 33 | 30 | 3 |
| North Winds Living Center | 2 | 2 | 0 |
| Northhaven Place | 10 | 8 | 1 |
| Northwest Nursing Center | 3 | 3 | 0 |
| Nowata Nursing Center | 5 | 3 | 1 |
| Oak Hills Living Center | 19 | 17 | 1 |
| Oakridge Home | 11 | 10 | 1 |
| Oakridge Nursing Center | 58 | 46 | 7 |
| Okemah Care Center | 27 | 25 | 2 |
| Oklahoma Methodist Manor AL | 4 | 3 | 1 |
| Oklahoma Methodist Manor NH | 35 | 30 | 3 |
| Oklahoma Veterans Center, Ardmore Division | 30 | 16 | 12 |
| Oklahoma Veterans Center, Claremore Division | 256 | 180 | 41 |
| Oklahoma Veterans Center, Clinton Division | 151 | 113 | 30 |
| Oklahoma Veterans Center, Lawton-Ft. Sill Division | 41 | 30 | 6 |
| Oklahoma Veterans Center, Norman Division | 89 | 58 | 27 |
| Oklahoma Veterans Center, Sulfur Division | 39 | 38 | 1 |
| Oklahoma Veterans Center, Talihina Division | 30 | 24 | 4 |

| Facility | Cases | Recovered** | Deaths |
|--|-------|-------------|--------|
| Okmulgee Terrace | 1 | 1 | 0 |
| Osage Nursing Home, LLC | 30 | 29 | 1 |
| Oxford Glen at Owasso | 25 | 20 | 5 |
| Parkhill North Nursing Home | 21 | 18 | 2 |
| Parkland Manor | 1 | 1 | 0 |
| Parkview Pointe Senior Living | 1 | 1 | 0 |
| Pauls Valley Care Center | 1 | 1 | 0 |
| Perry Green Valley Nursing Center, LLC | 29 | 27 | 2 |
| Pleasant Valley Health Care Center | 78 | 69 | 4 |
| Pocola Health & Rehab | 60 | 56 | 4 |
| Ponca City Nursing and Rehabilitation | 67 | 59 | 7 |
| Prairie House Assisted Living & Memory Care | 8 | 5 | 2 |
| Prairie Pointe at Stroud | 10 | 9 | 0 |
| Primrose Retirement Community of Shawnee | 13 | 12 | 0 |
| Primrose Retirement Community of Stillwater | 3 | 3 | 0 |
| Providence House | 8 | 8 | 0 |
| Providence Place | 1 | 1 | 0 |
| Purcell Care Center, LLC | 41 | 34 | 5 |
| Quail Creek Senior Living | 23 | 18 | 4 |
| Quail Ridge Living Center, Inc (Colcord, OK) | 36 | 33 | 2 |
| Quail Ridge Senior Living | 26 | 19 | 6 |
| Quinton Manor Nursing Home | 10 | 10 | 0 |
| RT 66 Residential Care Home, LLC | 7 | 4 | 0 |

| Facility | Cases | Recovered** | Deaths |
|---|-------|-------------|--------|
| Rainbow Health Care Community: Nursing Home | 82 | 70 | 8 |
| Rambling Oaks (Norman) | 29 | 23 | 3 |
| Rambling Oaks Courtyard Assisted Living & Memory Care | 9 | 9 | 0 |
| Ranch Terrace Nursing Home | 22 | 19 | 3 |
| Ranchwood Nursing Center | 35 | 33 | 2 |
| Reliant Living Center | 19 | 17 | 1 |
| Reliant Living Center of Del City | 3 | 3 | 0 |
| River Oaks Skilled Nursing | 46 | 39 | 5 |
| Riverside Health Services LLC | 17 | 17 | 0 |
| Robert M Greer Center | 1 | 1 | 0 |
| Rolling Hills Care Center | 26 | 15 | 9 |
| Ruth Wilson Hurley Manor | 74 | 62 | 8 |
| Saint Simeons Episcopal Home | 28 | 24 | 3 |
| Sand Plum Assisted Living Community | 12 | 11 | 1 |
| Sand Springs Nursing and Rehabilitation | 6 | 6 | 0 |
| Seiling Nursing Center | 7 | 5 | 2 |
| Seminole Care and Rehabilitation Center | 89 | 79 | 5 |
| Seminole Pioneer Nursing Home | 20 | 20 | 0 |
| Seminole Place | 2 | 2 | 0 |
| Senior Star The Brook | 3 | 3 | 0 |
| Senior Suites Healthcare | 15 | 12 | 3 |
| Senior Village | 12 | 7 | 2 |
| Sequoyah East Nursing Center, LLC | 15 | 14 | 1 |

| Facility | Cases | Recovered** | Deaths |
|--|-------|-------------|--------|
| Sequoyah Manor | 55 | 44 | 9 |
| Sequoyah Pointe Living Center | 24 | 19 | 3 |
| Shady Rest Care Center | 27 | 27 | 0 |
| Shanoan Springs Nursing and Rehabilitation | 62 | 54 | 6 |
| Share Medical Center | 5 | 5 | 0 |
| Shattuck Nursing Center | 5 | 5 | 0 |
| Shawn Manor Nursing Home | 2 | 2 | 0 |
| Shawnee Care Center | 38 | 31 | 7 |
| Shawnee Colonial Estates Nursing Home | 73 | 63 | 10 |
| Sherwood Manor Nursing Home | 16 | 11 | 5 |
| Shiloh Manor | 14 | 14 | 0 |
| Sienna Extended Care & Rehab | 38 | 37 | 1 |
| Skiatook Nursing Home | 43 | 37 | 6 |
| Skyview Nursing Center | 3 | 2 | 0 |
| Sommerset Neighborhood | 23 | 22 | 1 |
| South Park East | 46 | 37 | 4 |
| South Pointe Rehabilitation and Care Center | 190 | 157 | 24 |
| Southbrook Healthcare, Inc. | 35 | 29 | 4 |
| Southern Hills Rehabilitation Center | 84 | 70 | 12 |
| Southern Oaks Care Center | 55 | 40 | 11 |
| Southern Plaza Assisted Living and Memory Care | 30 | 29 | 0 |
| Southern Pointe Living Center | 49 | 40 | 7 |
| Southridge Place | 1 | 1 | 0 |

| Facility | Cases | Recovered** | Deaths |
|---|-------|-------------|--------|
| Spanish Cove Housing Authority | 15 | 15 | 0 |
| Spiro Nursing Home, Inc. | 52 | 51 | 1 |
| St. Ann's Skilled Nursing and Therapy | 85 | 56 | 28 |
| St. Katharine Drexel Retirement Center | 10 | 10 | 0 |
| Stilwell Nursing Home, LLC | 33 | 26 | 6 |
| Stonecreek Assisted Living and Memory Care | 6 | 4 | 2 |
| Storey Oaks | 48 | 42 | 5 |
| Stroud Health Care Center South | 8 | 8 | 0 |
| Summers Healthcare, LLC | 30 | 28 | 1 |
| Sunset Estates of Purcell | 84 | 79 | 5 |
| Tamarack Retirement Center | 18 | 14 | 2 |
| Teal Creek Assisted Living & Memory Care | 6 | 6 | 0 |
| Tealridge Assisted Living | 11 | 11 | 0 |
| Temple Manor Nursing Home | 44 | 36 | 7 |
| Ten Oaks Place | 12 | 7 | 4 |
| The Arbors Assisted Living Center | 8 | 7 | 0 |
| The Brentwood Senior Living | 21 | 14 | 2 |
| The Chateau | 10 | 6 | 2 |
| The Commons | 105 | 95 | 9 |
| The Commons - AL | 2 | 2 | 0 |
| The Cottage Extended Care | 28 | 17 | 8 |
| The Courtyards at Claremore Assisted Living | 7 | 5 | 1 |
| The Courtyards at Magnolia Creek | 9 | 9 | 0 |

| Facility | Cases | Recovered** | Deaths |
|--|-------|-------------|--------|
| The Fountains at Canterbury Health Center | 36 | 30 | 3 |
| The Gardens | 16 | 12 | 4 |
| The Gardens at Rivermont | 3 | 3 | 0 |
| The Golden Rule Home | 56 | 51 | 3 |
| The Grand at Bethany Skilled Nursing and Therapy | 7 | 7 | 0 |
| The Health Center at Concordia | 30 | 27 | 2 |
| The Health Center at Concordia ALC | 8 | 8 | 0 |
| The Heaven House Elmwood | 1 | 1 | 0 |
| The Highlands at Owasso | 34 | 22 | 8 |
| The King's Daughters & Sons Nursing Home | 23 | 22 | 1 |
| The Lakes | 12 | 10 | 1 |
| The Legend at Jefferson's Garden | 1 | 1 | 0 |
| The Linden at Stonehaven Square | 17 | 9 | 7 |
| The Living Centre | 36 | 27 | 6 |
| The Lodge at Brookline | 14 | 12 | 2 |
| The Mansion at Waterford | 21 | 17 | 4 |
| The Neighborhoods at Baptist Village of Ada | 3 | 3 | 0 |
| The Neighborhoods at Baptist Village of Elk City | 9 | 9 | 0 |
| The Neighborhoods at Baptist Village of Okmulgee | 1 | 1 | 0 |
| The Nova Center | 1 | 1 | 0 |
| The Oaks Healthcare Center | 28 | 25 | 1 |
| The Parke Assisted Living | 17 | 15 | 2 |
| The Regency Skilled Nursing and Therapy | 15 | 13 | 1 |

| Facility | Cases | Recovered** | Deaths |
|---|-------|-------------|--------|
| The Renaissance of Stillwater - Assisted Living | 4 | 4 | 0 |
| The Springs Skilled Nursing and Therapy | 47 | 30 | 9 |
| The Timbers Skilled Nursing and Therapy | 67 | 56 | 8 |
| The Veraden | 9 | 9 | 0 |
| The Villages at Southern Hills | 82 | 61 | 19 |
| The Willows | 1 | 1 | 0 |
| The Wilshire Skilled Nursing and Therapy | 5 | 5 | 0 |
| The Wolfe Living Center at Summit Ridge | 16 | 13 | 1 |
| Tidwell Living Center | 1 | 1 | 0 |
| Timberwood Assisted Living & Memory Care | 1 | 1 | 0 |
| Touchmark at Coffee Creek | 26 | 25 | 1 |
| Town Village Assisted Living | 2 | 2 | 0 |
| Town of Vici Nursing Home | 18 | 17 | 1 |
| Tulsa Assisted Living and Memory Care | 3 | 3 | 0 |
| Tulsa Nursing Center | 32 | 26 | 3 |
| Tuscany Village Nursing Center | 24 | 21 | 1 |
| Tuttle Care Center | 27 | 25 | 2 |
| University Park Skilled Nursing & Therapy | 64 | 55 | 6 |
| University Village | 70 | 60 | 9 |
| Van Buren House Assisted Living | 2 | 1 | 0 |
| Via Christi Village Ponca City | 77 | 71 | 5 |
| Vian Nursing & Rehab, LLC | 22 | 18 | 2 |
| Victorian Estates | 8 | 7 | 1 |

| Facility | Cases | Recovered** | Deaths |
|---|-------|-------------|--------|
| Village Health Care Center | 11 | 10 | 1 |
| Village Lodge of Ardmore Village | 11 | 10 | 1 |
| Village at Oakwood | 8 | 7 | 1 |
| Village on the Park | 40 | 31 | 8 |
| Villagio of Oklahoma City | 1 | 0 | 1 |
| Wagoner Health & Rehab | 42 | 39 | 2 |
| Wagoner Health & Rehab Res Care | 8 | 7 | 0 |
| Walnut Grove Living Center | 70 | 55 | 13 |
| Warr Acres Nursing Center | 20 | 18 | 1 |
| Washita Valley Living Center | 35 | 32 | 3 |
| Weatherwood Assisted Living and Memory Care | 10 | 10 | 0 |
| Wellington Parke, LLC | 4 | 4 | 0 |
| West Wind Assisted Living | 21 | 20 | 1 |
| Westbrook Gardens | 6 | 5 | 1 |
| Westbrook Healthcare, Inc | 19 | 17 | 2 |
| Westhaven Nursing Home | 77 | 69 | 3 |
| Westview Cottages | 34 | 31 | 0 |
| Wewoka Healthcare Center | 13 | 13 | 0 |
| Whispering Oaks | 3 | 3 | 0 |
| Wildewood Skilled Nursing and Therapy | 6 | 5 | 1 |
| Wildwood Care Center, Inc | 37 | 34 | 3 |
| Wilkins Health and Rehabilitation Community | 20 | 19 | 0 |
| Willow Creek Health Care | 2 | 1 | 0 |

| Facility | Cases | Recovered** | Deaths |
|--|--------|-------------|--------|
| Willow Haven Nursing Home | 31 | 23 | 6 |
| Willow Park Health Care Center | 66 | 52 | 9 |
| Willow Place | 4 | 4 | 0 |
| Willowood at Mustang Assisted Living and Memory Care | 7 | 7 | 0 |
| Wilson Nursing Center | 46 | 38 | 7 |
| Windridge Nursing and Rehabilitation Center | 17 | 13 | 3 |
| Windsor Hills Nursing Center | 6 | 5 | 1 |
| Woodland Park Home, Inc | 6 | 4 | 1 |
| Woodlands Skilled Nursing & Therapy | 3 | 3 | 0 |
| Woodview Home, Inc. | 18 | 18 | 0 |
| Woodward Skilled Nursing and Therapy | 32 | 28 | 4 |
| York Manor Nursing Home | 43 | 39 | 2 |
| Zarrow Pointe | 16 | 11 | 3 |
| Total | 13,235 | 11,099 | 1,579 |

^{**}Recovered: Currently not hospitalized or deceased and 14 days after onset/report.

ACKNOWLEDGEMENT

The weekly report is made by possible through the efforts of county and city public health and healthcare professionals.

NOTES

Every effort is made to ensure accuracy and the data is up-to-date for the time period reported. For daily updates on COVID-19, please visit https://coronavirus.health.ok.gov/

DIOCI AIMED

DISCLAIMER

The purpose of publishing aggregated statistical COVID-19 data through the OSDH Dashboard, the Executive Order Report, and the Weekly Epidemiology and Surveillance Report is to support the needs of the general public in receiving important and necessary information regarding the state of the health and safety of the citizens of Oklahoma. These resources may be used only for statistical purposes and may not be used in any way that would determine the identity of any reported cases.