OKLAHOMA COVID-19 WEEKLY REPORT

Weekly Epidemiology and Surveillance Report August 22 – August 28, 2021



PURPOSE To provide up-to-date weekly epidemiological data on COVID-19 in Oklahoma.

SNAPSHOT

	August 22-28	Change ¹	Total
Cases	19,645	32.8%	550,239
Recovered cases ²	16,308	12.1%	515,598
Deaths	189	n/a	8,001

CAS	SES	<u>DEA</u>	THS
Persons aged 50 and over	Females	Persons aged 50 and over	Males
32%	53%	94%	56%
of <u>cases</u>	of <u>cases</u>	of <u>deaths</u>	of <u>deaths</u>

KEY POINTS

- **19,645** cases were reported in the past week 32.8% increase from the week before (August 15-21)
- 189 deaths were reported in the past week
- 31,855 (5.8%) cases have been hospitalized
- **62,117** specimens have been tested over the last 7 days according to the CDC COVID data tracker.

- 3,164,577 vaccine doses have been administered in total
- The average age of cases was **40** years and average age of individuals who died was **74** years
- The youngest case was less than a year old and the oldest case was 100+ years
- The youngest individual to die from COVID-19 was less than 15 years and the oldest was 100+ years

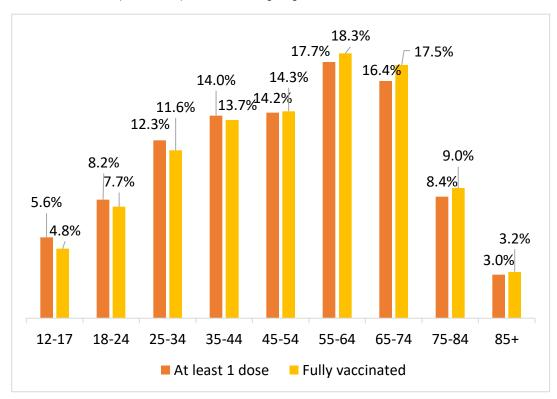
^{1.} Change from the week of August 15-21, 2021.

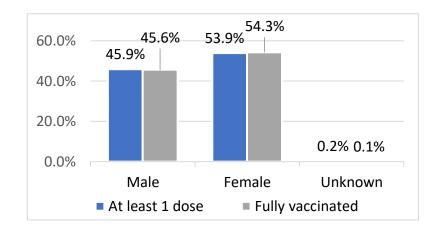
^{2.} Not deceased and 14 days after symptom onset/specimen collection. Please note that the definition for recovered was changed starting May 4, 2021 due to incomplete data on hospitalization which may result in an inaccurate estimation of the active cases.

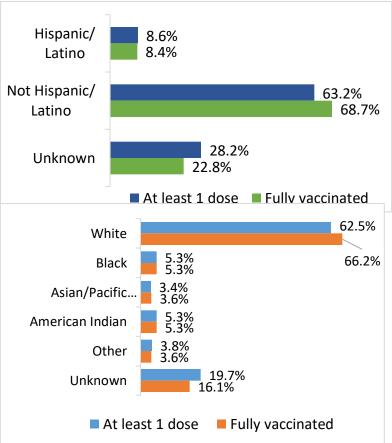
COVID- 19 VACCINE DATA BY TOTAL AND KEY METRICS

	Aug 24 – Aug 30	Total Number
Doses Administered ¹	96,011	3,164,577
At least 1 dose ²	44,895	1,771,916
Fully vaccinated ³	44,543	1,476,924

- 1. Doses administered amount does not include doses administered by federal entities in Oklahoma.
- 2. At least one does refers to individuals receiving Pfizer and Moderna COVID-19 vaccines and/or receiving single shot of J&J/Janssen Vaccine
- 3. Fully vaccinated refers to individuals fully vaccinated after receiving either Pfizer and/or Moderna COVID-19 vaccines (both doses) and/or receiving single shot of J&J/Janssen Vaccine







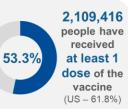
Source: COVID-19 Vaccination Reporting Specification Dataset Oklahoma State Immunization
Information System (OSIIS). Data reflect information entered as of 11:59PM 8/30/2021. Data does not include doses administered by federal entities in Oklahoma

COVID-19 VACCINATIONS IN OKLAHOMA - FEDERAL AND STATE, AS OF AUGUST 30, 2021

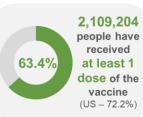
	Count*	Adult Rate per 100K
Total Doses Administered	3,829,308	120,271

^{*}Includes state and federal administered doses.

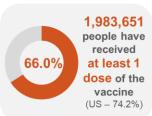




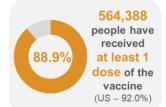
Population 12+

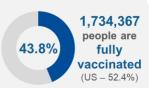


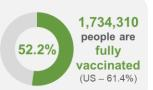
Population 18+

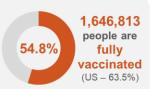


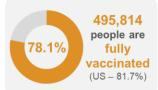












Percent of 12+ Population with At Least 1 Dose- Oklahoma Counties

County	At Least 1 Dose (%)	County	At Least 1 Dose (%)	County	At Least 1 Dose (%)	County	At Least 1 Dose (%)	County	At Least 1 Dose (%)
Adair	42.1%	Cotton	49.5%	Jackson	58.5%	McIntosh	59.7%	Roger Mills	39.2%
Alfalfa	49.0%	Craig	60.2%	Jefferson	46.5%	Murray	50.0%	Rogers	51.1%
Atoka	37.7%	Creek	48.1%	Johnston	47.3%	Muskogee	58.5%	Seminole	58.6%
Beaver	34.2%	Custer	55.7%	Kay	48.7%	Noble	69.0%	Sequoyah	42.7%
Beckham	47.5%	Delaware	44.1%	Kingfisher	53.7%	Nowata	47.8%	Stephens	53.8%
Blaine	52.5%	Dewey	29.3%	Kiowa	59.6%	Okfuskee	51.7%	Texas	50.4%
Bryan	41.9%	Ellis	39.5%	Latimer	35.9%	Oklahoma	73.3%	Tillman	52.5%
Caddo	70.7%	Garfield	55.7%	LeFlore	43.0%	Okmulgee	47.8%	Tulsa	69.3%
Canadian	64.7%	Garvin	53.7%	Lincoln	45.4%	Osage	38.7%	Wagoner	52.3%
Carter	51.4%	Grady	41.6%	Logan	37.4%	Ottawa	44.7%	Washington	49.9%
Cherokee	51.5%	Grant	50.0%	Love	47.4%	Pawnee	55.7%	Washita	45.8%
Choctaw	36.8%	Greer	40.2%	Major	55.3%	Payne	53.1%	Woods	45.6%
Cimarron	31.8%	Harmon	55.8%	Marshall	51.7%	Pittsburg	49.7%	Woodward	43.2%
Cleveland	58.4%	Harper	50.8%	Mayes	49.3%	Pontotoc	59.5%		
Coal	43.7%	Haskell	45.0%	McClain	55.0%	Pottawatomie	53.2%		
Comanche	64.2%	Hughes	49.7%	McCurtain	39.2%	Pushmataha	37.1%		

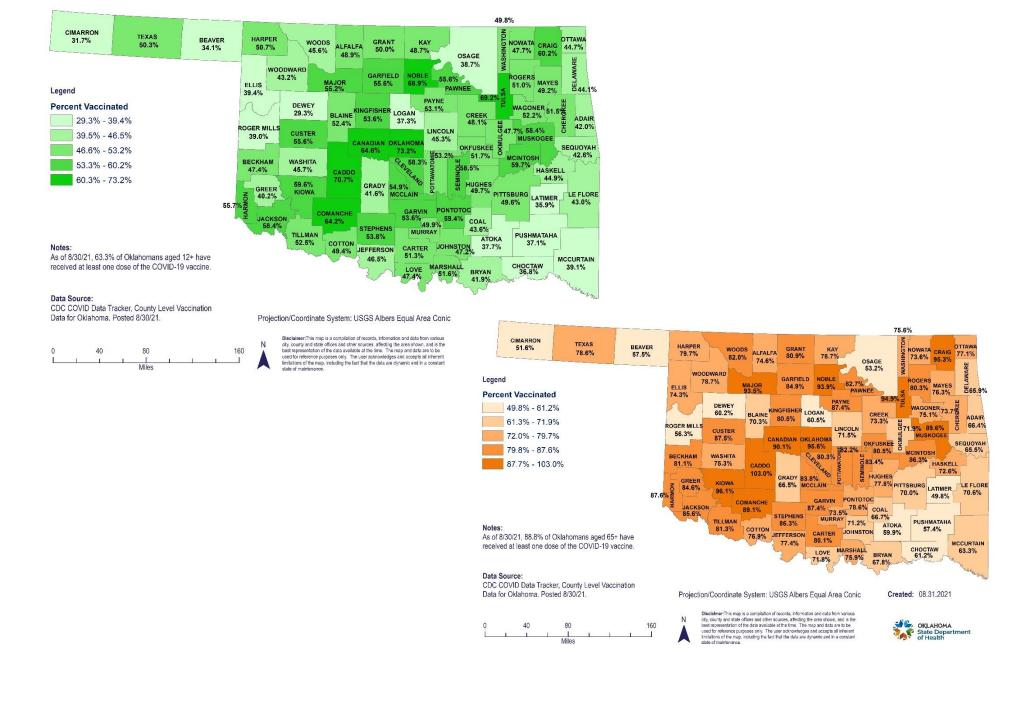
Source: CDC COVID Data Tracker - COVID-19 Vaccinations in the United States and COVID-19 Integrated County View. Posted: 8/30/21

COVID- 19 VACCINE DATA

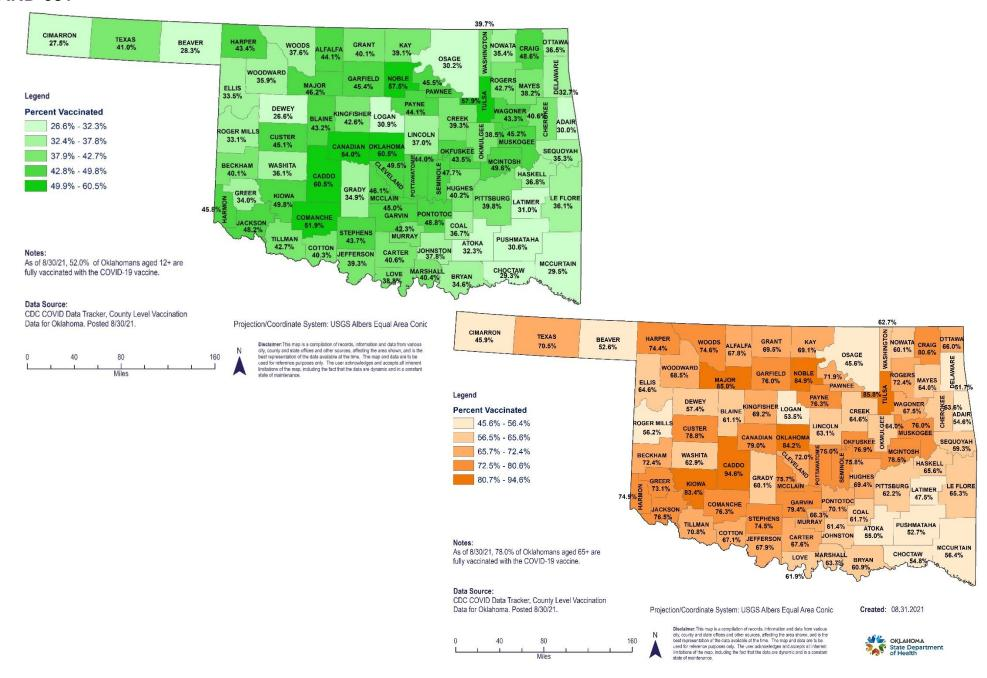
		Total Population >12 years of age	People who received at least 1 dose	People who are fully vaccinated
Oklahoma		3,325,223	1,771,916 (53.3%)	1,476,924 (44.4%)
Gender				
	Male	1,637,286 (49.2%)	813,747 (49.7%)	673,065 (41.1%)
	Female	1,687,937 (50.8%)	955,449 (56.6%)	802,079 (47.5%)
	Unknown		2,720	1,780
Age group				
	12-17	320,490 (9.6%)	99,677 (31.1%)	70,288 (21.9%)
	18-24	380,905 (11.5%)	145,488 (38.2%)	113,218 (29.7%)
	25-34	543,593 (16.3%)	217,306 (40.0%)	171,615 (31.6%)
	35-44	497,873 (15.0%)	248,519 (49.9%)	202,326 (40.6%)
	45-54	453,536 (13.6%)	252,382 (55.6%)	210,684 (46.5%)
	55-64	493,694 (14.8%)	314,001 (63.6%)	271,003 (54.9%)
	65-74	368,050 (11.1%)	291,179 (79.1%)	257,844 (70.1%)
	75-84	192,919 (5.8%)	149,566 (77.5%)	133,103 (69.0%)
	85+	74,163 (2.2%)	53,702 (72.4%)	46,825 (63.1%)
Race				
	White	2,610,851 (78.5%)	1,107,551 (42.4%)	977,622 (37.4%)
	Black	282,592 (8.5%)	93,223 (33.0%)	77,722 (27.5%)
	Asian/PI	94,874 (2.9%)	61,113 (64.4%)	53,622 (56.5%)
	American Indian	336,906 (10.1%)	93,356 (27.7%)	77,773 (23.1%)
	Other	-	68,121	52,840
	Unknown	-	348,552	237,345
Ethnicity				
-	Hispanic or Latino	323,153 (9.7%)	152,449 (47.2%)	124,772 (38.6%)
	Not Hispanic or Latino	3,002,070 (90.3%)	1,120,643 (37.3%)	1,014,929 (33.8%)
	Unknown	-	498,824	337,223

Note: Fully vaccinated refers to individuals completing series after receiving either Pfizer and/or Moderna COVID-19 vaccines (both doses) and/or receiving single shot of J&J/Janssen Vaccine
Data Source: 1.Single-race Population Estimates, United States, 2010-2019. July 1st resident population by state, age, sex, single-race, and Hispanic origin, on CDC WONDER Online Database. Vintage
2019 estimates released by U.S. Census Bureau on June 25, 2020 COVID-19. 2. Vaccination Reporting Specification (CVRS) Dataset - Oklahoma State Immunization Information System (OSIIS); Data
reflect information entered as of 11:59PM 8/30/2021. Data does not include doses administered by federal entities in Oklahoma

OKLAHOMA COVID-19 AT LEAST 1 DOSE COUNTY LEVEL VACCINE ADMINISTRATION FOR AGES 12+ AND 65+



OKLAHOMA COVID-19 FULLY VACCINATED COUNTY LEVEL VACCINE ADMINISTRATION FOR AGES 12+ AND 65+

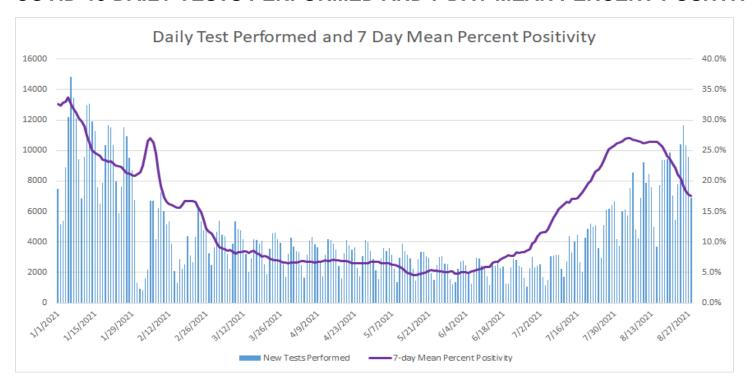


DISEASE TESTING

	Aug 22 – 28
Specimens tested, count	62,117
Specimens positive, count	19,118
Percent positive	17.5%

Source: CDC COVID Data Tracker CDC | Data as of: Tuesday, August 31, 2021 1:47 PM ET. Posted: Tuesday, August 31, 2021 2:55 PM ET

COVID-19 DAILY TESTS PERFORMED AND 7 DAY MEAN PERCENT POSITIVITY



Oklahoma, August 31, 2021

Source: CDC COVID Data Tracker CDC | Data as of: Tuesday, August 31, 2021 1:47 PM ET. Posted: Tuesday, August 31, 2021 2:55 PM ET

COVID-19 VARIANT STRAINS

Genetic variants of SARS-CoV-2 have been emerging and circulating around the world throughout the COVID-19 pandemic.

• A variant has one or more mutations that differentiate it from other variants in circulation. As expected, multiple variants of SARS-CoV-2 have been documented in the United States and globally throughout this pandemic.

Three classes of variants:

- Variant of Interest
 - A variant with specific genetic markers that have been associated with changes to receptor binding, reduced neutralization by antibodies generated against previous infection or vaccination, reduced efficacy of treatments, potential diagnostic impact, or predicted increase in transmissibility or disease severity.
- Variant of Concern
 - A variant for which there is evidence of an increase in transmissibility, more severe disease (increased hospitalizations or deaths), significant reduction in neutralization by antibodies generated during previous infection or vaccination, reduced effectiveness of treatments or vaccines, or diagnostic detection failures.
- Variant of High Consequence
 - A variant of high consequence has clear evidence that prevention measures or medical countermeasures (MCMs) have significantly reduced effectiveness relative to previously circulating variants.

SARS-CoV-2 Sequencing Data, Oklahoma,					
January 1, 2021-August 29, 2021					
Variant Designation and Strain	SARS-CoV-2 Strain	SARS-CoV-2 Strain			
Name	Count	Percentage			
No Concern	395	10.2%			
Variant of Concern	3,400	88.2%			
B.1.1.7 (Alpha)	469	13.8%			
B.1.351 (Beta)	7	0.2%			
B.1.617.2 (Delta)	2,900	85.3%			
P.1 (Gamma)	24	0.7%			
Variant of Interest	18	0.5%			
B.1.525 (Eta)	2	11.1%			
B.1.526/526.1 (lota)	15	83.3%			
B.1.617.1 (Kappa)	1	5.6%			
Variant to Watch	44	1.1%			
C.37 (Lambda)	44	100.0%			
Grand Total	3,857	100.00%			

Additional information on variant classifications and definitions can be found here.

COVID-19 VACCINE BREAKTHROUGH INFECTIONS IN OKLAHOMA

Total Number Reported Vaccine Breakthrough Cases: 6,423

VACCINE BREAKTHROUGH CASES, HOSPITALIZATIONS AND DEATHS AS OF AUGUST 30, 2021

	Number of Fully	Number of Vaccine	Percent of Vaccine Breakthrough		
	Vaccinated OK	Breakthrough	Cases among Fully Vaccinated OK		
Vaccine Brand	Residents*	Cases**	Residents	Hospitalizations	Deaths
Johnson and Johnson	112,618	615	0.54%	46	9
Moderna	710,856	2074	0.29%	130	24
Pfizer	901,735	3734	0.41%	230	41
Total	1,725,209	6423	0.37%	406	74

^{*}Vaccine Denominator: Represents the number of people who have received the second dose in a two-dose COVID-19 vaccine series or one dose of the single-shot Johnson and Johnson's Janssen COVID-19 vaccine.

Source: CDC COVID Data Tracker—COVID-19 Vaccinations in the United States. Accessed: 8/30/21

PROPORTION OF BREAKTHROUGH CASES BY MONTH OF ONSET AS OF AUGUST 30, 2021

	· · · · · · · · · · · · · · · · · · ·				
Month	Breakthrough Cases**	Unvaccinated Cases	Total	Percent of Cases Vaccinated	Percent of Cases Unvaccinated
February 2021	7	23,334	23,341	0.03%	99.97%
March 2021	41	9,127	9,168	0.45%	99.55%
April 2021	195	6,609	6,804	2.87%	97.13%
May 2021	260	4,166	4,426	5.87%	94.13%
June 2021	447	5,683	6,130	7.29%	92.71%
July 2021*	2,623	29,061	31,684	8.28%	91.72%
August 2021*	2,850	55,729	58,579	4.87%	95.13%

^{*}July and August case investigations are still ongoing and data may be subject to change.

^{**}Vaccine breakthrough cases is defined as an individual with a COVID-19 positive laboratory results (PCR/Antigen) and documentation of COVID-19 vaccination that meets the definition of fully vaccinated. (Individuals are considered fully vaccinated ≥2 weeks after receiving the last dose in the COVID-19 vaccine series.)

^{**}Vaccine breakthrough case is defined as an individual with a COVID-19 positive laboratory results (PCR/Antigen) and documentation of COVID-19 vaccination that meets the definition of fully vaccinated. (Individuals are considered fully vaccinated ≥2 weeks after receiving the last dose in the COVID-19 vaccine series.)

DISTRIBUTION OF RECENT COVID-19 HOSPITAL ADMISSIONS BY VACCINATION STATUS AND AGE GROUP AS OF AUGUST 30, 2021

		Hospital Admissions		
Vaccination Status	Age Group	in the last 30 days**	Percent	
Non-Vaccinated	Under 1- 4	34	1.1%	
	5-17	61	2.0%	
	18-35	368	12.2%	
	36-49	555	18.4%	
	50-64	851	28.2%	
	65+	957	31.8%	
	Unknown	3	0.1%	
	Total	2,829	93.9%	
Fully Vaccinated*	18-35	3	2.2%	
	36-49	8	7.6%	
	50-64	39	16.7%	
	65+	135	73.5%	
	Total	185	6.7%	
Total	3,014			

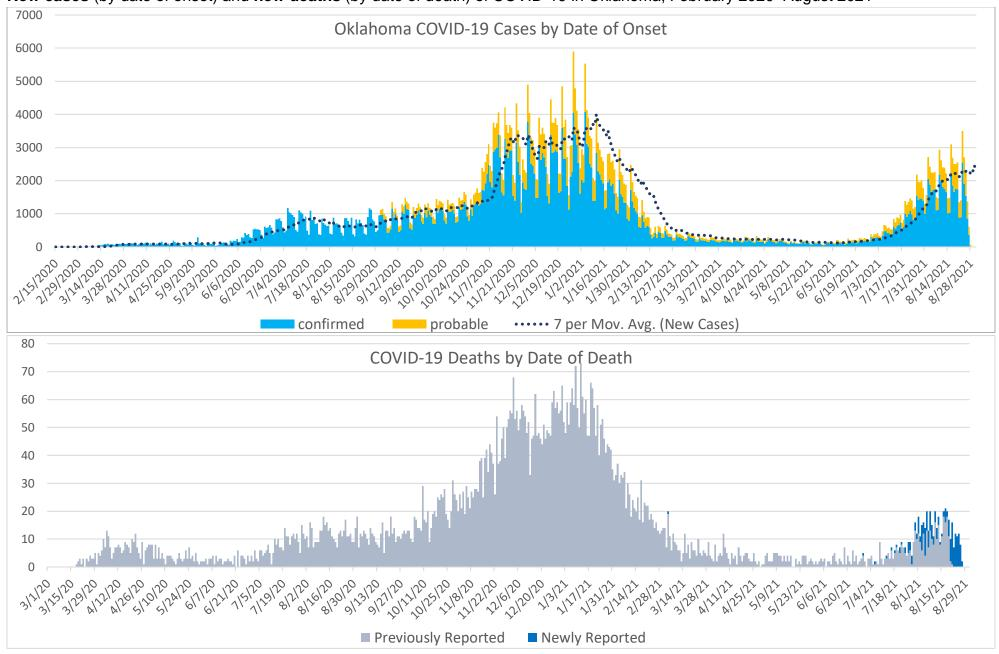
^{*}Vaccine breakthrough cases is defined as an individual with a COVID-19 positive laboratory results (PCR/Antigen) and documentation of COVID-19 vaccination that meets the definition of fully vaccinated. (Individuals are considered fully vaccinated ≥2 weeks after receiving the last dose in the COVID-19 vaccine series.)
**Numbers based on hospital admission date within the past 30 days.

EPIDEMIOLOGICAL ESTIMATES

	Estimate	Notes / Interpretation
Cases		
Cumulative incidence	13,905.6 (per 100,000 persons)	From March 7, 2020 to August 28, 2021 there were about 13,905 (per 100,000) new cases of COVID-19 in Oklahoma.
Absolute change in cumulative incidence from previous week	122.6 (per 100,000 persons)	Compared to August 15- August 21 there were 122.6 (per 100,000) more cases of COVID-19 reported in Oklahoma during the past week (August 22- August 28).
Disease Severity		
Case-fatality risk (crude)	1.5%	The estimate is not adjusted for the lag time from reporting to death (i.e., delay between the time someone dies and the time their death is reported). The fatality estimate could be lower due to cases that were undiagnosed or had milder symptoms.
Cumulative Hospitalization rate (overall)	805.0 (per 100,000 persons)	About 805 people per 100,000 have ever been hospitalized for COVID-19 during this outbreak.

CASES AND DEATHS

New cases (by date of onset) and new deaths (by date of death) of COVID-19 in Oklahoma, February 2020–August 2021



Please note the different axes for new cases (top—from 0 to 7,000 for new cases) and new deaths (bottom—from 0 to 80 for new deaths). Additionally, a 7-day lag has been applied to the COVID-19 case trend line based on information.

DEMOGRAPHIC INFORMATION AS OF AUGUST 31, 2021

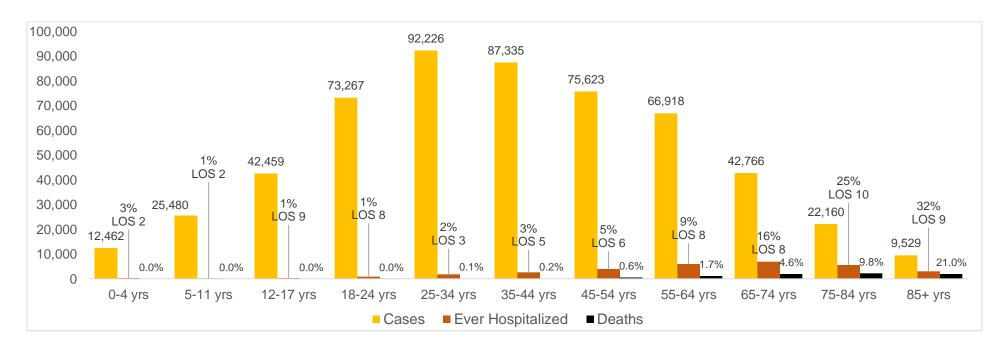
	Case count (aths nt (%)¹	Cumulative Incidence Rate ²	Cumulative Mortality Rate ²
Oklahoma	550,2	39	8,0	001	13,905.6	202.2
Gender						
Male	259,559	(47.2)	4,491	(56.1)	13,290.0	229.9
Female	290,680	(52.8)	3,510	(43.9)	14,606.8	176.4
Unknown	0	(0.0)	0	(0.0)		
Age group						
Under 1- 4	12,462	(2.3)	0	(0.0)	4,876.9	0.0
5-11	25,480	(4.6)	0	(0.0)	6,772.7	0.0
12-17	42,459	(7.7)	4	(0.0)	13,248.2	1.2
18-24	73,267	(13.3)	11	(0.1)	19,235.0	2.9
25-34	92,226	(16.8)	63	(8.0)	16,966.0	11.6
35-44	87,335	(15.9)	171	(2.1)	17,541.6	34.3
45-54	75,623	(13.7)	463	(5.8)	16,674.1	102.1
55-64	66,918	(12.2)	1,135	(14.2)	13,554.5	229.9
65-74	42,766	(7.8)	1,974	(24.7)	11,619.6	536.3
75-84	22,160	(4.0)	2,178	(27.2)	11,486.7	1,129.0
85+	9,529	(1.7)	2,002	(25.0)	12,848.7	2,699.5
Unknown	14	(0.0)				
Race		•				
American Indian or Alaska Native	55,135	(10.0)	700	(8.7)	17,948.6	227.9
Asian or Pacific Islander	9,474	(1.7)	92	(1.1)	10,698.7	103.9
Black or African American	31,761	(5.8)	527	(6.6)	11,040.4	183.2
Multiracial/Other	19,155	(3.5)	223	(2.8)	4,629.5	53.9
White	311,001	(56.5)	5,813	(72.7)	10,928.0	204.3
Unknown	123,713	(22.5)	646	(8.1)	·	
Ethnicity	<u> </u>	. ,		. ,		
Hispanic or Latino	52,862	(9.6)	402	(5.0)	12,319.9	93.7
Not Hispanic or Latino	348,122	(63.3)	6,635	(82.9)	9,906.7	188.8
Unknown/Other	149,255	(27.1)	964	(12.0)	·	

^{1.} Percentages may not add up to 100 due to rounding. 2. Rate per 100,000 population based on 2019 Census Population data.

NEW CASES, HOSPITALIZATIONS, AND DEATHS BY AGE GROUP FOR THE WEEK OF AUG 22-28

Age group	Percentage of Population Fully Vaccinated	New Cases (%)	New Hospitalizations (%)	New Deaths (%)
Under 1- 4	· -	795 (4.0%)	6 (0.7%)	0 (0.0%)
5-11	-	2339 (11.9%)	6 (0.7%)	0 (0.0%)
12-17	21.9%	2386 (12.1%)	9 (1.0%)	1 (0.5%)
18-24	29.7%	2427 (12.4%)	34 (3.9%)	1 (0.5%)
25-34	31.6%	3163 (16.1%)	70 (8.1%)	6 (3.2%)
35-44	40.6%	2827 (14.4%)	95 (10.9%)	10 (5.3%)
45-54	46.5%	2101 (10.7%)	132 (15.2%)	26 (13.8%)
55-64	54.9%	1811 (9.2%)	197 (22.7%)	44 (23.3%)
65-74	70.1%	1082 (5.5%)	170 (19.6%)	34 (18.0%)
75-84	69.0%	545 (2.8%)	102 (11.7%)	36 (19.0%)
85+	63.1%	163 (0.8%)	48 (5.5%)	31 (16.4%)
Unknown	-	6 (0.0%)	0 (0.0%)	0 (0.0%)

CUMULATIVE CASES, PERCENT HOSPITALIZED, AVERAGE LENGTH OF STAY (JULY 2021 CASES) AND DEATHS BY AGE GROUP



AT-RISK SETTINGS

HEALTHCARE & NON-HEALTHCARE

Status	Non-Healthcare Worker count (%)	Healthcare Worker count (%)
Active	26,437 (5,0)	203 (1.1)
Deceased	7,924(1.5)	77 (0.4)
Recovered	498,209 (93.6)	17,389 (98.4)

CORRECTIONAL FACILITIES¹

	Cases (%)	Deaths (%)
Inmates	5,180 (76.0%)	53 (91.4%)
Staff	1,640 (24.0%)	5 (8.6%)
Total	6,808	58

¹Correctional facilities include prisons, jails, and juvenile detention center

LONG TERM CARE (LTC) FACILITIES²

	Cases (%)	Deaths (%)
Residents	8,645 (62.3)	1,717 (98.7)
Staff	5,229 (37.7)	22 (1.3)
Total	13,874	1,739

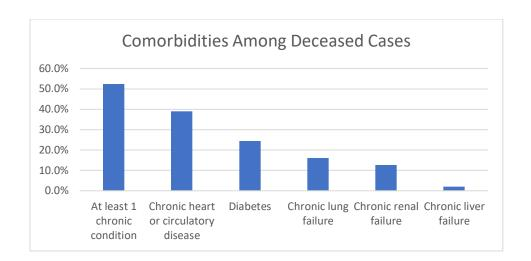
²Long term care facility or nursing home.

Detailed counts of LTC Cases by County and Facility can be found at the end of this report.

COMORBIDITIES AMONG DECEASED CASES

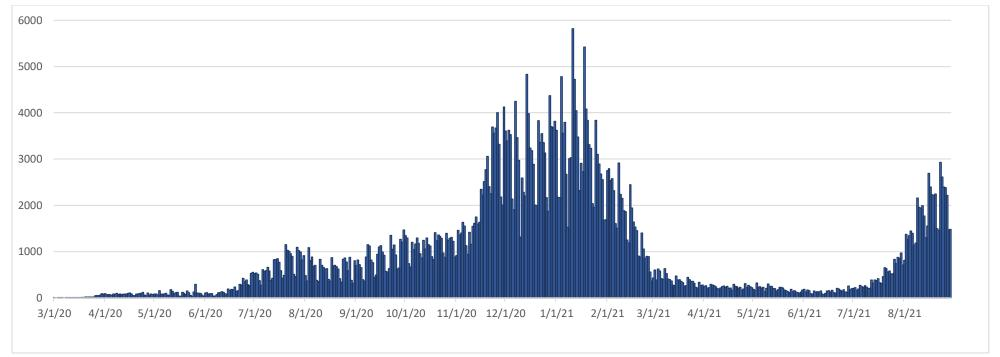
Comorbidities	Number (%)
At least 1 chronic condition ⁴	4,197 (52.5%)
Chronic heart or circulatory disease	3,116 (38.9%)
Diabetes	1,958 (24.5%)
Chronic lung failure	1,287 (16.1%)
Chronic renal failure	1,010 (12.6%)
Chronic liver failure	159 (2.0%)

⁴Chronic conditions include chronic heart or circulatory disease, diabetes, chronic lung failure, chronic liver failure and renal failure.



RECOVERED CASES

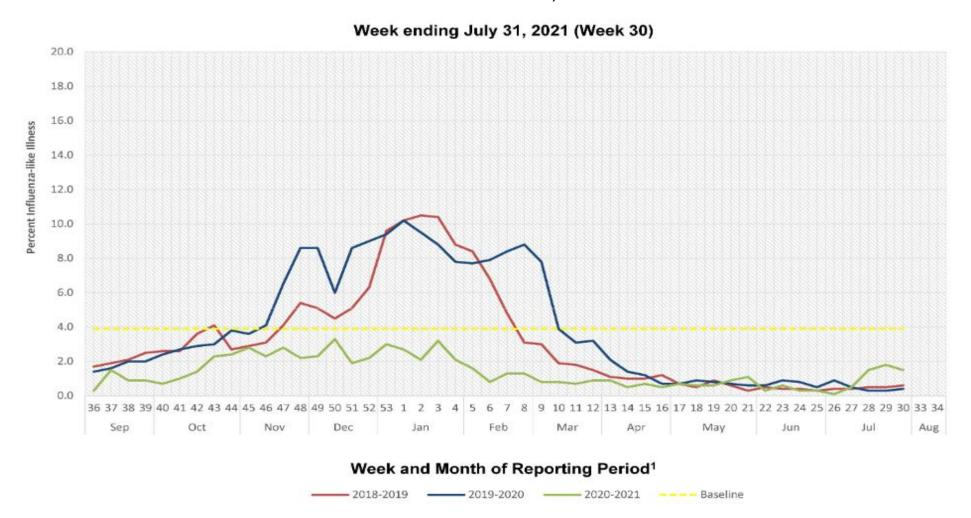
Distribution of recovered cases of COVID-19, March 2020 - August 2021, Oklahoma



Recovered case: is not deceased and 14 days after symptom onset/specimen collection. Please note that the definition for recovered was changed starting May 4, 2021 due to incomplete data on hospitalizations which may result in an inaccurate estimation of the active cases.

SYMPTOMS CRITERIA

WEEKLY PERCENT OF INFLUENZA-LIKE ILLNESS BASED ON TOTAL PATIENT VISITS TO SENTINEL CLINICIANS, OKLAHOMA VIRAL RESPIRATORY ILLNESS SURVEILLANCE SYSTEM, 2018-2021



¹These units correspond to the number of weeks in a year and allow for a comparison between multiple seasons.

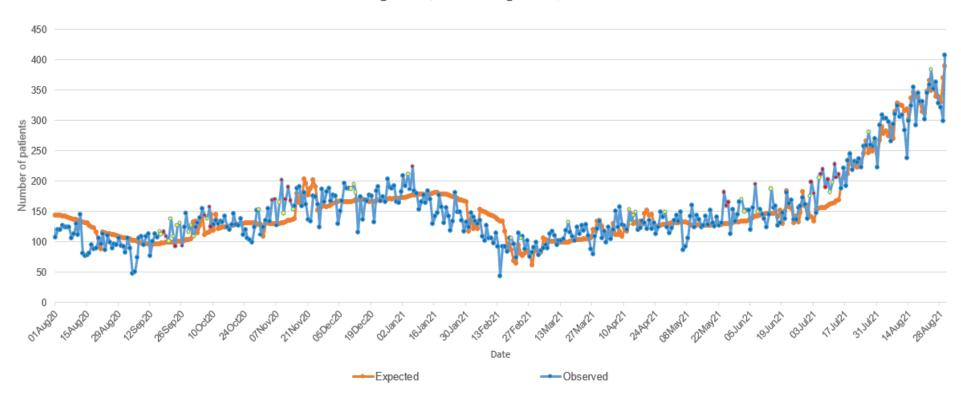
Interpretation: Data on Influenza-Like Illness (ILI) decreased to 1.1% of outpatient visits exhibiting fever with cough or sore throat. The most current week's value of 1.1% was below Oklahoma's baseline ILI of 3.9%.

Note: Data current up to week ending July 31, 2021 (Week 30). ILI graph will be updated monthly between Week 21 through Week 39

Source: https://oklahoma.gov/content/dam/ok/en/health/health2/aem-documents/prevention-and-preparedness/acute-disease-service/disease-information/flu-view

COVID-19 RELATED EMERGENCY DEPARTMENT VISITS

Oklahoma State Syndromic Surveillance of COVID-19 related ED Visits August 01, 2020 – August 30, 2021

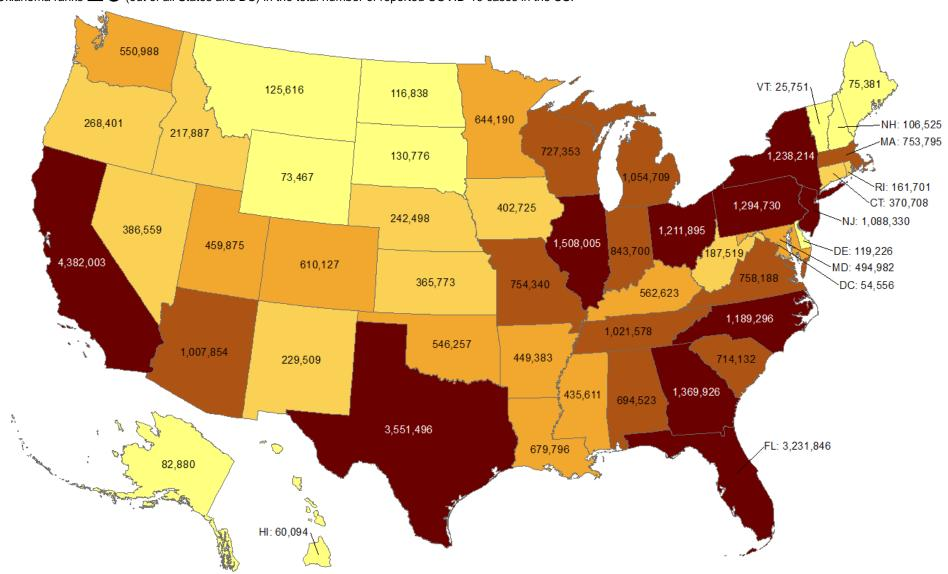


Interpretation: Data from syndromic surveillance shows that the number of COVID-19 related emergency department visits were within the expected range for the past 2 weeks as indicated by no red dots on the observed line.

OKLAHOMA IN COMPARISON

Total number of reported COVID-19 cases

Oklahoma ranks 26 (out of all States and DC) in the total number of reported COVID-19 cases in the US.

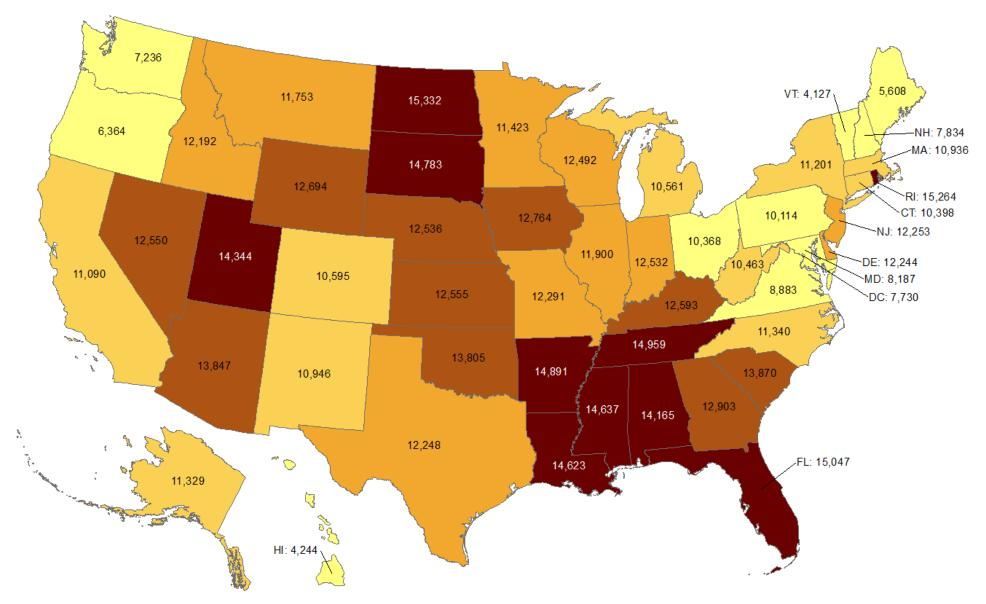


Data from CDC. Available at https://www.cdc.gov/covid-data-tracker/index.html Data as of August 30, 2021

NOTE: CDC numbers include both Confirmed and Probable cases.

Cumulative incidence of reported COVID-19 cases

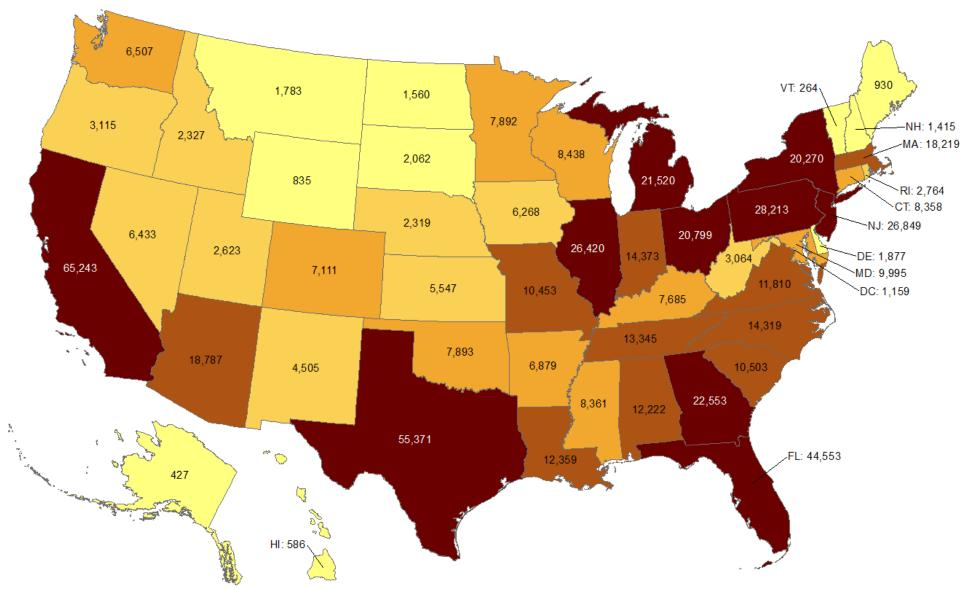
Oklahoma ranks 13 (out of all States and DC) in the cumulative incidence (per 100,000 persons) of reported COVID-19 cases in the US.



Data from CDC. Available at https://www.cdc.gov/covid-data-tracker/index.html Data as of August 30, 2021

Total number of reported COVID-19 deaths

Oklahoma ranks **25** (out of all States and DC) in the total number of reported COVID-19 deaths in the US.

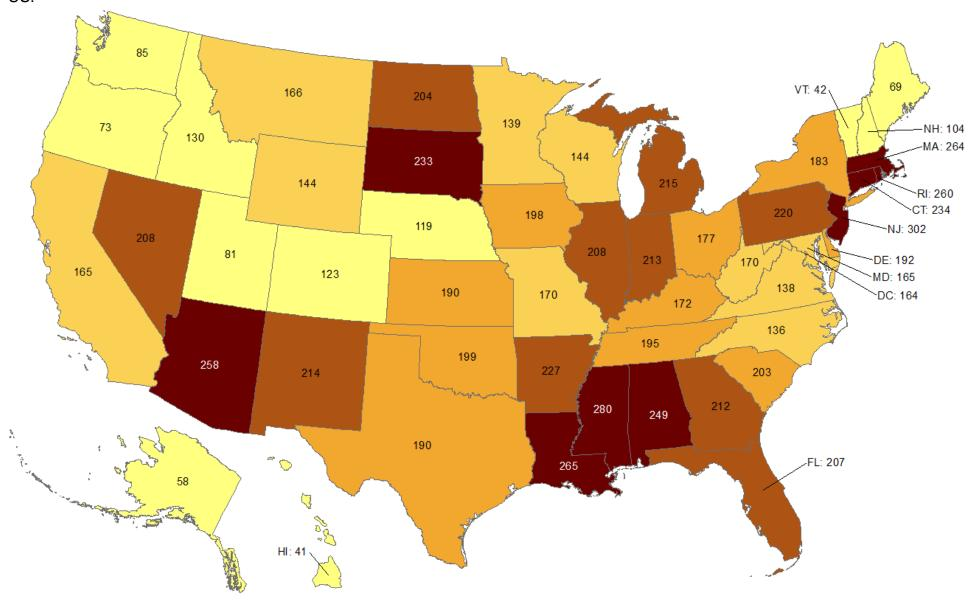


Data from CDC. Available at https://www.cdc.gov/covid-data-tracker/index.html Data as of August 30, 2021

NOTE: CDC numbers include both Confirmed and Probable cases.

Cumulative death rate of reported COVID-19 cases

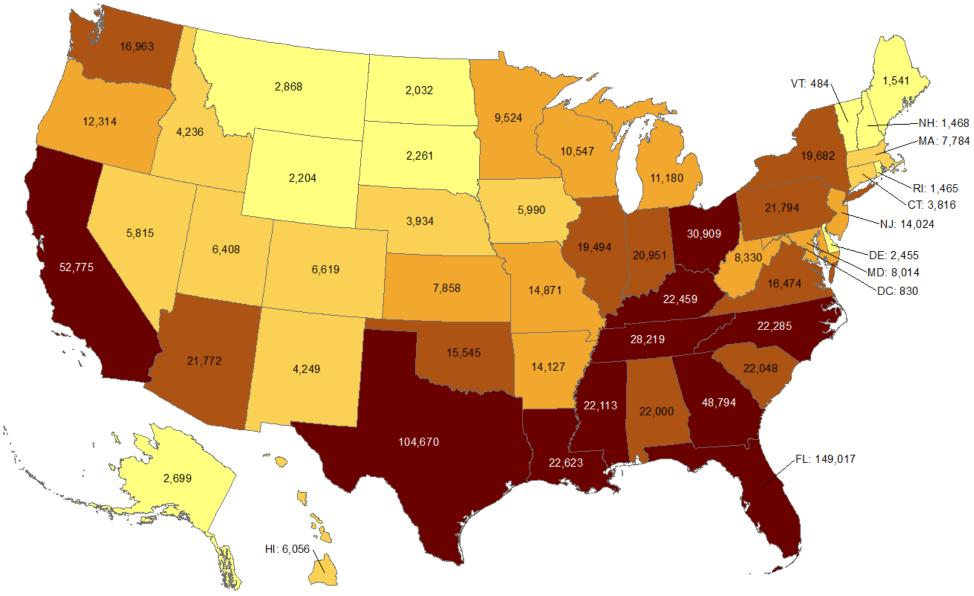
Oklahoma ranks **21** (out of all States and DC) in the cumulative death rate (per 100,000 persons) of reported COVID-19 cases in the US.



Data from CDC. Available at https://www.cdc.gov/covid-data-tracker/index.html Data as of August 30, 2021

Total number of reported COVID-19 cases in last 7 days

Oklahoma ranks **20** (out of all States and DC) in the total number of reported COVID-19 cases in the last 7 days.



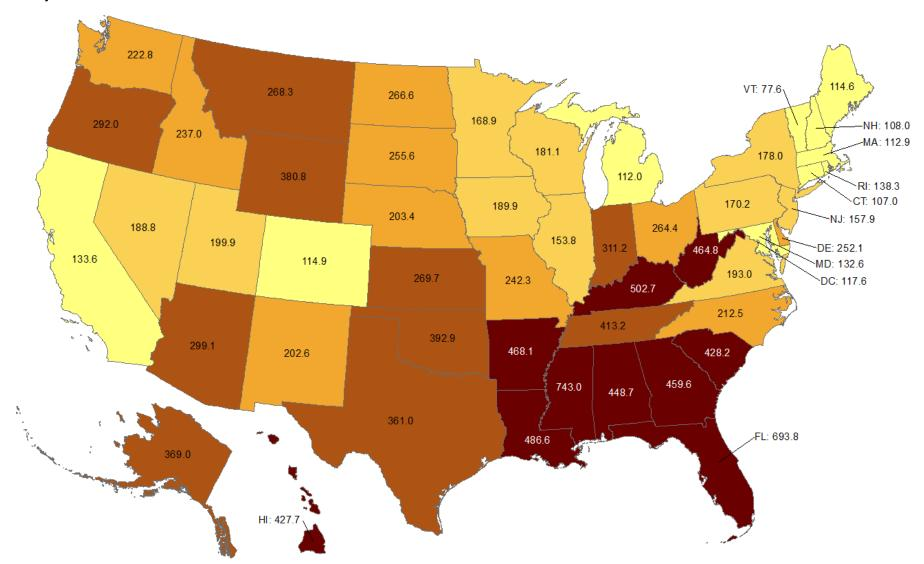
Data from CDC. Available at https://www.cdc.gov/covid-data-tracker/index.html

Data as of August 30, 2021

NOTE: CDC numbers include both Confirmed and Probable cases. Total new cases reported August 24, 2021 – August 30, 2021.

Cumulative incidence of reported COVID-19 cases in last 7 days

Oklahoma ranks 12 (out of all States and DC) in the cumulative incidence (per 100,000 persons) of reported COVID-19 cases in the last 7 days.

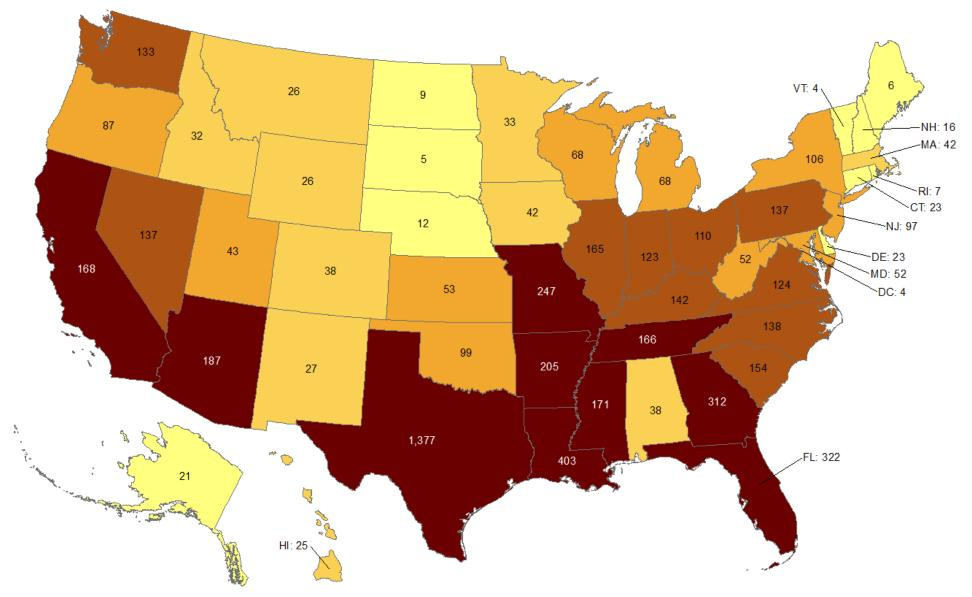


Data from CDC. Available at https://www.cdc.gov/covid-data-tracker/index.html Data as of August 30, 2021

NOTE: Totals per 100,000 people in the last 7 days are calculated as the 7-day moving average of new cases or deaths (August 24, 2021 + 6 preceding days divided by 7) per 100,000 people using the U.S. Census Bureau, 2019.

Total number of reported COVID-19 deaths in last 7 days

Oklahoma ranks **22** (out of all States and DC) in the total number of reported COVID-19 deaths in the last 7 days.

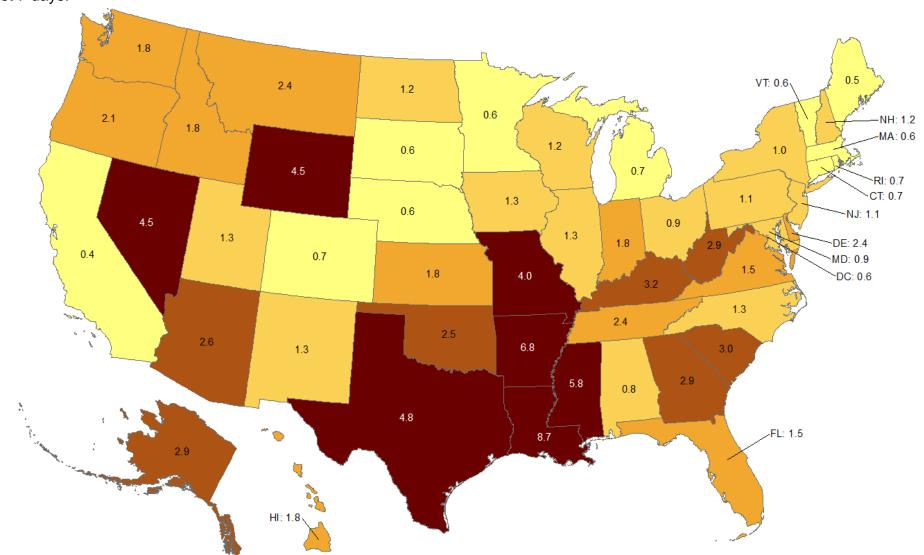


Data from CDC. Available at https://www.cdc.gov/covid-data-tracker/index.html
Data as of August 30, 2021

NOTE: CDC numbers include both Confirmed and Probable cases. Total new cases reported August 24, 2021 – August 30, 2021.

Cumulative death rate of reported COVID-19 cases in last 7 days

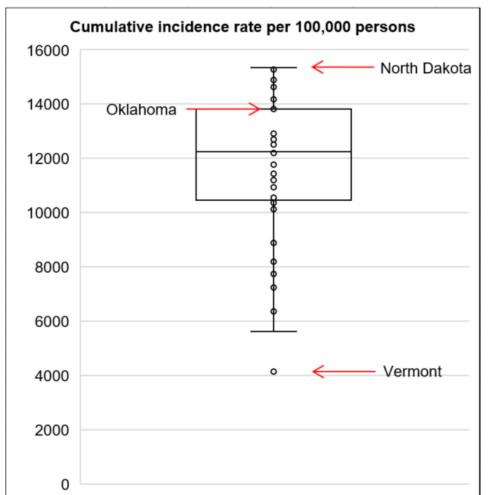
Oklahoma ranks 14 (out of all States and DC) in the cumulative death rate (per 100,000 persons) of reported COVID-19 cases in the last 7 days.

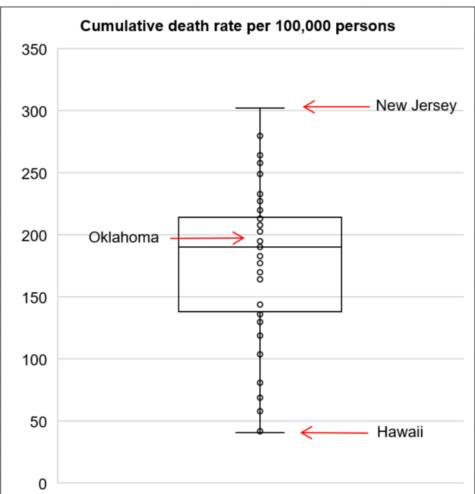


Data from CDC. Available at https://www.cdc.gov/covid-data-tracker/index.html Data as of August 30, 2021

NOTE: Totals per 100,000 people in the last 7 days are calculated as the 7-day moving average of new cases or deaths (August 24, 2021 + 6 preceding days divided by 7) per 100,000 people using the U.S. Census Bureau, 2019.

Cumulative incidence and cumulative death rate of reported COVID-19 cases





Interpretation: Oklahoma has cumulative incidence rate that is **the 75**th **percentile** of the US and cumulative death rate that is between 50th and 75th percentile of the US.

......

OKLAHOMA EXCESS DEATH ANALYSIS

- + indicates observed count above threshold
- Predicted number of deaths from all causes
- upper bound threshold for excess deaths

Weekly number of deaths (from all causes)

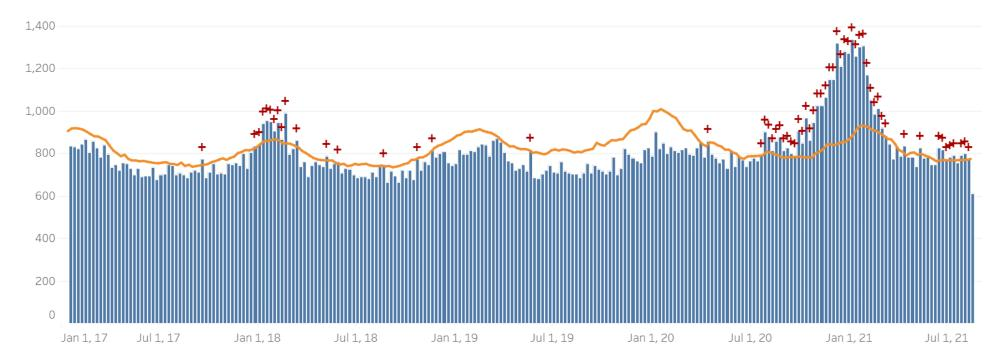


Figure notes: Contains data up to the week-ending date of August 14, 2021. Data in recent weeks are incomplete. Only 60% of the death records are submitted to NCHS within 10 days of the date of death, and completeness varies by jurisdiction.

Source: CDC, National Center for Health Statistics, https://www.cdc.gov/nchs/nvss/vsrr/covid19/excess_deaths.htm#dashboard, August 31, 2021 2:20PM

.....

COVID-19 LTC OR NURSING HOME ASSOCIATED CASES BY COUNTY

Status as of 7:00 AM August 31, 2021

Data are preliminary and are subject to change as cases are processed.

County of Residence	Cases	Recovered**	Deaths
Adair	40	33	7
Alfalfa	12	11	0
Atoka	94	88	6
Beaver	22	18	3
Beckham	167	151	16
Blaine	54	51	3
Bryan	192	173	19
Caddo	175	153	22
Canadian	249	231	18
Carter	193	156	35
Cherokee	159	134	25
Choctaw	108	98	9
Cleveland	773	646	123
Coal	72	64	8
Comanche	254	222	30
Cotton	51	42	9
Craig	54	51	3
Creek	255	229	26
Custer	244	195	47
Delaware	255	208	43

County of Residence	Cases	Recovered**	Deaths
Dewey	18	17	1
Ellis	7	7	0
Garfield	306	266	35
Garvin	91	84	7
Grady	227	193	34
Grant	15	13	2
Greer	58	51	7
Harmon	56	55	1
Harper	3	2	1
Haskell	69	64	5
Hughes	37	36	1
Jackson	123	103	20
Jefferson	28	25	3
Johnston	35	29	6
Kay	235	207	26
Kingfisher	124	108	15
Kiowa	47	38	9
Latimer	47	40	6
Le Flore	263	245	17
Lincoln	144	120	24
Logan	164	142	20
Love	31	28	3
Major	82	66	12

County of Residence	Cases	Recovered**	Deaths
Marshall	33	32	1
Mayes	140	131	9
McClain	162	146	16
McCurtain	101	81	20
McIntosh	127	115	12
Murray	80	72	5
Muskogee	429	380	48
Noble	157	153	4
Nowata	82	81	1
Okfuskee	43	42	1
Oklahoma	1,961	1,692	269
Okmulgee	102	98	3
Osage	118	103	14
Ottawa	271	244	24
Pawnee	117	96	20
Payne	156	148	8
Pittsburg	331	293	36
Pontotoc	76	67	8
Pottawatomie	236	212	22
Pushmataha	71	66	5
Roger Mills	3	2	1
Rogers	510	430	78
Seminole	165	155	9

County of Residence	Cases	Recovered**	Deaths
Sequoyah	107	92	14
Stephens	263	244	18
Texas	72	62	10
Tillman	32	30	2
Tulsa	1,598	1,292	292
Wagoner	188	169	19
Washington	363	314	49
Washita	43	41	2
Woods	42	37	5
Woodward	62	55	7
Total	13,874	12,068	1,739

^{**} Recovered case: is not deceased and 14 days after symptom onset/specimen collection. Please note that the definition for recovered was changed starting May 4, 2021 due to incomplete data on hospitalizations which may result in an inaccurate estimation of the active cases.

COVID-19 LTC OR NURSING HOME ASSOCIATED CASES BY FACILITY

Status as of 7:00 AM August 31, 2021

Data are preliminary and are subject to change as cases are processed.

Facility	Cases	Recovered**	Deaths
Aberdeen Heights Assisted Living Community	15	12	3
Aberdeen Memory Care of Tulsa	6	2	4
Accel at Crystal Park	51	41	10
Ada Care Center	7	7	0
Adams PARC Post Acute Recovery Center	108	89	19
Albert Hall	7	7	0
Alcis Place	1	1	0
Ambassador Manor Nursing Center	36	26	10
Anadarko Nursing & Rehab	43	41	2
Angelwood Assisted Living and Memory Care	1	1	0
Antlers Manor	29	29	0
Arbor House Assisted Living Center - Norman	22	14	8
Arbor House Assisted Living Center of Mustang	37	30	7
Arbor House Assisted Living of Midwest City	4	3	1
Arbor House Reminisce	36	28	8
Arbor Village	12	11	1
Artesian Home	26	20	3
Ash Street Place	6	5	0
Ashbrook Village	5	5	0
Aspen Health and Rehab	15	15	0

Facility	Cases	Recovered**	Deaths
Atoka Manor	82	76	6
Autumn Leaves of Edmond	34	30	4
Autumn Leaves of Southwest Oklahoma City	3	2	1
Autumn Leaves of Tulsa	6	5	1
Avondale Cottage of Pryor	1	1	0
Avonlea Cottage of Seminole	21	20	1
Avonlea Cottage of Shawnee, LLC	10	10	0
Ayers Nursing Home	19	12	7
Ballard Nursing Center	27	22	5
Baptist Village of Hugo	61	57	4
Baptist Village of Oklahoma City	64	59	5
Baptist Village of Owasso	57	46	11
Baptist Village of Owasso AL	26	25	1
Barnsdall Nursing Home	14	13	1
Bartlesville Assisted Living	34	34	0
Bartlesville Health and Rehabilitation Community	108	86	22
Beacon Ridge	13	13	0
Beadles Nursing Home	34	29	5
Beare Manor	32	23	9
Beaver County Nursing Home	22	18	3
Beehive Homes of Broken Arrow	1	1	0
Beehive Homes of Glenpool	2	2	0
Belfair of McAlester	12	8	2

Facility	Cases	Recovered**	Deaths
Belfair of Shawnee	3	3	0
Bell Avenue Nursing Center	44	40	4
Bellarose Senior Living	8	5	3
Bellevue Health and Rehabilitation	106	85	21
Betty Ann Nursing Center	29	27	2
Beverly Place	1	1	0
Billings Fairchild Center, Inc	132	130	2
Binger Nursing and Rehabilitation	63	51	12
Blue Ridge Place	1	1	0
Blue River Healthcare, Inc	26	21	5
Boyce Manor Nursing Home	13	12	1
Bradford Village Healthcare Center: Nursing Home	23	19	4
Brentwood Extended Care & Rehab	24	22	2
Broadway Living Center	6	5	1
Broadway Manor Nursing Home	48	40	8
Broken Arrow Assisted Living	7	5	2
Broken Arrow Nursing Home, Inc.	37	31	6
Broken Bow Nursing Home	57	45	12
Brookdale Ada	5	5	0
Brookdale Bartlesville North	23	19	4
Brookdale Bartlesville South	16	14	2
Brookdale Broken Arrow	13	11	2
Brookdale Cedar Ridge	17	13	2

Facility	Cases	Recovered**	Deaths
Brookdale Chickasha	23	17	6
Brookdale Claremore	7	6	1
Brookdale Durant	27	25	2
Brookdale Edmond Danforth	20	16	4
Brookdale Edmond Santa Fe	6	6	0
Brookdale Enid	4	4	0
Brookdale Muskogee	23	17	6
Brookdale Norman	1	1	0
Brookdale Owasso	2	2	0
Brookdale Shawnee	1	0	1
Brookdale Stillwater	5	4	1
Brookdale Tulsa 71st and Sheridan	67	53	14
Brookdale Tulsa Midtown	11	8	3
Brookdale Tulsa South	7	6	1
Brookdale Village	3	2	1
Brookdale Weatherford	14	12	2
Brookridge Retirement Community	8	8	0
Brookside Nursing Center	7	7	0
Brookwood Skilled Nursing and Therapy	11	8	3
Burford Manor	17	16	1
Calera Manor, LLC	2	2	0
Callaway Nursing Home	14	13	0
Canoe Brook Ardmore	5	5	0

Facility	Cases	Recovered**	Deaths
Capitol Hill Skilled Nursing and Therapy	48	41	7
Carnegie Nursing Home, Inc.	39	33	6
Cedar Creek Nursing Center	80	74	5
Cedar Crest Manor	28	28	0
Cedarcrest Care Center	53	44	9
Center of Family Love	17	17	0
Chandler Therapy & Living Center, LLC	60	51	9
Checotah Nursing Center	8	6	2
Cherokee County Nursing Center	65	56	9
Chickasha Nursing Center, Inc	13	9	4
Chisholm Trail Assisted Living	20	19	1
Choctaw Nation Nursing Home	37	32	5
Cimarron Nursing Center	23	19	4
Cimarron Pointe Care Center	26	23	3
Claremore Skilled Nursing and Therapy	16	13	3
Cleveland Manor Nursing & Rehab	69	58	10
Clinton Therapy & Living Center	5	5	0
Colonial Manor II	59	58	1
Colonial Manor Nursing Home	25	21	4
Colonial Park Manor, LLC	6	6	0
Colonial Terrace Care Center	28	28	0
Community Health Care of Gore	12	12	0
Community Health Center	11	9	2

Facility	Cases	Recovered**	Deaths
Copp's Residential Care, Inc	3	3	0
Cordell Christian	11	11	0
Corn Heritage Village and Rehab	27	26	1
Corn Heritage Village and Rehab of Weatherford	65	53	11
Cottonwood Creek Skilled Nursing & Therapy	35	29	6
Country Club Care	91	86	5
Country Club at Woodland Hills	8	8	0
Country Lane	3	3	0
Country Place	1	1	0
Countryside Estates	17	15	2
Countrywood Assisted Living and Memory Care	12	8	4
Covenant Living at Inverness	30	27	3
Covenant Living of Bixby	6	6	0
Coweta Manor Nursing Home	75	63	12
Creek Place	3	3	0
Creekside Village	14	13	1
Cross Place	1	1	0
Cross Timbers Nursing and Rehabilitation	59	56	3
Crossroads Residential Care	16	14	2
Crystal Place, LLC	1	1	0
Dogwood Creek Retirement Center	8	8	0
Dorset Place - Assisted Living	1	1	0
Dr W F & Mada Dunaway Manor	41	36	5

Facility	Cases	Recovered**	Deaths
Drumright Nursing Home	46	44	2
Duncan Assisted Living	19	18	1
Duncan Community Residence	1	1	0
Eastgate Village Retirement Center	103	95	8
Eastwood Manor	95	89	5
Eden Care - The Greens	1	1	0
Edith Kassanavoid Gordon Assisted Living Center	2	2	0
Edmond Healthcare Center	46	37	9
El Reno Post-Acute Rehabilitation Center	12	10	2
Elk City Nursing Center	59	51	8
Elk Crossing	37	30	7
Elkwood Assisted Living and Memory Care	25	22	3
Elmbrook Home	16	14	2
Elmwood Manor Nursing Home	14	14	0
Emerald Care Center Claremore	124	108	16
Emerald Care Center Midwest	72	65	7
Emerald Care Center Southwest LLC	59	57	2
Emerald Care Center Tulsa	39	32	7
Emerald Square Assisted Living Community	3	3	0
English Village Manor	50	39	11
Enid Senior Care	17	14	2
Epworth Villa Health Services	31	29	2
Eufaula Manor Nursing and Rehabilitation Center	78	71	7

Facility	Cases	Recovered**	Deaths
Fairfax Manor	31	26	5
Fairmont Skilled Nursing and Therapy	78	71	7
Fairview Fellowship Home for Senior Citizens, Inc	91	77	10
Family Care Center of Fairland	2	2	0
Family Care Center of Kingston	20	19	1
Faye's Place	7	7	0
Featherstone Assisted Living Community of Ada	4	4	0
Featherstone Assisted Living Community of Durant	5	5	0
Featherstone Assisted Living Community of Moore	37	32	5
First Shamrock Care Center	5	5	0
Forest Hills Care and Rehabilitation Center	32	26	6
Forrest Manor Nursing Center	52	48	4
Fort Gibson Nursing Home	21	17	4
Fountain View Manor, Inc	10	9	1
FountainBrook Assisted Living and Memory Support	10	10	0
Four Seasons Rehabilitation & Care	42	41	1
Franciscan Villa	127	105	22
Garland Road Nursing and Rehab Center	12	10	2
Gatesway Foundation, Inc	3	3	0
Glade Avenue Assisted Living	5	5	0
Glade Avenue South	6	3	3
Glenhaven Retirement Village	77	69	8
Glenwood Healthcare	25	15	9

Facility	Cases	Recovered**	Deaths
Go Ye Village Continuum of Care Retirement Community	9	4	5
Golden Age Nursing Home of Guthrie, LLC	87	68	19
Golden Oaks Village	42	28	11
Grace Living Center - Buffalo	1	0	1
Grace Living Center - Clinton	18	15	3
Grace Living Center - Jenks	41	32	9
Grace Living Center - Norman	88	71	17
Grace Living Center - Stillwater	16	15	1
Grace Living Center - Tahlequah East Shawnee	4	2	2
Gracewood Health and Rehab	45	37	8
Gran Grans Place	1	1	0
Grand Lake Villa	35	24	9
Grandwood Assisted Living, LC	40	34	6
Green Country Care Center	103	90	12
Green Country Village Assisted Living Center	6	6	0
Green Tree at Sand Springs	30	23	5
Greenbrier Nursing Home	48	45	3
Greenbrier Village Residential Living, LLC	14	14	0
Gregston Nursing Home, Inc.	13	12	1
Grove Nursing Center	96	77	19
Harborchase of Oklahoma City	1	1	0
Harrah Nursing Center	48	42	6
Haskell Care Center	8	8	0

Facility	Cases	Recovered**	Deaths
Haskell County Nursing Center, Inc	67	62	5
Hays House	37	37	0
Heartsworth Center for Nursing and Rehabilitation	49	46	3
Heartsworth House Assisted Living	1	1	0
Heatheridge Residential Care Center	22	16	6
Heavener Nursing & Rehab	55	47	8
Hennessey Nursing & Rehab	79	72	7
Henryetta Community Skilled Healthcare & Rehab	7	6	1
Hensley Nursing & Rehab	36	31	5
Heritage Assisted Living	6	6	0
Heritage Community	32	27	5
Heritage Hills Living & Rehabilitation Center	70	67	3
Heritage Manor	30	29	1
Heritage Park	7	4	3
Heritage Point of Oklahoma City	2	2	0
Heritage Point of Tulsa	7	7	0
Heritage Skilled Nursing & Therapy	7	6	0
Heritage Villa Nursing Center	21	17	4
Heritage Village Nursing Home	14	14	0
Heritage at Brandon Place Health and Rehabilitation	57	51	6
High Cedar Residential Care	1	1	0
Higher Call Nursing Center	38	30	7
Highland Park Health Care	10	9	1

Facility	Cases	Recovered**	Deaths
Hill Nursing Home, Inc	16	15	1
Hillcrest Manor Nursing Center	7	2	5
Hillcrest Nursing Center	21	20	1
Hobart Nursing & Rehab	23	20	3
Holiday Heights Nursing Home	13	10	2
Home of Hope Elmwood House	1	1	0
Home of Hope Scraper House	1	1	0
Homestead Residential Care	2	2	0
Homestead of Bethany, LLC	9	8	1
Homestead of Hugo	44	38	5
Homestead of Owasso	15	15	0
Ignite Medical Resort Norman, LLC	46	37	9
Ignite Medical Resort OKC	109	95	14
Iris Memory Care of Edmond	10	7	3
Jacquelyn House	2	2	0
Jan Frances Care Center	14	12	2
John H. Johnson Care Suites	10	10	0
Kenwood Manor	23	22	1
Kingwood Skilled Nursing and Therapy	28	25	3
Lake Country Nursing Center	30	27	3
Lake Drive Care and Rehabilitation Center	41	41	0
Lakeland Manor, Inc	14	11	3
Lakeview Nursing & Rehab	21	19	2

Facility	Cases	Recovered**	Deaths
Landmark of Midwest City Rehabilitation and Nursing	43	37	6
Lane Nursing & Ventilator Care	2	2	0
Latimer Nursing Home	25	21	4
Legacy Village of Stillwater	16	16	0
Legend at 71st St	16	13	3
Legend at Council Road	7	7	0
Legend at Mingo Road	4	4	0
Legend at Rivendell	61	48	13
Leisure Village Health Care Center	51	39	12
Lexington Nursing Home	15	13	2
Liberty Place	2	2	0
Lindsay Nursing & Rehab	34	31	3
Linwood Village Nursing & Retirement Apts	15	15	0
Lyndale at Edmond	2	2	0
Magnolia Creek Skilled Nursing and Therapy	43	34	9
Mangum Skilled Nursing and Therapy	60	54	6
Maple Lawn Nursing and Rehabilitation	20	16	4
Maplewood Care Center	36	31	4
Marlow Nursing & Rehab	16	15	1
McAlester Nursing & Rehab	51	47	4
McCall's Chapel School, Inc #11	2	2	0
McCall's Chapel School, Inc #13	1	1	0
McCall's Chapel School, Inc #4	1	1	0

Facility	Cases	Recovered**	Deaths
McCall's Chapel School, Inc #7	1	1	0
McCall's Chapel School, Inc #8	1	1	0
McCall's Chapel School, Inc #9	1	1	0
McLoud Nursing Center	5	5	0
McMahon-Tomlinson Nursing Center	45	39	4
Meadow Brook Residential Care	29	29	0
Meadowbrook Nursing Center	42	39	3
Meadowlake Estates	84	67	17
Meadowlakes Retirement Village	1	1	0
Medical Park West Rehabilitation	9	7	2
Medicallodges Dewey	6	6	0
Meeker Nursing Center	51	36	15
Memorial Heights Nursing Center	27	20	7
Memorial Nursing Center	27	26	1
Memory Care Center at Emerald	13	12	1
Meridian Nursing Home	16	15	1
Miami Nursing Center, LLC	87	80	7
Mid-Del Skilled Nursing and Therapy	25	24	1
Miller's Residential Care, LLC	2	2	0
Mitchell Manor	84	79	5
Monroe Manor	17	11	3
Montereau, Inc Assisted Living	24	18	5
Montereau, Inc LTC/SNF	8	8	0

Facility	Cases	Recovered**	Deaths
Montevista Rehabilitation and Skilled Care	21	18	3
Mooreland Heritage Manor	25	23	2
Muscogee (Creek) Nation Skilled Nursing Facility	1	1	0
Muskogee Nursing Center	20	19	1
New Hope Retirement & Care Center	3	3	0
Noble Health Care Center	81	76	5
North County Assisted Living	6	5	1
North County Center for Nursing and Rehabilitation	36	32	4
North Winds Living Center	2	2	0
Northhaven Place	10	9	1
Northwest Nursing Center	3	3	0
Nowata Nursing Center	5	4	1
Oak Hills Living Center	20	19	1
Oakridge Home	13	10	2
Oakridge Nursing Center	60	53	7
Okemah Care Center	27	25	2
Oklahoma Methodist Manor AL	5	4	1
Oklahoma Methodist Manor NH	36	32	3
Oklahoma Veterans Center, Ardmore Division	35	22	13
Oklahoma Veterans Center, Claremore Division	314	268	45
Oklahoma Veterans Center, Clinton Division	155	122	33
Oklahoma Veterans Center, Lawton-Ft. Sill Division	44	37	7
Oklahoma Veterans Center, Norman Division	93	64	27

Facility	Cases	Recovered**	Deaths
Oklahoma Veterans Center, Sulfur Division	50	49	1
Oklahoma Veterans Center, Talihina Division	33	28	4
Okmulgee Terrace	2	2	0
Osage Nursing Home, LLC	30	29	1
Oxford Glen at Owasso	25	20	5
Parkhill North Nursing Home	21	19	2
Parkland Manor	1	1	0
Parkview Pointe Senior Living	1	1	0
Pauls Valley Care Center	1	1	0
Perry Green Valley Nursing Center, LLC	29	27	2
Pleasant Valley Health Care Center	80	75	4
Pocola Health & Rehab	60	56	4
Ponca City Nursing and Rehabilitation	68	60	8
Prairie House Assisted Living & Memory Care	8	5	3
Prairie Pointe at Stroud	11	11	0
Primrose Retirement Community of Shawnee	12	12	0
Primrose Retirement Community of Stillwater	3	3	0
Providence House	8	8	0
Providence Place	1	1	0
Purcell Care Center, LLC	42	35	7
Quail Creek Senior Living	23	19	4
Quail Ridge Living Center, Inc (Colcord, OK)	37	35	2
Quail Ridge Senior Living	27	21	6

Facility	Cases	Recovered**	Deaths
Quinton Manor Nursing Home	10	10	0
RT 66 Residential Care Home, LLC	7	7	0
Rainbow Health Care Community: Nursing Home	84	75	9
Rambling Oaks (Norman)	29	26	3
Rambling Oaks Courtyard Assisted Living & Memory Care	9	9	0
Ranch Terrace Nursing Home	22	19	3
Ranchwood Nursing Center	36	34	2
Reliant Living Center	19	18	1
Reliant Living Center of Del City	3	3	0
River Oaks Skilled Nursing	50	43	6
Riverside Health Services LLC	18	18	0
Robert M Greer Center	1	1	0
Rolling Hills Care Center	27	16	11
Ruth Wilson Hurley Manor	74	66	8
Saint Simeons Episcopal Home	31	28	3
Sand Plum Assisted Living Community	12	11	1
Sand Springs Nursing and Rehabilitation	10	10	0
Seiling Nursing Center	7	5	2
Seminole Care and Rehabilitation Center	89	83	6
Seminole Pioneer Nursing Home	21	21	0
Seminole Place	2	2	0
Senior Star The Brook	3	3	0
Senior Suites Healthcare	17	14	3

Facility	Cases	Recovered**	Deaths
Senior Village	12	10	2
Sequoyah East Nursing Center, LLC	17	15	1
Sequoyah Manor	55	44	11
Sequoyah Pointe Living Center	26	22	4
Shady Rest Care Center	34	31	3
Shanoan Springs Nursing and Rehabilitation	62	55	7
Share Medical Center	6	6	0
Shattuck Nursing Center	5	5	0
Shawn Manor Nursing Home	2	2	0
Shawnee Care Center	38	31	7
Shawnee Colonial Estates Nursing Home	73	63	10
Sherwood Manor Nursing Home	17	12	5
Shiloh Manor	14	14	0
Sienna Extended Care & Rehab	40	37	3
Skiatook Nursing Home	47	39	6
Skyview Nursing Center	7	6	1
Sommerset Neighborhood	23	22	1
South Park East	46	42	4
South Pointe Rehabilitation and Care Center	194	166	28
Southbrook Healthcare, Inc.	36	30	6
Southern Hills Rehabilitation Center	86	74	12
Southern Oaks Care Center	55	44	11
Southern Plaza Assisted Living and Memory Care	30	28	2

Facility	Cases	Recovered**	Deaths
Southern Pointe Living Center	49	41	8
Southridge Place	1	1	0
Spanish Cove Housing Authority	18	18	0
Spiro Nursing Home, Inc.	53	51	1
St. Ann's Skilled Nursing and Therapy	87	59	28
St. Katharine Drexel Retirement Center	10	10	0
Stilwell Nursing Home, LLC	33	26	7
Stonecreek Assisted Living and Memory Care	6	4	2
Storey Oaks	48	43	5
Stroud Health Care Center South	8	8	0
Summers Healthcare, LLC	30	29	1
Sunset Estates of Purcell	85	79	6
Tamarack Retirement Center	18	16	2
Teal Creek Assisted Living & Memory Care	6	6	0
Tealridge Assisted Living	12	12	0
Temple Manor Nursing Home	44	37	7
Ten Oaks Place	12	8	4
The Arbors Assisted Living Center	8	8	0
The Brentwood Senior Living	22	20	2
The Chateau	10	8	2
The Commons	111	98	10
The Commons - AL	3	3	0
The Cottage Extended Care	31	22	8

Facility	Cases	Recovered**	Deaths
The Courtyards at Claremore Assisted Living	7	5	2
The Courtyards at Magnolia Creek	9	9	0
The Fountains at Canterbury Health Center	37	31	6
The Gardens	20	16	4
The Gardens at Rivermont	3	3	0
The Golden Rule Home	58	55	3
The Grand at Bethany Skilled Nursing and Therapy	8	8	0
The Health Center at Concordia	31	28	3
The Health Center at Concordia ALC	8	8	0
The Heaven House Elmwood	1	1	0
The Highlands at Owasso	38	27	10
The King's Daughters & Sons Nursing Home	23	22	1
The Lakes	12	11	1
The Legend at Jefferson's Garden	2	2	0
The Linden at Stonehaven Square	17	9	8
The Living Centre	35	28	7
The Lodge at Brookline	15	13	2
The Mansion at Waterford	21	17	4
The Neighborhoods at Baptist Village of Ada	5	4	0
The Neighborhoods at Baptist Village of Elk City	10	10	0
The Neighborhoods at Baptist Village of Okmulgee	1	1	0
The Nova Center	1	1	0
The Oaks Healthcare Center	32	30	2

Facility	Cases	Recovered**	Deaths
The Parke Assisted Living	17	15	2
The Regency Skilled Nursing and Therapy	24	21	2
The Renaissance of Stillwater - Assisted Living	4	4	0
The Springs Skilled Nursing and Therapy	48	39	9
The Timbers Skilled Nursing and Therapy	67	56	11
The Veraden	9	9	0
The Villages at Southern Hills	86	66	20
The Willows	1	1	0
The Wilshire Skilled Nursing and Therapy	5	5	0
The Wolfe Living Center at Summit Ridge	17	16	1
Tidwell Living Center	1	1	0
Timberwood Assisted Living & Memory Care	1	1	0
Touchmark at Coffee Creek	26	25	1
Town Village Assisted Living	2	2	0
Town of Vici Nursing Home	18	17	1
Tulsa Assisted Living and Memory Care	4	3	0
Tulsa Nursing Center	32	29	3
Tuscany Village Nursing Center	25	23	2
Tuttle Care Center	30	28	2
University Park Skilled Nursing & Therapy	65	59	6
University Village	77	61	13
Van Buren House Assisted Living	2	2	0
Via Christi Village Ponca City	103	97	5

Facility	Cases	Recovered**	Deaths
Vian Nursing & Rehab, LLC	22	20	2
Victorian Estates	8	7	1
Village Health Care Center	13	12	1
Village Lodge of Ardmore Village	11	10	1
Village at Oakwood	8	7	1
Village on the Park	40	32	8
Villagio of Oklahoma City	1	0	1
Wagoner Health & Rehab	44	41	3
Wagoner Health & Rehab Res Care	11	11	0
Walnut Grove Living Center	70	57	13
Warr Acres Nursing Center	20	19	1
Washita Valley Living Center	35	32	3
Weatherwood Assisted Living and Memory Care	10	10	0
Wellington Parke, LLC	4	4	0
West Wind Assisted Living	25	23	1
Westbrook Gardens	6	5	1
Westbrook Healthcare, Inc	19	17	2
Westhaven Nursing Home	81	78	3
Westview Cottages	35	35	0
Wewoka Healthcare Center	13	13	0
Whispering Oaks	3	3	0
Wildewood Skilled Nursing and Therapy	6	5	1
Wildwood Care Center, Inc	37	34	3

Facility	Cases	Recovered**	Deaths
Wilkins Health and Rehabilitation Community	23	23	0
Willow Creek Health Care	4	3	0
Willow Haven Nursing Home	33	26	6
Willow Park Health Care Center	70	60	10
Willow Place	5	5	0
Willowood at Mustang Assisted Living and Memory Care	7	7	0
Wilson Nursing Center	48	39	8
Windridge Nursing and Rehabilitation Center	31	27	4
Windsor Hills Nursing Center	7	6	1
Woodland Park Home, Inc	6	5	1
Woodlands Skilled Nursing & Therapy	3	3	0
Woodview Home, Inc.	21	21	0
Woodward Skilled Nursing and Therapy	33	29	4
York Manor Nursing Home	43	41	2
Zarrow Pointe	20	17	3
Total	13,874	12,068	1,739

^{**} Recovered case: is not deceased and 14 days after symptom onset/specimen collection. Please note that the definition for recovered was changed starting May 4, 2021 due to incomplete data on hospitalizations which may result in an inaccurate estimation of the active cases.

ACKNOWLEDGEMENT

The weekly report is made by possible through the efforts of county and city public health and healthcare professionals.

NOTES

Every effort is made to ensure accuracy and the data is up-to-date for the time period reported.

For daily updates on COVID-19, please visit https://coronavirus.health.ok.gov/

DISCLAIMER

The purpose of publishing aggregated statistical COVID-19 data through the OSDH Dashboard, the Executive Order Report, and the Weekly Epidemiology and Surveillance Report is to support the needs of the general public in receiving important and necessary information regarding the state of the health and safety of the citizens of Oklahoma. These resources may be used only for statistical purposes and may not be used in any way that would determine the identity of any reported cases.