#### OKLAHOMA COVID-19 WEEKLY REPORT

Weekly Epidemiology and Surveillance Report October 10-16, 2021



PURPOSE To provide up-to-date weekly epidemiological data on COVID-19 in Oklahoma.

#### **SNAPSHOT**

	Oct 10-16	Change <sup>1</sup>	Total
Cases	7,748	-10.4%	635,447
Recovered cases <sup>2</sup>	8,801	-7.7%	615,193
Deaths <sup>3</sup>	1,138	n/a	10,540

CAS	<u>SES</u>	DEA	THS
Persons aged 50 and over	Females	Persons aged 50 and over	Males
32%	53%	93%	56%
of <u>cases</u>	of <u>cases</u>	of <u>deaths</u>	of <u>deaths</u>

#### **KEY POINTS**

- **7,748** cases were reported in the last week 10.4% decrease from the week before (Oct 3-9)
- 1,138 deaths were reported in the past week.
- 36,102 (5.7%) cases have been hospitalized
- \*12,362 specimens have been tested over the last 7 days according to the CDC COVID data tracker. \*Recent testing data was not available within the most current CDC data.

- 3,565,459 vaccine doses have been administered in total
- The average age of cases was 39 years and average age of individuals who died was 73 years
- The youngest case was less than a year old and the oldest case was 100+ years
- The youngest individual to die from COVID-19 was less than 15 years and the oldest was 100+ years

<sup>1.</sup> Change from the week of October 3 - 9, 2021.

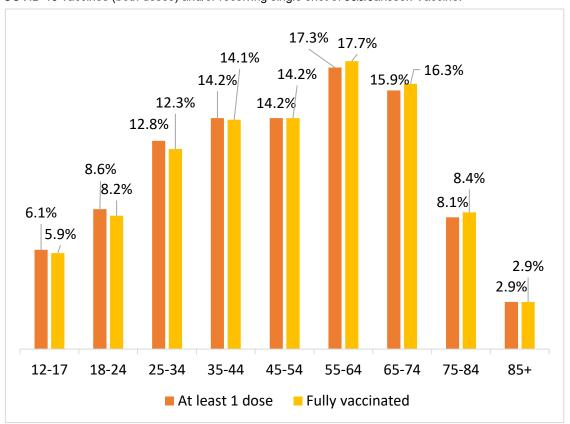
<sup>2.</sup> Not deceased and 14 days after symptom onset/specimen collection. Please note that the definition for recovered was changed starting May 4, 2021 due to incomplete data on hospitalization which may result in an inaccurate estimation of the active cases.

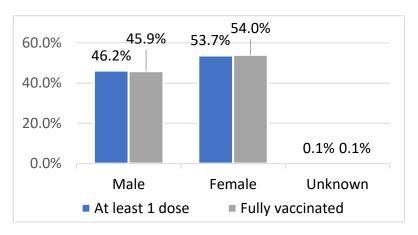
<sup>3.</sup> Deaths reported this week include deaths identified as part of annual data reconciliation activities. To see a timeline of when these deaths occurred, please refer to the COVID-19 Deaths by Date of Death graph on page 11 which shows the newly reported deaths in blue.

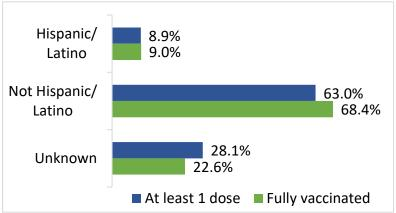
#### **COVID- 19 VACCINE DATA BY TOTAL AND KEY METRICS**

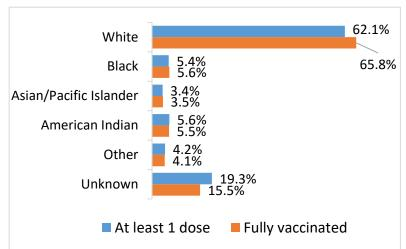
	Oct 12 – Oct 18	Total Number
Doses Administered <sup>1</sup>	49,274	3,565,459
At least 1 dose <sup>2</sup>	14,705	1,905,566
Fully vaccinated <sup>3</sup>	15,584	1,643,337

- 1. Doses administered amount does not include doses administered by federal entities in Oklahoma.
- 2. At least one does refers to individuals receiving Pfizer and Moderna COVID-19 vaccines and/or receiving single shot of J&J/Janssen Vaccine.
- 3. Fully vaccinated refers to individuals fully vaccinated after receiving either Pfizer and/or Moderna COVID-19 vaccines (both doses) and/or receiving single shot of J&J/Janssen Vaccine.







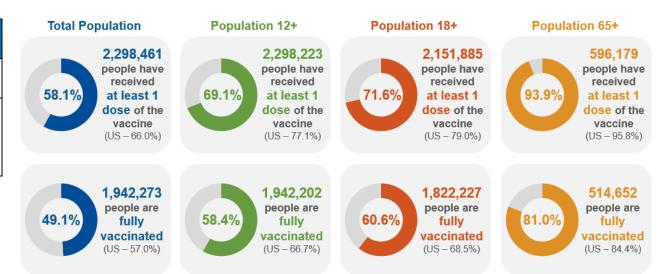


Source: COVID-19 Vaccination Reporting Specification Dataset Oklahoma State Immunization
Information System (OSIIS). Data reflect information entered as of 11:59PM 10/18/2021. Data does not include doses administered by federal entities in Oklahoma

## COVID-19 VACCINATIONS IN OKLAHOMA - FEDERAL AND STATE, AS OF OCTOBER 19, 2021

	Count*	Adult Rate per 100K
Total Doses Administered	4,344,486	135,632
Additional doses (booster/3rd) Administered	127,982	na

<sup>\*</sup>Includes state and federal administered doses.



#### Percent of 12+ Population with At Least 1 Dose-Oklahoma Counties

County	At Least 1 Dose (%)	County	At Least 1 Dose (%)	County	At Least 1 Dose (%)	County	At Least 1 Dose (%)	County	At Least 1 Dose (%)
Adair	49.1%	Cotton	55.7%	Jackson	65.0%	McIntosh	64.1%	Roger Mills	41.7%
Alfalfa	52.2%	Craig	65.1%	Jefferson	49.8%	Murray	53.3%	Rogers	55.0%
Atoka	41.0%	Creek	52.0%	Johnston	51.2%	Muskogee	65.6%	Seminole	63.9%
Beaver	36.5%	Custer	59.8%	Kay	52.1%	Noble	74.9%	Sequoyah	48.6%
Beckham	50.3%	Delaware	48.4%	Kingfisher	58.8%	Nowata	54.0%	Stephens	58.0%
Blaine	57.2%	Dewey	31.1%	Kiowa	63.5%	Okfuskee	54.9%	Texas	54.2%
Bryan	47.4%	Ellis	41.7%	Latimer	39.3%	Oklahoma	80.3%	Tillman	57.0%
Caddo	76.3%	Garfield	61.6%	LeFlore	46.4%	Okmulgee	51.4%	Tulsa	75.0%
Canadian	70.6%	Garvin	57.3%	Lincoln	48.5%	Osage	42.2%	Wagoner	56.7%
Carter	55.1%	Grady	45.2%	Logan	40.4%	Ottawa	47.9%	Washington	54.5%
Cherokee	58.9%	Grant	53.1%	Love	50.8%	Pawnee	59.7%	Washita	48.9%
Choctaw	40.7%	Greer	42.7%	Major	59.6%	Payne	57.1%	Woods	48.8%
Cimarron	35.4%	Harmon	58.4%	Marshall	55.8%	Pittsburg	54.5%	Woodward	46.1%
Cleveland	63.3%	Harper	53.3%	Mayes	54.2%	Pontotoc	64.1%		
Coal	47.0%	Haskell	48.9%	McClain	58.9%	Pottawatomie	58.2%		
Comanche	74.3%	Hughes	54.4%	McCurtain	44.1%	Pushmataha	40.4%		

Source: CDC COVID Data Tracker - COVID-19 Vaccinations in the United States and COVID-19 Integrated County View. Posted: 10/18/2021

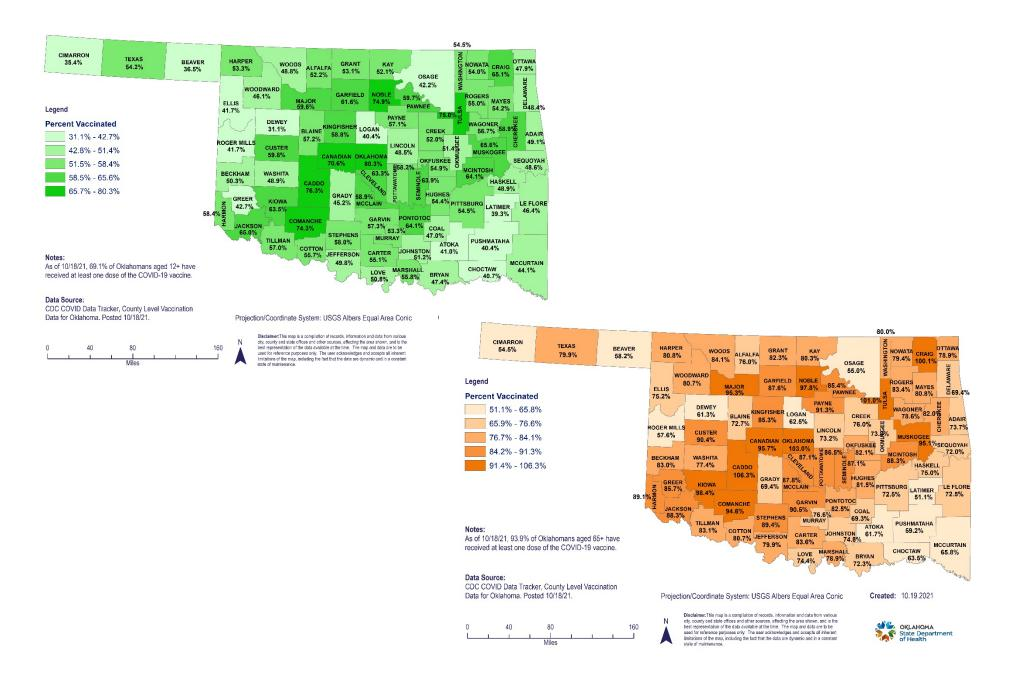
#### **COVID-19 VACCINE DATA**

	-	Total Population	People who received	People who are fully
		>12 years of age	at least 1 dose	vaccinated
Oklahoma		3,325,223	1,905,566 (57.3%)	1,643,337 (49.4%)
Gender				
	Male	1,637,286 (49.2%)	880,570 (53.8%)	754,085 (46.1%)
	Female	1,687,937 (50.8%)	1,022,169 (60.6%)	887,440 (52.6%)
	Unknown		2,827	1,812
Age group				
	12-17	320,490 (9.6%)	115,525 (36.0%)	96,326 (30.1%)
	18-24	380,905 (11.5%)	163,555 (42.9%)	134,093 (35.2%)
	25-34	543,593 (16.3%)	242,969 (44.7%)	202,209 (37.2%)
	35-44	497,873 (15.0%)	270,685 (54.4%)	231,417 (46.5%)
	45-54	453,536 (13.6%)	270,086 (59.6%)	234,137 (51.6%)
	55-64	493,694 (14.8%)	329,819 (66.8%)	291,071 (59.0%)
	65-74	368,050 (11.1%)	302,417 (82.2%)	268,317 (72.9%)
	75-84	192,919 (5.8%)	154,986 (80.3%)	137,421 (71.2%)
	85+	74,163 (2.2%)	55,412 (74.7%)	48,320 (65.2%)
Race				
	White	2,610,851 (78.5%)	1,182,694 (45.3%)	1,081,523 (41.4%)
	Black	282,592 (8.5%)	103,930 (36.8%)	91,260 (32.3%)
	Asian/PI	94,874 (2.9%)	64,490 (68.0%)	57,981 (61.1%)
	American Indian	336,906 (10.1%)	106,575 (31.6%)	91,013 (27.0%)
	Other	-	80,053	66,832
	Unknown	-	367,824	254,728
Ethnicity				
	Hispanic or Latino	323,153 (9.7%)	169,151 (52.3%)	147,918 (45.8%)
	Not Hispanic or Latino	3,002,070 (90.3%)	1,200,355 (40.0%)	1,124,609 (37.5%)
	Unknown	-	536,060	370,810

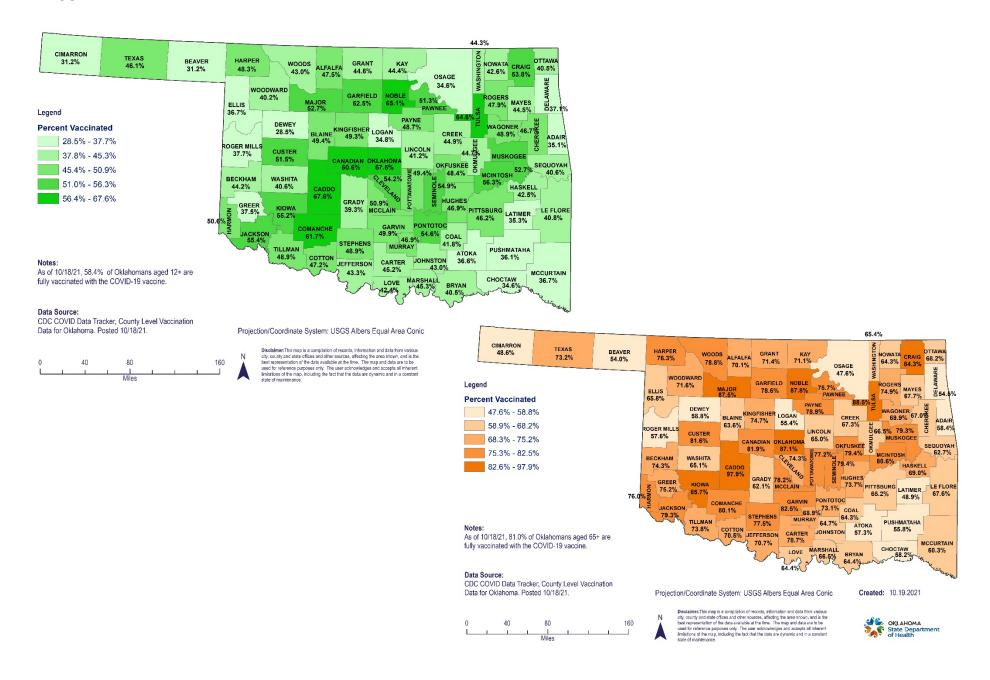
Note: Fully vaccinated refers to individuals completing series after receiving either Pfizer and/or Moderna COVID-19 vaccines (both doses) and/or receiving single shot of J&J/Janssen Vaccine

Data Source: 1.Single-race Population Estimates, United States, 2010-2019. July 1st resident population by state, age, sex, single-race, and Hispanic origin, on CDC WONDER Online Database. Vintage
2019 estimates released by U.S. Census Bureau on June 25, 2020 COVID-19. 2. Vaccination Reporting Specification (CVRS) Dataset - Oklahoma State Immunization Information System (OSIIS); Data
reflect information entered as of 11:59PM 10/18/2021. Data does not include doses administered by federal entities in Oklahoma

# OKLAHOMA COVID-19 AT LEAST 1 DOSE COUNTY LEVEL VACCINE ADMINISTRATION FOR AGES 12+ AND 65+



## OKLAHOMA COVID-19 FULLY VACCINATED COUNTY LEVEL VACCINE ADMINISTRATION FOR AGES 12+ AND 65+

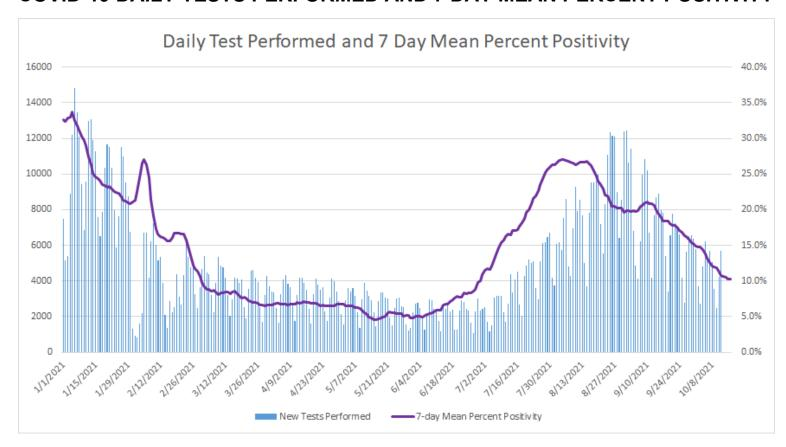


#### **DISEASE TESTING**

	Oct 10 – Oct 16
Specimens tested, count	12,362*
Specimens positive, count	7,313
Percent positive	10.2%

Source: CDC COVID Data Tracker CDC | Data as of: Tuesday, October 19, 2021 2:04 PM ET. Posted: Tuesday, October 19, 2021 3:15 PM ET \*(Recent testing data was not available within the most current CDC data.)

#### COVID-19 DAILY TESTS PERFORMED AND 7 DAY MEAN PERCENT POSITIVITY



Oklahoma, October 19, 2021

Source: CDC COVID Data Tracker CDC | Data as of: Tuesday, October 19, 2021 2:04 PM ET. Posted: Tuesday, October 19, 2021 3:15 PM ET (Recent testing data was not available within the most current CDC data.)

#### **COVID-19 VARIANT STRAINS**

Genetic variants of SARS-CoV-2 have been emerging and circulating around the world throughout the COVID-19 pandemic.

• A variant has one or more mutations that differentiate it from other variants in circulation. As expected, multiple variants of SARS-CoV-2 have been documented in the <u>United States</u> and <u>globally</u> throughout this pandemic.

SARS-CoV-2 Sequencing Data, Oklahoma, January 1, 2021-October 17, 2021					
Variant Designation and Strain	SARS-CoV-2 Strain	SARS-CoV-2 Strain			
Name	Count	Percentage			
No Concern	380	5.5%			
Variants of Concern	5,931	85.6%			
B.1.617.2 (Delta)	5,931	100.0%			
Variants to Watch	47	0.7%			
C.37 (Lambda)	47	100.0%			
Variants Being Monitored	570	8.2%			
B.1.1.7 (Alpha)	471	82.6%			
B.1.351 (Beta)	7	1.2%			
B.1.427/429 (Epsilon)	24	4.2%			
B.1.525 (Eta)	2	0.4%			
P.1 (Gamma)	35	6.1%			
B.1.526/526.1 (lota)	15	2.6%			
B.1.617.1 (Kappa)	1	0.2%			
B.1.621 (Mu)	15	2.6%			
Grand Total	6,928	100.0%			

Additional information on variant classifications and definitions can be found here.

#### **COVID-19 VACCINE BREAKTHROUGH INFECTIONS AND REINFECTIONS DATA UPDATE**

Each week, OSDH strives to provide high quality and accurate data to inform citizens of the current COVID-19 situation in Oklahoma. At this time, we are currently working on refining the process for identifying breakthrough infections and reinfections. Once we have finalized this process, we will resume providing tables on breakthrough infections and reinfections.

# DISTRIBUTION OF RECENT COVID-19 HOSPITAL ADMISSIONS BY VACCINATION STATUS AND AGE GROUP AS OF OCTOBER 17, 2021

		Hospital Admissions	Percentage within	Percentage of
Vaccination Status	Ago Croup	Hospital Admissions in the last 30 days***	<u> </u>	
	Age Group	•	Vaccination Status Category	Total Hospitalizations
Non-Vaccinated	Under 1- 4	33	2.5%	2.0%
	5-17	34	2.6%	2.0%
	18-35	181	14.0%	10.8%
	36-49	257	19.8%	15.4%
	50-64	328	25.3%	19.7%
	65+	464	35.8%	27.8%
	Unknown	0	0.0%	0.0%
	Total	1,297	100.0%	77.7%
Fully Vaccinated*	5-17	2	0.6%	0.1%
	18-35	11	3.5%	0.7%
	36-49	21	6.7%	1.3%
	50-64	56	17.9%	3.4%
	65+	222	71.2%	13.3%
	Total	312	100.0%	18.7%
Partially Vaccinated**	5-17	0	0.0%	0.0%
	18-35	6	10.0%	0.4%
	36-49	3	5.0%	0.2%
	50-64	28	46.7%	1.7%
	65+	23	38.3%	1.4%
	Total	60	100.0%	3.6%
Total Hospitalizations			1,669	

<sup>\*</sup>Fully Vaccinated Vaccine breakthrough cases are defined as an individual with a COVID-19 positive laboratory results (PCR/Antigen) and documentation of COVID-19 vaccination that meets the definition of fully vaccinated. (Individuals are considered fully vaccinated ≥2 weeks after receiving the last dose in the COVID-19 vaccine series.)

<sup>\*\*</sup>Partially Vaccinated Vaccine breakthrough cases is defined as an individual with a COVID-19 positive laboratory result (PCR/Antigen) and documentation of one COVID-19 vaccination. (Individuals are considered partially vaccinated ≥2 weeks after receiving the first dose in a 2-dose COVID-19 vaccine series.)

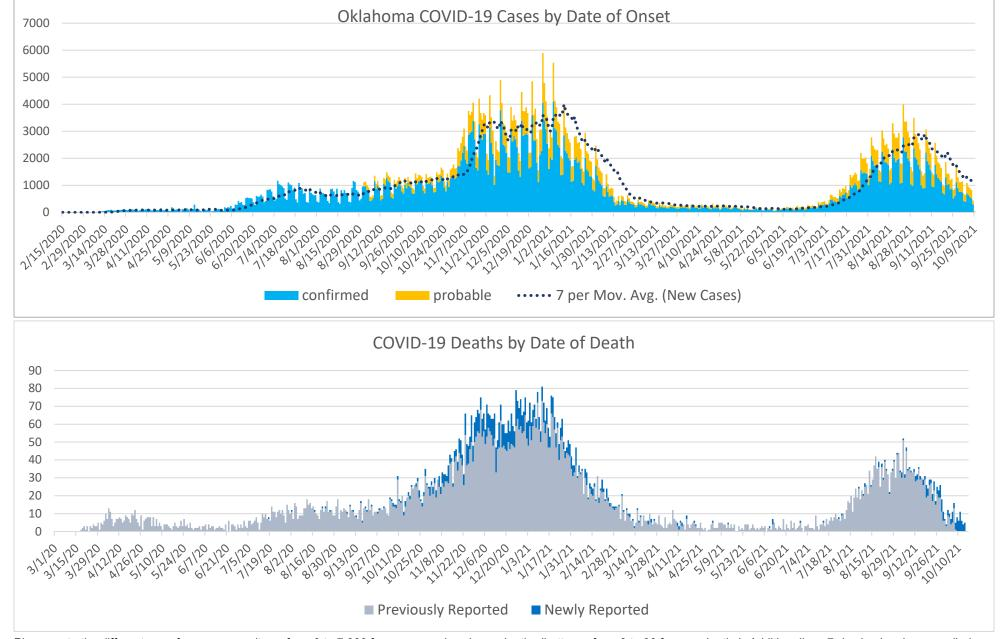
\*\*\*Numbers based on hospital admission date within the past 30 days.

## **EPIDEMIOLOGICAL ESTIMATES**

	Estimate	Notes / Interpretation
Cases		
Cumulative incidence	16,058.9 (per 100,000 persons)	From March 7, 2020 to October 9, 2021 there were about 16,059 (per 100,000) new cases of COVID-19 in Oklahoma.
Absolute change in cumulative incidence from previous week	-22.6 (per 100,000 persons)	Compared to September 26 - October 2 there were 22.6 (per 100,000) fewer cases of COVID-19 reported in Oklahoma during the past week (October 10 - 16).
Disease Severity		
Case-fatality risk (crude)	1.7%	The estimate is not adjusted for the lag time from reporting to death (i.e., delay between the time someone dies and the time their death is reported). The fatality estimate could be lower due to cases that were undiagnosed or had milder symptoms.
Cumulative Hospitalization rate (overall)	912.4 (per 100,000 persons)	About 912 people per 100,000 have ever been hospitalized for COVID-19 during this outbreak.

#### **CASES AND DEATHS**

New cases (by date of onset) and new deaths (by date of death) of COVID-19 in Oklahoma, February 2020–October 2021



Please note the different axes for new cases (top—from 0 to 7,000 for new cases) and new deaths (bottom—from 0 to 90 for new deaths). Additionally, a 7-day lag has been applied to the COVID-19 case trend line based on information.

## **DEMOGRAPHIC INFORMATION AS OF OCTOBER 19, 2021**

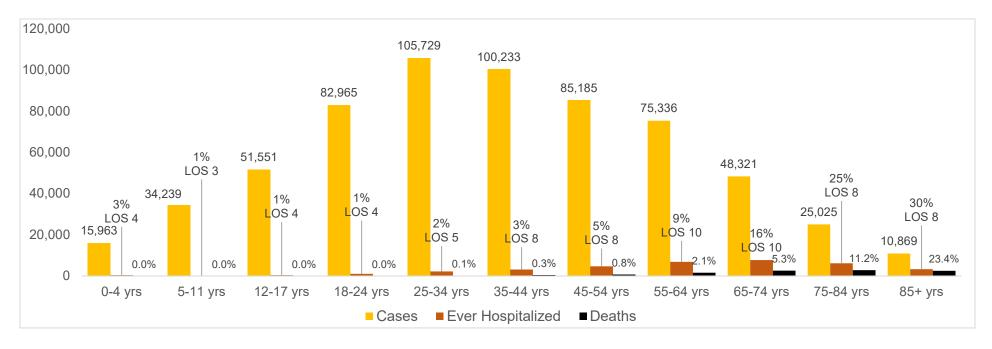
	Case			aths	Cumulative Incidence Rate <sup>2</sup>	Cumulative	
	count (%) <sup>1</sup> 635,447		count (%) <sup>1</sup> 10,540		incidence Rate-	Mortality Rate <sup>2</sup> 266.4	
Oklahoma					16,058.9		
Gender							
Male	299,100	(47.1)	5,860	(55.6)	15,314.5	300.0	
Female	336,347	(52.9)	4,680	(44.4)	16,901.6	235.2	
Unknown	0	(0.0)	0	(0.0)			
Age group							
Under 1- 4	15,963	(2.5)	1	(0.0)	6,246.9	0.4	
5-11	34,239	(5.4)	0	(0.0)	9,100.9	0.0	
12-17	51,551	(8.1)	5	(0.0)	16,085.1	1.6	
18-24	82,965	(13.1)	20	(0.2)	21,781.0	5.3	
25-34	105,729	(16.6)	97	(0.9)	19,450.0	17.8	
35-44	100,233	(15.8)	275	(2.6)	20,132.2	55.2	
45-54	85,185	(13.4)	694	(6.6)	18,782.4	153.0	
55-64	75,336	(11.9)	1,558	(14.8)	15,259.7	315.6	
65-74	48,321	(7.6)	2,559	(24.3)	13,128.9	695.3	
75-84	25,025	(3.9)	2,791	(26.5)	12,971.8	1,446.7	
85+	10,869	(1.7)	2,540	(24.1)	14,655.6	3,424.9	
Unknown	31	(0.0)					
Race							
American Indian or Alaska Native	64,492	(10.1)	899	(8.5)	20,994.7	292.7	
Asian or Pacific Islander	10,608	(1.7)	104	(1.0)	11,979.3	117.4	
Black or African American	37,578	(5.9)	676	(6.4)	13,062.4	235.0	
Multiracial/Other	22,282	(3.5)	262	(2.5)	5,385.3	63.3	
White	358,989	(56.5)	7,662	(72.7)	12,614.2	269.2	
Unknown	141,498	(22.3)	937	(8.9)	·		
Ethnicity	·	, ,		, ,			
Hispanic or Latino	60,350	(9.5)	583	(5.5)	14,065.0	135.9	
Not Hispanic or Latino	404,733	(63.7)	8,858	(84.0)	11,517.7	252.1	
Unknown/Other	170,364	(26.8)	1,099	(10.4)	•		

<sup>1.</sup> Percentages may not add up to 100 due to rounding. 2. Rate per 100,000 population based on 2019 Census Population data.

## NEW CASES, HOSPITALIZATIONS, AND DEATHS BY AGE GROUP FOR WEEK OF OCT 10-16

Age group	Percentage of Population Fully Vaccinated	New Cases (%)	New Hospitalizations (%)	New Deaths (%)
Under 1- 4	-	278 (3.6%)	11 (2.8%)	1 (0.1%)
5-11	-	615 (7.9%)	5 (1.3%)	0 (0.0%)
12-17	30.1%	529 (6.8%)	3 (0.8%)	0 (0.0%)
18-24	35.2%	691 (8.9%)	11 (2.8%)	3 (0.3%)
25-34	37.2%	1138 (14.7%)	36 (9.3%)	6 (0.5%)
35-44	46.5%	1073 (13.8%)	40 (10.3%)	31 (2.7%)
45-54	51.6%	874 (11.3%)	62 (15.9%)	49 (4.3%)
55-64	59.0%	872 (11.3%)	71 (18.3%)	120 (10.5%)
65-74	72.9%	696 (9.0%)	74 (19.0%)	232 (20.4%)
75-84	71.2%	541 (7.0%)	55 (14.1%)	316 (27.8%)
85+	65.2%	441 (5.7%)	21 (5.4%)	380 (33.4%)
Unknown	-	0 (0.0%)	0 (0.0%)	0 (0.0%)

# CUMULATIVE CASES, PERCENT HOSPITALIZED, AVERAGE LENGTH OF STAY (AUGUST 2021 CASES) AND DEATHS BY AGE GROUP



#### **AT-RISK SETTINGS**

#### **HEALTHCARE & NON-HEALTHCARE**

Status	Non-Healthcare Worker count (%)	Healthcare Worker count (%)
Active	9,519 (1.5)	195 (1.0)
Deceased	10,455 (1.7)	85 (0.4)
Recovered	596,156 (96.8)	19,037 (98.6)
Total	616,130	19,317

#### CORRECTIONAL FACILITIES<sup>1</sup>

	Cases (%)	Deaths (%)
Inmates	5,402 (75.2%)	57 (91.9%)
Staff	1,778 (24.8%)	5 (8.1%)
Total	7,180	62

<sup>&</sup>lt;sup>1</sup>Correctional facilities include prisons, jails, and juvenile detention center

## LONG TERM CARE (LTC) FACILITIES<sup>2</sup>

	Cases (%)	Deaths (%)
Residents	9,104 (61.9)	1,762 (98.8)
Staff	5,604 (38.1)	22 (1.2)
Total	14,708	1,784

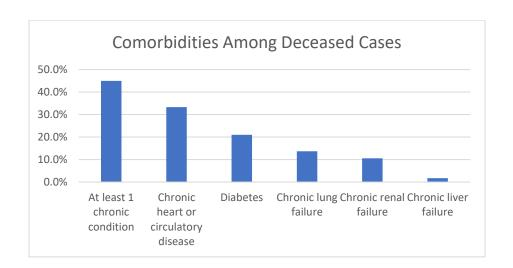
<sup>&</sup>lt;sup>2</sup>Long term care facility or nursing home.

Detailed counts of LTC Cases by County and Facility can be found at the end of this report.

#### **COMORBIDITIES AMONG DECEASED CASES**

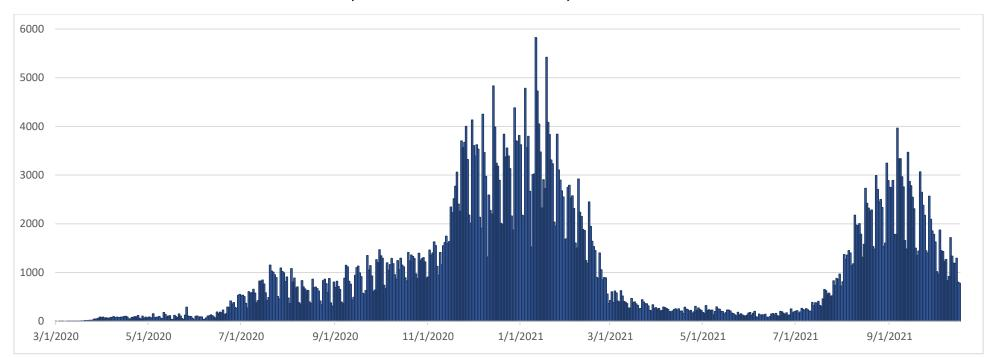
Comorbidities	Number (%)
At least 1 chronic condition <sup>4</sup>	4,739 (45.0%)
Chronic heart or circulatory disease	3,511 (33.3%)
Diabetes	2,212 (21.0%)
Chronic lung failure	1,441 (13.7%)
Chronic renal failure	1,112 (10.6%)
Chronic liver failure	185 (1.8%)

<sup>&</sup>lt;sup>4</sup>Chronic conditions include chronic heart or circulatory disease, diabetes, chronic lung failure, chronic liver failure and renal failure.



#### **RECOVERED CASES**

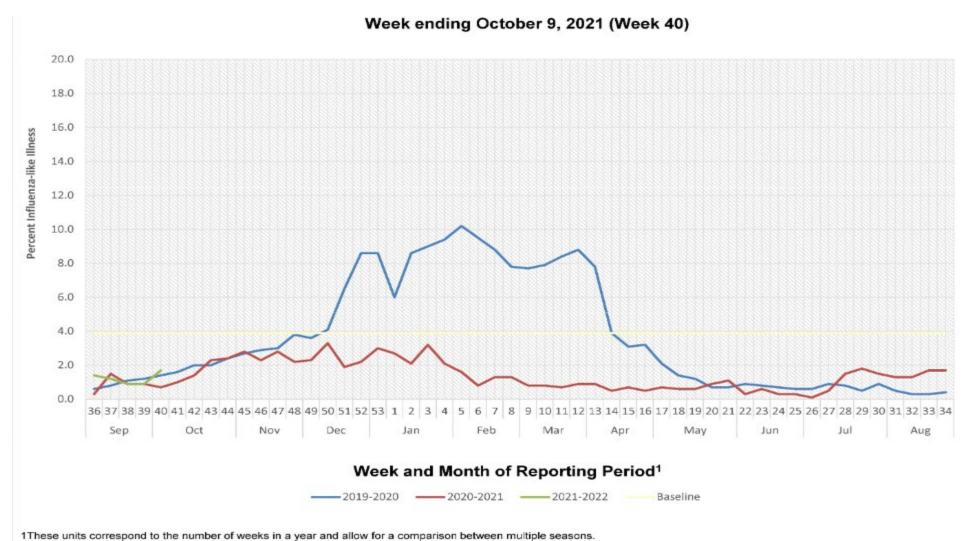
#### Distribution of recovered cases of COVID-19, March 2020 - October 2021, Oklahoma



Recovered case: is not deceased and 14 days after symptom onset/specimen collection. Please note that the definition for recovered was changed starting May 4, 2021 due to incomplete data on hospitalizations which may result in an inaccurate estimation of the active cases.

#### SYMPTOMS CRITERIA

## WEEKLY PERCENT OF INFLUENZA-LIKE ILLNESS BASED ON TOTAL PATIENT VISITS TO SENTINEL CLINICIANS, OKLAHOMA VIRAL RESPIRATORY ILLNESS SURVEILLANCE SYSTEM, 2019-2021



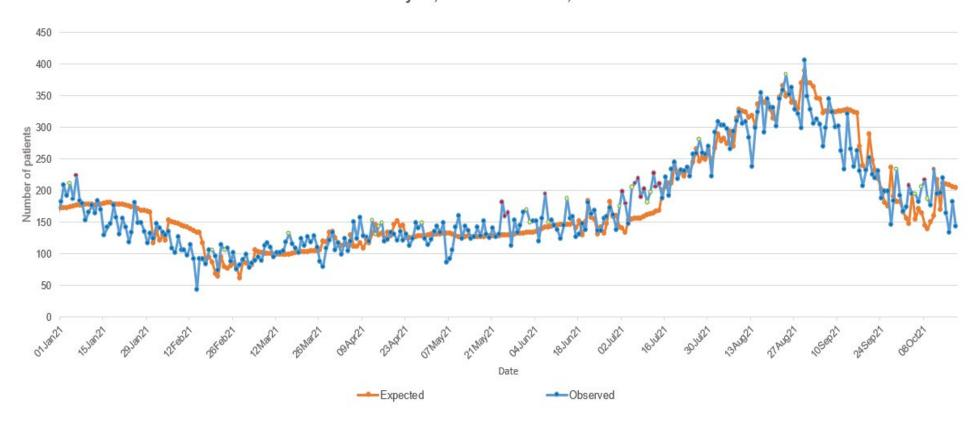
**Interpretation**: Data on Influenza-Like Illness (ILI) accounted for 1.5% of outpatient visits exhibiting fever with cough or sore throat. The most current week's value of 1.5% is below Oklahoma's baseline ILI of 3.9%.

Note: Data current up to week ending October 9, 2021 (Week 40).

Source: https://oklahoma.gov/content/dam/ok/en/health/health2/aem-documents/prevention-and-preparedness/acute-disease-service/disease-information/flu-view

#### **COVID-19 RELATED EMERGENCY DEPARTMENT VISITS**

Oklahoma State Syndromic Surveillance of COVID-19 related ED Visits January 01, 2021 – October 18, 2021

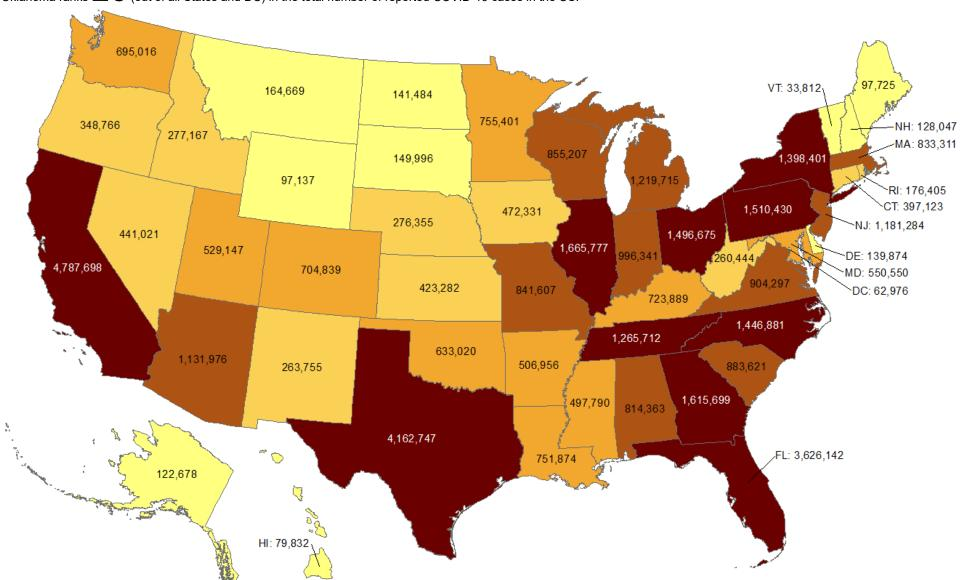


**Interpretation**: Data from syndromic surveillance shows that the number of COVID-19 related emergency department visits were significantly higher than the expected range on 2 days out of the past 2 weeks as indicated by the red dots on the observed line.

#### **OKLAHOMA IN COMPARISON**

## **Total number of reported COVID-19 cases**

Oklahoma ranks 26 (out of all States and DC) in the total number of reported COVID-19 cases in the US.

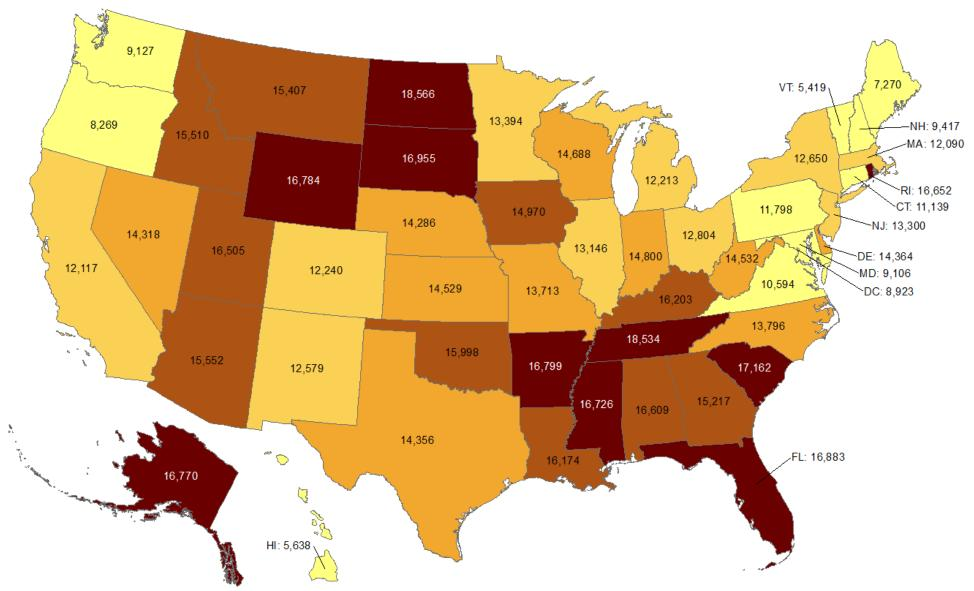


Data from CDC. Available at <a href="https://www.cdc.gov/covid-data-tracker/index.html">https://www.cdc.gov/covid-data-tracker/index.html</a> Data as of October 18, 2021

NOTE: CDC numbers include both Confirmed and Probable cases.

## **Cumulative incidence of reported COVID-19 cases**

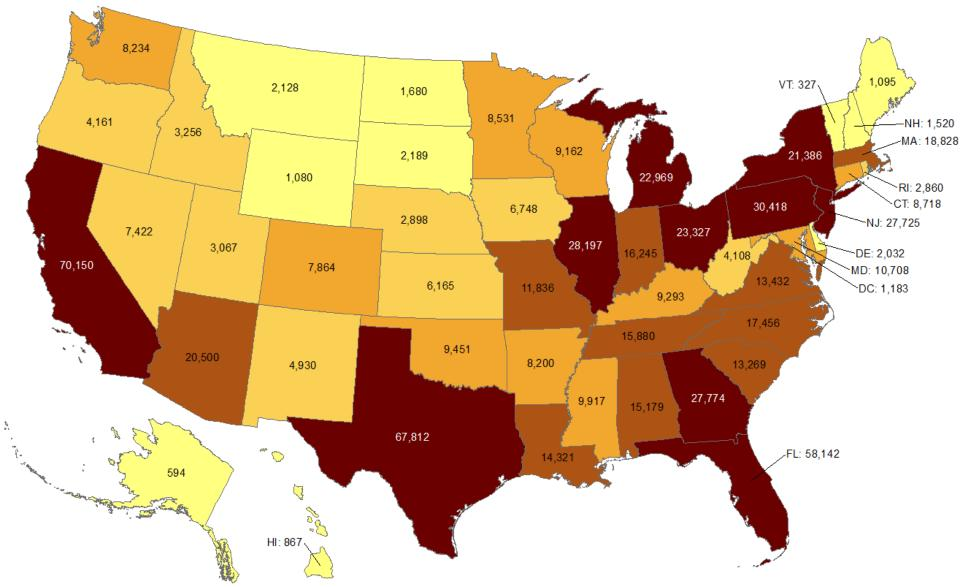
Oklahoma ranks 15 (out of all States and DC) in the cumulative incidence (per 100,000 persons) of reported COVID-19 cases in the US.



Data from CDC. Available at <a href="https://www.cdc.gov/covid-data-tracker/index.html">https://www.cdc.gov/covid-data-tracker/index.html</a> Data as of October 18, 2021

## **Total number of reported COVID-19 deaths**

Oklahoma ranks 23 (out of all States and DC) in the total number of reported COVID-19 deaths in the US.

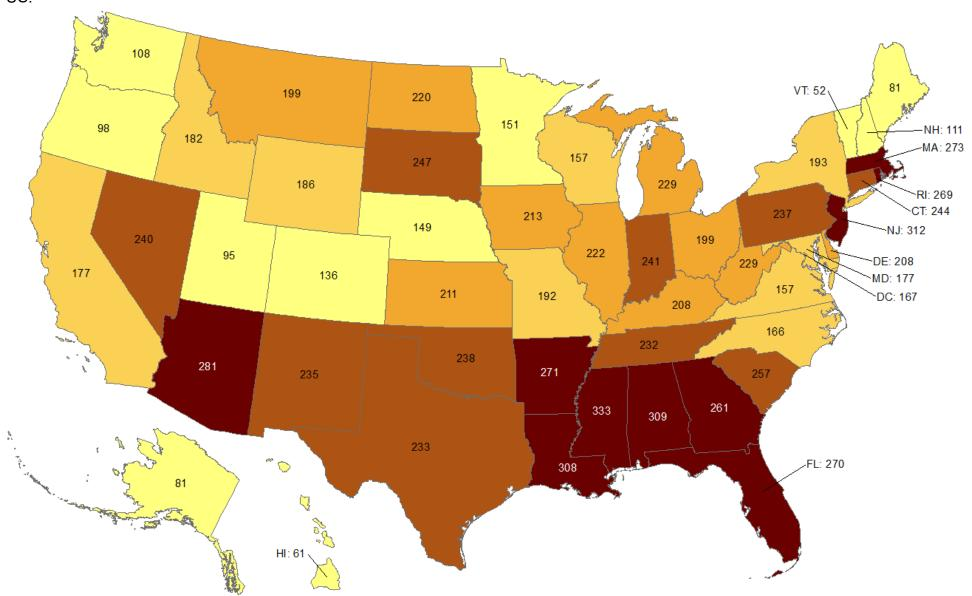


Data from CDC. Available at <a href="https://www.cdc.gov/covid-data-tracker/index.html">https://www.cdc.gov/covid-data-tracker/index.html</a> Data as of October 18, 2021

NOTE: CDC numbers include both Confirmed and Probable cases.

## **Cumulative death rate of reported COVID-19 cases**

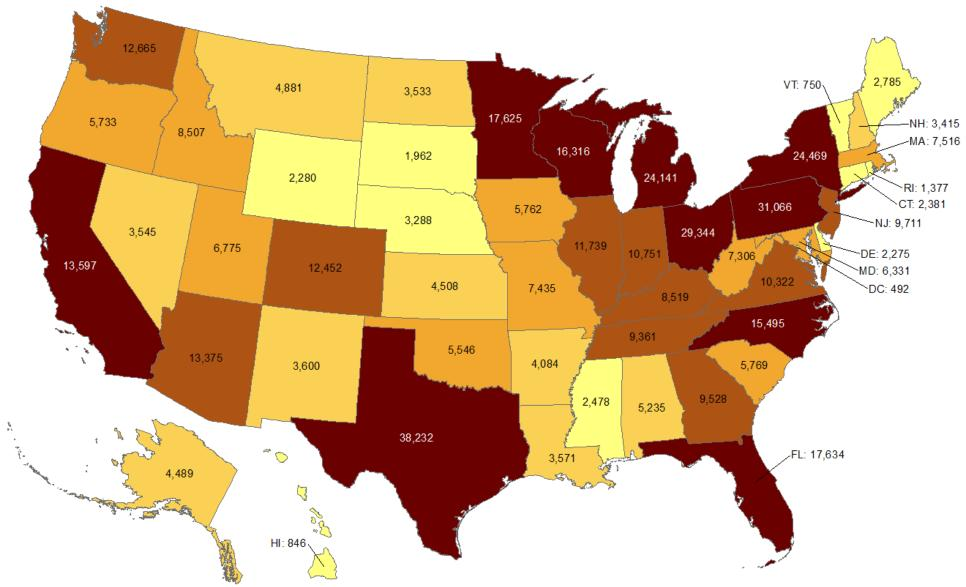
Oklahoma ranks 16 (out of all States and DC) in the cumulative death rate (per 100,000 persons) of reported COVID-19 cases in the US.



Data from CDC. Available at <a href="https://www.cdc.gov/covid-data-tracker/index.html">https://www.cdc.gov/covid-data-tracker/index.html</a> Data as of October 18, 2021

## Total number of reported COVID-19 cases in last 7 days

Oklahoma ranks 30 (out of all States and DC) in the total number of reported COVID-19 cases in the last 7 days.



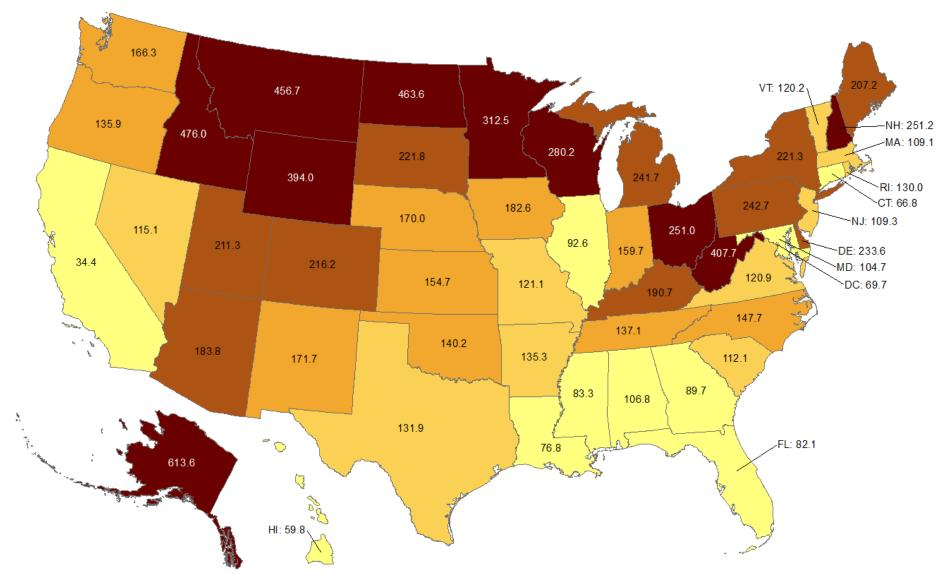
Data from CDC. Available at <a href="https://www.cdc.gov/covid-data-tracker/index.html">https://www.cdc.gov/covid-data-tracker/index.html</a>

Data as of October 18, 2021

NOTE: CDC numbers include both Confirmed and Probable cases. Total new cases reported October 12, 2021 – October 18, 2021.

## **Cumulative incidence of reported COVID-19 cases in last 7 days**

Oklahoma ranks **28** (out of all States and DC) in the cumulative incidence (per 100,000 persons) of reported COVID-19 cases in the last 7 days.

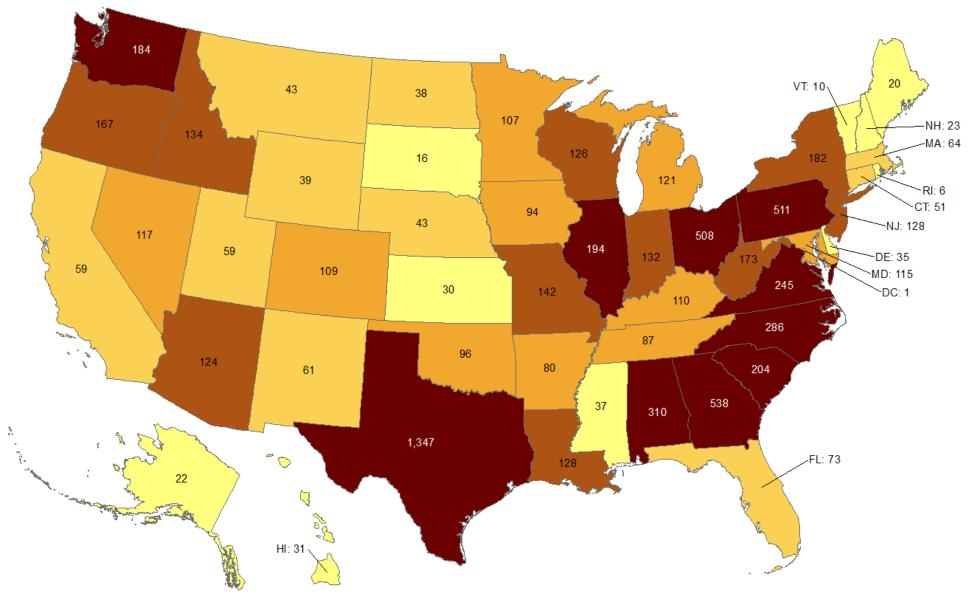


Data from CDC. Available at <a href="https://www.cdc.gov/covid-data-tracker/index.html">https://www.cdc.gov/covid-data-tracker/index.html</a> Data as of October 18, 2021

NOTE: Totals per 100,000 people in the last 7 days are calculated as the 7-day moving average of new cases or deaths (October 18, 2021 + 6 preceding days divided by 7) per 100,000 people using the U.S. Census Bureau, 2019.

## Total number of reported COVID-19 deaths in last 7 days

Oklahoma ranks **27** (out of all States and DC) in the total number of reported COVID-19 deaths in the last 7 days.



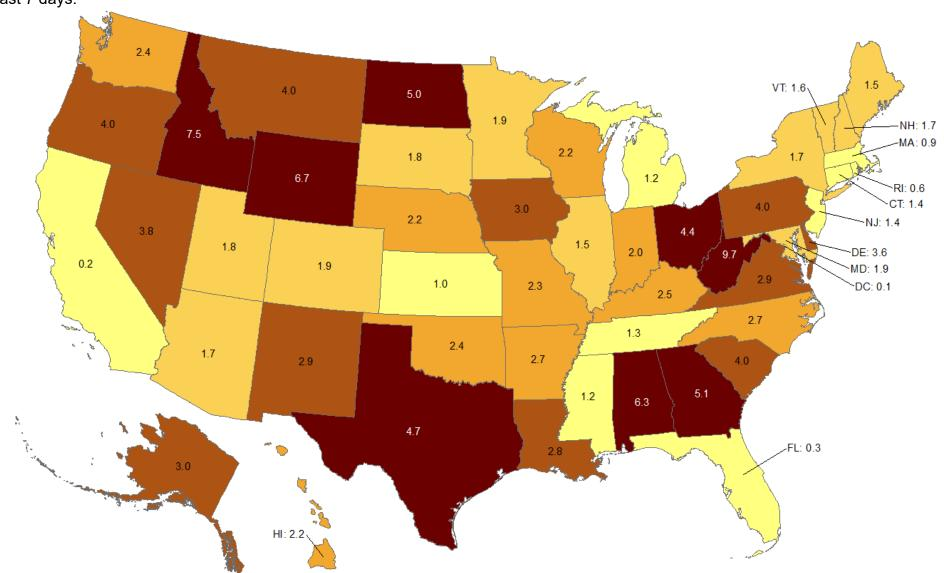
Data from CDC. Available at <a href="https://www.cdc.gov/covid-data-tracker/index.html">https://www.cdc.gov/covid-data-tracker/index.html</a>

Data as of October 18, 2021

NOTE: CDC numbers include both Confirmed and Probable cases. Total new cases reported October 12, 2021 – October 18, 2021.

## Cumulative death rate of reported COVID-19 cases in last 7 days

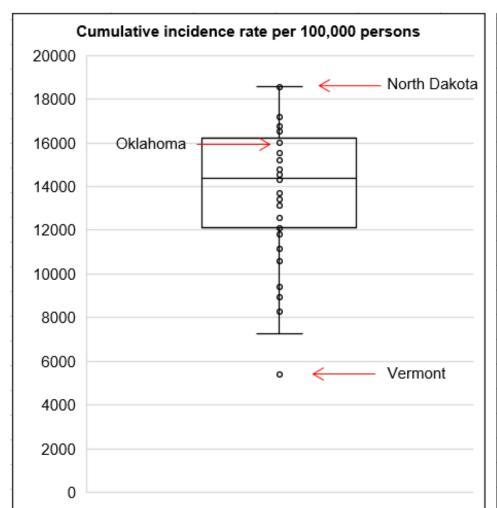
Oklahoma ranks **24** (out of all States and DC) in the cumulative death rate (per 100,000 persons) of reported COVID-19 cases in the last 7 days.

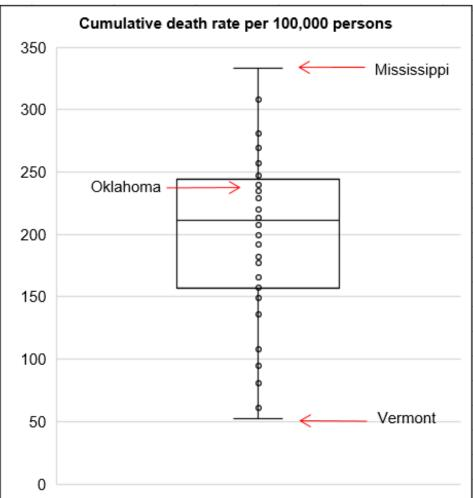


Data from CDC. Available at <a href="https://www.cdc.gov/covid-data-tracker/index.html">https://www.cdc.gov/covid-data-tracker/index.html</a> Data as of October 18, 2021

NOTE: Totals per 100,000 people in the last 7 days are calculated as the 7-day moving average of new cases or deaths (October 18, 2021 + 6 preceding days divided by 7) per 100,000 people using the U.S. Census Bureau, 2019.

### Cumulative incidence and cumulative death rate of reported COVID-19 cases





**Interpretation**: Oklahoma has cumulative incidence rate that is **below the 75**<sup>th</sup> **percentile** of the US and cumulative death rate that is between 50<sup>th</sup> and 75<sup>th</sup> percentile of the US.

......

#### OKLAHOMA EXCESS DEATH ANALYSIS

- + indicates observed count above threshold
- Predicted number of deaths from all causes
- upper bound threshold for excess deaths

#### Weekly number of deaths (from all causes)

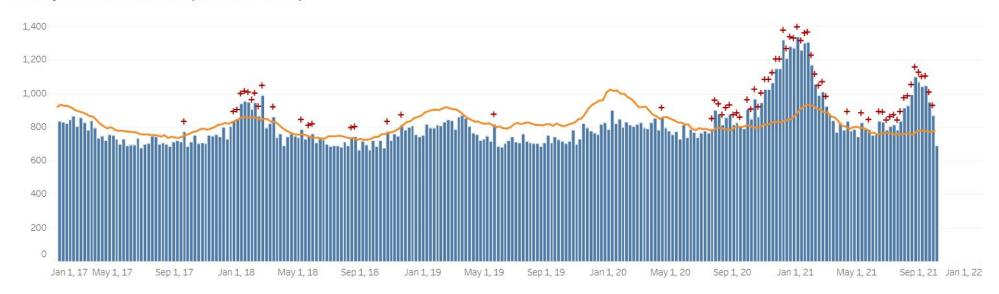


Figure notes: Contains data up to the week-ending date of October 2, 2021. Data in recent weeks are incomplete. Only 60% of the death records are submitted to NCHS within 10 days of the date of death, and completeness varies by jurisdiction.

Source: CDC, National Center for Health Statistics, <a href="https://www.cdc.gov/nchs/nvss/vsrr/covid19/excess\_deaths.htm#dashboard">https://www.cdc.gov/nchs/nvss/vsrr/covid19/excess\_deaths.htm#dashboard</a>, October 19, 2021 12PM

#### COVID-19 LTC OR NURSING HOME ASSOCIATED CASES BY COUNTY

Status as of 7:00 AM October 19, 2021

Data are preliminary and are subject to change as cases are processed.

County of Residence	Cases	Recovered**	Deaths
Adair	43	34	8
Alfalfa	12	12	0
Atoka	104	98	6
Beaver	24	21	3
Beckham	177	155	16
Blaine	55	51	3
Bryan	286	258	25
Caddo	178	156	22
Canadian	281	251	20
Carter	204	167	35
Cherokee	164	139	25
Choctaw	121	104	9
Cleveland	805	678	124
Coal	73	65	8
Comanche	283	251	30
Cotton	55	46	9
Craig	58	55	3
Creek	261	232	26
Custer	248	200	47

County of Residence	Cases	Recovered**	Deaths
Delaware	267	221	45
Dewey	19	18	1
Ellis	8	7	0
Garfield	350	310	38
Garvin	95	87	7
Grady	232	194	34
Grant	15	13	2
Greer	66	56	7
Harmon	57	56	1
Harper	3	2	1
Haskell	71	66	5
Hughes	43	42	1
Jackson	127	106	20
Jefferson	28	25	3
Johnston	36	29	6
Kay	240	213	27
Kingfisher	126	111	15
Kiowa	52	42	9
Latimer	49	42	6
Le Flore	267	250	17
Lincoln	145	121	24
Logan	184	161	23
Love	31	28	3

County of Residence	Cases	Recovered**	Deaths
Major	90	73	12
Marshall	37	36	1
Mayes	147	138	9
McClain	170	151	16
McCurtain	105	84	20
McIntosh	138	125	12
Murray	84	75	6
Muskogee	455	390	48
Noble	157	153	4
Nowata	88	86	1
Okfuskee	44	43	1
Oklahoma	2,074	1,793	271
Okmulgee	118	112	3
Osage	125	107	14
Ottawa	275	251	24
Pawnee	118	97	20
Payne	160	151	8
Pittsburg	333	297	36
Pontotoc	81	72	8
Pottawatomie	247	219	24
Pushmataha	71	66	5
Roger Mills	3	2	1
Rogers	542	452	87

County of Residence	Cases	Recovered**	Deaths
Seminole	201	183	9
Sequoyah	109	95	14
Stephens	291	267	19
Texas	72	62	10
Tillman	34	32	2
Tulsa	1,667	1,350	303
Wagoner	197	175	19
Washington	370	319	49
Washita	48	46	2
Woods	49	39	5
Woodward	65	58	7
Total	14,708	12,772	1,784

<sup>\*\*</sup> Recovered case: is not deceased and 14 days after symptom onset/specimen collection. Please note that the definition for recovered was changed starting May 4, 2021 due to incomplete data on hospitalizations which may result in an inaccurate estimation of the active cases.

#### COVID-19 LTC OR NURSING HOME ASSOCIATED CASES BY FACILITY

**Status as of 7:00 AM October 19, 2021** 

Data are preliminary and are subject to change as cases are processed.

Facility	Cases	Recovered**	Deaths
Aberdeen Heights Assisted Living Community	16	13	3
Aberdeen Memory Care of Tulsa	7	3	4
Accel at Crystal Park	54	43	10
Ada Care Center	7	7	0
Adams PARC Post Acute Recovery Center	111	91	19
Albert Hall	7	7	0
Alcis Place	1	1	0
Ambassador Manor Nursing Center	39	27	11
Anadarko Nursing & Rehab	45	43	2
Angelwood Assisted Living and Memory Care	1	1	0
Antlers Manor	29	29	0
Arbor House Assisted Living Center - Norman	23	15	8
Arbor House Assisted Living Center of Mustang	37	30	7
Arbor House Assisted Living of Midwest City	4	3	1
Arbor House Reminisce	36	28	8
Arbor Village	12	11	1
Artesian Home	28	25	3
Ash Street Place	7	7	0
Ashbrook Village	6	6	0

Facility	Cases	Recovered**	Deaths
Aspen Health and Rehab	15	15	0
Atoka Manor	94	88	6
Autumn Leaves of Edmond	34	30	4
Autumn Leaves of Southwest Oklahoma City	3	2	1
Autumn Leaves of Tulsa	6	5	1
Avondale Cottage of Pryor	1	1	0
Avonlea Cottage of Seminole	27	26	1
Avonlea Cottage of Shawnee, LLC	10	10	0
Ayers Nursing Home	20	12	7
Ballard Nursing Center	27	22	5
Baptist Village of Hugo	73	61	4
Baptist Village of Oklahoma City	70	64	5
Baptist Village of Owasso	58	46	12
Baptist Village of Owasso AL	27	26	1
Barnsdall Nursing Home	14	13	1
Bartlesville Assisted Living	34	34	0
Bartlesville Health and Rehabilitation Community	110	88	22
Beacon Ridge	16	15	0
Beadles Nursing Home	34	29	5
Beare Manor	32	23	9
Beaver County Nursing Home	23	20	3
Beehive Homes of Broken Arrow	1	1	0
Beehive Homes of Glenpool	2	2	0

Facility	Cases	Recovered**	Deaths
Belfair of McAlester	12	10	2
Belfair of Shawnee	4	4	0
Bell Avenue Nursing Center	44	40	4
Bellarose Senior Living	8	5	3
Bellevue Health and Rehabilitation	109	87	21
Betty Ann Nursing Center	31	28	2
Beverly Place	1	1	0
Billings Fairchild Center, Inc	133	131	2
Binger Nursing and Rehabilitation	63	51	12
Blue Ridge Place	3	3	0
Blue River Healthcare, Inc	26	21	5
Boyce Manor Nursing Home	15	14	1
Bradford Village Healthcare Center: Nursing Home	24	20	4
Brentwood Extended Care & Rehab	24	22	2
Broadway Living Center	7	6	1
Broadway Manor Nursing Home	51	43	8
Broken Arrow Assisted Living	7	5	2
Broken Arrow Nursing Home, Inc.	38	32	6
Broken Bow Nursing Home	59	47	12
Brookdale Ada	5	5	0
Brookdale Bartlesville North	23	19	4
Brookdale Bartlesville South	16	14	2
Brookdale Broken Arrow	14	12	2

Facility	Cases	Recovered**	Deaths
Brookdale Cedar Ridge	17	15	2
Brookdale Chickasha	23	17	6
Brookdale Claremore	7	6	1
Brookdale Durant	27	25	2
Brookdale Edmond Danforth	20	16	4
Brookdale Edmond Santa Fe	6	6	0
Brookdale Enid	4	4	0
Brookdale Muskogee	23	17	6
Brookdale Norman	1	1	0
Brookdale Owasso	2	2	0
Brookdale Shawnee	2	0	1
Brookdale Stillwater	5	4	1
Brookdale Tulsa 71st and Sheridan	72	58	14
Brookdale Tulsa Midtown	11	8	3
Brookdale Tulsa South	8	7	1
Brookdale Village	3	2	1
Brookdale Weatherford	14	12	2
Brookridge Retirement Community	8	8	0
Brookside Nursing Center	8	8	0
Brookwood Skilled Nursing and Therapy	11	8	3
Burford Manor	17	16	1
Calera Manor, LLC	45	41	4
Callaway Nursing Home	14	14	0

Facility	Cases	Recovered**	Deaths
Canoe Brook Ardmore	7	7	0
Capitol Hill Skilled Nursing and Therapy	50	41	7
Carnegie Nursing Home, Inc.	40	33	6
Cearu Medical Resort	2	2	0
Cedar Creek Nursing Center	80	75	5
Cedar Crest Manor	29	28	0
Cedarcrest Care Center	53	44	9
Center of Family Love	18	18	0
Chandler Therapy & Living Center, LLC	60	51	9
Checotah Nursing Center	8	6	2
Cherokee County Nursing Center	66	57	9
Chickasha Nursing Center, Inc	13	9	4
Chisholm Trail Assisted Living	24	23	1
Choctaw Nation Nursing Home	37	32	5
Cimarron Nursing Center	23	19	4
Cimarron Pointe Care Center	28	24	3
Claremore Skilled Nursing and Therapy	36	31	5
Cleveland Manor Nursing & Rehab	69	59	10
Clinton Therapy & Living Center	7	7	0
Colonial Manor II	60	59	1
Colonial Manor Nursing Home	25	21	4
Colonial Park Manor, LLC	6	6	0
Colonial Terrace Care Center	28	28	0

Facility	Cases	Recovered**	Deaths
Community Health Care of Gore	12	12	0
Community Health Center	11	9	2
Copp's Residential Care, Inc	3	3	0
Cordell Christian	12	12	0
Corn Heritage Village and Rehab	27	26	1
Corn Heritage Village and Rehab of Weatherford	66	54	11
Cottonwood Creek Skilled Nursing & Therapy	36	29	6
Country Club Care	95	87	5
Country Club at Woodland Hills	10	10	0
Country Gardens Assisted Living Community	1	1	0
Country Lane	4	4	0
Country Place	1	1	0
Countryside Estates	19	17	2
Countrywood Assisted Living and Memory Care	12	8	4
Covenant Living at Inverness	30	27	3
Covenant Living of Bixby	6	6	0
Coweta Manor Nursing Home	76	64	12
Creek Place	3	3	0
Creekside Village	14	13	1
Cross Place	1	1	0
Cross Timbers Nursing and Rehabilitation	59	56	3
Crossroads Residential Care	16	14	2
Crystal Place, LLC	1	1	0

Facility	Cases	Recovered**	Deaths
Dogwood Creek Retirement Center	8	8	0
Dorset Place - Assisted Living	2	2	0
Dr W F & Mada Dunaway Manor	41	36	5
Drumright Nursing Home	50	45	2
Duncan Assisted Living	19	18	1
Duncan Community Residence	1	1	0
EastOK Cottage 1	3	3	0
Eastgate Village Retirement Center	105	97	8
Eastwood Manor	96	91	5
Eden Care - The Greens	1	1	0
Edith Kassanavoid Gordon Assisted Living Center	4	4	0
Edmond Healthcare Center	54	45	9
Edna Lee's Residential Care	4	4	0
El Reno Post-Acute Rehabilitation Center	13	10	2
Elk City Nursing Center	61	52	8
Elk Crossing	45	36	7
Elkwood Assisted Living and Memory Care	25	22	3
Elmbrook Home	21	18	2
Elmwood Manor Nursing Home	26	25	0
Emerald Care Center Claremore	125	109	16
Emerald Care Center Midwest	73	66	7
Emerald Care Center Southwest LLC	59	57	2
Emerald Care Center Tulsa	41	34	7

Facility	Cases	Recovered**	Deaths
Emerald Square Assisted Living Community	3	3	0
English Village Manor	52	41	11
Enid Senior Care	18	15	3
Epworth Villa Health Services	35	33	2
Eufaula Manor Nursing and Rehabilitation Center	83	76	7
Fairfax Manor	31	26	5
Fairmont Skilled Nursing and Therapy	79	72	7
Fairview Fellowship Home for Senior Citizens, Inc	100	85	10
Family Care Center of Fairland	2	2	0
Family Care Center of Kingston	20	19	1
Faye's Place	7	7	0
Featherstone Assisted Living Community of Ada	4	4	0
Featherstone Assisted Living Community of Durant	5	5	0
Featherstone Assisted Living Community of Moore	38	33	5
Featherstone of Miami	1	1	0
First Shamrock Care Center	5	5	0
Forest Hills Care and Rehabilitation Center	32	26	6
Forrest Manor Nursing Center	53	49	4
Fort Gibson Nursing Home	22	18	4
Fountain View Manor, Inc	11	10	1
FountainBrook Assisted Living and Memory Support	12	12	0
Four Seasons Rehabilitation & Care	44	43	1
Franciscan Villa	135	112	23

Facility	Cases	Recovered**	Deaths
Garland Road Nursing and Rehab Center	13	11	2
Gatesway Foundation, Inc	9	9	0
Glade Avenue Assisted Living	6	6	0
Glade Avenue South	6	3	3
Glenhaven Retirement Village	77	69	8
Glenwood Healthcare	27	18	9
Go Ye Village Continuum of Care Retirement Community	9	4	5
Golden Age Nursing Home of Guthrie, LLC	89	70	19
Golden Oaks Village	51	40	11
Grace Living Center - Buffalo	1	0	1
Grace Living Center - Clinton	19	16	3
Grace Living Center - Jenks	41	32	9
Grace Living Center - Norman	92	75	17
Grace Living Center - Stillwater	16	15	1
Grace Living Center - Tahlequah East Shawnee	6	4	2
Gracewood Health and Rehab	45	37	8
Gran Grans Place	2	2	0
Grand Lake Villa	38	29	9
Grandwood Assisted Living, LC	41	35	6
Green Country Care Center	103	91	12
Green Country Village Assisted Living Center	6	6	0
Green Tree at Sand Springs	29	23	6
Greenbrier Nursing Home	50	47	3

Facility	Cases	Recovered**	Deaths
Greenbrier Village Residential Living, LLC	15	15	0
Gregston Nursing Home, Inc.	13	12	1
Grove Nursing Center	98	79	19
Harborchase of Oklahoma City	1	1	0
Harrah Nursing Center	48	42	6
Haskell Care Center	26	9	0
Haskell County Nursing Center, Inc	67	62	5
Hays House	38	38	0
Heartsworth Center for Nursing and Rehabilitation	49	46	3
Heartsworth House Assisted Living	1	1	0
Heatheridge Residential Care Center	22	16	6
Heavener Nursing & Rehab	56	48	8
Hennessey Nursing & Rehab	81	74	7
Henryetta Community Skilled Healthcare & Rehab	10	9	1
Hensley Nursing & Rehab	40	32	5
Heritage Assisted Living	12	12	0
Heritage Community	32	27	5
Heritage Grove at Tahlequah	3	3	0
Heritage Hills Living & Rehabilitation Center	70	67	3
Heritage Manor	30	29	1
Heritage Park	7	4	3
Heritage Point of Oklahoma City	2	2	0
Heritage Point of Tulsa	7	7	0

Facility	Cases	Recovered**	Deaths
Heritage Skilled Nursing & Therapy	10	7	1
Heritage Villa Nursing Center	22	17	4
Heritage Village Nursing Home	15	15	0
Heritage at Brandon Place Health and Rehabilitation	57	51	6
High Cedar Residential Care	1	1	0
Higher Call Nursing Center	38	31	7
Highland Park Health Care	10	9	1
Hill Nursing Home, Inc	16	15	1
Hillcrest Manor Nursing Center	9	4	5
Hillcrest Nursing Center	22	20	1
Hobart Nursing & Rehab	26	23	3
Holiday Heights Nursing Home	13	11	2
Home of Hope Elmwood House	1	1	0
Home of Hope Scraper House	1	1	0
Homestead Residential Care	2	2	0
Homestead of Bethany, LLC	9	8	1
Homestead of Hugo	45	40	5
Homestead of Owasso	16	16	0
Ignite Medical Resort Norman, LLC	51	41	9
Ignite Medical Resort OKC	117	103	14
Iris Memory Care of Edmond	10	7	3
Jacquelyn House	2	2	0
Jan Frances Care Center	14	12	2

Facility	Cases	Recovered**	Deaths
John H. Johnson Care Suites	10	10	0
Kenwood Manor	23	22	1
Kingwood Skilled Nursing and Therapy	29	26	3
Lake Country Nursing Center	30	27	3
Lake Drive Care and Rehabilitation Center	45	43	0
Lakeland Manor, Inc	14	11	3
Lakeview Nursing & Rehab	26	24	2
Landmark of Midwest City Rehabilitation and Nursing	44	38	6
Lane Nursing & Ventilator Care	3	3	0
Latimer Nursing Home	26	22	4
Legacy Village of Stillwater	18	17	0
Legend at 71st St	16	13	3
Legend at Council Road	7	7	0
Legend at Mingo Road	4	4	0
Legend at Rivendell	61	48	13
Leisure Village Health Care Center	51	39	12
Lexington Nursing Home	17	14	2
Liberty Place	2	2	0
Lindsay Nursing & Rehab	34	31	3
Linwood Village Nursing & Retirement Apts	16	16	0
Lyndale at Edmond	2	2	0
Magnolia Creek Skilled Nursing and Therapy	44	35	9
Mangum Skilled Nursing and Therapy	68	59	6

Facility	Cases	Recovered**	Deaths
Maple Lawn Nursing and Rehabilitation	20	16	4
Maplewood Care Center	37	32	5
Marlow Nursing & Rehab	16	15	1
Mattox Hall	1	0	0
McAlester Nursing & Rehab	52	48	4
McCall's Chapel School, Inc #11	2	2	0
McCall's Chapel School, Inc #13	1	1	0
McCall's Chapel School, Inc #4	1	1	0
McCall's Chapel School, Inc #7	1	1	0
McCall's Chapel School, Inc #8	1	1	0
McCall's Chapel School, Inc #9	1	1	0
McLoud Nursing Center	8	8	0
McMahon-Tomlinson Nursing Center	47	42	4
Meadow Brook Residential Care	29	29	0
Meadowbrook Nursing Center	42	39	3
Meadowlake Estates	85	68	17
Meadowlakes Retirement Village	4	3	1
Medical Park West Rehabilitation	10	8	2
Medicallodges Dewey	6	6	0
Meeker Nursing Center	51	36	15
Memorial Heights Nursing Center	27	20	7
Memorial Nursing Center	28	27	1
Memory Care Center at Emerald	13	12	1

Facility	Cases	Recovered**	Deaths
Meridian Nursing Home	17	15	1
Miami Nursing Center, LLC	87	80	7
Mid-Del Skilled Nursing and Therapy	26	24	2
Miller's Residential Care, LLC	2	2	0
Mitchell Manor	86	79	5
Monroe Manor	17	12	5
Montereau, Inc Assisted Living	26	21	5
Montereau, Inc LTC/SNF	15	13	1
Montevista Rehabilitation and Skilled Care	23	20	3
Mooreland Heritage Manor	26	24	2
Muscogee (Creek) Nation Skilled Nursing Facility	1	1	0
Muskogee Nursing Center	20	19	1
New Hope Retirement & Care Center	4	4	0
Noble Health Care Center	81	76	5
North County Assisted Living	6	5	1
North County Center for Nursing and Rehabilitation	36	32	4
North Winds Living Center	2	2	0
Northhaven Place	10	9	1
Northwest Nursing Center	3	3	0
Nowata Nursing Center	7	6	1
Oak Hills Living Center	20	19	1
Oakridge Home	14	12	2
Oakridge Nursing Center	66	56	7

Facility	Cases	Recovered**	Deaths
Okemah Care Center	27	25	2
Oklahoma Methodist Manor AL	5	4	1
Oklahoma Methodist Manor NH	37	34	3
Oklahoma Veterans Center, Ardmore Division	36	23	13
Oklahoma Veterans Center, Claremore Division	321	267	52
Oklahoma Veterans Center, Clinton Division	159	126	33
Oklahoma Veterans Center, Lawton-Ft. Sill Division	63	56	7
Oklahoma Veterans Center, Norman Division	99	72	27
Oklahoma Veterans Center, Sulfur Division	55	48	2
Oklahoma Veterans Center, Talihina Division	34	29	4
Okmulgee Terrace	4	3	0
Osage Nursing Home, LLC	34	32	1
Oxford Glen at Owasso	25	20	5
Parkhill North Nursing Home	25	23	2
Parkland Manor	1	1	0
Parkview Pointe Senior Living	1	1	0
Pauls Valley Care Center	3	3	0
Perry Green Valley Nursing Center, LLC	29	27	2
Pleasant Valley Health Care Center	81	77	4
Pocola Health & Rehab	63	59	4
Ponca City Nursing and Rehabilitation	69	61	8
Prairie House Assisted Living & Memory Care	8	5	3
Prairie Pointe at Stroud	11	11	0

Facility	Cases	Recovered**	Deaths
Primrose Retirement Community of Shawnee	12	12	0
Primrose Retirement Community of Stillwater	3	3	0
Providence House	9	9	0
Providence Place	2	2	0
Purcell Care Center, LLC	43	36	7
Quail Creek Senior Living	23	19	4
Quail Ridge Living Center, Inc (Colcord, OK)	38	35	2
Quail Ridge Senior Living	27	21	6
Quinton Manor Nursing Home	10	10	0
RT 66 Residential Care Home, LLC	7	7	0
Rainbow Health Care Community: Nursing Home	84	75	9
Rainbow Terrace Care Center	1	1	0
Rambling Oaks (Norman)	29	26	3
Rambling Oaks Courtyard Assisted Living & Memory Care	9	9	0
Ranch Terrace Nursing Home	22	19	3
Ranchwood Nursing Center	46	37	2
Reliant Living Center	22	21	1
Reliant Living Center of Del City	3	3	0
River Oaks Skilled Nursing	51	43	8
Riverside Health Services LLC	18	18	0
Robert M Greer Center	1	1	0
Rolling Hills Care Center	30	18	11
Ruth Wilson Hurley Manor	75	67	8

Facility	Cases	Recovered**	Deaths
Saint Simeons Episcopal Home	40	29	3
Sand Plum Assisted Living Community	13	12	1
Sand Springs Nursing and Rehabilitation	19	14	0
Seiling Nursing Center	7	5	2
Seminole Care and Rehabilitation Center	109	95	6
Seminole Pioneer Nursing Home	22	22	0
Seminole Place	2	2	0
Senior Star The Brook	3	3	0
Senior Suites Healthcare	17	14	3
Senior Village	12	10	2
Sequoyah East Nursing Center, LLC	17	16	1
Sequoyah Manor	55	44	11
Sequoyah Pointe Living Center	27	22	4
Shady Rest Care Center	34	31	3
Shanoan Springs Nursing and Rehabilitation	62	55	7
Share Medical Center	13	8	0
Shattuck Nursing Center	7	6	0
Shawn Manor Nursing Home	3	2	0
Shawnee Care Center	39	31	7
Shawnee Colonial Estates Nursing Home	74	64	10
Sherwood Manor Nursing Home	19	14	5
Shiloh Manor	14	14	0
Sienna Extended Care & Rehab	40	37	3

Facility	Cases	Recovered**	Deaths
Skiatook Nursing Home	47	41	6
Skyview Nursing Center	9	8	1
Sommerset Neighborhood	23	22	1
South Park East	46	42	4
South Pointe Rehabilitation and Care Center	203	167	28
Southbrook Healthcare, Inc.	37	30	6
Southern Hills Rehabilitation Center	89	77	12
Southern Oaks Care Center	55	44	11
Southern Plaza Assisted Living and Memory Care	30	28	2
Southern Pointe Living Center	49	41	8
Southridge Place	1	1	0
Spanish Cove Housing Authority	27	27	0
Spiro Nursing Home, Inc.	56	55	1
St. Ann's Skilled Nursing and Therapy	90	61	28
St. Katharine Drexel Retirement Center	10	10	0
Stilwell Nursing Home, LLC	34	26	8
Stonecreek Assisted Living and Memory Care	6	4	2
Storey Oaks	48	43	5
Stroud Health Care Center South	8	8	0
Summers Healthcare, LLC	30	29	1
Sunset Estates of Purcell	87	81	6
Tamarack Retirement Center	18	16	2
Teal Creek Assisted Living & Memory Care	9	9	0

Facility	Cases	Recovered**	Deaths
Tealridge Assisted Living	14	14	0
Temple Manor Nursing Home	47	40	7
Ten Oaks Place	12	8	4
The Arbors Assisted Living Center	11	10	1
The Brentwood Senior Living	22	20	2
The Chateau	10	8	2
The Commons	133	122	11
The Commons - AL	3	3	0
The Cottage Extended Care	31	23	8
The Courtyards at Claremore Assisted Living	7	5	2
The Courtyards at Magnolia Creek	9	9	0
The Fountains at Canterbury Health Center	37	31	6
The Gardens	20	16	4
The Gardens at Rivermont	3	3	0
The Golden Rule Home	58	55	3
The Grand at Bethany Skilled Nursing and Therapy	24	24	0
The Health Center at Concordia	36	32	3
The Health Center at Concordia ALC	8	8	0
The Heaven House Elmwood	1	1	0
The Highlands at Owasso	39	29	10
The King's Daughters & Sons Nursing Home	69	66	3
The Lakes	12	11	1
The Legend at Jefferson's Garden	2	2	0

Facility	Cases	Recovered**	Deaths
The Linden at Stonehaven Square	19	10	9
The Living Centre	36	29	7
The Lodge at Brookline	16	14	2
The Mansion at Waterford	21	17	4
The Neighborhoods at Baptist Village of Ada	8	7	0
The Neighborhoods at Baptist Village of Elk City	14	12	0
The Neighborhoods at Baptist Village of Okmulgee	1	1	0
The Nova Center	1	1	0
The Oaks Healthcare Center	32	30	2
The Parke Assisted Living	17	15	2
The Regency Skilled Nursing and Therapy	26	23	3
The Renaissance of Stillwater - Assisted Living	5	5	0
The Springs Skilled Nursing and Therapy	51	42	9
The Timbers Skilled Nursing and Therapy	72	60	12
The Veraden	12	12	0
The Villages at Southern Hills	86	66	20
The Willows	1	1	0
The Wilshire Skilled Nursing and Therapy	5	5	0
The Wolfe Living Center at Summit Ridge	18	17	1
Tidwell Living Center	1	1	0
Timberwood Assisted Living & Memory Care	1	1	0
Touchmark at Coffee Creek	26	25	1
Town Village Assisted Living	2	2	0

Facility	Cases	Recovered**	Deaths
Town of Vici Nursing Home	19	18	1
Tulsa Assisted Living and Memory Care	4	3	1
Tulsa Nursing Center	38	32	3
Tuscany Village Nursing Center	26	24	2
Tuttle Care Center	34	29	2
University Park Skilled Nursing & Therapy	66	60	6
University Village	81	66	15
Van Buren House Assisted Living	2	2	0
Via Christi Village Ponca City	105	99	6
Vian Nursing & Rehab, LLC	22	20	2
Victorian Estates	8	7	1
Village Health Care Center	15	13	2
Village Lodge of Ardmore Village	11	10	1
Village at Oakwood	8	7	1
Village on the Park	47	39	8
Villagio of Oklahoma City	1	0	1
Wagoner Health & Rehab	44	41	3
Wagoner Health & Rehab Res Care	11	11	0
Walnut Grove Living Center	70	57	13
Warr Acres Nursing Center	22	20	1
Washita Valley Living Center	36	33	3
Weatherwood Assisted Living and Memory Care	10	10	0
Wellington Parke, LLC	5	5	0

Facility	Cases	Recovered**	Deaths
West Wind Assisted Living	26	24	2
Westbrook Gardens	6	5	1
Westbrook Healthcare, Inc	19	17	2
Westhaven Nursing Home	81	78	3
Westview Cottages	36	36	0
Wewoka Healthcare Center	13	13	0
Whispering Oaks	3	3	0
Wildewood Skilled Nursing and Therapy	24	23	1
Wildwood Care Center, Inc	37	34	3
Wilkins Health and Rehabilitation Community	34	34	0
Willow Creek Health Care	20	17	3
Willow Haven Nursing Home	33	27	6
Willow Park Health Care Center	73	63	10
Willow Place	5	5	0
Willowood at Mustang Assisted Living and Memory Care	7	7	0
Wilson Nursing Center	48	40	8
Windridge Nursing and Rehabilitation Center	32	28	4
Windsor Hills Nursing Center	8	7	1
Woodland Park Home, Inc	6	5	1
Woodlands Skilled Nursing & Therapy	3	3	0
Woodview Home, Inc.	21	21	0
Woodward Skilled Nursing and Therapy	33	29	4
York Manor Nursing Home	43	41	2

Facility	Cases	Recovered**	Deaths
Zarrow Pointe	20	17	3
Total	14,708	12,772	1,784

<sup>\*\*</sup> Recovered case: is not deceased and 14 days after symptom onset/specimen collection. Please note that the definition for recovered was changed starting May 4, 2021 due to incomplete data on hospitalizations which may result in an inaccurate estimation of the active cases.

## **ACKNOWLEDGEMENT**

The weekly report is made by possible through the efforts of county and city public health and healthcare professionals.

## **NOTES**

Every effort is made to ensure accuracy and the data is up-to-date for the time period reported.

## **DISCLAIMER**

The purpose of publishing aggregated statistical COVID-19 data through the OSDH Dashboard, the Executive Order Report, and the Weekly Epidemiology and Surveillance Report is to support the needs of the general public in receiving important and necessary information regarding the state of the health and safety of the citizens of Oklahoma. These resources may be used only for statistical purposes and may not be used in any way that would determine the identity of any reported cases.