# **OKLAHOMA COVID-19 WEEKLY REPORT**

Weekly Epidemiology and Surveillance Report February 6 – February 12, 2022



PURPOSE To provide up-to-date weekly epidemiological data on COVID-19 in Oklahoma.

## **SNAPSHOT**

	Feb 6 - 12	Change <sup>1</sup>	Total
Cases	11,346	-45.6%	1,009,129
Recovered cases <sup>2</sup>	41,150	-43.1%	976,153
Deaths	342	n/a	12,767

1. Change from the week of January 30-February 5, 2022.

2. Not deceased and 14 days after symptom onset/specimen collection. Please note that the definition for recovered was changed starting May 4, 2021 due to incomplete data on hospitalization which may result in an inaccurate estimation of the active cases.

# **KEY POINTS**

- **11,346** cases were reported in the last week, 45.6% decrease from the week before (Jan 30-Feb 5).
- 342 deaths were reported in the past week.
- The cumulative crude case-fatality risk is 1.3%

- 41,566 (4.1%) cases have been hospitalized. The cumulative hospitalization rate is 1050.5 per 100,000 persons.
- \*28,009 specimens have been reported over the last 7 days according to the CDC COVID data tracker. \* Counts reflect the tests reported since Feb 9.
- 4,620,524 vaccine doses have been administered in total

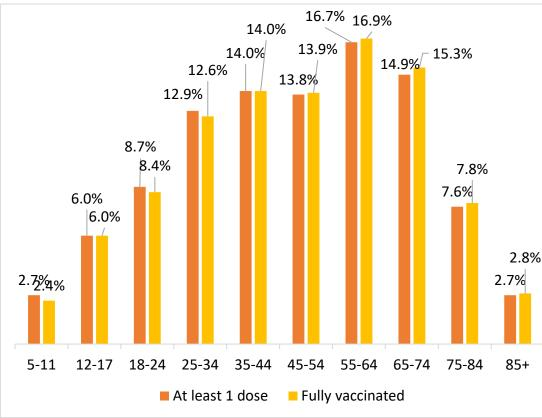
# **COVID- 19 VACCINE DATA BY TOTAL AND KEY METRICS<sup>1</sup>**

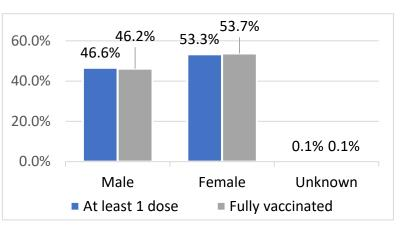
	Feb 8 – Feb 14	Total Number
Doses Administered	25,746	4,620,524
At least 1 dose <sup>2</sup>	7,064	2,182,867
Fully vaccinated <sup>3</sup>	8,649	1,838,747

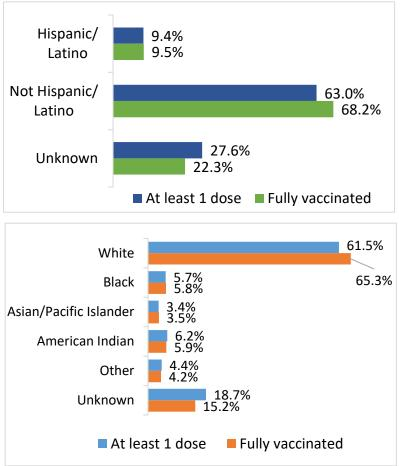
1. Doses administered amount does not include doses administered by federal entities in Oklahoma.

2. At least one does refers to individuals (ages 5 years+) receiving Pfizer and Moderna COVID-19 vaccines and/or receiving single shot of J&J/Janssen Vaccine.

3. Fully vaccinated refers to individuals (ages 5 years+) fully vaccinated after receiving either Pfizer and/or Moderna COVID-19 vaccines (both doses) and/or receiving single shot of J&J/Janssen Vaccine.







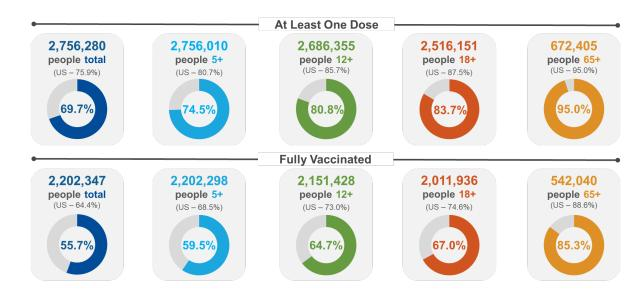
Source: COVID-19 Vaccination Reporting Specification Dataset Oklahoma State Immunization

Information System (OSIIS). Data reflect information entered as of 11:59PM 2/14/2022. Data does not include doses administered by federal entities in Oklahoma

# COVID-19 VACCINATIONS IN OKLAHOMA - FEDERAL AND STATE, AS OF FEBRUARY 14, 2022

	Count*	Adult Rate per 100K
Total Doses Administered	5,664,114	173,670
Additional doses (booster/3rd) Administered	789,168	na

\*Includes state and federal administered doses.



#### Percent of 5+ Population with At Least 1 Dose- Oklahoma Counties

County	At Least 1 Dose (%)	County	At Least 1 Dose (%)	County	At Least 1 Dose (%)	County	At Least 1 Dose (%)	County	At Least 1 Dose (%)
Adair	56.9%	Cotton	62.1%	Jackson	66.5%	McIntosh	64.7%	Roger Mills	43.3%
Alfalfa	52.7%	Craig	69.9%	Jefferson	52.2%	Murray	54.6%	Rogers	57.9%
Atoka	42.9%	Creek	53.8%	Johnston	53.2%	Muskogee	69.6%	Seminole	65.3%
Beaver	39.4%	Custer	60.4%	Kay	53.1%	Noble	77.0%	Sequoyah	55.6%
Beckham	50.0%	Delaware	56.4%	Kingfisher	57.8%	Nowata	60.5%	Stephens	59.7%
Blaine	56.8%	Dewey	29.9%	Kiowa	62.9%	Okfuskee	55.3%	Texas	58.1%
Bryan	53.9%	Ellis	42.0%	Latimer	40.9%	Oklahoma	87.2%	Tillman	61.8%
Caddo	80.1%	Garfield	62.6%	LeFlore	48.2%	Okmulgee	51.5%	Tulsa	80.7%
Canadian	76.4%	Garvin	57.5%	Lincoln	50.5%	Osage	43.8%	Wagoner	59.5%
Carter	57.4%	Grady	48.7%	Logan	44.0%	Ottawa	50.0%	Washington	59.1%
Cherokee	69.1%	Grant	52.1%	Love	54.3%	Pawnee	61.1%	Washita	48.4%
Choctaw	44.1%	Greer	44.0%	Major	58.8%	Payne	61.9%	Woods	50.7%
Cimarron	41.9%	Harmon	60.5%	Marshall	58.1%	Pittsburg	56.6%	Woodward	45.9%
Cleveland	73.2%	Harper	53.3%	Mayes	56.4%	Pontotoc	64.9%		
Coal	49.2%	Haskell	50.3%	McClain	60.4%	Pottawatomie	63.4%		
Comanche	78.0%	Hughes	56.1%	McCurtain	45.5%	Pushmataha	42.7%		

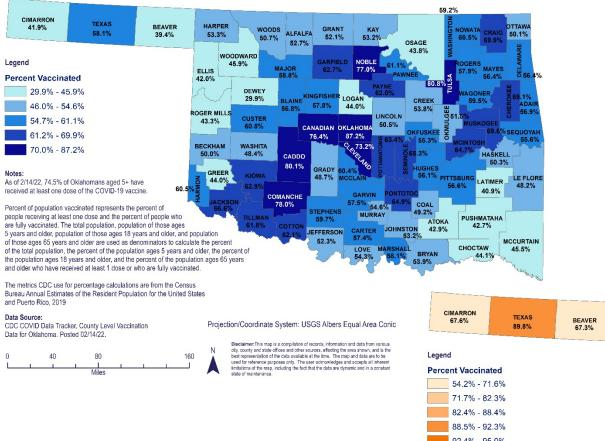
Source: CDC COVID Data Tracker – COVID-19 Vaccinations in the United States and COVID-19 Integrated County View. Posted: 2/14/2022

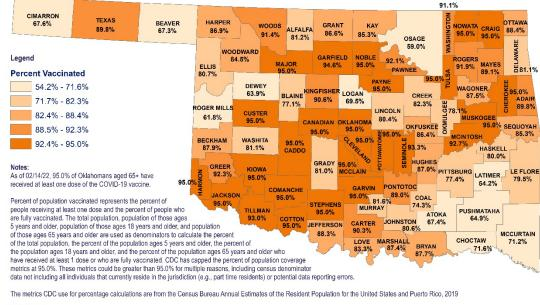
		Total Population >12 years of age	People who received at least 1 dose	People who are fully vaccinated
Oklahoma		3,325,223	2,182,867 (65.6%)	1,838,747 (55.3%)
Gender				
	Male	1,637,286 (49.2%)	1,016,325 (62.1%)	848,962 (51.9%)
	Female	1,687,937 (50.8%)	1,163,516 (68.9%)	987,871 (58.5%)
	Unknown		3,026	1,914
Age group				
	5-11	376,215 (11.3%)	59,031 (15.7%)	43,717 (11.6%)
	12-17	320,490 (9.6%)	131,590 (41.1%)	111,203 (34.7%)
	18-24	380,905 (11.5%)	190,899 (50.1%)	154,322 (40.5%)
	25-34	543,593 (16.3%)	281,470 (51.8%)	230,979 (42.5%)
	35-44	497,873 (15.0%)	305,373 (61.3%)	256,794 (51.6%)
	45-54	453,536 (13.6%)	300,852 (66.3%)	255,407 (56.3%)
	55-64	493,694 (14.8%)	363,542 (73.6%)	311,030 (63.0%)
	65-74	368,050 (11.1%)	324,772 (88.2%)	280,715 (76.3%)
	75-84	192,919 (5.8%)	165,681 (85.9%)	143,566 (74.4%)
	85+	74,163 (2.2%)	59,507 (80.2%)	50,992 (68.8%)
Race				
	White	2,610,851 (78.5%)	1,341,731 (51.4%)	1,201,355 (46.0%)
	Black	282,592 (8.5%)	124,023 (43.9%)	107,129 (37.9%)
	Asian/PI	94,874 (2.9%)	74,944 (79.0%)	65,035 (68.5%)
	American Indian	336,906 (10.1%)	136,381 (40.5%)	108,731 (32.3%)
	Other	-	96,863	77,569
	Unknown	-	408,925	278,928
Ethnicity				
	Hispanic or Latino	323,153 (9.7%)	206,050 (63.8%)	174,498 (54.0%)
	Not Hispanic or Latino	3,002,070 (90.3%)	1,373,984 (45.8%)	1,253,426 (41.8%)
	Unknown	-	602,833	410,823

# **STATE ADMINISTERED COVID- 19 VACCINATION DEMOGRAPHICS\***

Note: Fully vaccinated refers to individuals (ages 5 years+) completing series after receiving either Pfizer and/or Moderna COVID-19 vaccines (both doses) and/or receiving single shot of J&J/Janssen Vaccine. Data Source: 1.Single-race Population Estimates, United States, 2010-2019. July 1st resident population by state, age, sex, single-race, and Hispanic origin, on CDC WONDER Online Database. Vintage 2019 estimates released by U.S. Census Bureau on June 25, 2020 COVID-19. 2. Vaccination Reporting Specification (CVRS) Dataset - Oklahoma State Immunization Information System (OSIIS); Data reflect information entered as of 11:59PM 02/14/2022. \*Data does not include doses administered by federal entities in Oklahoma.

#### OKLAHOMA COVID-19 AT LEAST 1 DOSE COUNTY LEVEL VACCINE ADMINISTRATION FOR AGES 5+ AND 65+

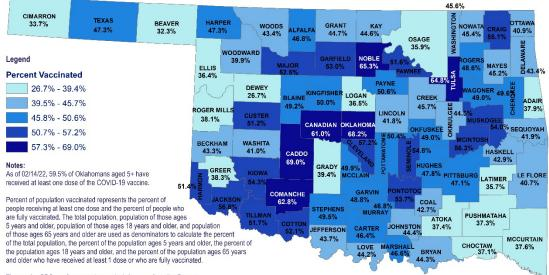




Data Source: Projection/Coordinate System: USGS Albers Equal Area Conic Created: 02.15.2022 CDC COVID Data Tracker, County Level Vaccination Data for Oklahoma. Posted 02/14/22 Disclaimer: This map is a compilation of records, information and data from various N city, county and state offices and other sources, affecting the area shown, and is the best representation of the data available at the time. The map and data are to be 📲 🖕 oklahoma 40 80 160 used for reference purposes only. The user actions and accepts all inherent limitations of the map, including the fact that the data are dynamic and in a constant 1 State Department of Health

Miles

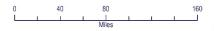
#### OKLAHOMA COVID-19 FULLY VACCINATED COUNTY LEVEL VACCINE ADMINISTRATION FOR AGES 5+ AND 65+



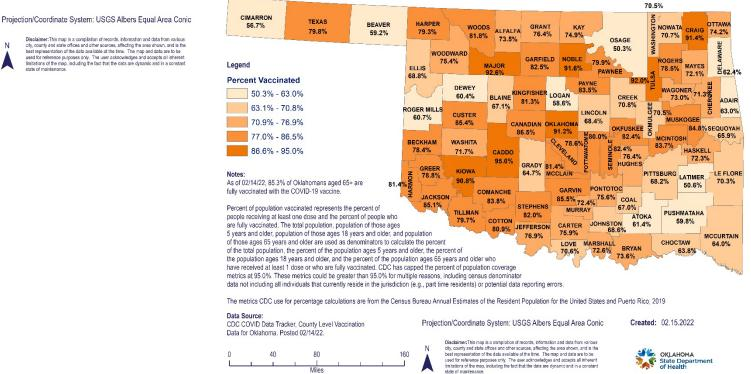
The metrics CDC use for percentage calculations are from the Census Bureau Annual Estimates of the Resident Population for the United States and Puerto Rico, 2019

#### Data Source:

CDC COVID Data Tracker, County Level Vaccination Data for Oklahoma. Posted 02/14/22.



Disclaimer: This map is a compilation of records, information and data from various Descention: In the preserve of the sources, affecting the eres data from values city, county and safe offices and other sources, affecting the area shown, and is the best representation of the data available at the time. The map and data are to be used for reference purposes only. The user acknowledges and accepts all inherent limitations of the map, including the fact that the data are dynamic and in a constant state of maintenance

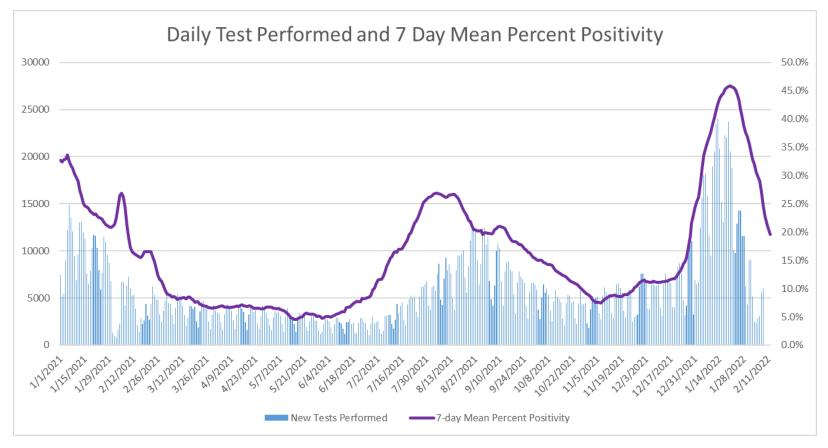


# **DISEASE TESTING**

	Feb 6 – Feb 12
Specimens tested, count	28,009*
Specimens positive, count	11,300
Percent positive	19.5%

Source: CDC COVID Data Tracker CDC | Data as of: Tuesday, February 15, 2022 2:51 PM ET. Posted: Tuesday, February 15, 2022 5:14 PM ET \*(Counts reflect the tests and specimens reported since Feb 9.)

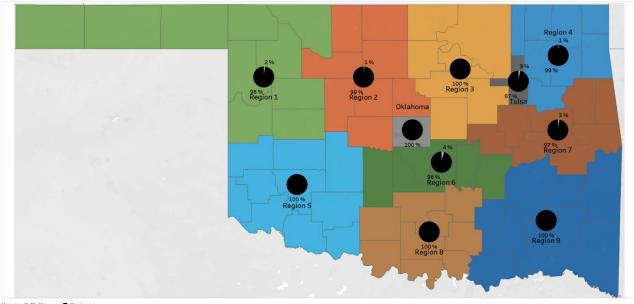
### **COVID-19 DAILY TESTS PERFORMED AND 7 DAY MEAN PERCENT POSITIVITY**



Oklahoma, February 15, 2022 Source: CDC COVID Data Tracker CDC | Data as of: Tuesday, February 15, 2022 2:51 PM ET. Posted: Tuesday, February 15, 2022 5:14 PM ET

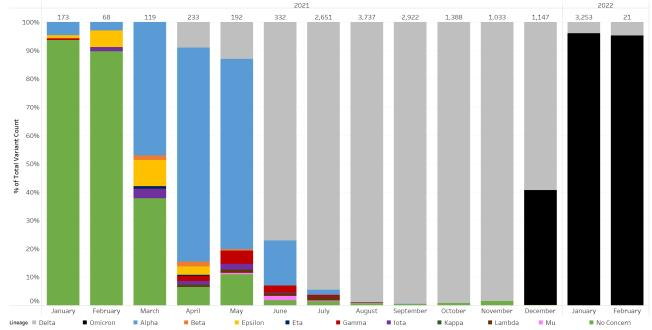
# **COVID-19 VARIANT STRAINS SEQUENCED**

Variant Proportions by Region, Dates of Specimen Collection: January 20, 2022 - February 1, 2022, (N=1,088; Omicron n=1,072, 99 %):



Lineage 🗏 Delta 🛛 🔳 Omicron

#### Monthly Proportion of Variant Lineages, Oklahoma, January 1, 2021 - February 13, 2022 (N=17,269)



<u>Note</u>: Data presented represent samples sequenced by the Oklahoma Public Health Lab (PHL) or other Reference Labs that reported the results to the OSDH. The PHL sequences all samples which are received and that meet necessary sample collection and specimen quality requirements. As additional samples are sequenced, these percentages may change.

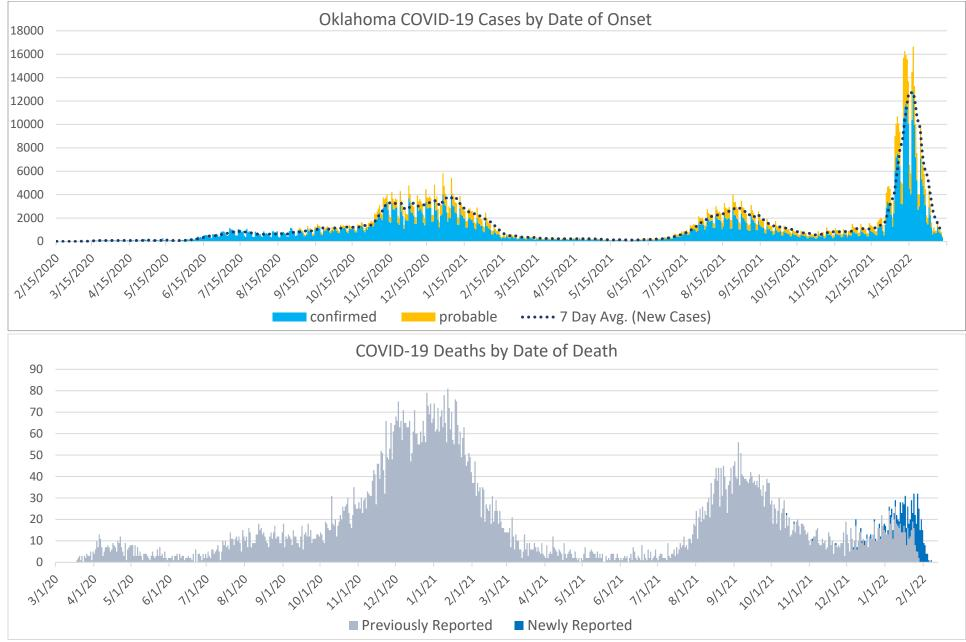
# DISTRIBUTION OF RECENT COVID-19 HOSPITAL ADMISSIONS BY VACCINATION STATUS AND AGE GROUP AS OF FEBRUARY 9, 2022<sup>+</sup>

		Hospital Admissions	Percentage within	Percentage of
Vaccination Status	Age Group	in the last 30 days***	Vaccination Status Category	Total Hospitalizations
Non-Vaccinated	Under 1- 4	27	2.0%	1.3%
	5-17	21	1.5%	1.0%
	18-35	88	6.4%	4.3%
	36-49	115	8.3%	5.6%
	50-64	379	27.5%	18.3%
	65+	706	51.2%	34.1%
	Unknown	42	3.0%	2.0%
	Total	1,378	100.0%	66.6%
Fully Vaccinated*	5-17	3	0.5%	0.1%
	18-35	30	5.4%	1.4%
	36-49	39	7.0%	1.9%
	50-64	122	21.9%	5.9%
	65+	362	65.1%	17.5%
	Unknown	0	0.0%	0.0%
	Total	556	100.0%	26.9%
Partially Vaccinated**	5-17	1	0.7%	0.0%
	18-35	3	2.2%	0.1%
	36-49	4	3.0%	0.2%
	50-64	36	26.7%	1.7%
	65+	91	67.4%	4.4%
	Unknown	0	0.0%	0.0%
	Total	135	100.0%	6.5%
Total Hospitalizations			2,069	

\* Data are preliminary and subject to change as more information is gathered, reviewed and quality assurance procedures are applied. The information presented in the table above (hospital admissions by vaccination status) will be limited to cases reported two (2) weeks prior allowing for additional review and quality assurance checks to be applied. \*Fully Vaccinated Vaccine breakthrough cases are defined as an individual with a COVID-19 positive laboratory results (PCR/Antigen) and documentation of COVID-19 vaccination that meets the definition of fully vaccinated. (Individuals are considered fully vaccinated ≥2 weeks after receiving the last dose in the COVID-19 vaccine series.) \*\*Partially Vaccinated Vaccine breakthrough cases is defined as an individual with a COVID-19 positive laboratory result (PCR/Antigen) and documentation of one COVID-19 vaccination. (Individuals are considered partially vaccinated ≥2 weeks after receiving the first dose in a 2-dose COVID-19 vaccine series.) \*\*Numbers based on hospital admission date within the past 30 days as reported in the OSDH PHIDDO system.

# CASES AND DEATHS

New cases (by date of onset) and new deaths (by date of death) of COVID-19 in Oklahoma, February 2020–February 2022



Please note the different axes for new cases (top—from 0 to 18,000 for new cases) and new deaths (bottom—from 0 to 100 for new deaths). Additionally, a 7-day lag has been applied to the COVID-19 case trend line based on information.

	Case	es	Dea	aths	Cumulative	Cumulative	
	count (%) <sup>1</sup> count (%) <sup>1</sup>		Incidence Rate <sup>2</sup> Mortality				
Oklahoma	1,009,	129			12,767		
Gender							
Male	465,192	(46.1)	7,063	(55.3)	23,818.8	361.6	
Female	543,937	(53.9)	5,704	(44.7)	27,333.1	286.6	
Unknown	0	(0.0)	0	(0.0)			
Age group							
Under 1- 4	27,223	(2.7)	3	(0.0)	10,653.4	1.2	
5-11	56,192	(5.6)	2	(0.0)	14,936.1	0.5	
12-17	75,651	(7.5)	8	(0.1)	23,604.8	2.5	
18-24	128,290	(12.7)	26	(0.2)	33,680.3	6.8	
25-34	173,559	(17.2)	113	(0.9)	31,928.1	20.8	
35-44	161,095	(16.0)	375	(2.9)	32,356.6	75.3	
45-54	134,831	(13.4)	888	(7.0)	29,728.8	195.8	
55-64	118,286	(11.7)	1,879	(14.7)	23,959.4	380.6	
65-74	76,538	(7.6)	2,995	(23.5)	20,795.5	813.7	
75-84	39,688	(3.9)	3,301	(25.9)	20,572.4	1,711.1	
85+	17,233	(1.7)	3,176	(24.9)	23,236.7	4,282.5	
Unknown	543	(0.1)	1	(0.0)			
Race							
American Indian or Alaska Native	120,856	(12.0)	1,265	(9.9)	39,343.3	411.8	
Asian or Pacific Islander	14,402	(1.4)	117	(0.9)	16,263.7	132.1	
Black or African American	59,131	(5.9)	824	(6.5)	20,554.4	286.4	
Multiracial/Other	4,231	(0.4)	43	(0.3)	1,022.6	10.4	
White	532,969	(52.8)	8,995	(70.5)	18,727.6	316.1	
Unknown	277,540	(27.5)	1,523	(11.9)			
Ethnicity							
Hispanic or Latino	80,712	(8.0)	673	(5.3)	18,810.6	156.8	
Not Hispanic or Latino	571,936	(56.7)	10,181	(79.7)	16,275.9	289.7	
Unknown/Other	356,481	(35.3)	1,913	(15.0)			

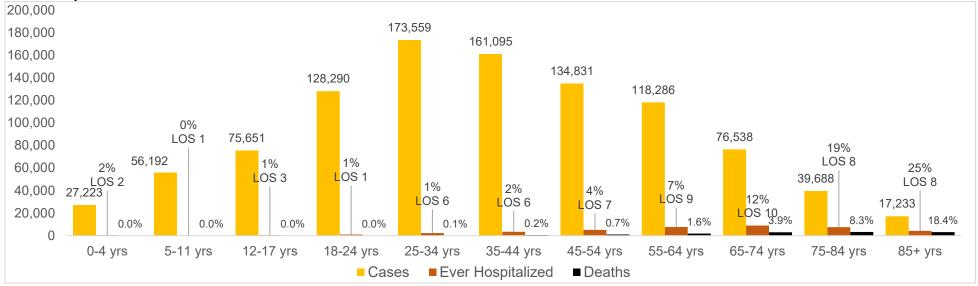
# DEMOGRAPHIC INFORMATION AS OF FEBRUARY 15, 2022

1. Percentages may not add up to 100 due to rounding. 2. Rate per 100,000 population based on 2019 Census Population data. "A number of corrections, and updates, to previously reported cases occurred with the December 30, 2021 data release. As a result, some counties saw an increased number of cases, while others decreased. Data has since stabilized and future, significant, corrections are not expected."

Age group	Percentage of Population Fully Vaccinated	New Cases (%)	New Hospitalizations (%)	New Deaths (%)
Under 1-4	-	443 (3.9%)	10 (2.5%)	0 (0.0%)
5-11	11.6%	381 (3.4%)	2 (0.5%)	0 (0.0%)
12-17	34.7%	447 (3.9%)	3 (0.8%)	0 (0.0%)
18-24	40.5%	1,073 (9.5%)	1 (0.3%)	0 (0.0%)
25-34	42.5%	1,829 (16.1%)	12 (3.0%)	5 (1.5%)
35-44	51.6%	1,610 (14.2%)	13 (3.3%)	11 (3.2%)
45-54	56.3%	1,521 (13.4%)	29 (7.4%)	25 (7.3%)
55-64	63.0%	1,638 (14.4%)	71 (18.0%)	54 (15.8%)
65-74	76.3%	1,261 (11.1%)	94 (23.9%)	97 (28.4%)
75-84	74.4%	786 (6.9%)	99 (25.1%)	90 (26.3%)
85+	68.8%	353 (3.1%)	60 (15.2%)	60 (17.5%)
Unknown	-	4	0	0

# NEW CASES, HOSPITALIZATIONS, AND DEATHS BY AGE GROUP FOR WEEK OF FEB 6-FEB 12

CUMULATIVE CASES, PERCENT HOSPITALIZED, AVERAGE LENGTH OF STAY (DECEMBER 2021 CASES) AND DEATHS BY AGE GROUP



# **AT-RISK SETTINGS**

### **HEALTHCARE & NON-HEALTHCARE\***

Status	Non-Healthcare Worker count (%)	Healthcare Worker count (%)
Active	7,959 (1.3)	2 (0.0)
Deceased	10,999 (1.7)	88 (0.5)
Recovered	616,932 (97.0)	19,531 (99.5)
Total	635,890	19,621

\*data as of November 16, 2021

# CORRECTIONAL FACILITIES<sup>1</sup>

	Cases (%)	Deaths (%)
Inmates	5,562 (74.2%)	59 (92.2%)
Staff	1,936 (25.8%)	5 (7.8%)
Total	7,498	64

<sup>1</sup>Correctional facilities include prisons, jails, and juvenile detention center

# LONG TERM CARE (LTC) FACILITIES<sup>2</sup>

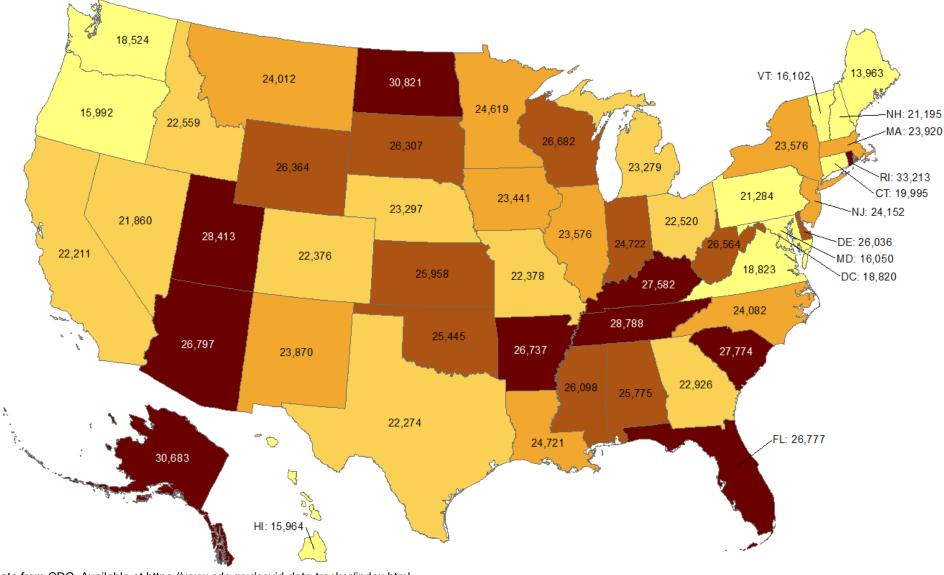
	Cases (%)	Deaths (%)
Residents	10,815 (61.2)	1,844 (98.7)
Staff	6,859 (38.8)	24 (1.3)
Total	17,674	1,868

<sup>2</sup>Long term care facility or nursing home.

Detailed counts of LTC Cases by County and Facility can be found at the end of this report.

# OKLAHOMA IN COMPARISON Cumulative incidence of reported COVID-19 cases

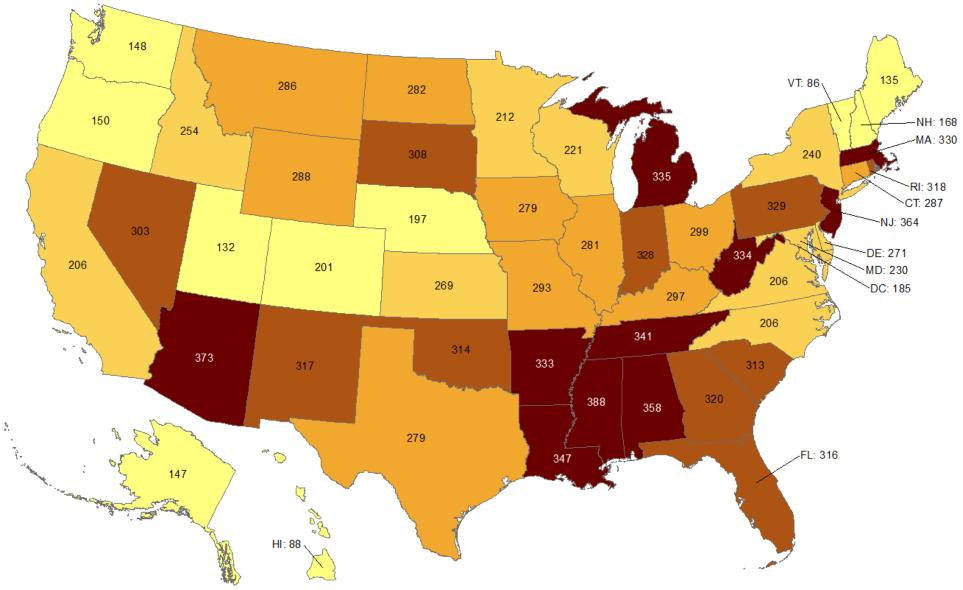
Oklahoma ranks **19** (out of all States and DC) in the cumulative incidence (per 100,000 persons) of reported COVID-19 cases in the US.



Data from CDC. Available at <u>https://www.cdc.gov/covid-data-tracker/index.html</u> Data as of February 14, 2022

# Cumulative death rate of reported COVID-19 cases

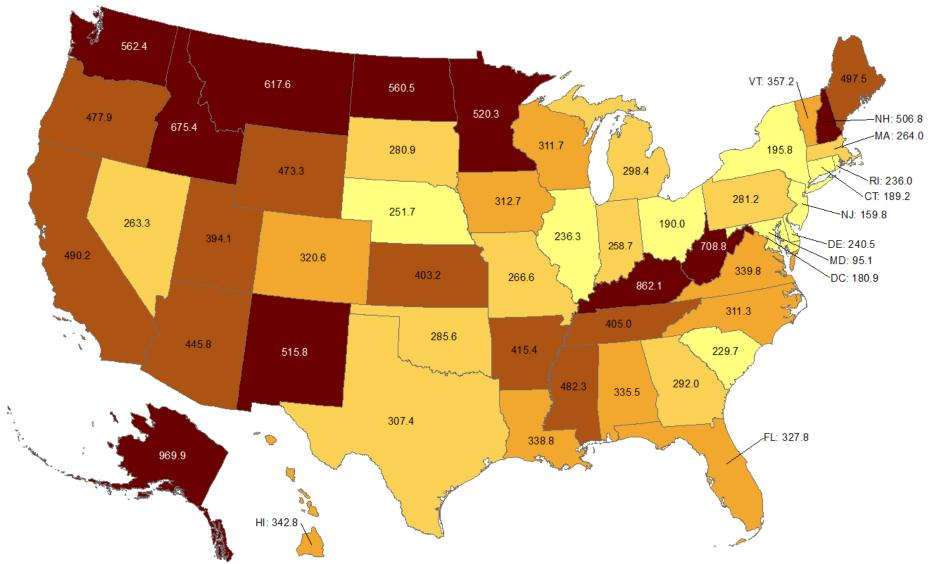
Oklahoma ranks **17** (out of all States and DC) in the cumulative death rate (per 100,000 persons) of reported COVID-19 cases in the US.



Data from CDC. Available at <u>https://www.cdc.gov/covid-data-tracker/index.html</u> Data as of February 14, 2022

# Cumulative incidence of reported COVID-19 cases in last 7 days

Oklahoma ranks **34** (out of all States and DC) in the cumulative incidence (per 100,000 persons) of reported COVID-19 cases in the last 7 days.

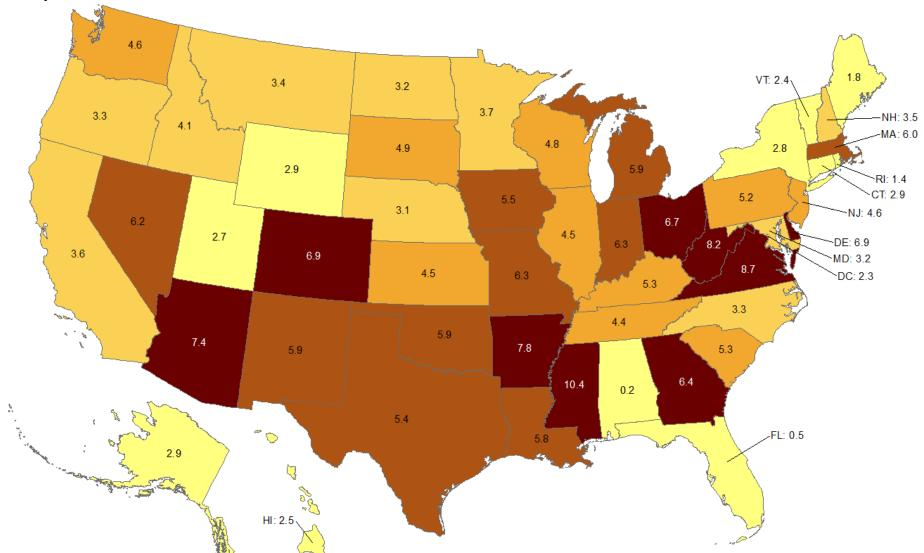


Data from CDC. Available at <u>https://www.cdc.gov/covid-data-tracker/index.html</u> Data as of February 14, 2022

NOTE: Totals per 100,000 people in the last 7 days are calculated as the 7-day moving average of new cases or deaths (February 14, 2022 + 6 preceding days divided by 7) per 100,000 people using the U.S. Census Bureau, 2019.

# Cumulative death rate of reported COVID-19 cases in last 7 days

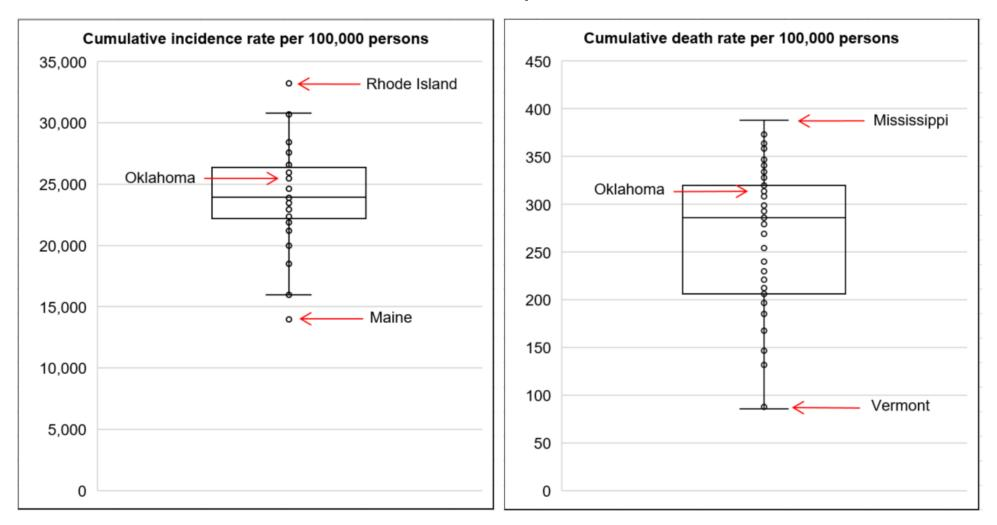
Oklahoma ranks **16** (out of all States and DC) in the cumulative death rate (per 100,000 persons) of reported COVID-19 cases in the last 7 days.



Data from CDC. Available at <u>https://www.cdc.gov/covid-data-tracker/index.html</u> Data as of February 14, 2022

NOTE: Totals per 100,000 people in the last 7 days are calculated as the 7-day moving average of new cases or deaths (February 14, 2022 + 6 preceding days divided by 7) per 100,000 people using the U.S. Census Bureau, 2019.

#### Cumulative incidence and cumulative death rate of reported COVID-19 cases



Interpretation: Oklahoma has cumulative incidence rate that is **below the 75<sup>th</sup> percentile** of the US and cumulative death rate that is **below the 75<sup>th</sup> percentile** for the US.

Data from CDC. Available at <u>https://www.cdc.gov/covid-data-tracker/index.html</u> Data as of February 14, 2022

# **OKLAHOMA EXCESS DEATH ANALYSIS**

- + indicates observed count above threshold
- Predicted number of deaths from all causes
- average expected number of deaths
- upper bound threshold for excess deaths

#### Weekly number of deaths (from all causes)

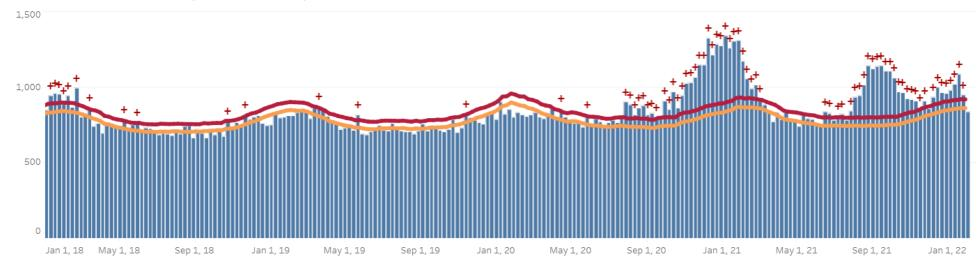


Figure notes: Contains data up to the week-ending date of January 29, 2022. Data in recent weeks are incomplete. Only 60% of the death records are submitted to NCHS within 10 days of the date of death, and completeness varies by jurisdiction.

Source: CDC, National Center for Health Statistics, https://www.cdc.gov/nchs/nvss/vsrr/covid19/excess\_deaths.htm#dashboard, February 15, 2022 10 AM

# COVID-19 LTC OR NURSING HOME ASSOCIATED CASES BY COUNTY

Status as of 7:00 AM February 15, 2022

Data are preliminary and are subject to change as cases are processed.

County of Residence	Cases	Recovered**	Deaths
Adair	68	57	8
Alfalfa	12	12	0
Atoka	107	100	6
Beaver	27	24	3
Beckham	197	175	18
Blaine	52	49	3
Bryan	317	284	29
Caddo	193	169	21
Canadian	379	330	24
Carter	280	219	35
Cherokee	195	160	27
Choctaw	145	130	12
Cleveland	919	775	128
Coal	76	68	8
Comanche	350	298	37
Cotton	66	57	9
Craig	77	68	4
Creek	356	317	32
Custer	299	241	48

County of Residence	Cases	Recovered**	Deaths
Delaware	361	291	47
Dewey	26	24	1
Ellis	17	16	0
Garfield	421	350	43
Garvin	119	110	7
Grady	260	222	36
Grant	16	14	2
Greer	78	63	8
Harmon	58	55	3
Harper	4	3	1
Haskell	83	75	5
Hughes	45	43	1
Jackson	146	122	20
Jefferson	32	27	3
Johnston	62	47	6
Кау	285	250	29
Kingfisher	165	144	15
Kiowa	75	56	9
Latimer	62	49	6
Le Flore	340	307	18
Lincoln	163	132	25
Logan	203	168	26
Love	41	33	4

County of Residence	Cases	Recovered**	Deaths
Major	102	89	12
Marshall	52	44	1
Mayes	192	177	9
McClain	193	175	15
McCurtain	122	100	21
McIntosh	167	145	14
Murray	120	102	8
Muskogee	513	458	49
Noble	184	163	3
Nowata	103	100	2
Okfuskee	60	52	1
Oklahoma	2,600	2,263	276
Okmulgee	156	147	4
Osage	152	129	14
Ottawa	286	260	23
Pawnee	136	115	20
Payne	233	206	9
Pittsburg	387	338	37
Pontotoc	109	98	9
Pottawatomie	282	239	27
Pushmataha	84	76	5
Roger Mills	4	3	1
Rogers	646	534	90

County of Residence	Cases	Recovered**	Deaths
Seminole	225	214	9
Sequoyah	128	114	14
Stephens	428	389	23
Texas	72	62	10
Tillman	34	32	2
Tulsa	1,882	1,528	308
Wagoner	214	191	20
Washington	405	350	50
Washita	77	74	2
Woods	73	56	6
Woodward	76	69	7
Total	17,674	15,226	1,868

\*\* Recovered case: is not deceased and 14 days after symptom onset/specimen collection. Please note that the definition for recovered was changed starting May 4, 2021 due to incomplete data on hospitalizations which may result in an inaccurate estimation of the active cases.

# COVID-19 LTC OR NURSING HOME ASSOCIATED CASES BY FACILITY

#### Status as of 7:00 AM February 15, 2022

Data are preliminary and are subject to change as cases are processed.

Facility	Cases	Recovered**	Deaths
Aberdeen Heights Assisted Living Community	16	13	3
Aberdeen Memory Care of Tulsa	9	5	4
Accel at Crystal Park	75	61	11
Ada Care Center	16	16	0
Adams PARC Post Acute Recovery Center	112	92	20
Albert Hall	21	7	0
Alcis Place	1	1	0
Ambassador Manor Nursing Center	47	33	11
Anadarko Nursing & Rehab	49	47	2
Angelwood Assisted Living and Memory Care	1	1	0
Antlers Manor	31	31	0
Arbor House Assisted Living Center - Norman	24	16	8
Arbor House Assisted Living Center of Mustang	37	30	7
Arbor House Assisted Living of Midwest City	4	3	1
Arbor House Reminisce	36	28	8
Arbor Village	56	50	2
Artesian Home	35	31	4
Ash Street Place	7	7	0
Ashbrook Village	6	6	0
Aspen Health and Rehab	15	15	0

Facility	Cases	Recovered**	Deaths
Atoka Manor	98	92	6
Autumn Leaves of Edmond	34	30	4
Autumn Leaves of Southwest Oklahoma City	3	2	1
Autumn Leaves of Tulsa	6	5	1
Avondale Cottage of Pryor	1	1	0
Avonlea Cottage of Seminole	28	25	2
Avonlea Cottage of Shawnee, LLC	11	11	0
Ayers Nursing Home	27	16	7
Ballard Nursing Center	31	26	5
Baptist Village of Hugo	86	79	6
Baptist Village of Oklahoma City	130	117	6
Baptist Village of Owasso	59	47	12
Baptist Village of Owasso AL	30	28	1
Barnsdall Nursing Home	31	19	1
Bartlesville Assisted Living	41	41	0
Bartlesville Health and Rehabilitation Community	117	94	22
Beacon Ridge	28	28	0
Beadles Nursing Home	53	37	5
Beare Manor	33	24	9
Beaver County Nursing Home	26	23	3
Beehive Homes of Broken Arrow	1	1	0
Beehive Homes of Glenpool	4	4	0
Belfair of McAlester	14	12	2

Facility	Cases	Recovered**	Deaths
Belfair of Shawnee	7	7	0
Bell Avenue Nursing Center	47	42	5
Bellarose Senior Living	8	5	3
Bellevue Health and Rehabilitation	127	106	21
Betty Ann Nursing Center	47	42	2
Beverly Place	1	1	0
Billings Fairchild Center, Inc	133	129	1
Binger Nursing and Rehabilitation	63	51	12
Blue Ridge Place	3	3	0
Blue River Healthcare, Inc	43	28	5
Boyce Manor Nursing Home	15	14	1
Bradford Village Healthcare Center: Nursing Home	24	20	4
Brentwood Extended Care & Rehab	35	32	3
Britni's Bungalow	4	0	0
Broadway Living Center	9	8	1
Broadway Manor Nursing Home	53	44	8
Broken Arrow Assisted Living	7	5	2
Broken Arrow Nursing Home, Inc.	40	32	6
Broken Bow Nursing Home	59	47	12
Brookdale Ada	5	5	0
Brookdale Bartlesville North	24	20	4
Brookdale Bartlesville South	16	14	2
Brookdale Broken Arrow	14	12	2

Facility	Cases	Recovered**	Deaths
Brookdale Cedar Ridge	18	16	2
Brookdale Chickasha	23	17	6
Brookdale Claremore	8	6	1
Brookdale Durant	28	26	2
Brookdale Edmond Danforth	20	16	4
Brookdale Edmond Santa Fe	6	6	0
Brookdale Enid	4	4	0
Brookdale Muskogee	22	16	6
Brookdale Norman	2	2	0
Brookdale Owasso	3	3	0
Brookdale Shawnee	8	1	1
Brookdale Stillwater	5	4	1
Brookdale Tulsa 71st and Sheridan	72	58	14
Brookdale Tulsa Midtown	12	9	3
Brookdale Tulsa South	8	7	1
Brookdale Village	3	2	1
Brookdale Weatherford	14	12	2
Brookridge Retirement Community	9	8	0
Brookside Nursing Center	23	16	0
Brookwood Skilled Nursing and Therapy	36	28	3
Burford Manor	25	23	2
Calera Manor, LLC	49	45	4
Callaway Nursing Home	17	15	0

Facility	Cases	Recovered**	Deaths
Canoe Brook Ardmore	7	7	0
Capitol Hill Skilled Nursing and Therapy	56	46	9
Carnegie Nursing Home, Inc.	44	36	6
Cearu Medical Resort	5	3	0
Cedar Creek Nursing Center	84	77	6
Cedar Crest Manor	48	46	0
Cedarcrest Care Center	56	46	9
Center of Family Love	20	19	0
Chandler Therapy & Living Center, LLC	62	52	9
Checotah Nursing Center	8	6	2
Cherokee County Nursing Center	76	66	10
Chickasha Nursing Center, Inc	13	9	4
Chisholm Trail Assisted Living	27	24	1
Choctaw Nation Nursing Home	43	36	5
Cimarron Nursing Center	27	23	4
Cimarron Pointe Care Center	31	28	3
Claremore Skilled Nursing and Therapy	55	39	5
Cleveland Manor Nursing & Rehab	81	70	10
Clinton Therapy & Living Center	16	16	0
Colonial Manor II	60	57	3
Colonial Manor Nursing Home	31	26	4
Colonial Park Manor, LLC	6	6	0
Colonial Terrace Care Center	33	33	0

Facility	Cases	Recovered**	Deaths
Community Health Care of Gore	22	20	0
Community Health Center	11	9	2
Copp's Residential Care, Inc	4	4	0
Cordell Christian	27	26	0
Corn Heritage Village and Rehab	33	31	1
Corn Heritage Village and Rehab of Weatherford	68	57	11
Cottonwood Creek Skilled Nursing & Therapy	43	35	6
Country Club Care	98	91	7
Country Club at Woodland Hills	11	11	0
Country Gardens Assisted Living Community	2	2	0
Country Lane	4	4	0
Country Place	1	1	0
Countryside Estates	27	24	2
Countrywood Assisted Living and Memory Care	12	8	4
Covenant Living at Inverness	33	30	3
Covenant Living of Bixby	6	6	0
Coweta Manor Nursing Home	78	66	12
Creek Place	3	3	0
Creekside Village	14	13	1
Cross Place	1	1	0
Cross Timbers Nursing and Rehabilitation	63	60	3
Crossroads Residential Care	17	14	2
Crystal Place, LLC	1	1	0

Facility	Cases	Recovered**	Deaths
Dogwood Creek Retirement Center	12	12	0
Dorset Place - Assisted Living	5	4	0
Dr W F & Mada Dunaway Manor	42	37	5
Drumright Nursing Home	70	66	2
Duncan Assisted Living	22	20	1
Duncan Community Residence	1	1	0
EastOK Cottage 1	4	4	0
Eastgate Village Retirement Center	107	98	9
Eastwood Manor	97	92	5
Eden Care - The Greens	1	1	0
Edith Kassanavoid Gordon Assisted Living Center	6	6	0
Edmond Healthcare Center	54	43	11
Edna Lee's Residential Care	5	4	0
El Reno Post-Acute Rehabilitation Center	13	11	2
Elk City Nursing Center	74	62	9
Elk Crossing	68	56	8
Elkwood Assisted Living and Memory Care	26	23	3
Elmbrook Home	51	34	2
Elmwood Manor Nursing Home	28	28	0
Emerald Care Center Claremore	148	131	17
Emerald Care Center Midwest	74	67	7
Emerald Care Center Southwest LLC	61	59	2
Emerald Care Center Tulsa	42	35	7

Facility	Cases	Recovered**	Deaths
Emerald Square Assisted Living Community	4	4	0
English Village Manor	56	43	11
Enid Senior Care	19	16	3
Epworth Villa Health Services	86	83	2
Eufaula Manor Nursing and Rehabilitation Center	103	88	8
Fairfax Manor	39	34	5
Fairmont Skilled Nursing and Therapy	101	93	7
Fairview Fellowship Home for Senior Citizens, Inc	111	100	10
Family Care Center of Fairland	3	3	0
Family Care Center of Kingston	23	21	1
Faye's Place	7	7	0
Featherstone Assisted Living Community of Ada	9	7	0
Featherstone Assisted Living Community of Durant	6	6	0
Featherstone Assisted Living Community of Moore	40	35	5
Featherstone of Miami	12	12	0
First Shamrock Care Center	36	33	0
Forest Hills Care and Rehabilitation Center	38	30	6
Forrest Manor Nursing Center	54	50	4
Fort Gibson Nursing Home	24	20	4
Fountain View Manor, Inc	13	12	1
FountainBrook Assisted Living and Memory Support	13	13	0
Four Seasons Rehabilitation & Care	56	52	2
Franciscan Villa	147	119	23

Facility	Cases	Recovered**	Deaths
Garland Road Nursing and Rehab Center	30	19	3
Gatesway Foundation, Inc	9	9	0
Glade Avenue Assisted Living	9	9	0
Glade Avenue South	6	3	3
Glenhaven Retirement Village	78	70	8
Glenwood Healthcare	29	20	9
Go Ye Village Continuum of Care Retirement Community	10	5	5
Golden Age Nursing Home of Guthrie, LLC	94	74	19
Golden Life Residential	1	1	0
Golden Oaks Assisted Living	3	1	0
Golden Oaks Village	59	46	11
Grace Living Center - Buffalo	2	1	1
Grace Living Center - Clinton	24	20	3
Grace Living Center - Jenks	47	37	9
Grace Living Center - Norman	106	81	17
Grace Living Center - Stillwater	52	44	1
Grace Living Center - Tahlequah East Shawnee	18	8	2
Gracewood Health and Rehab	45	37	8
Gran Grans Place	19	15	0
Grand Lake Villa	51	40	9
Grandwood Assisted Living, LC	49	43	6
Green Country Care Center	117	100	12
Green Country Village Assisted Living Center	8	8	0

Facility	Cases	Recovered**	Deaths
Green Tree at Sand Springs	30	24	6
Greenbrier Nursing Home	58	55	3
Greenbrier Village Residential Living, LLC	18	15	0
Gregston Nursing Home, Inc.	34	26	1
Grove Nursing Center	130	97	19
Harborchase of Oklahoma City	3	3	0
Harrah Nursing Center	60	53	6
Haskell Care Center	31	31	0
Haskell County Nursing Center, Inc	72	65	5
Hays House	38	38	0
Heartsworth Center for Nursing and Rehabilitation	64	57	3
Heartsworth House Assisted Living	3	3	0
Heatheridge Residential Care Center	22	16	6
Heavener Nursing & Rehab	56	48	8
Hennessey Nursing & Rehab	85	77	7
Henryetta Community Skilled Healthcare & Rehab	10	9	1
Hensley Nursing & Rehab	47	42	5
Heritage Assisted Living	12	12	0
Heritage Community	32	27	5
Heritage Grove at Tahlequah	5	5	0
Heritage Hills Living & Rehabilitation Center	82	71	3
Heritage Manor	30	29	1
Heritage Park	7	4	3

Facility	Cases	Recovered**	Deaths
Heritage Point of Oklahoma City	2	2	0
Heritage Point of Tulsa	16	15	1
Heritage Skilled Nursing & Therapy	17	10	1
Heritage Villa Nursing Center	23	19	4
Heritage Village Nursing Home	15	15	0
Heritage at Brandon Place Health and Rehabilitation	66	60	6
High Cedar Residential Care	1	1	0
Higher Call Nursing Center	45	37	7
Highland Park Health Care	17	11	1
Hill Nursing Home, Inc	18	17	1
Hillcrest Manor Nursing Center	9	4	5
Hillcrest Nursing Center	31	29	2
Hobart Nursing & Rehab	42	33	3
Holiday Heights Nursing Home	24	21	2
Home of Hope Elmwood House	1	1	0
Home of Hope Scraper House	1	1	0
Homestead Residential Care	2	2	0
Homestead of Bethany, LLC	9	8	1
Homestead of Hugo	59	51	6
Homestead of Owasso	16	16	0
Ignite Medical Resort Norman, LLC	56	47	9
Ignite Medical Resort OKC	128	113	15
Iris Memory Care of Edmond	10	7	3

Facility	Cases	Recovered**	Deaths
Jacquelyn House	2	2	0
Jan Frances Care Center	26	24	2
John H. Johnson Care Suites	11	11	0
Kenwood Manor	22	21	1
Kingwood Skilled Nursing and Therapy	51	44	3
Lake Country Nursing Center	41	33	4
Lake Drive Care and Rehabilitation Center	59	59	0
Lakeland Manor, Inc	15	12	3
Lakeview Nursing & Rehab	34	32	2
Landmark of Midwest City Rehabilitation and Nursing	44	38	6
Lane Nursing & Ventilator Care	6	6	0
Latimer Nursing Home	27	23	4
Legacy Village of Stillwater	18	18	0
Legend at 71st St	16	13	3
Legend at Council Road	8	7	0
Legend at Mingo Road	4	4	0
Legend at Rivendell	70	57	13
Leisure Village Health Care Center	57	41	12
Lexington Nursing Home	34	31	2
Lexington Place	1	1	0
Liberty Place	2	2	0
Lindsay Nursing & Rehab	46	42	3
Linwood Village Nursing & Retirement Apts	31	23	0

Facility	Cases	Recovered**	Deaths
Lyndale at Edmond	2	2	0
Magnolia Creek Skilled Nursing and Therapy	53	42	9
Mangum Skilled Nursing and Therapy	85	71	7
Maple Lawn Nursing and Rehabilitation	29	25	4
Maplewood Care Center	40	35	5
Marlow Nursing & Rehab	32	30	2
Mattox Hall	1	1	0
McAlester Nursing & Rehab	57	51	4
McCall's Chapel School, Inc #11	2	2	0
McCall's Chapel School, Inc #13	1	1	0
McCall's Chapel School, Inc #4	1	1	0
McCall's Chapel School, Inc #7	1	1	0
McCall's Chapel School, Inc #8	1	1	0
McCall's Chapel School, Inc #9	1	1	0
McLoud Nursing Center	8	8	0
McMahon-Tomlinson Nursing Center	59	54	4
Meadow Brook Residential Care	43	43	0
Meadowbrook Nursing Center	48	45	3
Meadowlake Estates	85	68	17
Meadowlakes Retirement Village	4	3	1
Medical Park West Rehabilitation	10	8	2
Medicallodges Dewey	18	18	0
Meeker Nursing Center	51	36	15

Facility	Cases	Recovered**	Deaths
Memorial Heights Nursing Center	39	31	8
Memorial Nursing Center	27	26	1
Memory Care Center at Emerald	15	14	1
Meridian Nursing Home	31	29	1
Miami Nursing Center, LLC	94	84	7
Mid-Del Skilled Nursing and Therapy	29	27	2
Miller's Residential Care, LLC	2	2	0
Mitchell Manor	92	84	5
Monroe Manor	18	11	6
Montereau, Inc Assisted Living	30	23	5
Montereau, Inc LTC/SNF	33	31	1
Montevista Rehabilitation and Skilled Care	24	20	4
Mooreland Heritage Manor	27	25	2
Muscogee (Creek) Nation Skilled Nursing Facility	1	1	0
Muskogee Nursing Center	27	24	1
New Hope Retirement & Care Center	20	18	1
Noble Health Care Center	81	76	5
North County Assisted Living	18	13	1
North County Center for Nursing and Rehabilitation	41	37	4
North Winds Living Center	12	10	0
Northhaven Place	10	9	1
Northwest Nursing Center	3	3	0
Nowata Nursing Center	11	9	1

Facility	Cases	Recovered**	Deaths
Oak Hills Living Center	26	23	1
Oakridge Home	14	12	2
Oakridge Nursing Center	78	69	8
Okemah Care Center	40	31	2
Oklahoma Methodist Manor AL	14	12	1
Oklahoma Methodist Manor NH	41	34	3
Oklahoma Veterans Center, Ardmore Division	60	42	13
Oklahoma Veterans Center, Claremore Division	358	297	54
Oklahoma Veterans Center, Clinton Division	195	155	33
Oklahoma Veterans Center, Lawton-Ft. Sill Division	84	63	11
Oklahoma Veterans Center, Norman Division	119	89	27
Oklahoma Veterans Center, Sulfur Division	80	70	2
Oklahoma Veterans Center, Talihina Division	47	34	4
Okmulgee Terrace	5	5	0
Osage Nursing Home, LLC	45	43	2
Oxford Glen at Owasso	26	20	5
Parkhill North Nursing Home	38	30	2
Parkland Manor	7	6	0
Parkview Pointe Senior Living	1	1	0
Pauls Valley Care Center	4	4	0
Perry Green Valley Nursing Center, LLC	43	40	2
Pleasant Valley Health Care Center	95	90	4
Pocola Health & Rehab	71	64	4

Facility	Cases	Recovered**	Deaths
Ponca City Nursing and Rehabilitation	76	67	8
Prairie House Assisted Living & Memory Care	11	7	3
Prairie Pointe at Stroud	11	11	0
Primrose Retirement Community of Shawnee	15	15	0
Primrose Retirement Community of Stillwater	3	3	0
Providence House	9	9	0
Providence Place	4	4	0
Purcell Care Center, LLC	43	36	7
Quail Creek Senior Living	23	19	4
Quail Ridge Living Center, Inc (Colcord, OK)	77	73	2
Quail Ridge Senior Living	61	52	6
Quinton Manor Nursing Home	19	19	0
RT 66 Residential Care Home, LLC	7	7	0
Rainbow Health Care Community: Nursing Home	84	75	9
Rainbow Terrace Care Center	1	1	0
Rambling Oaks (Norman)	29	26	3
Rambling Oaks Courtyard Assisted Living & Memory Care	12	12	0
Ranch Terrace Nursing Home	25	21	4
Ranchwood Nursing Center	65	60	5
Reliant Living Center	22	21	1
Reliant Living Center of Del City	3	3	0
River Oaks Skilled Nursing	78	54	9
Riverside Health Services LLC	18	18	0

Facility	Cases	Recovered**	Deaths
Robert M Greer Center	1	1	0
Rolling Hills Care Center	37	26	11
Ruth Wilson Hurley Manor	77	69	8
Saint Simeons Episcopal Home	48	44	3
Sand Plum Assisted Living Community	14	13	1
Sand Springs Nursing and Rehabilitation	22	19	3
Seiling Nursing Center	7	5	2
Seminole Care and Rehabilitation Center	124	117	6
Seminole Pioneer Nursing Home	26	26	0
Seminole Place	2	2	0
Senior Star The Brook	3	3	0
Senior Suites Healthcare	24	20	4
Senior Village	20	18	2
Sequoyah East Nursing Center, LLC	17	16	1
Sequoyah Manor	56	45	11
Sequoyah Pointe Living Center	33	28	4
Shady Rest Care Center	42	39	3
Shanoan Springs Nursing and Rehabilitation	63	56	7
Share Medical Center	19	18	1
Shattuck Nursing Center	15	14	0
Shawn Manor Nursing Home	24	24	0
Shawnee Care Center	39	30	9
Shawnee Colonial Estates Nursing Home	76	65	10

Facility	Cases	Recovered**	Deaths
Sherwood Manor Nursing Home	39	32	6
Shiloh Manor	14	14	0
Sienna Extended Care & Rehab	42	39	3
Skiatook Nursing Home	49	42	6
Skyview Nursing Center	12	11	1
Sommerset Neighborhood	23	22	1
South Park East	47	43	4
South Pointe Rehabilitation and Care Center	242	203	28
Southbrook Healthcare, Inc.	46	40	6
Southern Hills Rehabilitation Center	107	86	13
Southern Oaks Care Center	58	47	11
Southern Plaza Assisted Living and Memory Care	30	28	2
Southern Pointe Living Center	49	41	8
Southridge Place	2	1	0
Spanish Cove Housing Authority	44	40	0
Spiro Nursing Home, Inc.	63	60	1
St. Ann's Skilled Nursing and Therapy	128	97	28
St. Katharine Drexel Retirement Center	10	10	0
Stilwell Nursing Home, LLC	56	46	8
Stonecreek Assisted Living and Memory Care	6	4	2
Storey Oaks	48	43	5
Stroud Health Care Center South	15	10	0
Summers Healthcare, LLC	31	30	1

Facility	Cases	Recovered**	Deaths
Sunset Estates of Purcell	96	89	6
Talihina Manor	24	21	1
Tamarack Retirement Center	19	17	2
Teal Creek Assisted Living & Memory Care	13	13	0
Tealridge Assisted Living	14	13	1
Temple Manor Nursing Home	59	52	7
Ten Oaks Place	13	9	4
The Arbors Assisted Living Center	11	10	1
The Brentwood Senior Living	22	20	2
The Chateau	12	10	2
The Commons	146	131	14
The Commons - AL	20	8	1
The Cottage Extended Care	33	23	10
The Courtyards at Claremore Assisted Living	9	7	2
The Courtyards at Magnolia Creek	11	11	0
The Fountains at Canterbury Health Center	37	31	6
The Gardens	25	21	4
The Gardens at Rivermont	5	5	0
The Golden Rule Home	58	55	3
The Grand at Bethany Skilled Nursing and Therapy	30	23	2
The Health Center at Concordia	41	38	3
The Health Center at Concordia ALC	10	10	0
The Heaven House Elmwood	1	1	0

Facility	Cases	Recovered**	Deaths
The Highlands at Owasso	39	29	10
The King's Daughters & Sons Nursing Home	72	66	5
The Lakes	22	15	1
The Legend at Jefferson's Garden	2	2	0
The Linden at Stonehaven Square	30	21	9
The Living Centre	37	30	7
The Lodge at Brookline	20	18	2
The Mansion at Waterford	24	20	4
The Neighborhoods at Baptist Village of Ada	9	9	0
The Neighborhoods at Baptist Village of Elk City	16	16	0
The Neighborhoods at Baptist Village of Okmulgee	1	1	0
The Nova Center	1	1	0
The Oaks Healthcare Center	43	41	2
The Parke Assisted Living	18	15	2
The Regency Skilled Nursing and Therapy	35	30	3
The Renaissance of Ponca City	2	2	0
The Renaissance of Stillwater - Assisted Living	5	5	0
The Springs Skilled Nursing and Therapy	58	48	9
The Timbers Skilled Nursing and Therapy	74	62	12
The Veraden	12	12	0
The Villages at Southern Hills	106	84	21
The Willows	1	1	0
The Wilshire Skilled Nursing and Therapy	9	9	0

Facility	Cases	Recovered**	Deaths
The Wolfe Living Center at Summit Ridge	38	36	1
Tidwell Living Center	12	7	0
Timberwood Assisted Living & Memory Care	1	1	0
Touchmark at Coffee Creek	26	25	1
Town Village Assisted Living	2	2	0
Town of Vici Nursing Home	25	23	1
Tulsa Assisted Living and Memory Care	5	4	1
Tulsa Nursing Center	40	36	4
Tuscany Village Nursing Center	30	27	2
Tuttle Care Center	45	41	3
University Park Skilled Nursing & Therapy	67	61	6
University Village	89	73	16
Van Buren House Assisted Living	4	4	0
Via Christi Village Ponca City	116	104	8
Vian Nursing & Rehab, LLC	29	27	2
Victorian Estates	10	7	1
Village Health Care Center	24	22	2
Village Lodge of Ardmore Village	18	11	1
Village at Oakwood	8	7	1
Village on the Park	48	40	8
Villagio of Oklahoma City	5	4	1
Wagoner Health & Rehab	47	43	4
Wagoner Health & Rehab Res Care	12	12	0

Facility	Cases	Recovered**	Deaths
Walnut Grove Living Center	71	58	13
Warr Acres Nursing Center	58	53	1
Washita Valley Living Center	39	35	3
Weatherwood Assisted Living and Memory Care	12	12	0
Wellington Parke, LLC	5	5	0
West Wind Assisted Living	26	24	2
Westbrook Gardens	6	5	1
Westbrook Healthcare, Inc	23	19	2
Westhaven Nursing Home	92	87	4
Westview Cottages	45	39	0
Wewoka Healthcare Center	18	17	0
Whispering Oaks	3	3	0
Wildewood Skilled Nursing and Therapy	33	32	1
Wildwood Care Center, Inc	37	34	3
Wilkins Health and Rehabilitation Community	89	88	0
Willow Creek Health Care	24	16	6
Willow Haven Nursing Home	37	30	6
Willow Park Health Care Center	80	69	11
Willow Place	5	5	0
Willowood at Mustang Assisted Living and Memory Care	7	7	0
Wilson Nursing Center	49	41	8
Windridge Nursing and Rehabilitation Center	32	28	4
Windsor Hills Nursing Center	29	25	1

Facility	Cases	Recovered**	Deaths
Woodland Park Home, Inc	6	5	1
Woodlands Skilled Nursing & Therapy	11	11	0
Woodview Home, Inc.	24	24	0
Woodward Skilled Nursing and Therapy	40	36	4
York Manor Nursing Home	53	50	2
Zarrow Pointe	24	21	3
Total	17,674	15,226	1,868

\*\* Recovered case: is not deceased and 14 days after symptom onset/specimen collection. Please note that the definition for recovered was changed starting May 4, 2021 due to incomplete data on hospitalizations which may result in an inaccurate estimation of the active cases.

# ACKNOWLEDGEMENT

The weekly report is made by possible through the efforts of county and city public health and healthcare professionals.

#### .....

# NOTES

Every effort is made to ensure accuracy and the data is up-to-date for the time period reported.

# DISCLAIMER

The purpose of publishing aggregated statistical COVID-19 data through the OSDH Dashboard, the Executive Order Report, and the Weekly Epidemiology and Surveillance Report is to support the needs of the general public in receiving important and necessary information regarding the state of the health and safety of the citizens of Oklahoma. These resources may be used only for statistical purposes and may not be used in any way that would determine the identity of any reported cases.