OKLAHOMA COVID-19 WEEKLY REPORT

Weekly Epidemiology and Surveillance Report February 13 – 19, 2022



PURPOSE To provide up-to-date weekly epidemiological data on COVID-19 in Oklahoma.

SNAPSHOT

	Feb 13-19	Change ¹	Total
Cases	6,397	-43.6%	1,015,526
Recovered cases ²	16,467	-60.0%	992,620
Deaths	223	n/a	12,990

1. Change from the week of February 6-12, 2022.

2. Not deceased and 14 days after symptom onset/specimen collection. Please note that the definition for recovered was changed starting May 4, 2021 due to incomplete data on hospitalization which may result in an inaccurate estimation of the active cases.

KEY POINTS

- **6,397** cases were reported in the last week, 43.6% decrease from the week before (Feb 6-12).
- 223 deaths were reported in the past week.
- The cumulative crude case-fatality risk is 1.3%

- 41,855 (4.1%) cases have been hospitalized. The cumulative hospitalization rate is 1,057.8 per 100,000 persons.
- ***27,400** specimens have been reported over the last 7 days according to the CDC COVID data tracker. * Counts reflect the tests reported since Feb 16.
- 4,640,352 vaccine doses have been administered in total

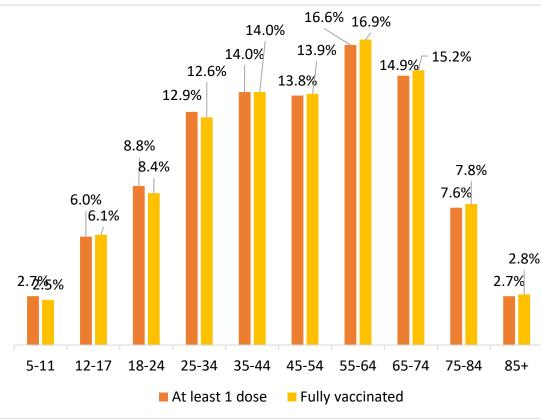
COVID- 19 VACCINE DATA BY TOTAL AND KEY METRICS¹

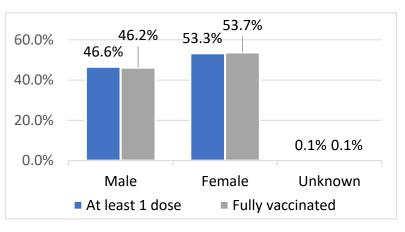
	Feb 15 – Feb 22	Total Number
Doses Administered	19,828	4,640,352
At least 1 dose ²	5,522	2,188,389
Fully vaccinated ³	6,613	1,845,360

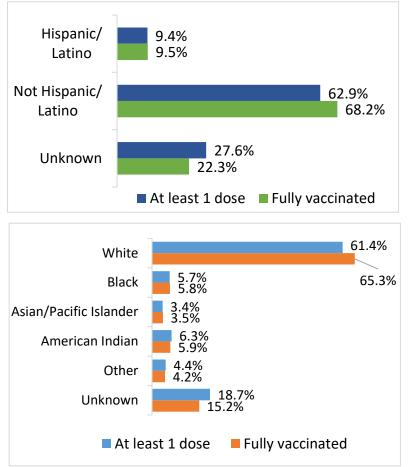
1. Doses administered amount does not include doses administered by federal entities in Oklahoma.

2. At least one does refers to individuals (ages 5 years+) receiving Pfizer and Moderna COVID-19 vaccines and/or receiving single shot of J&J/Janssen Vaccine.

3. Fully vaccinated refers to individuals (ages 5 years+) fully vaccinated after receiving either Pfizer and/or Moderna COVID-19 vaccines (both doses) and/or receiving single shot of J&J/Janssen Vaccine.







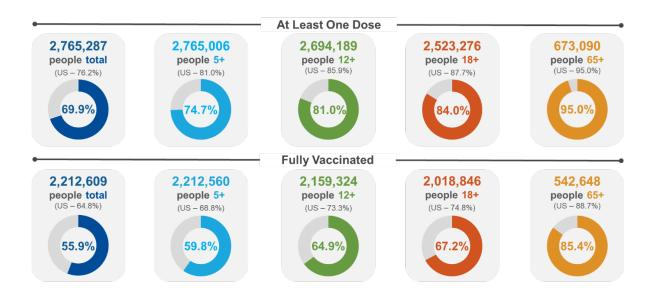
Source: COVID-19 Vaccination Reporting Specification Dataset Oklahoma State Immunization

Information System (OSIIS). Data reflect information entered as of 11:59PM 2/21/2022. Data does not include doses administered by federal entities in Oklahoma

COVID-19 VACCINATIONS IN OKLAHOMA - FEDERAL AND STATE, AS OF FEBRUARY 22, 2022

	Count*	Adult Rate per 100K
Total Doses Administered	5,707,196	174,850
Additional doses (booster/3rd) Administered	797,767	na

*Includes state and federal administered doses.



Percent of 5+ Population with At Least 1 Dose- Oklahoma Counties

County	At Least 1 Dose (%)	County	At Least 1 Dose (%)	County	At Least 1 Dose (%)	County	At Least 1 Dose (%)	County	At Least 1 Dose (%)
Adair	57.2%	Cotton	62.3%	Jackson	66.7%	McIntosh	64.8%	Roger Mills	43.4%
Alfalfa	52.8%	Craig	70.0%	Jefferson	52.4%	Murray	54.7%	Rogers	58.0%
Atoka	43.0%	Creek	53.9%	Johnston	53.3%	Muskogee	69.8%	Seminole	65.6%
Beaver	39.6%	Custer	60.6%	Kay	53.3%	Noble	77.1%	Sequoyah	55.8%
Beckham	50.1%	Delaware	56.5%	Kingfisher	57.9%	Nowata	60.8%	Stephens	59.9%
Blaine	56.9%	Dewey	30.0%	Kiowa	63.1%	Okfuskee	55.4%	Texas	58.3%
Bryan	54.2%	Ellis	42.0%	Latimer	41.0%	Oklahoma	87.5%	Tillman	62.1%
Caddo	80.5%	Garfield	62.8%	LeFlore	48.3%	Okmulgee	51.6%	Tulsa	81.0%
Canadian	76.6%	Garvin	57.6%	Lincoln	50.6%	Osage	43.9%	Wagoner	59.7%
Carter	57.5%	Grady	48.8%	Logan	44.1%	Ottawa	50.3%	Washington	59.3%
Cherokee	69.3%	Grant	52.2%	Love	54.5%	Pawnee	61.3%	Washita	48.6%
Choctaw	44.3%	Greer	44.0%	Major	59.0%	Payne	62.1%	Woods	50.8%
Cimarron	41.9%	Harmon	60.7%	Marshall	58.3%	Pittsburg	56.7%	Woodward	46.1%
Cleveland	73.5%	Harper	53.5%	Mayes	56.6%	Pontotoc	65.1%		
Coal	49.4%	Haskell	50.5%	McClain	60.6%	Pottawatomie	63.7%		
Comanche	78.6%	Hughes	56.3%	McCurtain	45.6%	Pushmataha	42.9%		

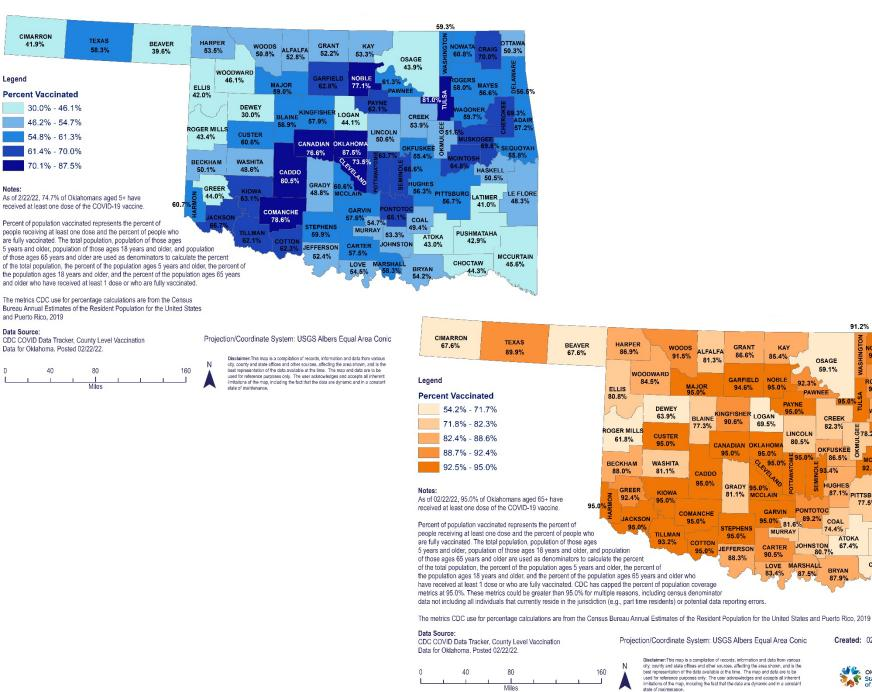
Source: CDC COVID Data Tracker - COVID-19 Vaccinations in the United States and COVID-19 Integrated County View. Posted: 2/22/2022

		Total Population ≥5 years of age	People who received at least 1 dose	People who are fully vaccinated
Oklahoma		3,701,438	2,188,389 (59.1%)	1,845,360 (49.9%)
Gender				
	Male	1,829,499 (49.4%)	1,018,898 (55.7%)	851,991 (45.5%)
	Female	1,871,939 (50.6%)	1,166,459 (62.3%)	991,449 (54.2%)
	Unknown		3,032	1,920
Age group				
	5-11	376,225 (10.2%)	59,966 (15.9%)	45,554 (12.1%)
	12-17	320,490 (8.7%)	132,063 (41.2%)	111,904 (34.9%)
	18-24	380,905 (10.3%)	191,718 (50.3%)	155,223 (40.8%)
	25-34	543,593 (14.7%)	282,467 (52.0%)	231,938 (42.7%)
	35-44	497,873 (13.5%)	306,111 (61.5%)	257,582 (51.7%)
	45-54	453,536 (12.3%)	301,436 (66.5%)	256,061 (56.5%)
	55-64	493,694 (13.3%)	364,090 (73.7%)	311,485 (63.1%)
	65-74	368,050 (9.9%)	325,045 (88.3%)	280,932 (76.3%)
	75-84	192,919 (5.2%)	165,788 (85.9%)	143,635 (74.5%)
	85+	74,163 (2.0%)	59,553 (80.3%)	51,024 (68.8%)
Race				
	White	2,879,648 (77.8%)	1,344,497 (46.7%)	1,205,371 (41.9%)
	Black	325,307 (8.8%)	124,555 (38.3%)	107,801 (33.1%)
	Asian/PI	105,549 (2.9%)	75,141 (71.2%)	65,281 (61.8%)
	American Indian	390,934 (10.6%)	136,980 (35.0%)	109,374 (28.0%)
	Other	-	97,144	77,903
	Unknown	-	410,072	279,630
Ethnicity				
	Hispanic or Latino	391,293 (10.6%)	206,908 (52.9%)	175,889 (45.0%)
	Not Hispanic or Latino	3,310,145 (89.4%)	1,377,055 (41.6%)	1,257,466 (38.0%)
	Unknown	-	604,426	412,005

STATE ADMINISTERED COVID- 19 VACCINATION DEMOGRAPHICS*

Note: Fully vaccinated refers to individuals (ages 5 years+) completing series after receiving either Pfizer and/or Moderna COVID-19 vaccines (both doses) and/or receiving single shot of J&J/Janssen Vaccine. Data Source: 1.Single-race Population Estimates, United States, 2010-2019. July 1st resident population by state, age, sex, single-race, and Hispanic origin, on CDC WONDER Online Database. Vintage 2019 estimates released by U.S. Census Bureau on June 25, 2020 COVID-19. 2. Vaccination Reporting Specification (CVRS) Dataset - Oklahoma State Immunization Information System (OSIIS); Data reflect information entered as of 11:59PM 02/21/2022. *Data does not include doses administered by federal entities in Oklahoma.

OKLAHOMA COVID-19 AT LEAST 1 DOSE COUNTY LEVEL VACCINE ADMINISTRATION FOR AGES 5+ AND 65+



91.2%

OSAGE

59.1%

95.0

CREEK

82.3%

OKFUSKEE

93.4%

86.5%

HUGHES

COAL

74.4%

BRYAN

87.9%

JOHNSTON

MARSHALL

87 5%

80 7%

ATOKA

67.4%

92.3%

PAYNE

LINCOLN

80.5%

PAWNEE

KAY

NOWATA CRAIG 88.6%

89.1%

HASKELL

54.2%

PUSHMATAHA

65.2%

71.7%

CHOCTAW

80.1%

81.2%

95,0%

95.0% SEQUOYAH

ADAIR

90.1%

85 4%

79.5%

MCCURTAIN

71.2%

95.0% 95.0%

ROGERS MAYES

WAGONER

MCINTOSH

92.8%

87.1% PITTSBURG LATIMER

77.5%

87.5%

MUSKOGEE

OKLAHOMA Č. State Department of Health

CIMARRON

41.9%

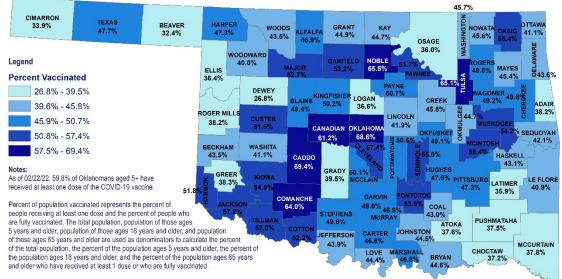
Legend

Notes

Data Source:

40

OKLAHOMA COVID-19 FULLY VACCINATED COUNTY LEVEL VACCINE ADMINISTRATION FOR AGES 5+ AND 65+



The metrics CDC use for percentage calculations are from the Census Bureau Annual Estimates of the Resident Population for the United States and Puerto Rico, 2019

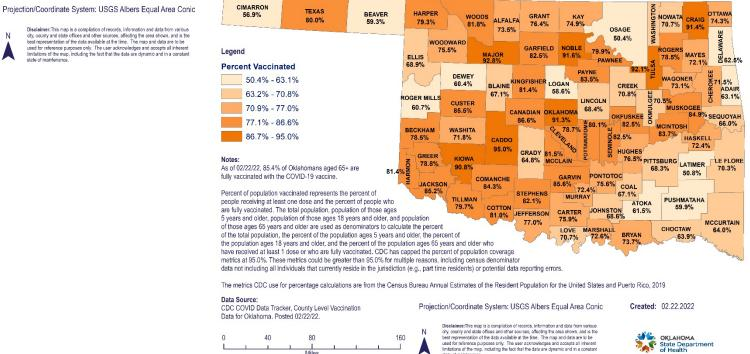
Data Source:

CDC COVID Data Tracker, County Level Vaccination Data for Oklahoma. Posted 02/22/22.



Disclaimer: This man is a complication of records, information and data from various

ofly, county and state offices and other sources, affecting the area shown, and is the best representation of the data available at the time. The map and data are to be used for reference purposes only. The user acknowledges and accepts all inherent limitations of the map, including the fact that the data are dynamic and in a constant



Milos

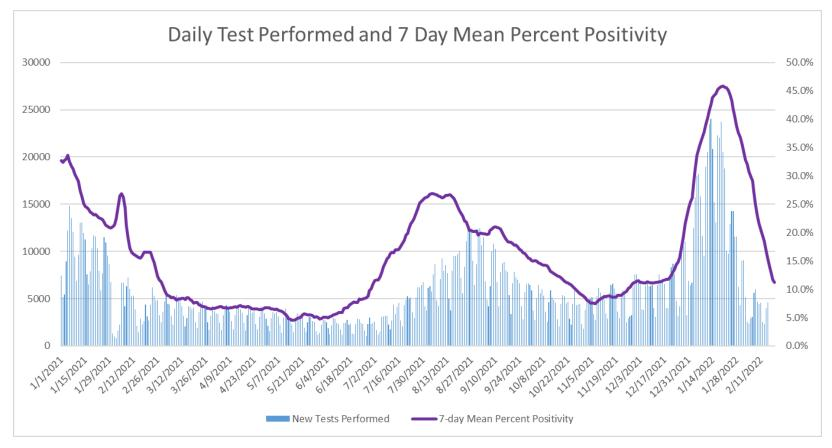
70.5%

DISEASE TESTING

	Feb 13 – Feb 19
Specimens tested, count	27,400*
Specimens positive, count	7,542
Percent positive	11.2%

Source: CDC COVID Data Tracker CDC | Data as of: Tuesday, February 22, 2022 1:38 PM ET. Posted: Tuesday, February 22, 2022 3:29 PM ET *(Counts reflect the tests and specimens reported since Feb 16.)

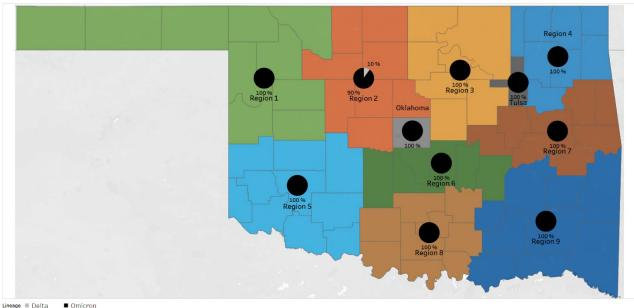
COVID-19 DAILY TESTS PERFORMED AND 7 DAY MEAN PERCENT POSITIVITY



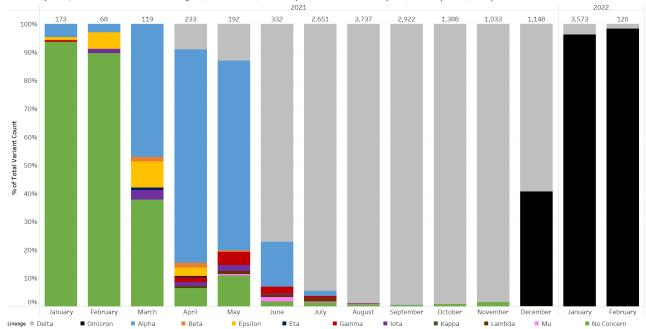
Oklahoma, February 22, 2022 Source: CDC COVID Data Tracker CDC | Data as of: Tuesday, February 22, 2022 1:38 PM ET. Posted: Tuesday, February 22, 2022 3:29 PM ET

COVID-19 VARIANT STRAINS SEQUENCED

Variant Proportions by Region, Dates of Specimen Collection: February 1, 2022 - February 10, 2022, (N=115; Omicron n=114, 99 %):



Monthly Proportion of Variant Lineages, Oklahoma, January 1, 2021 - February 18, 2022 (N=17,689)



<u>Note</u>: Data presented represent samples sequenced by the Oklahoma Public Health Lab (PHL) or other Reference Labs that reported the results to the OSDH. The PHL sequences all samples which are received and that meet necessary sample collection and specimen quality requirements. As additional samples are sequenced, these percentages may change.

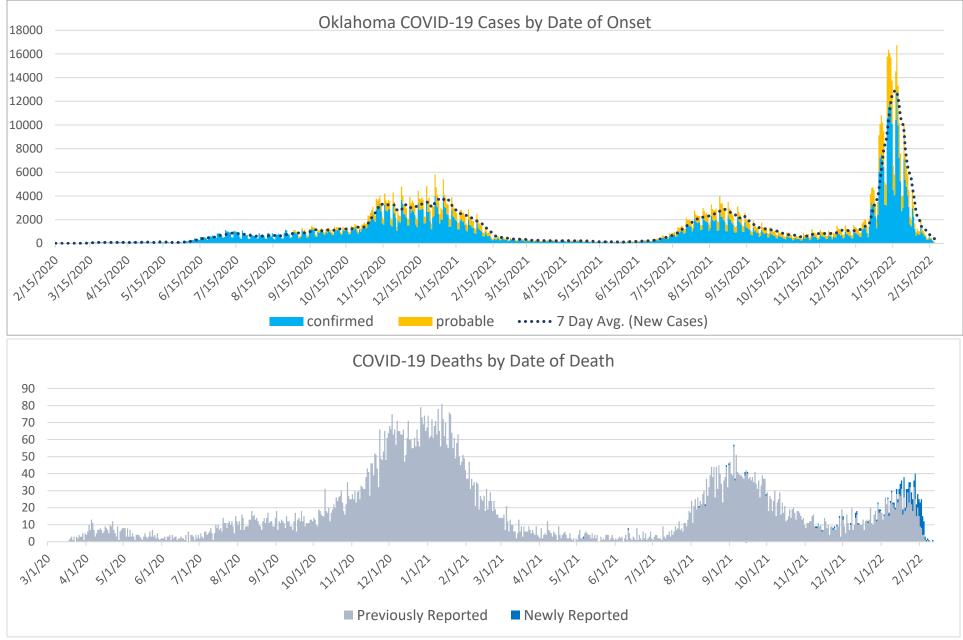
DISTRIBUTION OF RECENT COVID-19 HOSPITAL ADMISSIONS BY VACCINATION STATUS AND AGE GROUP AS OF FEBRUARY 17, 2022⁺

		Hospital Admissions	Percentage within	Percentage of
Vaccination Status	Age Group	in the last 30 days***	Vaccination Status Category	Total Hospitalizations
Non-Vaccinated	Under 1- 4	25	2.0%	1.3%
	5-17	17	1.4%	0.9%
	18-35	66	5.3%	3.4%
	36-49	87	6.9%	4.5%
	50-64	336	26.8%	17.5%
	65+	687	54.9%	35.8%
	Unknown	34	2.7%	1.8%
	Total	1,252	100.0%	65.2%
Fully Vaccinated*	5-17	3	0.6%	0.2%
	18-35	27	5.1%	1.4%
	36-49	39	7.3%	2.0%
	50-64	117	22.0%	6.1%
	65+	347	65.1%	18.1%
	Unknown	0	0.0%	0.0%
	Total	533	100.0%	27.7%
Partially Vaccinated**	5-17	1	0.7%	0.1%
	18-35	4	2.9%	0.2%
	36-49	5	3.7%	0.3%
	50-64	30	22.1%	1.6%
	65+	96	70.6%	5.0%
	Unknown	0	0.0%	0.0%
	Total	136	100.0%	7.1%
Total Hospitalizations			1,921	

* Data are preliminary and subject to change as more information is gathered, reviewed and quality assurance procedures are applied. The information presented in the table above (hospital admissions by vaccination status) will be limited to cases reported two (2) weeks prior allowing for additional review and quality assurance checks to be applied. *Fully Vaccinated Vaccine breakthrough cases are defined as an individual with a COVID-19 positive laboratory results (PCR/Antigen) and documentation of COVID-19 vaccination that meets the definition of fully vaccinated. (Individuals are considered fully vaccinated ≥2 weeks after receiving the last dose in the COVID-19 vaccine series.) **Partially Vaccinated Vaccine breakthrough cases is defined as an individual with a COVID-19 positive laboratory result (PCR/Antigen) and documentation of one COVID-19 vaccination. (Individuals are considered partially vaccinated ≥2 weeks after receiving the first dose in a 2-dose COVID-19 vaccine series.) **Numbers based on hospital admission date within the past 30 days as reported in the OSDH PHIDDO system.

CASES AND DEATHS

New cases (by date of onset) and new deaths (by date of death) of COVID-19 in Oklahoma, February 2020–February 2022



Please note the different axes for new cases (top—from 0 to 18,000 for new cases) and new deaths (bottom—from 0 to 100 for new deaths). Additionally, a 7-day lag has been applied to the COVID-19 case trend line based on information.

	Case			aths	Cumulative	Cumulative	
	count	(%) ¹	count (%) ¹		Incidence Rate ²	Mortality Rate ²	
Oklahoma	1,015,	526	12,	990	25,664.2	328.3	
Gender							
Male	467,974	(46.1)	7,185	(55.3)	23,961.2	367.9	
Female	547,552	(53.9)	5,805	(44.7)	27,514.7	291.7	
Unknown	0	(0.0)	0	(0.0)			
Age group							
Under 1- 4	27,437	(2.7)	4	(0.0)	10,737.2	1.6	
5-11	56,502	(5.6)	2	(0.0)	15,018.5	0.5	
12-17	76,022	(7.5)	8	(0.1)	23,720.6	2.5	
18-24	128,811	(12.7)	26	(0.2)	33,817.1	6.8	
25-34	174,506	(17.2)	118	(0.9)	32,102.3	21.7	
35-44	162,036	(16.0)	378	(2.9)	32,545.6	75.9	
45-54	135,690	(13.4)	914	(7.0)	29,918.2	201.5	
55-64	119,177	(11.7)	1,899	(14.6)	24,139.9	384.7	
65-74	77,247	(7.6)	3,060	(23.6)	20,988.2	831.4	
75-84	40,106	(3.9)	3,362	(25.9)	20,789.0	1,742.7	
85+	17,449	(1.7)	3,219	(24.8)	23,527.9	4,340.4	
Unknown	543	(0.1)	0	(0.0)			
Race							
American Indian or Alaska Native	121,530	(12.0)	1,281	(9.9)	39,562.7	417.0	
Asian or Pacific Islander	14,509	(1.4)	119	(0.9)	16,384.5	134.4	
Black or African American	59,616	(5.9)	838	(6.5)	20,723.0	291.3	
Multiracial/Other	4,263	(0.4)	44	(0.3)	1,030.3	10.6	
White	536,153	(52.8)	9,129	(70.3)	18,839.4	320.8	
Unknown	279,455	(27.5)	1,579	(12.2)			
Ethnicity							
Hispanic or Latino	81,066	(8.0)	677	(5.2)	18,893.1	157.8	
Not Hispanic or Latino	574,896	(56.6)	10,305	(79.3)	16,360.2	293.3	
Unknown/Other	359,564	(35.4)	2,008	(15.5)			

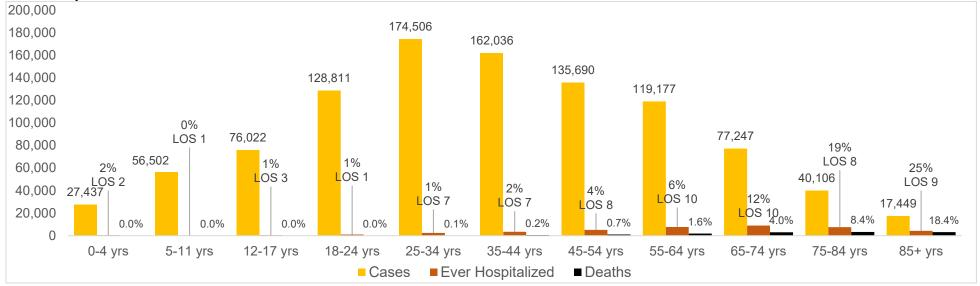
DEMOGRAPHIC INFORMATION AS OF FEBRUARY 22, 2022

1. Percentages may not add up to 100 due to rounding. 2. Rate per 100,000 population based on 2019 Census Population data. "A number of corrections, and updates, to previously reported cases occurred with the December 30, 2021 data release. As a result, some counties saw an increased number of cases, while others decreased. Data has since stabilized and future, significant, corrections are not expected."

Age group	Percentage of Population Fully Vaccinated	New Cases (%)	New Hospitalizations (%)	New Deaths (%)
Under 1-4	-	214 (3.3%)	6 (2.1%)	1 (0.4%)
5-11	12.1%	310 (4.8%)	0 (0.0%)	0 (0.0%)
12-17	34.9%	371 (5.8%)	1 (0.3%)	0 (0.0%)
18-24	40.8%	521 (8.1%)	8 (2.8%)	0 (0.0%)
25-34	42.7%	947 (14.8%)	5 (1.7%)	5 (2.2%)
35-44	51.7%	941 (14.7%)	14 (4.8%)	3 (1.3%)
45-54	56.5%	859 (13.4%)	16 (5.5%)	26 (11.6%)
55-64	63.1%	891 (13.9%)	46 (15.9%)	20 (8.9%)
65-74	76.3%	709 (11.1%)	77 (26.6%)	65 (29.0%)
75-84	74.5%	418 (6.5%)	80 (27.6%)	61 (27.2%)
85+	68.8%	216 (3.4%)	37 (12.8%)	43 (19.2%)
Unknown	-	0	-1	-1

NEW CASES, HOSPITALIZATIONS, AND DEATHS BY AGE GROUP FOR WEEK OF FEB 13-19

CUMULATIVE CASES, PERCENT HOSPITALIZED, AVERAGE LENGTH OF STAY (DECEMBER 2021 CASES) AND DEATHS BY AGE GROUP



AT-RISK SETTINGS

HEALTHCARE & NON-HEALTHCARE*

Status	Non-Healthcare Worker count (%)	Healthcare Worker count (%)
Active	7,959 (1.3)	2 (0.0)
Deceased	10,999 (1.7)	88 (0.5)
Recovered	616,932 (97.0)	19,531 (99.5)
Total	635,890	19,621

*data as of November 16, 2021

CORRECTIONAL FACILITIES¹

	Cases (%)	Deaths (%)
Inmates	5,569 (74.2%)	59 (92.2%)
Staff	1,938 (25.8%)	5 (7.8%)
Total	7,507	64

¹Correctional facilities include prisons, jails, and juvenile detention center

LONG TERM CARE (LTC) FACILITIES²

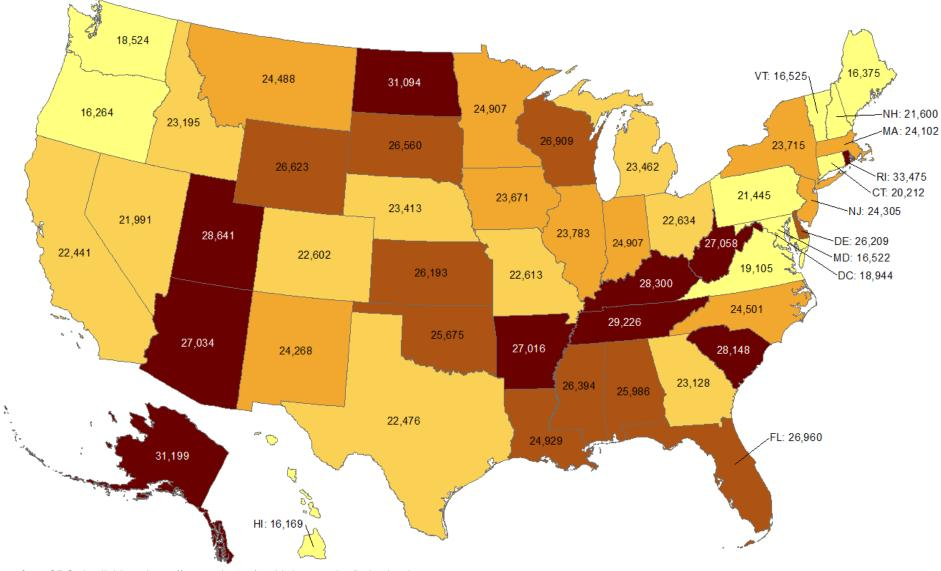
	Cases (%)	Deaths (%)
Residents	10,954 (61.5)	1,854 (98.7)
Staff	6,864 (38.5)	24 (1.3)
Total	17,818	1,878

²Long term care facility or nursing home.

Detailed counts of LTC Cases by County and Facility can be found at the end of this report.

OKLAHOMA IN COMPARISON Cumulative incidence of reported COVID-19 cases

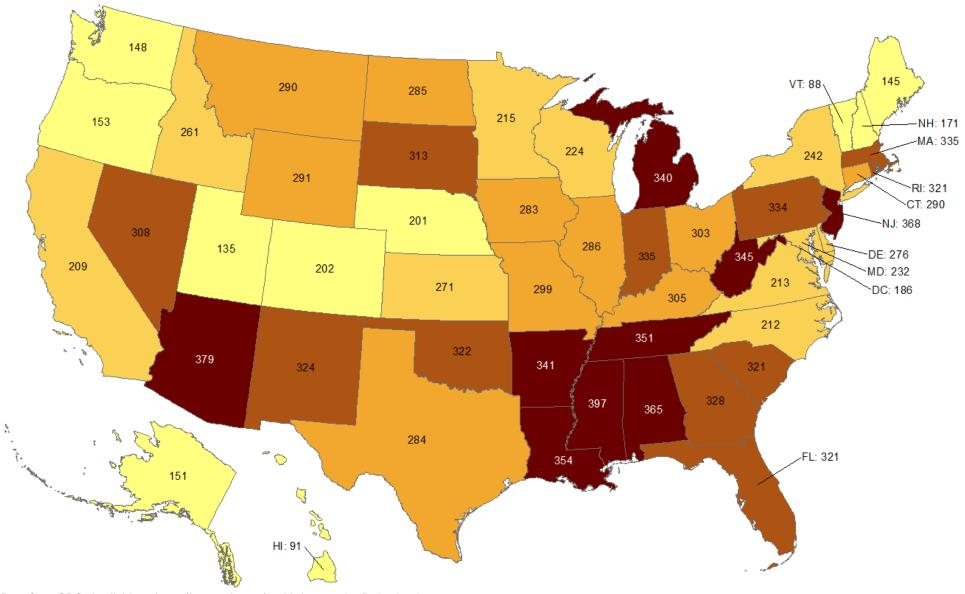
Oklahoma ranks **19** (out of all States and DC) in the cumulative incidence (per 100,000 persons) of reported COVID-19 cases in the US.



Data from CDC. Available at <u>https://www.cdc.gov/covid-data-tracker/index.html</u> Data as of February 22, 2022

Cumulative death rate of reported COVID-19 cases

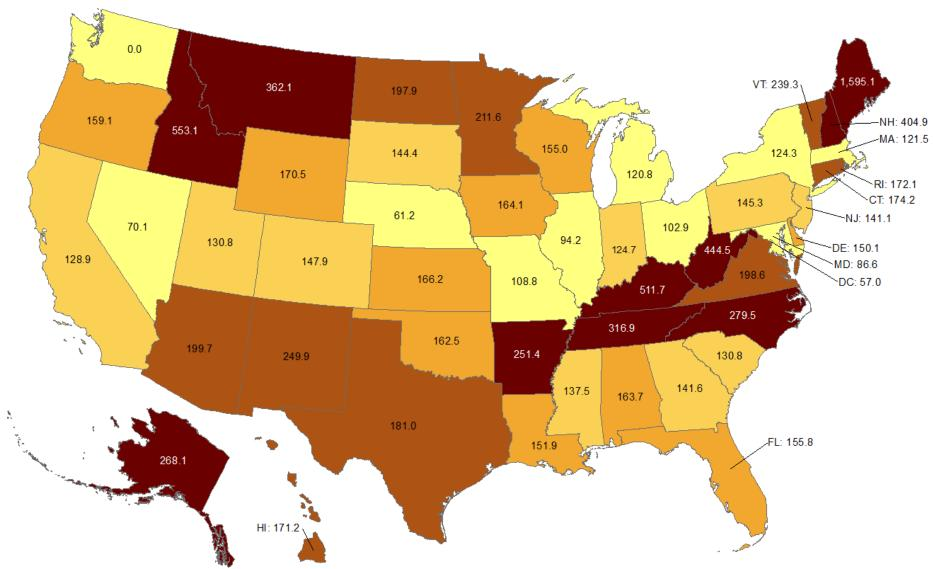
Oklahoma ranks **15** (out of all States and DC) in the cumulative death rate (per 100,000 persons) of reported COVID-19 cases in the US.



Data from CDC. Available at <u>https://www.cdc.gov/covid-data-tracker/index.html</u> Data as of February 22, 2022

Cumulative incidence of reported COVID-19 cases in last 7 days

Oklahoma ranks **25** (out of all States and DC) in the cumulative incidence (per 100,000 persons) of reported COVID-19 cases in the last 7 days.

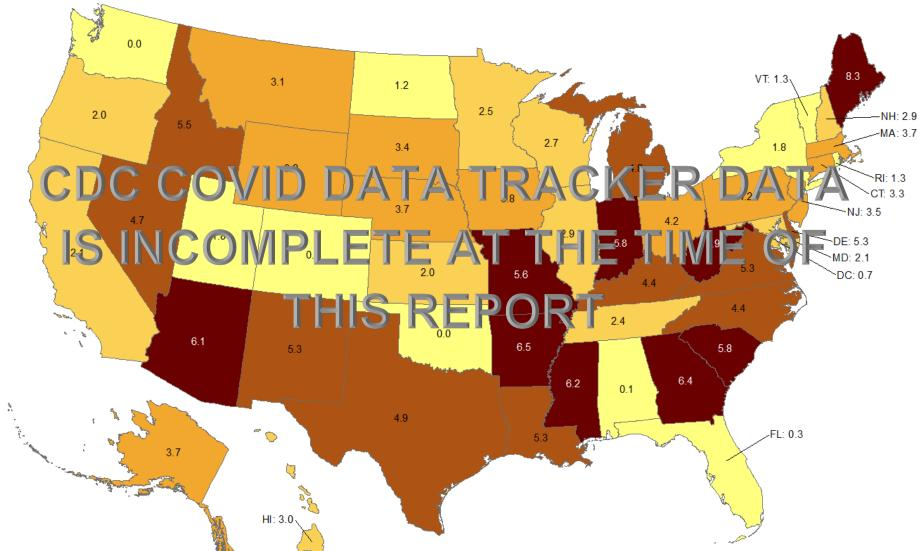


Data from CDC. Available at <u>https://www.cdc.gov/covid-data-tracker/index.html</u> Data as of February 22, 2022

NOTE: Totals per 100,000 people in the last 7 days are calculated as the 7-day moving average of new cases or deaths (February 22, 2022 + 6 preceding days divided by 7) per 100,000 people using the U.S. Census Bureau, 2019.

Cumulative death rate of reported COVID-19 cases in last 7 days

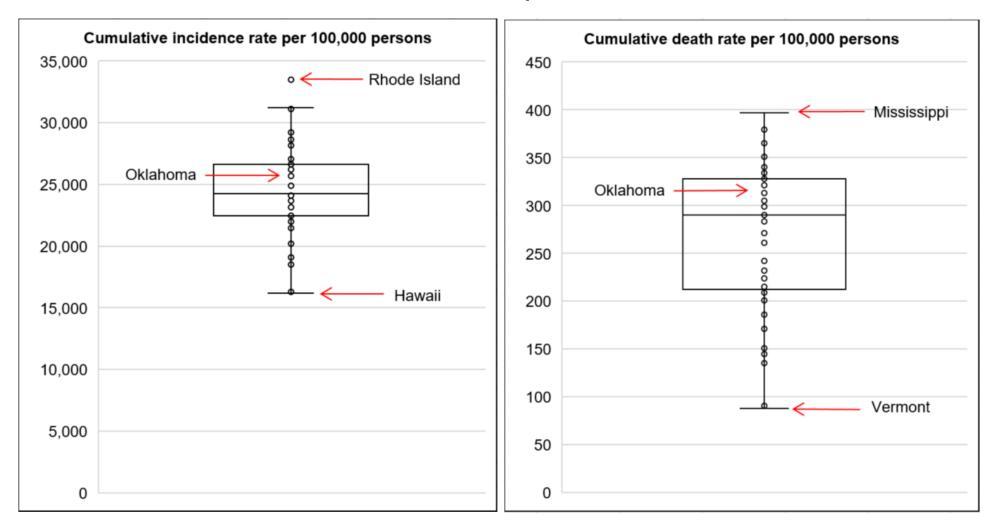
Oklahoma ranks **50** (out of all States and DC) in the cumulative death rate (per 100,000 persons) of reported COVID-19 cases in the last 7 days.



Data from CDC. Available at <u>https://www.cdc.gov/covid-data-tracker/index.html</u> Data as of February 22, 2022

NOTE: Totals per 100,000 people in the last 7 days are calculated as the 7-day moving average of new cases or deaths (February 22, 2022 + 6 preceding days divided by 7) per 100,000 people using the U.S. Census Bureau, 2019.

Cumulative incidence and cumulative death rate of reported COVID-19 cases



Interpretation: Oklahoma has cumulative incidence rate that is **below the 75th percentile** of the US and cumulative death rate that is **below the 75th percentile** for the US.

Data from CDC. Available at <u>https://www.cdc.gov/covid-data-tracker/index.html</u> Data as of February 22, 2022

OKLAHOMA EXCESS DEATH ANALYSIS

- + indicates observed count above threshold
- g Predicted number of deaths from all causes
- average expected number of deaths
- upper bound threshold for excess deaths

Weekly number of deaths (from all causes)

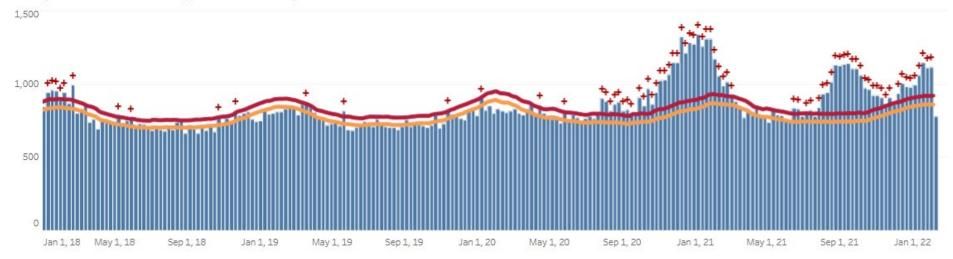


Figure notes: Contains data up to the week-ending date of February 5, 2022. Data in recent weeks are incomplete. Only 60% of the death records are submitted to NCHS within 10 days of the date of death, and completeness varies by jurisdiction.

Source: CDC, National Center for Health Statistics, https://www.cdc.gov/nchs/nvss/vsrr/covid19/excess_deaths.htm#dashboard, February 22, 2022 11 AM

COVID-19 LTC OR NURSING HOME ASSOCIATED CASES BY COUNTY

Status as of 7:00 AM February 22, 2022

Data are preliminary and are subject to change as cases are processed.

County of Residence	Cases	Recovered**	Deaths
Adair	68	59	8
Alfalfa	11	11	0
Atoka	108	102	6
Beaver	27	24	3
Beckham	199	177	18
Blaine	52	49	3
Bryan	319	287	29
Caddo	195	171	21
Canadian	375	340	24
Carter	280	235	35
Cherokee	198	166	27
Choctaw	146	133	12
Cleveland	922	783	129
Coal	76	68	8
Comanche	360	300	37
Cotton	66	57	9
Craig	77	72	4
Creek	357	324	32
Custer	301	246	49

County of Residence	Cases	Recovered**	Deaths
Delaware	368	299	47
Dewey	26	24	1
Ellis	17	17	0
Garfield	419	370	43
Garvin	119	110	7
Grady	262	223	36
Grant	16	14	2
Greer	79	67	8
Harmon	59	55	3
Harper	4	3	1
Haskell	83	77	5
Hughes	45	43	1
Jackson	149	122	20
Jefferson	32	29	3
Johnston	63	56	6
Кау	290	255	29
Kingfisher	171	145	15
Kiowa	78	65	9
Latimer	63	53	6
Le Flore	353	319	18
Lincoln	169	135	25
Logan	204	171	26
Love	41	36	4

County of Residence	Cases	Recovered**	Deaths
Major	102	90	12
Marshall	52	49	1
Mayes	196	178	9
McClain	194	177	15
McCurtain	122	100	21
McIntosh	170	148	14
Murray	121	109	9
Muskogee	515	462	49
Noble	193	164	3
Nowata	104	101	2
Okfuskee	60	58	1
Oklahoma	2,625	2,302	278
Okmulgee	156	152	4
Osage	156	137	14
Ottawa	288	262	23
Pawnee	136	116	20
Payne	232	220	9
Pittsburg	385	347	37
Pontotoc	109	100	9
Pottawatomie	291	243	28
Pushmataha	84	79	5
Roger Mills	4	3	1
Rogers	646	547	91

County of Residence	Cases	Recovered**	Deaths
Seminole	224	215	9
Sequoyah	127	112	15
Stephens	429	399	23
Texas	72	62	10
Tillman	34	32	2
Tulsa	1,884	1,560	309
Wagoner	214	193	20
Washington	421	353	50
Washita	77	73	3
Woods	74	63	6
Woodward	74	67	7
Total	17,818	15,565	1,878

** Recovered case: is not deceased and 14 days after symptom onset/specimen collection. Please note that the definition for recovered was changed starting May 4, 2021 due to incomplete data on hospitalizations which may result in an inaccurate estimation of the active cases.

COVID-19 LTC OR NURSING HOME ASSOCIATED CASES BY FACILITY

Status as of 7:00 AM February 22, 2022

Data are preliminary and are subject to change as cases are processed.

Facility	Cases	Recovered**	Deaths
Aberdeen Heights Assisted Living Community	16	13	3
Aberdeen Memory Care of Tulsa	9	5	4
Accel at Crystal Park	75	62	12
Ada Care Center	16	16	0
Adams PARC Post Acute Recovery Center	113	92	20
Albert Hall	28	7	0
Alcis Place	1	1	0
Ambassador Manor Nursing Center	47	36	11
Anadarko Nursing & Rehab	49	47	2
Angelwood Assisted Living and Memory Care	1	1	0
Antlers Manor	31	31	0
Arbor House Assisted Living Center - Norman	24	16	8
Arbor House Assisted Living Center of Mustang	37	30	7
Arbor House Assisted Living of Midwest City	4	3	1
Arbor House Reminisce	36	28	8
Arbor Village	57	54	2
Artesian Home	35	31	4
Ash Street Place	7	7	0
Ashbrook Village	6	6	0
Aspen Health and Rehab	15	15	0

Facility	Cases	Recovered**	Deaths
Atoka Manor	98	92	6
Autumn Leaves of Edmond	34	30	4
Autumn Leaves of Southwest Oklahoma City	3	2	1
Autumn Leaves of Tulsa	6	5	1
Avondale Cottage of Pryor	1	1	0
Avonlea Cottage of Seminole	28	25	2
Avonlea Cottage of Shawnee, LLC	11	10	1
Ayers Nursing Home	29	20	7
Ballard Nursing Center	30	25	5
Baptist Village of Hugo	86	79	6
Baptist Village of Oklahoma City	130	119	6
Baptist Village of Owasso	59	47	12
Baptist Village of Owasso AL	29	28	1
Barnsdall Nursing Home	34	28	1
Bartlesville Assisted Living	41	41	0
Bartlesville Health and Rehabilitation Community	119	94	22
Beacon Ridge	28	28	0
Beadles Nursing Home	54	44	5
Beare Manor	33	24	9
Beaver County Nursing Home	26	23	3
Beehive Homes of Broken Arrow	1	1	0
Beehive Homes of Glenpool	4	4	0
Belfair of McAlester	14	12	2

Facility	Cases	Recovered**	Deaths
Belfair of Shawnee	7	7	0
Bell Avenue Nursing Center	47	42	5
Bellarose Senior Living	8	5	3
Bellevue Health and Rehabilitation	127	106	21
Betty Ann Nursing Center	47	45	2
Beverly Place	1	1	0
Billings Fairchild Center, Inc	134	129	1
Binger Nursing and Rehabilitation	63	51	12
Blue Ridge Place	3	3	0
Blue River Healthcare, Inc	43	37	5
Boyce Manor Nursing Home	15	14	1
Bradford Village Healthcare Center: Nursing Home	24	20	4
Brentwood Extended Care & Rehab	36	32	3
Britni's Bungalow	4	4	0
Broadway Living Center	9	8	1
Broadway Manor Nursing Home	53	44	8
Broken Arrow Assisted Living	7	5	2
Broken Arrow Nursing Home, Inc.	40	34	6
Broken Bow Nursing Home	59	47	12
Brookdale Ada	5	5	0
Brookdale Bartlesville North	37	20	4
Brookdale Bartlesville South	16	14	2
Brookdale Broken Arrow	14	12	2

Facility	Cases	Recovered**	Deaths
Brookdale Cedar Ridge	18	16	2
Brookdale Chickasha	23	17	6
Brookdale Claremore	8	7	1
Brookdale Durant	28	26	2
Brookdale Edmond Danforth	20	16	4
Brookdale Edmond Santa Fe	6	6	0
Brookdale Enid	4	4	0
Brookdale Muskogee	22	16	6
Brookdale Norman	2	2	0
Brookdale Owasso	3	3	0
Brookdale Shawnee	8	1	1
Brookdale Stillwater	5	4	1
Brookdale Tulsa 71st and Sheridan	72	58	14
Brookdale Tulsa Midtown	12	9	3
Brookdale Tulsa South	8	7	1
Brookdale Village	3	2	1
Brookdale Weatherford	14	12	2
Brookridge Retirement Community	9	9	0
Brookside Nursing Center	23	21	0
Brookwood Skilled Nursing and Therapy	36	33	3
Burford Manor	25	23	2
Calera Manor, LLC	49	45	4
Callaway Nursing Home	17	16	1

Facility	Cases	Recovered**	Deaths
Canoe Brook Ardmore	7	7	0
Capitol Hill Skilled Nursing and Therapy	56	46	9
Carnegie Nursing Home, Inc.	44	37	6
Cearu Medical Resort	5	5	0
Cedar Creek Nursing Center	84	77	6
Cedar Crest Manor	46	45	0
Cedarcrest Care Center	55	46	9
Center of Family Love	20	19	0
Chandler Therapy & Living Center, LLC	65	53	9
Checotah Nursing Center	8	6	2
Cherokee County Nursing Center	76	66	10
Chickasha Nursing Center, Inc	13	9	4
Chisholm Trail Assisted Living	27	24	1
Choctaw Nation Nursing Home	43	38	5
Cimarron Nursing Center	27	23	4
Cimarron Pointe Care Center	31	28	3
Claremore Skilled Nursing and Therapy	56	49	5
Cleveland Manor Nursing & Rehab	81	71	10
Clinton Therapy & Living Center	15	15	0
Colonial Manor II	60	57	3
Colonial Manor Nursing Home	31	26	4
Colonial Park Manor, LLC	6	6	0
Colonial Terrace Care Center	34	33	0

Facility	Cases	Recovered**	Deaths
Community Health Care of Gore	21	20	1
Community Health Center	11	9	2
Copp's Residential Care, Inc	4	4	0
Cordell Christian	27	26	1
Corn Heritage Village and Rehab	33	31	1
Corn Heritage Village and Rehab of Weatherford	68	57	11
Cottonwood Creek Skilled Nursing & Therapy	43	37	6
Country Club Care	98	91	7
Country Club at Woodland Hills	11	11	0
Country Gardens Assisted Living Community	2	2	0
Country Lane	4	4	0
Country Place	1	1	0
Countryside Estates	27	24	2
Countrywood Assisted Living and Memory Care	12	8	4
Covenant Living at Inverness	33	30	3
Covenant Living of Bixby	6	6	0
Coweta Manor Nursing Home	78	66	12
Creek Place	3	3	0
Creekside Village	14	13	1
Cross Place	1	1	0
Cross Timbers Nursing and Rehabilitation	63	60	3
Crossroads Residential Care	17	15	2
Crystal Place, LLC	1	1	0

Facility	Cases	Recovered**	Deaths
Dogwood Creek Retirement Center	12	12	0
Dorset Place - Assisted Living	5	4	0
Dr W F & Mada Dunaway Manor	42	37	5
Drumright Nursing Home	70	68	2
Duncan Assisted Living	22	20	1
Duncan Community Residence	1	1	0
EastOK Cottage 1	4	4	0
Eastgate Village Retirement Center	107	98	9
Eastwood Manor	97	92	5
Eden Care - The Greens	1	1	0
Edith Kassanavoid Gordon Assisted Living Center	6	6	0
Edmond Healthcare Center	54	43	11
Edna Lee's Residential Care	5	5	0
El Reno Post-Acute Rehabilitation Center	13	11	2
Elk City Nursing Center	75	63	9
Elk Crossing	68	57	8
Elkwood Assisted Living and Memory Care	26	23	3
Elmbrook Home	51	46	2
Elmwood Manor Nursing Home	28	28	0
Emerald Care Center Claremore	147	130	17
Emerald Care Center Midwest	74	67	7
Emerald Care Center Southwest LLC	61	59	2
Emerald Care Center Tulsa	43	35	7

Facility	Cases	Recovered**	Deaths
Emerald Square Assisted Living Community	4	4	0
English Village Manor	57	43	11
Enid Senior Care	19	16	3
Epworth Villa Health Services	87	84	2
Eufaula Manor Nursing and Rehabilitation Center	104	89	8
Fairfax Manor	39	34	5
Fairmont Skilled Nursing and Therapy	101	94	7
Fairview Fellowship Home for Senior Citizens, Inc	111	101	10
Family Care Center of Fairland	3	3	0
Family Care Center of Kingston	23	21	1
Faye's Place	7	7	0
Featherstone Assisted Living Community of Ada	9	9	0
Featherstone Assisted Living Community of Durant	6	6	0
Featherstone Assisted Living Community of Moore	41	35	5
Featherstone of Miami	12	12	0
First Shamrock Care Center	32	32	0
Forest Hills Care and Rehabilitation Center	38	32	6
Forrest Manor Nursing Center	54	50	4
Fort Gibson Nursing Home	24	20	4
Fountain View Manor, Inc	13	12	1
FountainBrook Assisted Living and Memory Support	13	13	0
Four Seasons Rehabilitation & Care	56	54	2
Franciscan Villa	147	123	23

Facility	Cases	Recovered**	Deaths
Garland Road Nursing and Rehab Center	30	27	3
Gatesway Foundation, Inc	9	9	0
Glade Avenue Assisted Living	9	9	0
Glade Avenue South	6	3	3
Glenhaven Retirement Village	78	70	8
Glenwood Healthcare	29	20	9
Go Ye Village Continuum of Care Retirement Community	10	5	5
Golden Age Nursing Home of Guthrie, LLC	96	74	19
Golden Life Residential	1	1	0
Golden Oaks Assisted Living	3	2	0
Golden Oaks Village	58	47	11
Grace Living Center - Buffalo	2	1	1
Grace Living Center - Clinton	25	21	3
Grace Living Center - Jenks	47	38	9
Grace Living Center - Norman	107	88	17
Grace Living Center - Stillwater	52	51	1
Grace Living Center - Tahlequah East Shawnee	20	13	2
Gracewood Health and Rehab	45	37	8
Gran Grans Place	18	17	0
Grand Lake Villa	51	41	9
Grandwood Assisted Living, LC	49	43	6
Green Country Care Center	117	104	12
Green Country Village Assisted Living Center	8	8	0

Facility	Cases	Recovered**	Deaths
Green Tree at Sand Springs	30	24	6
Greenbrier Nursing Home	63	55	3
Greenbrier Village Residential Living, LLC	17	16	0
Gregston Nursing Home, Inc.	35	33	1
Grove Nursing Center	138	99	19
Harborchase of Oklahoma City	3	3	0
Harrah Nursing Center	60	53	6
Haskell Care Center	31	31	0
Haskell County Nursing Center, Inc	72	66	5
Hays House	38	38	0
Heartsworth Center for Nursing and Rehabilitation	64	60	3
Heartsworth House Assisted Living	3	3	0
Heatheridge Residential Care Center	22	16	6
Heavener Nursing & Rehab	56	48	8
Hennessey Nursing & Rehab	95	78	7
Henryetta Community Skilled Healthcare & Rehab	10	9	1
Hensley Nursing & Rehab	47	42	5
Heritage Assisted Living	12	12	0
Heritage Community	32	27	5
Heritage Grove at Tahlequah	5	5	0
Heritage Hills Living & Rehabilitation Center	82	78	3
Heritage Manor	30	29	1
Heritage Park	7	4	3

Facility	Cases	Recovered**	Deaths
Heritage Point of Oklahoma City	3	2	0
Heritage Point of Tulsa	16	15	1
Heritage Skilled Nursing & Therapy	26	13	1
Heritage Villa Nursing Center	23	19	4
Heritage Village Nursing Home	15	15	0
Heritage at Brandon Place Health and Rehabilitation	66	60	6
High Cedar Residential Care	1	1	0
Higher Call Nursing Center	45	38	7
Highland Park Health Care	17	16	1
Hill Nursing Home, Inc	18	17	1
Hillcrest Manor Nursing Center	9	4	5
Hillcrest Nursing Center	31	29	2
Hobart Nursing & Rehab	44	38	3
Holiday Heights Nursing Home	24	22	2
Home of Hope Elmwood House	1	1	0
Home of Hope Scraper House	1	1	0
Homestead Residential Care	2	2	0
Homestead of Bethany, LLC	9	8	1
Homestead of Hugo	59	53	6
Homestead of Owasso	16	16	0
Ignite Medical Resort Norman, LLC	56	47	9
Ignite Medical Resort OKC	128	113	15
Iris Memory Care of Edmond	10	7	3

Facility	Cases	Recovered**	Deaths
Jacquelyn House	2	2	0
Jan Frances Care Center	26	24	2
John H. Johnson Care Suites	11	11	0
Kenwood Manor	22	21	1
Kingwood Skilled Nursing and Therapy	57	48	3
Lake Country Nursing Center	41	36	4
Lake Drive Care and Rehabilitation Center	59	59	0
Lakeland Manor, Inc	15	12	3
Lakeview Nursing & Rehab	34	32	2
Landmark of Midwest City Rehabilitation and Nursing	44	38	6
Lane Nursing & Ventilator Care	6	6	0
Latimer Nursing Home	27	23	4
Legacy Village of Stillwater	18	18	0
Legend at 71st St	16	13	3
Legend at Council Road	8	7	0
Legend at Mingo Road	4	4	0
Legend at Rivendell	70	57	13
Leisure Village Health Care Center	57	45	12
Lexington Nursing Home	33	30	2
Lexington Place	1	1	0
Liberty Place	2	2	0
Lindsay Nursing & Rehab	46	41	3
Linwood Village Nursing & Retirement Apts	31	29	0

Facility	Cases	Recovered**	Deaths
Lyndale at Edmond	2	2	0
Magnolia Creek Skilled Nursing and Therapy	54	42	9
Mangum Skilled Nursing and Therapy	86	75	7
Maple Lawn Nursing and Rehabilitation	32	25	4
Maplewood Care Center	40	35	5
Marlow Nursing & Rehab	32	30	2
Mattox Hall	1	1	0
McAlester Nursing & Rehab	56	52	4
McCall's Chapel School, Inc #11	2	2	0
McCall's Chapel School, Inc #13	1	1	0
McCall's Chapel School, Inc #4	1	1	0
McCall's Chapel School, Inc #7	1	1	0
McCall's Chapel School, Inc #8	1	1	0
McCall's Chapel School, Inc #9	1	1	0
McLoud Nursing Center	8	8	0
McMahon-Tomlinson Nursing Center	60	54	4
Meadow Brook Residential Care	43	43	0
Meadowbrook Nursing Center	48	45	3
Meadowlake Estates	85	68	17
Meadowlakes Retirement Village	4	3	1
Medical Park West Rehabilitation	11	8	2
Medicallodges Dewey	17	17	0
Meeker Nursing Center	51	36	15

Facility	Cases	Recovered**	Deaths
Memorial Heights Nursing Center	39	31	8
Memorial Nursing Center	27	26	1
Memory Care Center at Emerald	15	14	1
Meridian Nursing Home	32	30	1
Miami Nursing Center, LLC	94	84	7
Mid-Del Skilled Nursing and Therapy	29	27	2
Miller's Residential Care, LLC	2	2	0
Mitchell Manor	92	87	5
Monroe Manor	18	12	6
Montereau, Inc Assisted Living	33	24	5
Montereau, Inc LTC/SNF	37	32	1
Montevista Rehabilitation and Skilled Care	24	20	4
Mooreland Heritage Manor	26	24	2
Muscogee (Creek) Nation Skilled Nursing Facility	1	1	0
Muskogee Nursing Center	27	26	1
New Hope Retirement & Care Center	19	18	1
Noble Health Care Center	81	76	5
North County Assisted Living	18	16	1
North County Center for Nursing and Rehabilitation	41	36	5
North Winds Living Center	12	12	0
Northhaven Place	10	9	1
Northwest Nursing Center	3	3	0
Nowata Nursing Center	12	10	1

Facility	Cases	Recovered**	Deaths
Oak Hills Living Center	26	24	1
Oakridge Home	14	12	2
Oakridge Nursing Center	81	70	8
Okemah Care Center	40	37	2
Oklahoma Methodist Manor AL	14	13	1
Oklahoma Methodist Manor NH	41	38	3
Oklahoma Veterans Center, Ardmore Division	60	46	13
Oklahoma Veterans Center, Claremore Division	358	300	55
Oklahoma Veterans Center, Clinton Division	197	157	34
Oklahoma Veterans Center, Lawton-Ft. Sill Division	94	64	11
Oklahoma Veterans Center, Norman Division	120	91	27
Oklahoma Veterans Center, Sulfur Division	81	76	2
Oklahoma Veterans Center, Talihina Division	62	41	4
Okmulgee Terrace	5	5	0
Osage Nursing Home, LLC	45	43	2
Oxford Glen at Owasso	26	20	5
Parkhill North Nursing Home	41	31	2
Parkland Manor	7	7	0
Parkview Pointe Senior Living	1	1	0
Pauls Valley Care Center	4	4	0
Perry Green Valley Nursing Center, LLC	43	40	2
Pleasant Valley Health Care Center	95	91	4
Pocola Health & Rehab	71	67	4

Facility	Cases	Recovered**	Deaths
Ponca City Nursing and Rehabilitation	82	68	8
Prairie House Assisted Living & Memory Care	11	8	3
Prairie Pointe at Stroud	11	11	0
Primrose Retirement Community of Shawnee	15	15	0
Primrose Retirement Community of Stillwater	3	3	0
Providence House	9	9	0
Providence Place	4	4	0
Purcell Care Center, LLC	43	36	7
Quail Creek Senior Living	23	19	4
Quail Ridge Living Center, Inc (Colcord, OK)	77	73	2
Quail Ridge Senior Living	61	55	6
Quinton Manor Nursing Home	19	19	0
RT 66 Residential Care Home, LLC	7	7	0
Rainbow Health Care Community: Nursing Home	84	75	9
Rainbow Terrace Care Center	1	1	0
Rambling Oaks (Norman)	29	26	3
Rambling Oaks Courtyard Assisted Living & Memory Care	12	12	0
Ranch Terrace Nursing Home	24	20	4
Ranchwood Nursing Center	64	59	5
Reliant Living Center	22	21	1
Reliant Living Center of Del City	3	3	0
River Oaks Skilled Nursing	78	62	9
Riverside Health Services LLC	18	18	0

Facility	Cases	Recovered**	Deaths
Robert M Greer Center	1	1	0
Rolling Hills Care Center	37	26	11
Ruth Wilson Hurley Manor	77	69	8
Saint Simeons Episcopal Home	47	42	3
Sand Plum Assisted Living Community	14	13	1
Sand Springs Nursing and Rehabilitation	22	19	3
Seiling Nursing Center	7	5	2
Seminole Care and Rehabilitation Center	124	118	6
Seminole Pioneer Nursing Home	26	26	0
Seminole Place	2	2	0
Senior Star The Brook	3	3	0
Senior Suites Healthcare	23	19	4
Senior Village	20	18	2
Sequoyah East Nursing Center, LLC	17	16	1
Sequoyah Manor	56	45	11
Sequoyah Pointe Living Center	33	27	4
Shady Rest Care Center	42	39	3
Shanoan Springs Nursing and Rehabilitation	64	56	7
Share Medical Center	18	17	1
Shattuck Nursing Center	15	15	0
Shawn Manor Nursing Home	24	24	0
Shawnee Care Center	39	30	9
Shawnee Colonial Estates Nursing Home	76	65	10

Facility	Cases	Recovered**	Deaths
Sherwood Manor Nursing Home	38	32	6
Shiloh Manor	14	14	0
Sienna Extended Care & Rehab	42	39	3
Skiatook Nursing Home	49	43	6
Skyview Nursing Center	12	11	1
Sommerset Neighborhood	23	22	1
South Park East	47	43	4
South Pointe Rehabilitation and Care Center	242	213	28
Southbrook Healthcare, Inc.	46	40	6
Southern Hills Rehabilitation Center	107	93	13
Southern Oaks Care Center	58	47	11
Southern Plaza Assisted Living and Memory Care	30	28	2
Southern Pointe Living Center	49	41	8
Southridge Place	3	1	0
Spanish Cove Housing Authority	44	42	0
Spiro Nursing Home, Inc.	63	61	1
St. Ann's Skilled Nursing and Therapy	128	98	29
St. Katharine Drexel Retirement Center	10	10	0
Stilwell Nursing Home, LLC	56	48	8
Stonecreek Assisted Living and Memory Care	6	4	2
Storey Oaks	48	43	5
Stroud Health Care Center South	17	11	0
Summers Healthcare, LLC	31	30	1

Facility	Cases	Recovered**	Deaths
Sunset Estates of Purcell	96	90	6
Talihina Manor	24	23	1
Tamarack Retirement Center	19	17	2
Teal Creek Assisted Living & Memory Care	13	13	0
Tealridge Assisted Living	14	13	1
Temple Manor Nursing Home	59	52	7
Ten Oaks Place	13	9	4
The Arbors Assisted Living Center	11	10	1
The Brentwood Senior Living	22	20	2
The Chateau	12	10	2
The Commons	143	129	14
The Commons - AL	19	18	1
The Cottage Extended Care	33	23	10
The Courtyards at Claremore Assisted Living	9	7	2
The Courtyards at Magnolia Creek	11	11	0
The Fountains at Canterbury Health Center	37	31	6
The Gardens	25	21	4
The Gardens at Rivermont	5	5	0
The Golden Rule Home	58	55	3
The Grand at Bethany Skilled Nursing and Therapy	30	28	2
The Health Center at Concordia	41	38	3
The Health Center at Concordia ALC	10	10	0
The Heaven House Elmwood	1	1	0

Facility	Cases	Recovered**	Deaths
The Highlands at Owasso	39	29	10
The King's Daughters & Sons Nursing Home	72	67	5
The Lakes	22	17	1
The Legend at Jefferson's Garden	2	2	0
The Linden at Stonehaven Square	30	21	9
The Living Centre	36	29	7
The Lodge at Brookline	20	18	2
The Mansion at Waterford	24	20	4
The Neighborhoods at Baptist Village of Ada	9	9	0
The Neighborhoods at Baptist Village of Elk City	16	16	0
The Neighborhoods at Baptist Village of Okmulgee	1	1	0
The Nova Center	1	1	0
The Oaks Healthcare Center	43	41	2
The Parke Assisted Living	18	16	2
The Regency Skilled Nursing and Therapy	35	32	3
The Renaissance of Ponca City	2	2	0
The Renaissance of Stillwater - Assisted Living	5	5	0
The Springs Skilled Nursing and Therapy	58	49	9
The Timbers Skilled Nursing and Therapy	75	62	12
The Veraden	12	12	0
The Villages at Southern Hills	108	85	21
The Willows	1	1	0
The Wilshire Skilled Nursing and Therapy	9	9	0

Facility	Cases	Recovered**	Deaths
The Wolfe Living Center at Summit Ridge	38	37	1
Tidwell Living Center	12	9	0
Timberwood Assisted Living & Memory Care	1	1	0
Touchmark at Coffee Creek	26	25	1
Town Village Assisted Living	2	2	0
Town of Vici Nursing Home	25	23	1
Tulsa Assisted Living and Memory Care	5	4	1
Tulsa Nursing Center	40	36	4
Tuscany Village Nursing Center	30	27	3
Tuttle Care Center	46	41	3
University Park Skilled Nursing & Therapy	68	61	6
University Village	89	73	16
Van Buren House Assisted Living	4	4	0
Via Christi Village Ponca City	115	107	8
Vian Nursing & Rehab, LLC	29	27	2
Victorian Estates	10	8	1
Village Health Care Center	24	22	2
Village Lodge of Ardmore Village	18	12	1
Village at Oakwood	8	7	1
Village on the Park	48	40	8
Villagio of Oklahoma City	5	4	1
Wagoner Health & Rehab	47	43	4
Wagoner Health & Rehab Res Care	12	12	0

Facility	Cases	Recovered**	Deaths
Walnut Grove Living Center	71	58	13
Warr Acres Nursing Center	58	57	1
Washita Valley Living Center	39	36	3
Weatherwood Assisted Living and Memory Care	12	12	0
Wellington Parke, LLC	5	5	0
West Wind Assisted Living	26	24	2
Westbrook Gardens	7	5	1
Westbrook Healthcare, Inc	24	22	2
Westhaven Nursing Home	92	88	4
Westview Cottages	45	41	0
Wewoka Healthcare Center	18	18	0
Whispering Oaks	3	3	0
Wildewood Skilled Nursing and Therapy	33	32	1
Wildwood Care Center, Inc	37	34	3
Wilkins Health and Rehabilitation Community	89	89	0
Willow Creek Health Care	23	17	6
Willow Haven Nursing Home	37	31	6
Willow Park Health Care Center	80	69	11
Willow Place	5	5	0
Willowood at Mustang Assisted Living and Memory Care	7	7	0
Wilson Nursing Center	50	41	8
Windridge Nursing and Rehabilitation Center	32	28	4
Windsor Hills Nursing Center	45	25	1

Facility	Cases	Recovered**	Deaths
Woodland Park Home, Inc	6	5	1
Woodlands Skilled Nursing & Therapy	11	11	0
Woodview Home, Inc.	24	24	0
Woodward Skilled Nursing and Therapy	40	36	4
York Manor Nursing Home	54	51	2
Zarrow Pointe	24	21	3
Total	17,818	15,565	1,878

** Recovered case: is not deceased and 14 days after symptom onset/specimen collection. Please note that the definition for recovered was changed starting May 4, 2021 due to incomplete data on hospitalizations which may result in an inaccurate estimation of the active cases.

ACKNOWLEDGEMENT

The weekly report is made by possible through the efforts of county and city public health and healthcare professionals.

.....

NOTES

Every effort is made to ensure accuracy and the data is up-to-date for the time period reported.

DISCLAIMER

The purpose of publishing aggregated statistical COVID-19 data through the OSDH Dashboard, the Executive Order Report, and the Weekly Epidemiology and Surveillance Report is to support the needs of the general public in receiving important and necessary information regarding the state of the health and safety of the citizens of Oklahoma. These resources may be used only for statistical purposes and may not be used in any way that would determine the identity of any reported cases.