OKLAHOMA COVID-19 WEEKLY REPORT

Weekly Epidemiology and Surveillance Report March 13 - 19, 2022



PURPOSE To provide up-to-date weekly epidemiological data on COVID-19 in Oklahoma.

WEEKLY SUMMARY FOR MARCH 13-19, 2022

| Cases ¹ | |
|---------------------------------------|-----------|
| Previously Reported Cases | 1,029,635 |
| New Cases week of March 13 – March 19 | 459 |
| Total Cumulative Cases | 1,031,448 |
| Deaths ² | |
| Previously Reported Deaths | 13,730 |
| Newly Reported Deaths | 159 |
| Total Deaths | 13,889 |

^{1.} Weekly case total is based on the number of cases with a symptom onset/specimen collection date in the given time frame. The cumulative total includes new cases as well as older cases identified as a result of delayed reported.

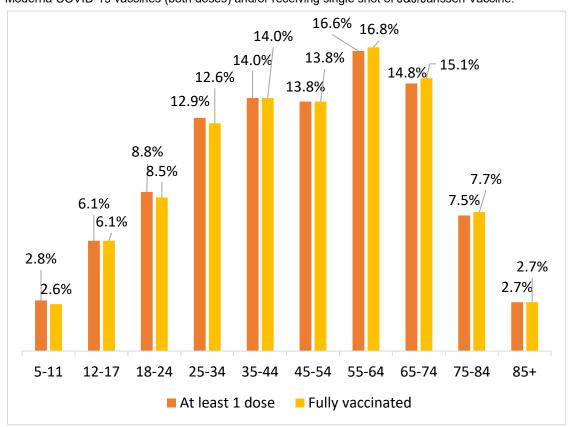
2. Newly reported deaths had dates of death ranging from Oct. 2021 to Mar. 2022 with the majority occurring in Feb. 2022. Please refer to the graph on page 9 which shows when newly reported deaths occurred.

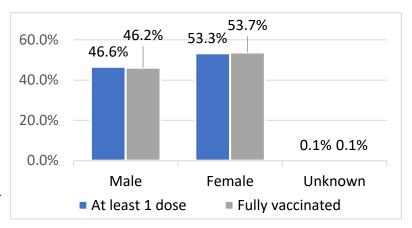
COVID- 19 VACCINE DATA BY TOTAL AND KEY METRICS¹

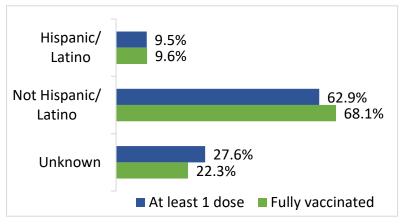
| | March 16-22 | Total Number |
|-------------------------------|-------------|--------------|
| Doses Administered | 12,183 | 4,694,927 |
| At least 1 dose ² | 3,413 | 2,203,293 |
| Fully vaccinated ³ | 3,560 | 1,863,225 |

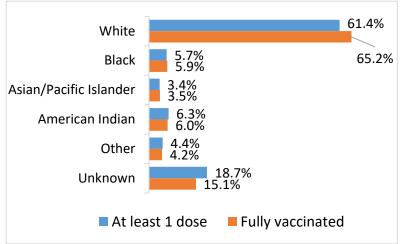
1. Doses administered amount does not include doses administered by federal entities in Oklahoma.

- 2. At least one does refers to individuals (ages 5 years+) receiving Pfizer and Moderna COVID-19 vaccines and/or receiving single shot of J&J/Janssen Vaccine.
- 3. Fully vaccinated refers to individuals (ages 5 years+) fully vaccinated after receiving either Pfizer and/or Moderna COVID-19 vaccines (both doses) and/or receiving single shot of J&J/Janssen Vaccine.







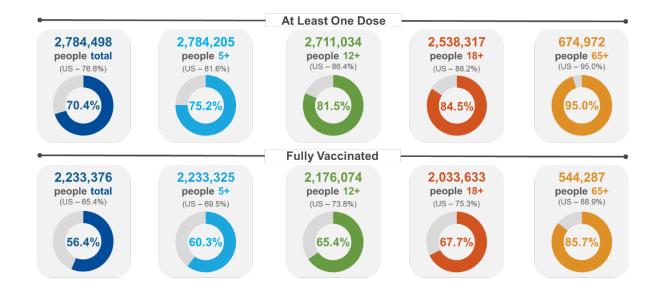


Source: COVID-19 Vaccination Reporting Specification Dataset Oklahoma State Immunization
Information System (OSIIS). Data reflect information entered as of 11:59PM 3/22/2022. <u>Data does not include doses administered by federal entities in Oklahoma</u>

COVID-19 VACCINATIONS IN OKLAHOMA - FEDERAL AND STATE, AS OF MARCH 22, 2022

| | Count* | Adult Rate per 100K |
|--|-----------|---------------------|
| Total Doses Administered | 5,770,476 | 176,549 |
| Additional doses (booster/3rd) Administered | 820,579 | na |

^{*}Includes state and federal administered doses.



Percent of 5+ Population with At Least 1 Dose-Oklahoma Counties

| County | At Least 1 Dose (%) | County | At Least 1 Dose (%) | County | At Least 1 Dose (%) | County | At Least 1 Dose (%) | County | At Least 1 Dose (%) |
|-----------|------------------------|----------|------------------------|------------|------------------------|--------------|------------------------|-------------|------------------------|
| Adair | 57.9% | Cotton | 62.5% | Jackson | 67.1% | McIntosh | 65.1% | Roger Mills | 43.9% |
| Alfalfa | 53.1% | Craig | 70.5% | Jefferson | 52.7% | Murray | 54.9% | Rogers | 58.4% |
| Atoka | 43.4% | Creek | 54.2% | Johnston | 53.7% | Muskogee | 70.3% | Seminole | 66.1% |
| Beaver | 39.8% | Custer | 60.9% | Kay | 53.8% | Noble | 77.6% | Sequoyah | 56.3% |
| Beckham | 50.4% | Delaware | 57.0% | Kingfisher | 58.2% | Nowata | 61.3% | Stephens | 60.3% |
| Blaine | 57.3% | Dewey | 30.2% | Kiowa | 63.4% | Okfuskee | 55.6% | Texas | 59.1% |
| Bryan | 54.8% | Ellis | 42.1% | Latimer | 41.3% | Oklahoma | 88.2% | Tillman | 62.4% |
| Caddo | 80.9% | Garfield | 63.3% | LeFlore | 48.6% | Okmulgee | 51.9% | Tulsa | 81.5% |
| Canadian | 77.1% | Garvin | 57.9% | Lincoln | 50.9% | Osage | 44.2% | Wagoner | 60.0% |
| Carter | 57.9% | Grady | 49.1% | Logan | 44.4% | Ottawa | 50.7% | Washington | 59.8% |
| Cherokee | 70.0% | Grant | 52.4% | Love | 54.8% | Pawnee | 61.6% | Washita | 48.9% |
| Choctaw | 44.7% | Greer | 44.3% | Major | 59.4% | Payne | 62.5% | Woods | 51.0% |
| Cimarron | 42.3% | Harmon | 61.1% | Marshall | 58.5% | Pittsburg | 57.1% | Woodward | 46.4% |
| Cleveland | 74.1% | Harper | 53.6% | Mayes | 57.0% | Pontotoc | 65.5% | | |
| Coal | 49.7% | Haskell | 50.6% | McClain | 61.0% | Pottawatomie | 64.3% | | |
| Comanche | 79.2% | Hughes | 56.6% | McCurtain | 46.0% | Pushmataha | 43.1% | | |

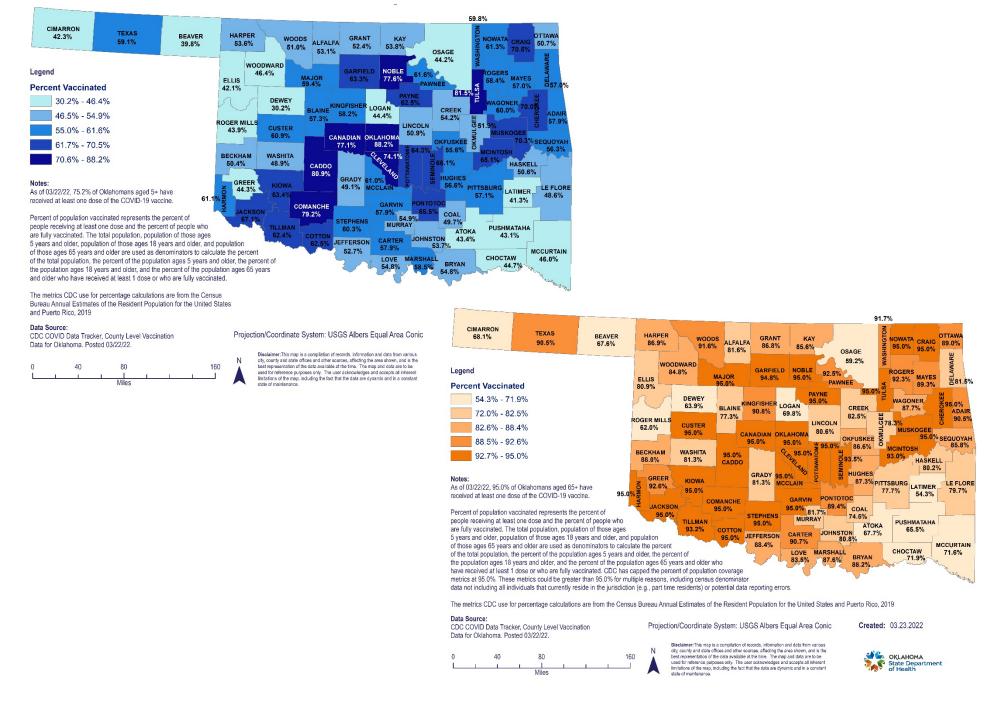
Source: CDC COVID Data Tracker - COVID-19 Vaccinations in the United States and COVID-19 Integrated County View. Posted: 3/22/2022

STATE ADMINISTERED COVID- 19 VACCINATION DEMOGRAPHICS*

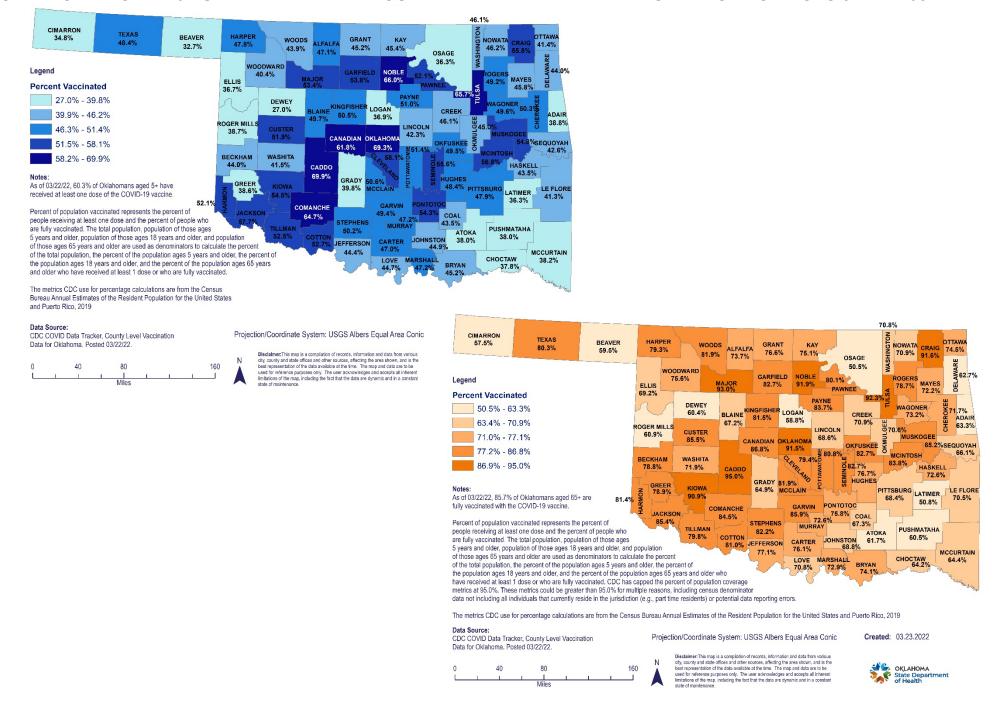
| | | Total Population | People who received | People who are fully vaccinated |
|-----------|------------------------|-------------------|---------------------|---------------------------------|
| | | ≥5 years of age | at least 1 dose | |
| Oklahoma | | 3,727,267 | 2,203,293 (59.1%) | 1,863,225 (50.0%) |
| Gender | | | | |
| | Male | 1,841,326 (49.4%) | 1,025,728 (55.7%) | 859,866 (46.7%) |
| | Female | 1,885,941 (50.6%) | 1,174,527 (62.3%) | 1,001,429 (53.1%) |
| | Unknown | | 3,038 | 1,930 |
| Age group | | | | |
| | 5-11 | 376,571 (10.1%) | 62,027 (16.5%) | 49,052 (13.0%) |
| | 12-17 | 323,433 (8.7%) | 133,463 (41.3%) | 113,570 (35.1%) |
| | 18-24 | 381,974 (10.2%) | 194,007 (50.8%) | 157,763 (41.3%) |
| | 25-34 | 545,036 (14.6%) | 285,162 (52.3%) | 234,989 (43.1%) |
| | 35-44 | 505,948 (13.6%) | 308,149 (60.9%) | 260,010 (51.4%) |
| | 45-54 | 451,176 (12.1%) | 303,051 (67.2%) | 257,805 (57.1%) |
| | 55-64 | 489,970 (13.1%) | 365,518 (74.6%) | 313,081 (63.9%) |
| | 65-74 | 380,547 (10.2%) | 325,932 (85.6%) | 281,823 (74.1%) |
| | 75-84 | 197,625 (5.3%) | 166,154 (84.1%) | 143,963 (72.8%) |
| | 85+ | 74,987 (2.0%) | 59,675 (79.6%) | 51,145 (68.2%) |
| Race | | | | |
| | White | 2,889,695 (77.5%) | 1,351,814 (46.8%) | 1,215,136 (42.1%) |
| | Black | 330,151 (8.9%) | 125,894 (38.1%) | 109,550 (33.2%) |
| | Asian/PI | 107,435 (2.9%) | 75,728 (70.5%) | 65,872 (61.3%) |
| | American Indian | 399,986 (10.7%) | 139,439 (34.9%) | 112,162 (28.0%) |
| | Other | - | 97,859 | 78,796 |
| | Unknown | - | 412,559 | 281,709 |
| Ethnicity | | | | |
| - | Hispanic or Latino | 403,212 (10.8%) | 209,110 (51.9%) | 178,941 (44.4%) |
| | Not Hispanic or Latino | 3,324,055 (89.2%) | 1,385,760 (41.7%) | 1,268,474 (38.2%) |
| | Unknown | - | 2,203,293 (59.1%) | 1,863,225 (50.0%) |

Note: Fully vaccinated refers to individuals (ages 5 years+) completing series after receiving either Pfizer and/or Moderna COVID-19 vaccines (both doses) and/or receiving single shot of J&J/Janssen Vaccine. Data Source: 1. Vintage 2020 bridged-race postcensal population estimates files contain estimates of the resident population of the United States as of April 1, 2010 - July 1, 2020 (based on the 2010 census). Released by the National Center for Health Statistics (NCHS) 2. Vaccination Reporting Specification (CVRS) Dataset - Oklahoma State Immunization Information System (OSIIS); Data reflect information entered as of 11:59PM 03/22/2022. *Data does not include doses administered by federal entities in Oklahoma.

OKLAHOMA COVID-19 AT LEAST 1 DOSE COUNTY LEVEL VACCINE ADMINISTRATION FOR AGES 5+ AND 65+

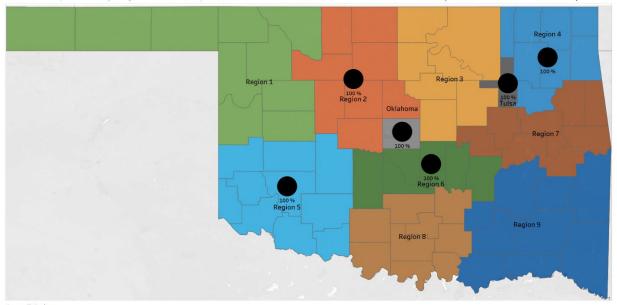


OKLAHOMA COVID-19 FULLY VACCINATED COUNTY LEVEL VACCINE ADMINISTRATION FOR AGES 5+ AND 65+



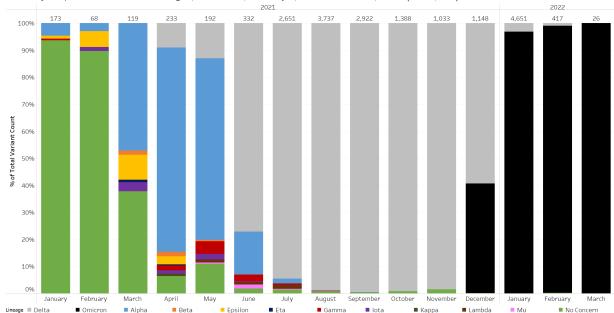
COVID-19 VARIANT STRAINS SEQUENCED*

Variant Proportions by Region, Dates of Specimen Collection: March 4, 2022 - March 13, 2022, (N=14; Omicron n=14, 100 %):



*No results for sequenced specimens collected between 2/16-2/25 were available at the time of this report for regions 1, 3, 7, 8, and 9.

Monthly Proportion of Variant Lineages, Oklahoma, January 1, 2021 - March 22, 2022 (N=19,090)



Note: Data presented represent samples sequenced by the Oklahoma Public Health Lab (PHL) or other Reference Labs that reported the results to the OSDH. The PHL sequences all samples which are received and that meet necessary sample collection and specimen quality requirements. As additional samples are sequenced, these percentages may change.

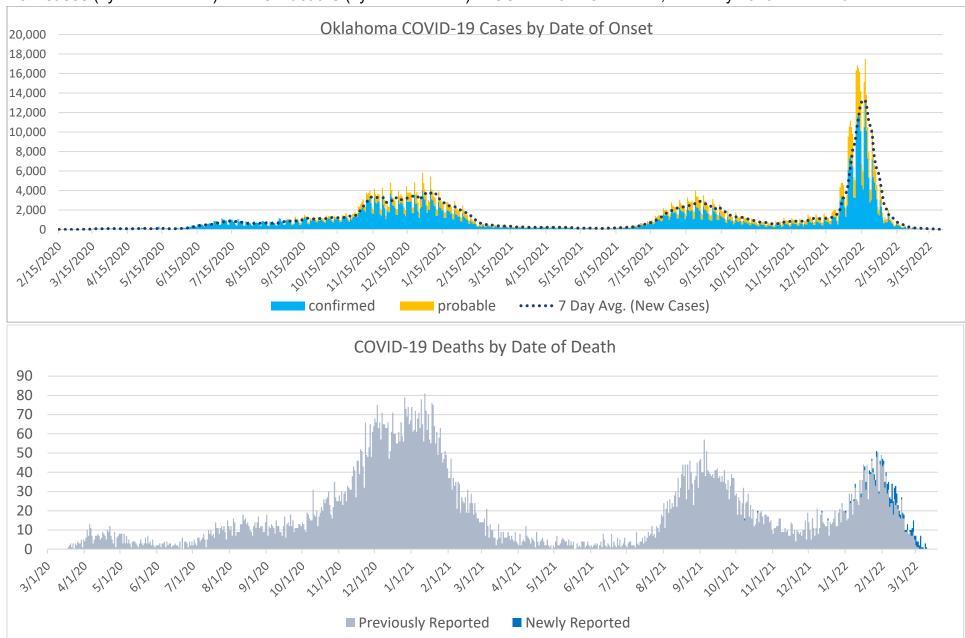
DISTRIBUTION OF RECENT COVID-19 HOSPITAL ADMISSIONS BY VACCINATION STATUS AND AGE GROUP AS OF MARCH 22, 2022⁺

| | | Hospital Admissions | Percentage within | Percentage of |
|------------------------|------------|------------------------|-----------------------------|------------------------|
| Vaccination Status | Age Group | in the last 30 days*** | Vaccination Status Category | Total Hospitalizations |
| Non-Vaccinated | Under 1- 4 | 1 | 0.7% | 0.5% |
| | 5-17 | 0 | 0.0% | 0.0% |
| | 18-35 | 8 | 5.9% | 4.0% |
| | 36-49 | 14 | 10.4% | 7.0% |
| | 50-64 | 34 | 25.2% | 17.0% |
| | 65+ | 75 | 55.6% | 37.5% |
| | Unknown | 3 | 2.2% | 1.5% |
| | Total | 135 | 100.0% | 67.5% |
| Fully Vaccinated* | 5-17 | 1 | 2.1% | 0.5% |
| | 18-35 | 6 | 12.8% | 3.0% |
| | 36-49 | 0 | 0.0% | 0.0% |
| | 50-64 | 15 | 31.9% | 7.5% |
| | 65+ | 25 | 53.2% | 12.5% |
| | Unknown | 0 | 0.0% | 0.0% |
| | Total | 47 | 100.0% | 23.5% |
| Partially Vaccinated** | 5-17 | 0 | 0.0% | 0.0% |
| | 18-35 | 0 | 0.0% | 0.0% |
| | 36-49 | 1 | 5.6% | 0.5% |
| | 50-64 | 2 | 11.1% | 1.0% |
| | 65+ | 15 | 83.3% | 7.5% |
| | Unknown | 0 | 0.0% | 0.0% |
| | Total | 18 | 100.0% | 9.0% |
| Total Hospitalizations | | | 200 | |

^{*}Data are preliminary and subject to change as more information is gathered, reviewed and quality assurance procedures are applied. The information presented in the table above (hospital admissions by vaccination status) will be limited to cases reported two (2) weeks prior allowing for additional review and quality assurance checks to be applied. *Fully Vaccinated Vaccine breakthrough cases are defined as an individual with a COVID-19 positive laboratory results (PCR/Antigen) and documentation of COVID-19 vaccination that meets the definition of fully vaccinated. (Individuals are considered fully vaccinated ≥2 weeks after receiving the last dose in the COVID-19 vaccine series.) **Partially Vaccinated Vaccine breakthrough cases is defined as an individual with a COVID-19 the first dose in a 2-dose COVID-19 vaccine series.) ***Numbers based on hospital admission date within the past 30 days as reported in the OSDH PHIDDO system.

CASES AND DEATHS

New cases (by date of onset) and new deaths (by date of death) of COVID-19 in Oklahoma, February 2020–March 2022



Please note the different axes for new cases (top—from 0 to 20,000 for new cases) and new deaths (bottom—from 0 to 90 for new deaths). Additionally, a 7-day lag has been applied to the COVID-19 case trend line based on information.

DEMOGRAPHIC INFORMATION FOR 2022 CASES AS OF MARCH 23, 2022

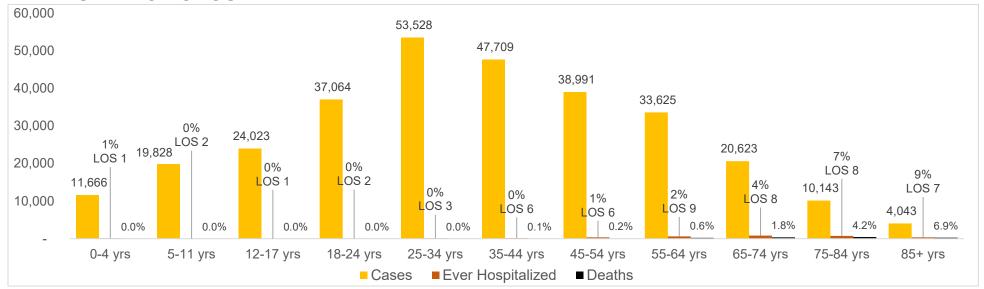
| | Case | | | aths | 2022 Incidence Rate ² | 2022 Mortality Rate | |
|----------------------------------|---------|------------------------|-----|---------------------|-------------------------------------|------------------------|--|
| | | count (%) ¹ | | nt (%) ¹ | | | |
| Oklahoma | 301,2 | 91 | 1, | 416 | 7,569.5 | 0.5 35.6 | |
| Gender | | | | | | | |
| Male | 133,431 | (44.3) | 807 | (57.0) | 6,770.1 | 40.9 | |
| Female | 167,860 | (55.7) | 609 | (43.0) | 8,353.6 | 30.3 | |
| Unknown | 0 | (0.0) | 0 | (0.0) | | | |
| Age group | | | | | | | |
| Under 1- 4 | 11,666 | (3.9) | 1 | (0.1) | 4,601.7 | 0.4 | |
| 5-11 | 19,828 | (6.6) | 0 | (0.0) | 5,265.4 | 0.0 | |
| 12-17 | 24,021 | (8.0) | 0 | (0.0) | 7,427.5 | 0.0 | |
| 18-24 | 37,062 | (12.3) | 2 | (0.1) | 9,703.3 | 0.5 | |
| 25-34 | 53,524 | (17.8) | 12 | (8.0) | 9,821.0 | 2.2 | |
| 35-44 | 47,705 | (15.8) | 35 | (2.5) | 9,429.6 | 6.9 | |
| 45-54 | 38,985 | (12.9) | 84 | (5.9) | 8,642.1 | 18.6 | |
| 55-64 | 33,617 | (11.2) | 210 | (14.8) | 6,862.7 | 42.9 | |
| 65-74 | 20,615 | (6.8) | 370 | (26.1) | 5,419.3 | 97.2 | |
| 75-84 | 10,143 | (3.4) | 422 | (29.8) | 5,132.4 | 213.5 | |
| 85+ | 4,042 | (1.3) | 280 | (19.8) | 5,391.6 | 373.4 | |
| Unknown | 83 | (0.0) | 0 | (0.0) | · | | |
| Race | | , , | | | | | |
| American Indian or Alaska Native | 33,962 | (11.3) | 67 | (4.7) | 8,887.8 | 17.5 | |
| Asian or Pacific Islander | 3,819 | (1.3) | 9 | (0.6) | 3,629.6 | 8.6 | |
| Black or African American | 16,664 | (5.5) | 48 | (3.4) | 5,372.2 | 15.5 | |
| At Least 2 or More Races | 927 | (0.3) | 1 | (0.1) | , 360.1 | 0.4 | |
| White | 138,035 | (45.8) | 820 | (57.9) | 4,718.8 | 28.0 | |
| Unknown/Other | 107,884 | (35.8) | 471 | (33.3) | , | | |
| Ethnicity | | . , | | . , | | | |
| Hispanic or Latino | 17,787 | (5.9) | 24 | (1.7) | 3,930.9 | 5.3 | |
| Not Hispanic or Latino | 152,310 | (50.6) | 741 | (52.3) | 4,317.4 | 21.0 | |
| Unknown/Other | 131,194 | (43.5) | 651 | (46.0) | , | - | |

^{1.} Percentages may not add up to 100 due to rounding. 2. Rate per 100,000 population based on 2020 Census Population data.

NEW CASES, HOSPITALIZATIONS, AND DEATHS BY AGE GROUP FOR WEEK OF MAR 13-19

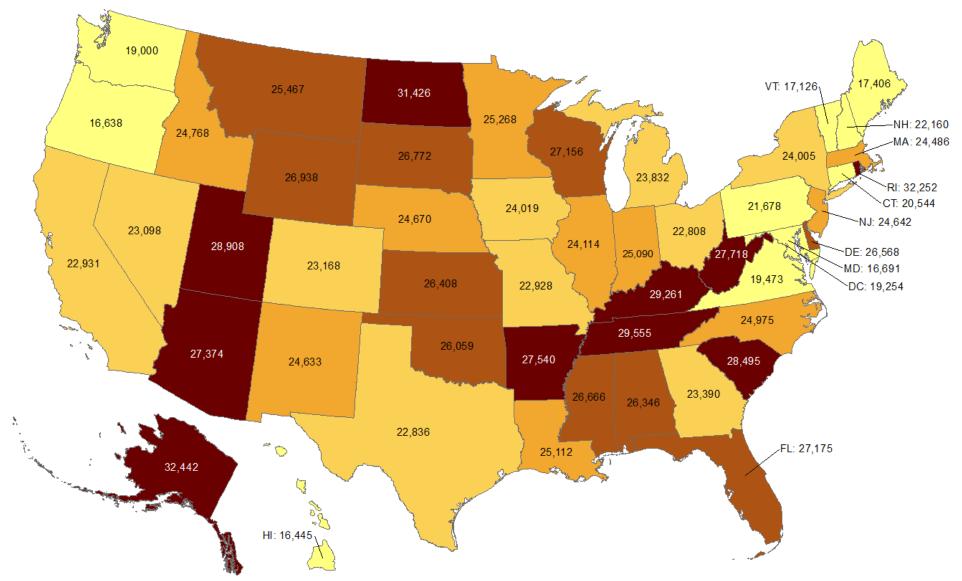
| Age group | Percentage of Population Fully Vaccinated | New Cases (%) | New Hospitalizations Reported (%) | New Deaths Confirmed (%) |
|------------|---|---------------|--------------------------------------|-----------------------------|
| Under 1- 4 | - | 27 (5.9%) | 0 (0.0%) | 1 (0.6%) |
| 5-11 | 13.0% | 19 (4.1%) | 0 (0.0%) | 0 (0.0%) |
| 12-17 | 35.1% | 13 (2.8%) | -2 | 0 (0.0%) |
| 18-24 | 41.3% | 31 (6.8%) | 0 (0.0%) | 2 (1.3%) |
| 25-34 | 43.1% | 61 (13.3%) | -2 | 1 (0.6%) |
| 35-44 | 51.4% | 49 (10.7%) | 1 (3.0%) | 3 (1.9%) |
| 45-54 | 57.1% | 50 (10.9%) | -3 | 9 (5.7%) |
| 55-64 | 63.9% | 86 (18.7%) | 10 (30.3%) | 34 (21.4%) |
| 65-74 | 74.1% | 63 (13.7%) | 8 (24.2%) | 40 (25.2%) |
| 75-84 | 72.8% | 36 (7.8%) | 2 (6.1%) | 30 (18.9%) |
| 85+ | 68.2% | 24 (5.2%) | 12 (36.4%) | 39 (24.5%) |
| Unknown | - | 0 | 0 | 0 |

2022 CASES, PERCENT HOSPITALIZED, AVERAGE LENGTH OF STAY (JANUARY 2022 CASES) AND DEATHS BY AGE GROUP



OKLAHOMA IN COMPARISON Cumulative incidence of reported COVID-19 cases

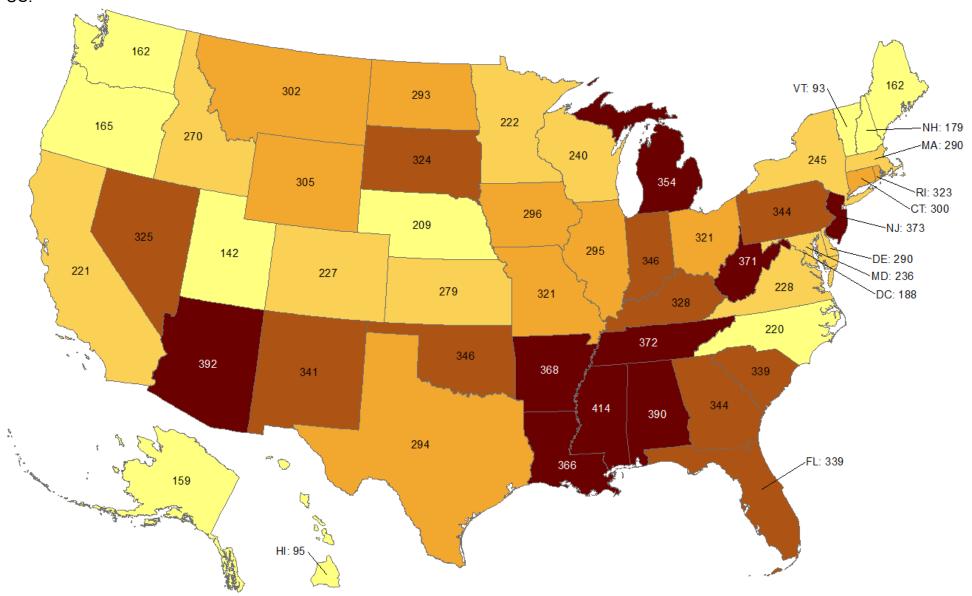
Oklahoma ranks 19 (out of all States and DC) in the cumulative incidence (per 100,000 persons) of reported COVID-19 cases in the US.



Data from CDC. Available at https://www.cdc.gov/covid-data-tracker/index.html Data as of March 22, 2022

Cumulative death rate of reported COVID-19 cases

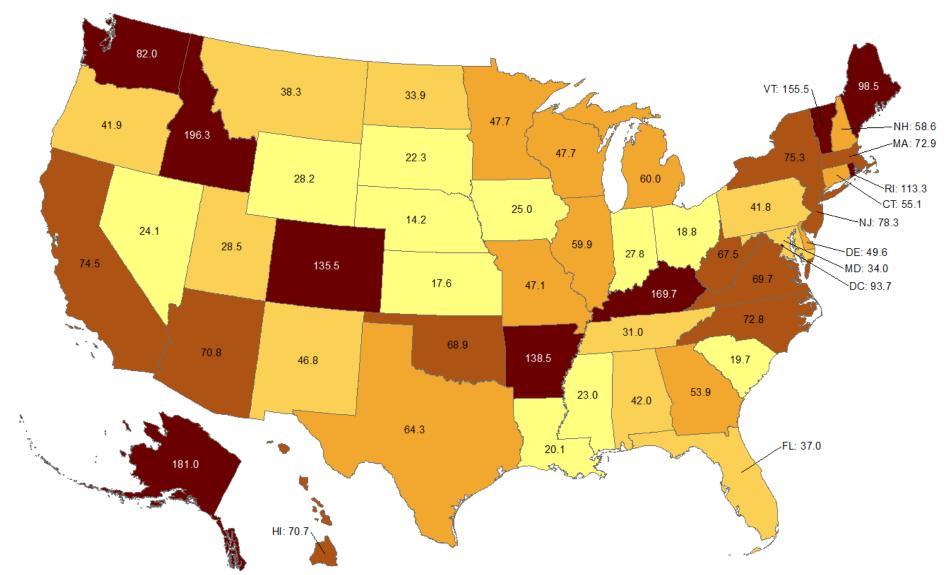
Oklahoma ranks 10 (out of all States and DC) in the cumulative death rate (per 100,000 persons) of reported COVID-19 cases in the US.



Data from CDC. Available at https://www.cdc.gov/covid-data-tracker/index.html Data as of March 22, 2022

Cumulative incidence of reported COVID-19 cases in last 7 days

Oklahoma ranks 19 (out of all States and DC) in the cumulative incidence (per 100,000 persons) of reported COVID-19 cases in the last 7 days.

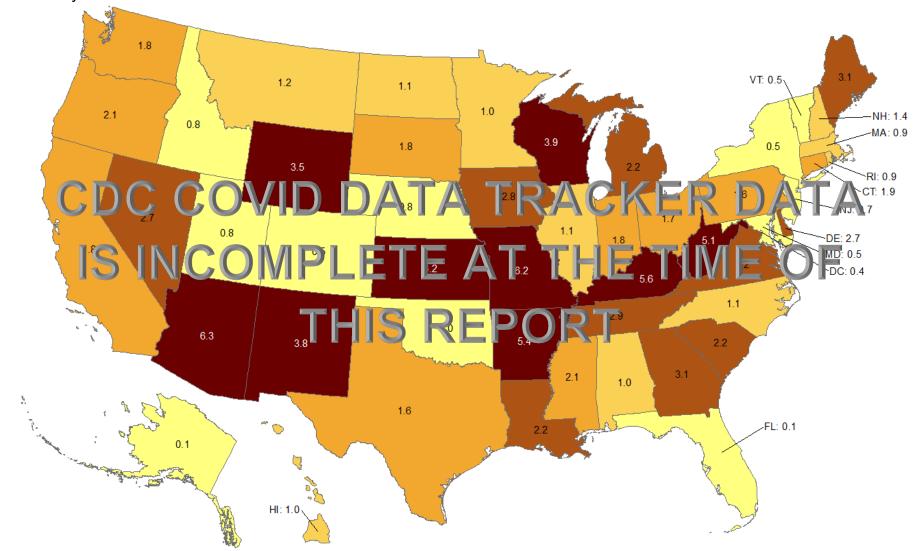


Data from CDC. Available at https://www.cdc.gov/covid-data-tracker/index.html Data as of March 22, 2022

NOTE: Totals per 100,000 people in the last 7 days are calculated as the 7-day moving average of new cases or deaths (March 22, 2022 + 6 preceding days divided by 7) per 100,000 people using the U.S. Census Bureau, 2019.

Cumulative death rate of reported COVID-19 cases in last 7 days

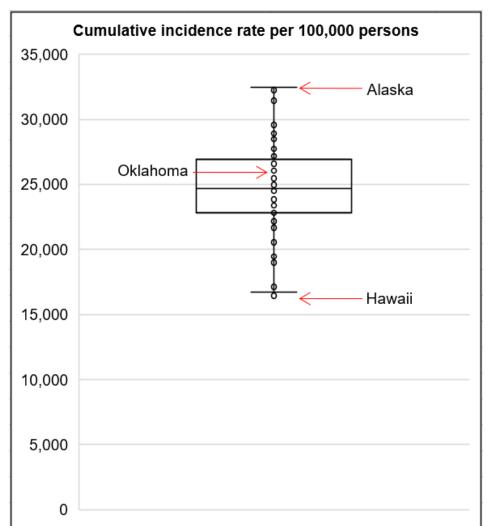
Oklahoma ranks **NA** (out of all States and DC) in the cumulative death rate (per 100,000 persons) of reported COVID-19 cases in the last 7 days.

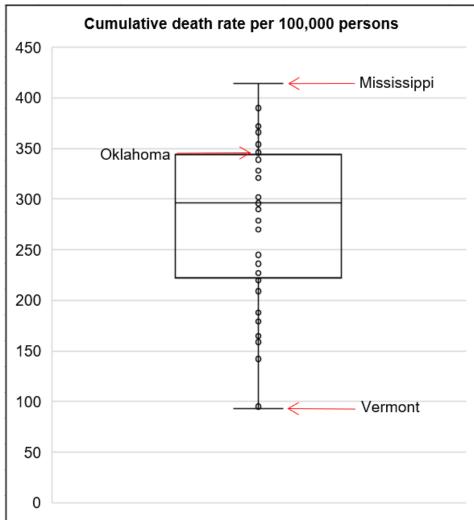


Data from CDC. Available at https://www.cdc.gov/covid-data-tracker/index.html: Data as of March 22, 2022

NOTE: Totals per 100,000 people in the last 7 days are calculated as the 7-day moving average of new cases or deaths (March 22, 2022 + 6 preceding days divided by 7) per 100,000 people using the U.S. Census Bureau, 2019.

Cumulative incidence and cumulative death rate of reported COVID-19 cases





Interpretation: Oklahoma has cumulative incidence rate that is **below the 75**th **percentile** of the US and cumulative death rate that is **above the 75**th **percentile** for the US.

Data from CDC. Available at https://www.cdc.gov/covid-data-tracker/index.html Data as of March 22, 2022

OKLAHOMA EXCESS DEATH ANALYSIS

- + indicates observed count above threshold
- g Predicted number of deaths from all causes
- average expected number of deaths
- upper bound threshold for excess deaths

Weekly number of deaths (from all causes)

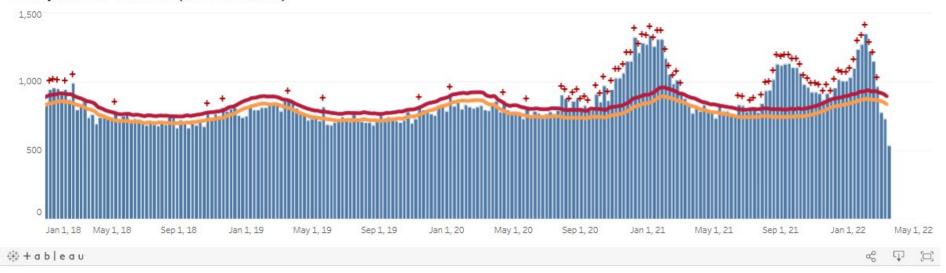


Figure notes: Contains data up to the week-ending date of March 12, 2022. Data in recent weeks are incomplete. Only 60% of the death records are submitted to NCHS within 10 days of the date of death, and completeness varies by jurisdiction.

Source: CDC, National Center for Health Statistics, https://www.cdc.gov/nchs/nvss/vsrr/covid19/excess deaths.htm#dashboard, March 23, 2022 10 AM

COVID-19 LONG TERM CARE FACILITY CASES, Week Ending 3/6/22

| Provider Name | County | | Resident Cases | Staff Cases |
|--|------------|-----|----------------|-------------|
| ACCEL AT CRYSTAL PARK | Oklahoma | | | |
| ADA CARE CENTER | Pontotoc | 44 | 0 | 0 |
| AMBASSADOR MANOR NURSING CENTER | Tulsa | 111 | 1 | 0 |
| ANADARKO NURSING & REHAB | Caddo | 61 | 0 | 0 |
| ANTLERS MANOR | Pushmataha | 36 | 0 | 0 |
| ARBOR VILLAGE | Creek | 59 | 0 | 0 |
| ARTESIAN HOME | Murray | 31 | 0 | 0 |
| ASCENSION LIVING VIA CHRISTI VILLAGE PONCA CITY | Kay | 55 | 0 | 0 |
| ASPEN HEALTH AND REHAB | Tulsa | 84 | 0 | 1 |
| ATOKA MANOR | Atoka | 35 | 0 | 0 |
| AYERS NURSING HOME | Kiowa | * | * | * |
| BALLARD NURSING CENTER | Pontotoc | 43 | 0 | 0 |
| BAPTIST VILLAGE OF HUGO | Choctaw | 45 | 0 | 0 |
| BAPTIST VILLAGE OF OKLAHOMA CITY | Oklahoma | 79 | 0 | 0 |
| BAPTIST VILLAGE OF OWASSO | Tulsa | 64 | 0 | 0 |
| BARNSDALL NURSING HOME | Osage | 25 | 0 | 0 |
| BARTLESVILLE HEALTH AND REHABILITATION COMMUNITY | Washington | 61 | 1 | 0 |
| BEACON RIDGE | Creek | 54 | 0 | 0 |
| BEADLES NURSING HOME | Woods | 48 | 2 | 0 |
| BEARE MANOR | Pittsburg | 29 | 0 | 0 |
| BEAVER COUNTY NURSING HOME | Beaver | 37 | 0 | 0 |
| BELL AVENUE NURSING CENTER | Beckham | 46 | 0 | 0 |
| BELLEVUE HEALTH & REHABILITATION CENTER | Oklahoma | 131 | 0 | 0 |
| BETTY ANN NURSING CENTER | Delaware | 54 | 0 | 0 |
| BINGER NURSING AND REHABILITATION | Caddo | 45 | 0 | 0 |
| BLUE RIVER HEALTHCARE, INC | Johnston | 43 | 0 | 0 |
| BOYCE MANOR NURSING HOME | Hughes | 46 | 0 | 0 |
| BRADFORD VILLAGE HEALTHCARE CENTER | Oklahoma | 89 | 0 | 0 |
| BRENTWOOD EXTENDED CARE & REHAB | Muskogee | 57 | 1 | 0 |
| BROADWAY LIVING CENTER | Cleveland | 82 | 0 | 0 |
| BROADWAY MANOR NURSING HOME | Muskogee | 61 | 0 | 0 |
| BROKEN ARROW NURSING HOME, INC | Tulsa | 58 | 0 | 0 |
| BROKEN BOW NURSING HOME | McCurtain | 51 | 0 | 0 |
| BROOKSIDE NURSING CENTER | Marshall | 52 | 0 | 1 |
| BROOKWOOD SKILLED NURSING AND THERAPY | Oklahoma | 98 | 1 | 0 |

| Provider Name | County | Current Census | Resident Cases | Staff Cases |
|--|------------|----------------|----------------|-------------|
| BURFORD MANOR | Murray | 46 | 0 | 0 |
| CALERA MANOR | Bryan | 73 | 0 | 0 |
| CALLAWAY NURSING HOME | Murray | 44 | 0 | 0 |
| CAPITOL HILL SKILLED NURSING AND THERAPY | Oklahoma | 49 | 0 | 0 |
| CARNEGIE NURSING HOME, INC. | Caddo | 26 | 0 | 0 |
| CEARU MEDICAL RESORT | Tulsa | 42 | 0 | 0 |
| CEDAR CREST MANOR | Comanche | 68 | 0 | 0 |
| CEDARCREST CARE CENTER | Tulsa | 56 | 0 | 0 |
| CHANDLER THERAPY & LIVING CENTER LLC | Lincoln | 33 | 1 | 1 |
| CHECOTAH NURSING CENTER | McIntosh | 31 | 0 | 0 |
| CHEROKEE COUNTY NURSING CENTER | Cherokee | 98 | 0 | 0 |
| CHICKASHA NURSING CENTER, INC | Grady | 35 | 0 | 0 |
| CHOCTAW NATION NURSING HOME | Pushmataha | 26 | 0 | 0 |
| CIMARRON NURSING CENTER | Kingfisher | 61 | 0 | 0 |
| CIMARRON POINTE CARE CENTER | Creek | 34 | 0 | 0 |
| CLAREMORE SKILLED NURSING AND THERAPY | Rogers | 73 | 0 | 0 |
| CLEVELAND MANOR NURSING HOME | Pawnee | 42 | 0 | 0 |
| CLINTON THERAPY & LIVING CENTER | Custer | 33 | 0 | 0 |
| COLONIAL MANOR II | Harmon | 38 | 0 | 0 |
| COLONIAL MANOR NURSING HOME, INC | Tulsa | 49 | 0 | 0 |
| COLONIAL PARK MANOR | Okfuskee | 65 | 0 | 1 |
| COLONIAL TERRACE CARE CENTER | Mayes | | 0 | 0 |
| COMMUNITY HEALTH CARE OF GORE | Sequoyah | 41 | 5 | 2 |
| COMMUNITY HEALTH CENTER | Grant | 34 | 0 | 0 |
| CORDELL CHRISTIAN HOME | Washita | 36 | 0 | 0 |
| CORN HERITAGE VILLAGE AND REHAB | Washita | 72 | 0 | 0 |
| CORN HERITAGE VILLAGE AND REHAB OF WEATHERFORD | Custer | 61* | 0* | 0* |
| COTTONWOOD CREEK SKILLED NURSING & THERAPY | Grady | 67 | 0 | 0 |
| COUNTRY CLUB CARE NURSING AND REHABILITATION | Stephens | 52 | 0 | 0 |
| COUNTRYSIDE ESTATES | Muskogee | 59 | 0 | 0 |
| COVENANT LIVING AT INVERNESS | Creek | 24 | 0 | 0 |
| COWETA MANOR NURSING HOME | Wagoner | 55 | 0 | 0 |
| CROSS TIMBERS NURSING AND REHABILITATION | Oklahoma | 86 | 0 | 0 |
| DR W F & MADA DUNAWAY MANOR | Texas | 40 | 0 | 0 |
| DRUMRIGHT NURSING HOME | Creek | 36 | 0 | 0 |
| EASTGATE VILLAGE RETIREMENT CENTER | Muskogee | 73 | 0 | 1 |
| EASTWOOD MANOR | Ottawa | 38 | 0 | 0 |
| EDMOND HEALTH CARE CENTER | Oklahoma | 63 | 0 | 0 |

| Provider Name | County | Current Census | Resident Cases | Staff Cases |
|---|------------|----------------|----------------|-------------|
| EL RENO POST-ACUTE REHABILITATION CENTER | Canadian | 36 | 0 | 0 |
| ELK CITY NURSING AND REHABILITATION CENTER | Beckham | 48 | 1 | 1 |
| ELK CROSSING | Stephens | 71 | 0 | 0 |
| ELMBROOK HOME | Carter | 56 | 0 | 0 |
| ELMWOOD MANOR NURSING HOME | Seminole | 37 | 0 | 0 |
| EMERALD CARE CENTER CLAREMORE | Rogers | 115 | 0 | 0 |
| EMERALD CARE CENTER MIDWEST | Oklahoma | | | |
| EMERALD CARE CENTER SOUTHWEST LLC | Oklahoma | 59* | 0* | 0* |
| EMERALD CARE CENTER TULSA | Tulsa | 64 | 0 | 0 |
| ENGLISH VILLAGE SKILLED NURSING AND THERAPY | Jackson | 59 | 0 | 0 |
| ENID SENIOR CARE | Garfield | 55 | 0 | 0 |
| EPWORTH VILLA HEALTH SERVICES | Oklahoma | 73 | 0 | 0 |
| EUFAULA MANOR NURSING AND REHABILITATION CENTER | McIntosh | 50 | 0 | 0 |
| FAIRFAX MANOR | Osage | 22 | 0 | 0 |
| FAIRMONT SKILLED NURSING AND THERAPY | Oklahoma | 100 | 0 | 0 |
| FAIRVIEW FELLOWSHIP HOME FOR SENIOR CITIZENS, INC | Major | 55* | 0* | 0* |
| FAMILY CARE CENTER OF KINGSTON | Marshall | | | |
| FIRST SHAMROCK CARE CENTER | Kingfisher | 32 | 1 | 1 |
| FOREST HILLS CARE AND REHABILITATION CENTER | Tulsa | 98 | 0 | 0 |
| FORREST MANOR NURSING CENTER | Washington | 58 | 0 | 0 |
| FORT GIBSON NURSING HOME | Muskogee | 43 | 0 | 0 |
| FOUNTAIN VIEW MANOR, INC | Okmulgee | 73 | 0 | 0 |
| FOUR SEASONS REHABILITATION & CARE | Bryan | 51 | 0 | 0 |
| FRANCISCAN VILLA | Tulsa | 74 | 0 | 0 |
| GARLAND ROAD NURSING & REHAB CENTER | Garfield | 98 | 0 | 0 |
| GLENHAVEN RETIREMENT VILLAGE | Grady | 52 | 0 | 0 |
| GLENWOOD SKILLED NURSING AND THERAPY | Tulsa | 68 | 0 | 0 |
| GOLDEN AGE NURSING HOME OF GUTHRIE, LLC | Logan | 94 | 0 | 0 |
| GOLDEN OAKS VILLAGE | Garfield | 67 | 0 | 0 |
| GRACE SKILLED AND NURSING THERAPY NORMAN | Cleveland | 87 | 1 | 0 |
| GRACE SKILLED NURSING AND THERAPY JENKS | Tulsa | 116 | 0 | 1 |
| GRACEWOOD HEALTH & REHAB | Tulsa | 56 | 0 | 0 |
| GRAN GRANS PLACE | Canadian | 32 | 0 | 0 |
| GRAND LAKE VILLA | Delaware | 60 | 0 | 0 |
| GREEN COUNTRY CARE CENTER | Tulsa | 77 | 0 | 0 |
| GREENBRIER NURSING HOME | Garfield | 100 | 0 | 0 |
| GREGSTON NURSING HOME, INC. | Stephens | 54 | 0 | 0 |
| GROVE NURSING CENTER | Delaware | 52 | 0 | 0 |

| Provider Name | County | Current Census | Resident Cases | Staff Cases |
|--|--------------|----------------|----------------|-------------|
| HARRAH NURSING CENTER | Oklahoma | 63 | 0 | 0 |
| HASKELL CARE CENTER | Muskogee | 38 | 0 | 0 |
| HASKELL COUNTY NURSING CENTER, INC | Haskell | 60 | 0 | 0 |
| HEARTSWORTH CENTER FOR NURSING & REHABILITATION | Craig | 70 | 0 | 0 |
| HEAVENER NURSING & REHAB | Le Flore | 65 | 0 | 0 |
| HENNESSEY NURSING & REHAB | Kingfisher | 31 | 1 | 0 |
| HENRYETTA COMMUNITY SKILLED HEALTHCARE & REHAB | Okmulgee | 31 | 0 | 0 |
| HENSLEY NURSING & REHAB | Beckham | 32 | 0 | 0 |
| HERITAGE AT BRANDON PLACE HEALTH & REHABILITATION | Oklahoma | 65 | 0 | 0 |
| HERITAGE HILLS LIVING & REHABILITATION CENTER | Pittsburg | 59 | 0 | 0 |
| HERITAGE MANOR | Oklahoma | 52 | 0 | 0 |
| HERITAGE PARK | Oklahoma | 48 | 0 | 0 |
| HERITAGE SKILLED NURSING AND THERAPY | Pottawatomie | 63 | 8 | 1 |
| HERITAGE VILLA NURSING CENTER | Washington | 63 | 0 | 0 |
| HERITAGE VILLAGE NURSING HOME | Hughes | 60 | 0 | 0 |
| HIGHER CALL NURSING CENTER | Ottawa | * | * | * |
| HIGHLAND PARK HEALTH CARE | Okmulgee | 64 | 0 | 0 |
| HILL NURSING HOME, INC. | McCurtain | 32 | 0 | 0 |
| HILLCREST MANOR NURSING CENTER | Kay | 40 | 0 | 0 |
| HOBART NURSING & REHAB | Kiowa | 33 | 0 | 0 |
| HOLIDAY HEIGHTS HEALTHCARE | Cleveland | 40 | 0 | 0 |
| HOMESTEAD OF HUGO | Choctaw | 49 | 0 | 0 |
| IGNITE MEDICAL RESORT ADAMS PARC | Washington | 52 | 0 | 0 |
| IGNITE MEDICAL RESORT NORMAN, LLC | Cleveland | 41 | 0 | 0 |
| IGNITE MEDICAL RESORT OKC, LLC | Oklahoma | 71 | 0 | 0 |
| JAN FRANCES CARE CENTER | Pontotoc | 38 | 0 | 0 |
| KINGWOOD SKILLED NURSING AND THERAPY | Oklahoma | 59 | 1 | 0 |
| LAKE COUNTRY NURSING CENTER | Love | 50 | 0 | 0 |
| LAKELAND MANOR, INC | Carter | 36 | 0 | 0 |
| LAKEVIEW NURSING & REHAB | McIntosh | 50 | 0 | 0 |
| LANDMARK OF MIDWEST CITY REHABILITATION AND NURSIN | Oklahoma | 64 | 0 | 0 |
| LANE NURSING & VENTILATOR CARE | Rogers | 36 | 0 | 0 |
| LATIMER NURSING HOME | Latimer | 27 | 0 | 0 |
| LEISURE VILLAGE HEALTH CARE CENTER | Tulsa | 74 | 0 | 0 |
| LEXINGTON NURSING HOME, INC. | Cleveland | 47 | 0 | 1 |
| LINDSAY NURSING & REHAB | Garvin | 38 | 0 | 0 |
| LINWOOD VILLAGE NURSING & RETIREMENT APTS | Payne | 38 | 0 | 0 |
| MAGNOLIA CREEK SKILLED NURSING AND THERAPY | Jackson | 80 | 0 | 0 |

| Provider Name | County | Current Census | Resident Cases | Staff Cases |
|--|--------------|----------------|----------------|-------------|
| MANGUM SKILLED NURSING AND THERAPY | Greer | 38 | 1 | 0 |
| MAPLE HEALTHCARE AND REHAB | Ottawa | 14 | 0 | 0 |
| MAPLE LAWN NURSING AND REHABILITATION | Blaine | 37 | 1 | 0 |
| MAPLEWOOD CARE CENTER | Tulsa | 124 | 0 | 0 |
| MARLOW NURSING & REHAB | Stephens | 26 | 0 | 0 |
| MCALESTER NURSING & REHAB | Pittsburg | 39 | 0 | 0 |
| MCLOUD NURSING CENTER | Pottawatomie | 49 | 0 | 0 |
| MCMAHON-TOMLINSON NURSING CENTER | Comanche | 79 | 0 | 0 |
| MEADOWBROOK NURSING CENTER | Mayes | 29 | 0 | 0 |
| MEADOWLAKE ESTATES | Cleveland | 110 | 0 | 0 |
| MEDICAL PARK WEST REHABILITATION & SKILLED CARE | Cleveland | 90 | 0 | 0 |
| MEDICALODGES DEWEY | Washington | 35 | 0 | 0 |
| MEEKER NURSING CENTER | Lincoln | 38 | 0 | 0 |
| MEMORIAL HEIGHTS NURSING CENTER | McCurtain | 50 | 0 | 0 |
| MEMORIAL NURSING CENTER | Tillman | 22 | 0 | 0 |
| MEMORY CARE CENTER AT EMERALD | Rogers | 58 | 0 | 0 |
| MERIDIAN NURSING HOME | Stephens | 34 | 0 | 0 |
| MIAMI NURSING CENTER, LLC | Ottawa | 60 | 0 | 0 |
| MID-DEL SKILLED NURSING AND THERAPY | Oklahoma | 38 | 0 | 0 |
| MITCHELL MANOR | Pittsburg | 63 | 0 | 0 |
| MONROE MANOR | Delaware | 40 | 0 | 0 |
| MONTEREAU, INC | Tulsa | 67 | 0 | 0 |
| MONTEVISTA REHABILITATION AND SKILLED | Comanche | 90 | 0 | 0 |
| MOORELAND HERITAGE MANOR | Woodward | 29 | 0 | 0 |
| MUSCOGEE (CREEK) NATION SKILLED NURSING FACILITY | Okmulgee | | | |
| MUSKOGEE NURSING CENTER | Muskogee | 36 | 0 | 0 |
| NEW HOPE RETIREMENT & CARE CENTER | Pittsburg | * | 0* | 0* |
| NOBLE HEALTH CARE CENTER | Cleveland | 90 | 0 | 0 |
| NORTH COUNTY CENTER FOR NURSING AND REHABILITATION | Tulsa | 38 | 0 | 1 |
| NORTH WINDS LIVING CENTER | Oklahoma | 21 | 0 | 0 |
| NORTHWEST NURSING CENTER | Oklahoma | 57 | 0 | 0 |
| NOWATA NURSING CENTER | Nowata | 30 | 0 | 0 |
| OAK HILLS LIVING CENTER | Oklahoma | 97 | 0 | 0 |
| OAKRIDGE NURSING CENTER | Bryan | 49 | 0 | 1 |
| OK VETERANS CENTER, TALIHINA | Latimer | * | * | * |
| OKEMAH CARE CENTER | Okfuskee | 40 | 0 | 0 |
| OKLAHOMA MEMORY CARE INSTITUTE | Tulsa | 11 | 0 | 0 |
| OSAGE NURSING HOME, LLC | Nowata | 27 | 0 | 0 |

| Provider Name | County | Current Census | Resident Cases | Staff Cases |
|--|--------------|----------------|----------------|-------------|
| PARK PLACE HEALTHCARE AND REHAB | Oklahoma | 21 | 0* | 0* |
| PARKHILL NORTH NURSING HOME | Mayes | 39 | 3 | 1 |
| PARKLAND MANOR LIVING CENTER | Lincoln | 19 | 0 | 0 |
| PAULS VALLEY CARE CENTER | Garvin | 24 | 0 | 0 |
| PERRY GREEN VALLEY NURSING CENTER, LLC | Noble | 51 | 0 | 0 |
| PLEASANT VALLEY HEALTH CARE CENTER | Muskogee | 68 | 0 | 0 |
| POCOLA HEALTH AND REHAB | Le Flore | 40 | 0 | 0 |
| PONCA CITY NURSING & REHABILITATION CENTER | Kay | 72 | 2 | 1 |
| PURCELL CARE CENTER | McClain | 27 | 0 | 0 |
| QUAIL RIDGE LIVING CENTER, INC | Delaware | 69 | 0 | 0 |
| QUINTON MANOR | Pittsburg | * | 0* | 0* |
| RAINBOW HEALTH CARE COMMUNITY AND RAINBOW ASSISTED | Creek | 74 | 0 | 0 |
| RAINBOW TERRACE CARE CENTER | Okfuskee | 28 | 0 | 0 |
| RANCH TERRACE NURSING HOME | Creek | 36 | 0 | 0 |
| RANCHWOOD NURSING CENTER | Canadian | 118 | 0 | 0 |
| RIVER OAKS SKILLED NURSING AND THERAPY | Canadian | 74 | 1 | 0 |
| RIVER VALLEY SKILLED NURSING AND THERAPY | Custer | 54 | 0 | 2 |
| RIVERSIDE HEALTH SERVICES | Le Flore | 34 | 0 | 0 |
| ROLLING HILLS CARE CENTER | Rogers | 52 | 0 | 0 |
| RUTH WILSON HURLEY MANOR | Coal | 40 | 0 | 0 |
| SAINT SIMEONS EPISCOPAL HOME | Tulsa | | 0 | 0 |
| SAND SPRINGS NURSING AND REHABILITATION | Tulsa | 48 | 0 | 0 |
| SEILING NURSING CENTER | Dewey | 22 | 0 | 0 |
| SEMINOLE CARE AND REHABILITATION CENTER | Seminole | 90 | 1 | 1 |
| SEMINOLE PIONEER NURSING HOME | Seminole | 42 | 0 | 0 |
| SENIOR SUITES HEALTHCARE | Tulsa | 80 | 0 | 0 |
| SENIOR VILLAGE HEALTHCARE | McClain | 38 | 0 | 0 |
| SEQUOYAH EAST NURSING CENTER, LLC | Sequoyah | 46 | 0 | 0 |
| SEQUOYAH MANOR, LLC | Sequoyah | 64 | 0 | 0 |
| SEQUOYAH POINTE LIVING CENTER | Tulsa | 50 | 0 | 0 |
| SEQUOYAH POINTE SKILLED NURSING AND THERAPY | Cherokee | 56 | 0 | 0 |
| SHADY REST CARE CENTER | Mayes | 28 | 0 | 0 |
| SHANOAN SPRINGS NURSING AND REHABILITATION | Grady | 53 | 0 | 0 |
| SHARE MEDICAL CENTER | Woods | 39 | 0 | 0 |
| SHATTUCK NURSING CENTER | Ellis | 40 | 0 | 0 |
| SHAWN MANOR NURSING HOME | Kay | 31 | 0 | 0 |
| SHAWNEE CARE CENTER | Pottawatomie | 53 | 0 | 1 |
| SHAWNEE COLONIAL ESTATES NURSING HOME | Pottawatomie | 76 | 0 | 0 |

| Provider Name | County | Current Census | Resident Cases | Staff Cases |
|--|--------------|----------------|----------------|-------------|
| SHERWOOD MANOR NURSING HOME | Tulsa | 61* | 0* | 0* |
| SIENNA EXTENDED CARE & REHAB | Oklahoma | 79* | 0* | 0* |
| SKIATOOK NURSING HOME,LLC | Osage | 34 | 0 | 0 |
| SKYVIEW NURSING CENTER | Oklahoma | 33 | 0 | 0 |
| SOUTH PARK EAST | Oklahoma | 29 | 0 | 0 |
| SOUTH POINTE REHABILITATION AND CARE CENTER | Oklahoma | 151 | 0 | 1 |
| SOUTHBROOK HEALTHCARE, INC | Carter | 45 | 0 | 0 |
| SOUTHERN HILLS REHABILITATION CENTER | Tulsa | 60 | 0 | 0 |
| SOUTHERN OAKS CARE CENTER | Pawnee | 30 | 0 | 0 |
| SOUTHERN POINTE LIVING CENTER | Bryan | 38 | 0 | 0 |
| SPANISH COVE HOUSING AUTHORITY | Canadian | 44 | 0 | 0 |
| SPIRO NURSING HOME, INC. | Le Flore | 57 | 0 | 0 |
| ST. ANN'S SKILLED NURSING AND THERAPY | Oklahoma | 99 | 0 | 0 |
| STILLWATER CREEK SKILLED NURSING AND THERAPY | Payne | 69 | 0 | 0 |
| STILWELL NURSING HOME, LLC | Adair | 52 | 0 | 0 |
| STROUD HEALTH CARE CENTER SOUTH | Lincoln | 51 | 0 | 0 |
| SUMMERS HEALTHCARE, LLC | Blaine | 24 | 0 | 0 |
| SUNSET ESTATES OF PURCELL | McClain | 43 | 0 | 0 |
| TALIHINA MANOR | Le Flore | 26 | 0 | 0 |
| TEMPLE MANOR NURSING HOME | Cotton | 32 | 0 | 0 |
| THE COMMONS | Garfield | 76 | 0 | 0 |
| THE COTTAGE EXTENDED CARE | Tulsa | 80 | 0 | 0 |
| THE FOUNTAINS AT CANTERBURY | Oklahoma | 31 | 0 | 0 |
| THE GARDENS | Creek | 45 | 0 | 0 |
| THE GOLDEN RULE HOME | Pottawatomie | 48 | 0 | 0 |
| THE GRAND AT BETHANY SKILLED NURSING AND THERAPY | Oklahoma | 96 | 0 | 0 |
| THE HEALTH CENTER AT CONCORDIA | Oklahoma | 28 | 0 | 0 |
| THE HIGHLANDS AT OWASSO | Tulsa | 86 | 0 | 0 |
| THE KING'S DAUGHTERS & SONS NURSING HOME | Bryan | 48 | 0 | 0 |
| THE LAKES | Oklahoma | 51 | 0 | 0 |
| THE LIVING CENTER | Garfield | 22* | 0* | 0* |
| THE LODGE AT BROOKLINE | Oklahoma | 39 | 0 | 0 |
| THE OAKS HEALTHCARE CENTER | Le Flore | 84 | 0 | 0 |
| THE REGENCY SKILLED NURSING AND THERAPY | Pottawatomie | 95 | 0 | 0 |
| THE SPRINGS SKILLED NURSING AND THERAPY | Muskogee | 91 | 0 | 0 |
| THE TIMBERS SKILLED NURSING AND THERAPY | Oklahoma | 87 | 4 | 0 |
| THE VILLAGES AT SOUTHERN HILLS | Tulsa | 98 | 1 | 0 |
| THE WILSHIRE SKILLED NURSING AND THERAPY | Oklahoma | 31 | 0 | 0 |

| Provider Name | County | Current Census | Resident Cases | Staff Cases |
|--|-----------|-----------------------|----------------|-------------|
| THE WOLFE LIVING CENTER AT SUMMIT RIDGE | Oklahoma | 35 | 0 | 0 |
| THUNDER CARE AND REHABILITATION | Cleveland | 76 | 0 | 0 |
| TIDWELL LIVING CENTER | Latimer | 33 | 0 | 0 |
| TOWN OF VICI NURSING HOME | Dewey | 39 | 0 | 2 |
| TRINITY WOODS, INC. | Tulsa | 54 | 1 | 0 |
| TULSA NURSING CENTER | Tulsa | 101 | 1 | 0 |
| TUSCANY VILLAGE NURSING CENTER | Oklahoma | 117 | 0 | 0 |
| TUTTLE CARE CENTER | Grady | 38 | 0 | 0 |
| 24TH PLACE | Cleveland | 52 | 0 | 0 |
| UNIVERSITY PARK SKILLED NURSING AND THERAPY MEMORY | Cherokee | 64 | 1 | 0 |
| UNIVERSITY VILLAGE RETIREMENT COMMUNITY | Tulsa | 70 | 0 | 0 |
| VIAN NURSING & REHAB, LLC | Sequoyah | 43 | 0 | 0 |
| VILLAGE HEALTH CARE CENTER | Tulsa | 47 | 0 | 0 |
| WAGONER HEALTH & REHAB | Wagoner | 24 | 0 | 0 |
| WALNUT GROVE LIVING CENTER | Pittsburg | 65 | 0 | 0 |
| WARR ACRES NURSING CENTER | Oklahoma | 41 | 0 | 0 |
| WASHITA VALLEY LIVING CENTER | Garvin | 42 | 0 | 0 |
| WESTBROOK HEALTHCARE, INC | Jefferson | 30 | 0 | 0 |
| WESTERN SKILLED NURSING AND THERAPY | Harper | 27 | 0 | 0 |
| WESTHAVEN NURSING HOME | Payne | 59 | 0 | 0 |
| WEWOKA HEALTHCARE CENTER | Seminole | 34 | 0 | 0 |
| WHISPERING OAKS | Carter | 10 | 0 | 0 |
| WILDEWOOD SKILLED NURSING AND THERAPY | Oklahoma | 62 | 0 | 0 |
| WILKINS HEALTH & REHABILITATION COMMUNITY | Stephens | 103 | 0 | 0 |
| WILLOW CREEK HEALTH CARE | Logan | 51 | 0 | 0 |
| WILLOW HAVEN NURSING HOME | Kay | 28 | 0 | 0 |
| WILLOW PARK HEALTH CARE CENTER | Comanche | 64 | 0 | 0 |
| WILSON NURSING CENTER | Carter | 26 | 0 | 0 |
| WINDRIDGE NURSING AND REHABILITATION CENTER | Ottawa | 31 | 0 | 0 |
| WINDSOR HILLS NURSING CENTER | Oklahoma | 64 | 0 | 0 |
| WOODLANDS SKILLED NURSING AND THERAPY | Okmulgee | 28 | 0 | 0 |
| WOODVIEW HOME, INC. | Carter | 36 | 0 | 0 |
| WOODWARD SKILLED NURSING AND THERAPY | Woodward | 57 | 0 | 0 |
| YORK MANOR NURSING HOME | Muskogee | 43 | 0 | 0 |
| ZARROW POINTE | Tulsa | 58 | 0 | 0 |

Source: Data from COVID-19 Nursing Home Data Week ending 3/6/2022

Notes: *Facility did not report data/had missing data for 1 or more weeks.

Additional data can be found at https://data.cms.gov/covid-19/covid-19-nursing-home-data

ACKNOWLEDGEMENT

The weekly report is made by possible through the efforts of county and city public health and healthcare professionals.

.....

NOTES

Every effort is made to ensure accuracy and the data is up-to-date for the time period reported.

DISCLAIMER

The purpose of publishing aggregated statistical COVID-19 data through the OSDH Dashboard, the Executive Order Report, and the Weekly Epidemiology and Surveillance Report is to support the needs of the general public in receiving important and necessary information regarding the state of the health and safety of the citizens of Oklahoma. These resources may be used only for statistical purposes and may not be used in any way that would determine the identity of any reported cases.