OKLAHOMA COVID-19 WEEKLY REPORT

Weekly Epidemiology and Surveillance Report March 27 - April 2, 2022



We are concerned that there may be misunderstanding of last month's change to OSDH's weekly reporting of new COVID cases. The change, simply put, was to report cases based on the date the specimen was collected (i.e. the date that the patient was actually tested) rather than the date that the test result became available to OSDH (the report date).

Previously, the daily case count number reflected both old and new cases as they were reported by laboratories across the state. This made the number of cases reported each day dependent on factors beyond the control of OSDH (such as staffing issues at the source lab, or even weather) that may cause delays in getting the results to OSDH. While these outdated results are important to understanding community trends and the full pandemic picture, data show that reporting them as current results would be misleading to Oklahomans about the current state of the pandemic, which is the primary objective of the weekly reporting.

Even though we have made some changes in reporting, the older, delayed cases have not been lost. We continue to share the cumulative COVID case count in several places, and the delayed cases appear on the appropriate dates in those reports and charts. The cumulative case count is reported on the dashboard, in the weekly epi and surveillance report, in the situation update, and on OK2SHARE, as every case reported (timely or greatly delayed) is important.

Rest assured that we are accounting for all cases that are reported to OSDH, and that the 'new cases' category simply allows for more accurate tracking of current trends, while older, delayed results are not being lost, but presented instead on the appropriate date.

OKLAHOMA COVID-19 WEEKLY REPORT

Weekly Epidemiology and Surveillance Report March 27 - April 2, 2022



PURPOSE To provide up-to-date weekly epidemiological data on COVID-19 in Oklahoma.

WEEKLY SUMMARY FOR MARCH 27-APRIL 2, 2022

Cases ¹	
Previously Reported Cases	1,033,255
New Cases week of March 27 – April 2	452
Total Cumulative Cases	1,035,300
Deaths ²	
Previously Reported Deaths	14,010
Newly Reported Deaths	77
Total Deaths	14,087

^{1.} Weekly case total is based on the number of cases with a symptom onset/specimen collection date in the given time frame. The cumulative total includes new cases as well as older cases identified as a result of delayed reported.

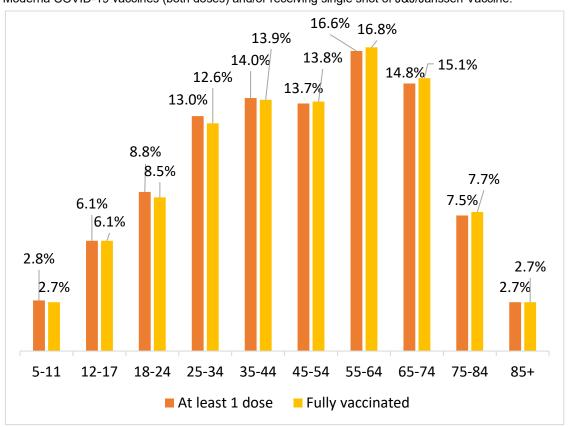
2. Newly reported deaths had dates of death ranging from June. 2021 to March 2022 with the majority occurring in March 2022. Please refer to the graph on page 9 which shows when newly reported deaths occurred.

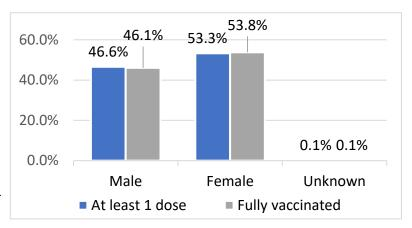
COVID- 19 VACCINE DATA BY TOTAL AND KEY METRICS¹

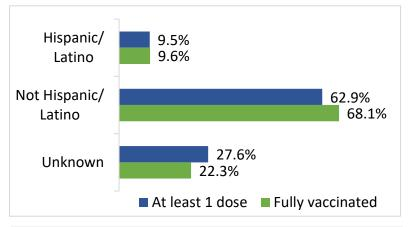
	March 31 - April 5	Total Number
Doses Administered	24,491	4,730,756
At least 1 dose ²	3,463	2,209,955
Fully vaccinated ³	3,667	1,870,205

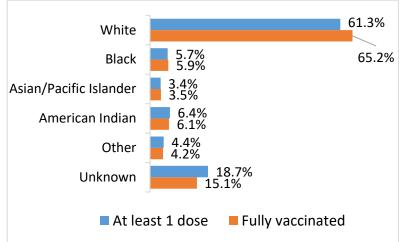
1. Doses administered amount does not include doses administered by federal entities in Oklahoma.

- 2. At least one does refers to individuals (ages 5 years+) receiving Pfizer and Moderna COVID-19 vaccines and/or receiving single shot of J&J/Janssen Vaccine.
- 3. Fully vaccinated refers to individuals (ages 5 years+) fully vaccinated after receiving either Pfizer and/or Moderna COVID-19 vaccines (both doses) and/or receiving single shot of J&J/Janssen Vaccine.







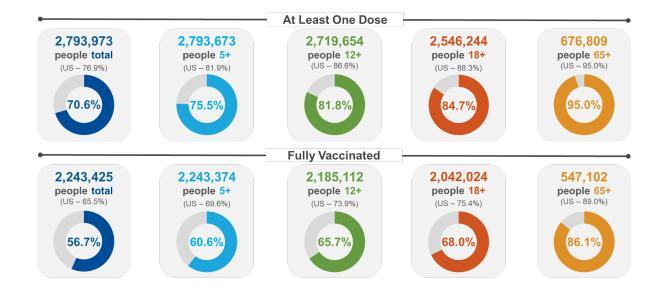


Source: COVID-19 Vaccination Reporting Specification Dataset Oklahoma State Immunization
Information System (OSIIS). Data reflect information entered as of 11:59PM 4/5/2022. Data does not include doses administered by federal entities in Oklahoma

COVID-19 VACCINATIONS IN OKLAHOMA - FEDERAL AND STATE, AS OF APRIL 5, 2022

	Count*	Adult Rate per 100K
Total Doses Administered	5,808,652	177,690
Additional doses (booster/3rd) Administered	830,708	Na

^{*}Includes state and federal administered doses.



Percent of 5+ Population with At Least 1 Dose-Oklahoma Counties

County	At Least 1 Dose (%)	County	At Least 1 Dose (%)	County	At Least 1 Dose (%)	County	At Least 1 Dose (%)	County	At Least 1 Dose (%)
Adair	58.3%	Cotton	62.7%	Jackson	67.3%	McIntosh	65.2%	Roger Mills	44.0%
Alfalfa	53.3%	Craig	70.8%	Jefferson	52.9%	Murray	55.0%	Rogers	58.6%
Atoka	43.6%	Creek	54.3%	Johnston	53.8%	Muskogee	70.6%	Seminole	66.3%
Beaver	40.0%	Custer	61.1%	Kay	54.0%	Noble	77.8%	Sequoyah	56.5%
Beckham	50.6%	Delaware	57.2%	Kingfisher	58.4%	Nowata	61.6%	Stephens	60.5%
Blaine	57.5%	Dewey	30.3%	Kiowa	63.5%	Okfuskee	55.8%	Texas	59.2%
Bryan	55.0%	Ellis	42.2%	Latimer	41.5%	Oklahoma	88.5%	Tillman	62.7%
Caddo	81.1%	Garfield	63.5%	LeFlore	48.8%	Okmulgee	52.0%	Tulsa	81.8%
Canadian	77.3%	Garvin	58.0%	Lincoln	51.0%	Osage	44.3%	Wagoner	60.2%
Carter	58.1%	Grady	49.3%	Logan	44.5%	Ottawa	50.8%	Washington	60.0%
Cherokee	70.4%	Grant	52.6%	Love	55.0%	Pawnee	61.7%	Washita	49.0%
Choctaw	44.9%	Greer	44.4%	Major	59.6%	Payne	62.6%	Woods	51.1%
Cimarron	42.5%	Harmon	61.3%	Marshall	58.7%	Pittsburg	57.2%	Woodward	46.6%
Cleveland	74.5%	Harper	53.7%	Mayes	57.2%	Pontotoc	65.8%		
Coal	49.8%	Haskell	50.8%	McClain	61.3%	Pottawatomie	64.7%		
Comanche	79.5%	Hughes	56.8%	McCurtain	46.3%	Pushmataha	43.2%		

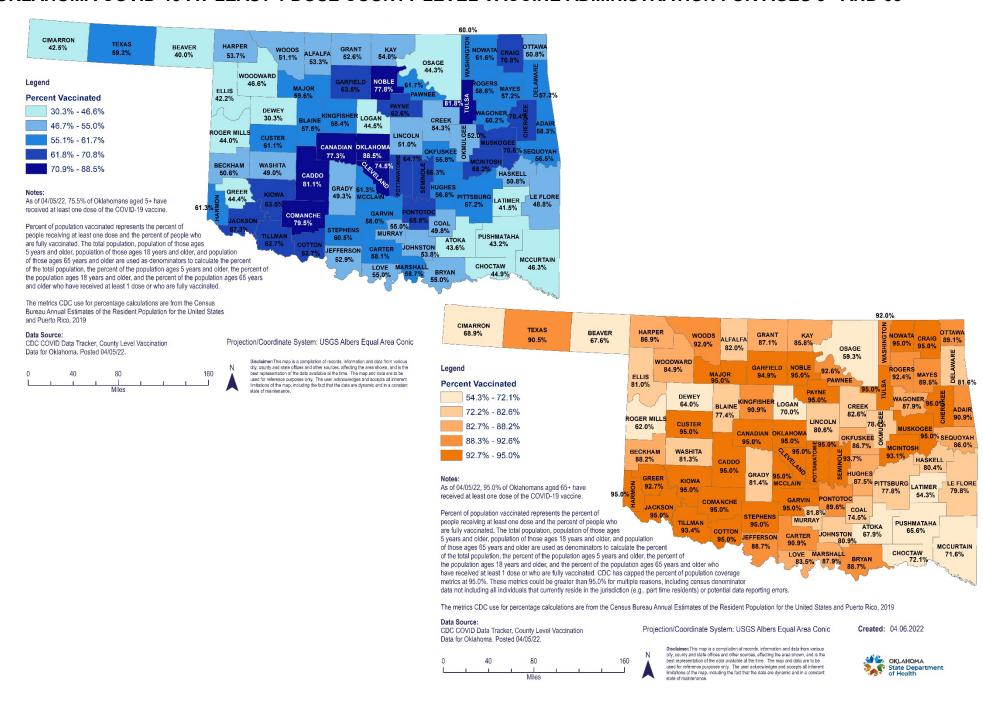
Source: CDC COVID Data Tracker - COVID-19 Vaccinations in the United States and COVID-19 Integrated County View. Posted: 4/5/2022

STATE ADMINISTERED COVID- 19 VACCINATION DEMOGRAPHICS*

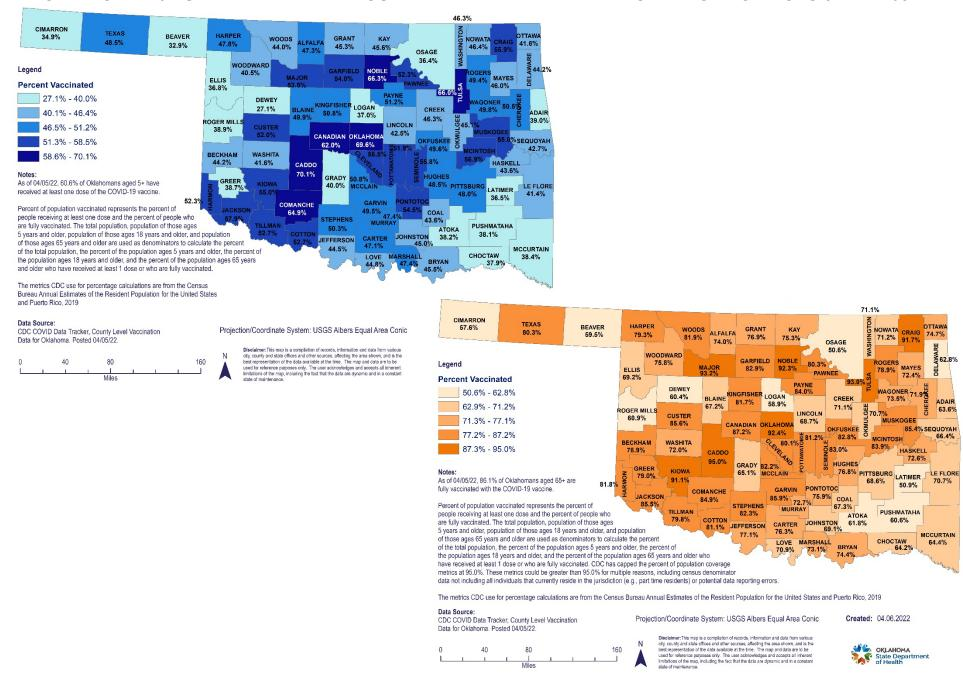
		Total Population	People who received	People who are fully
		≥5 years of age	at least 1 dose	vaccinated
Oklahoma		3,727,267	2,209,955 (59.3%)	1,870,205 (50.2%)
Gender				
	Male	1,841,326 (49.4%)	1,028,888 (55.9%)	863,061 (46.9%)
	Female	1,885,941 (50.6%)	1,178,025 (62.5%)	1,005,210 (53.3%)
	Unknown		3,042	1,934
Age group				
	5-11	376,571 (10.1%)	62,722 (16.7%)	49,922 (13.3%)
	12-17	323,433 (8.7%)	134,017 (41.4%)	114,139 (35.3%)
	18-24	381,974 (10.2%)	195,061 (51.1%)	158,664 (41.5%)
	25-34	545,036 (14.6%)	286,321 (52.5%)	236,000 (43.3%)
	35-44	505,948 (13.6%)	309,021 (61.1%)	260,797 (51.5%)
	45-54	451,176 (12.1%)	303,769 (67.3%)	258,509 (57.3%)
	55-64	489,970 (13.1%)	366,202 (74.7%)	313,894 (64.1%)
	65-74	380,547 (10.2%)	326,503 (85.8%)	282,625 (74.3%)
	75-84	197,625 (5.3%)	166,425 (84.2%)	144,370 (73.1%)
	85+	74,987 (2.0%)	59,759 (79.7%)	51,261 (68.4%)
Race				
	White	2,889,695 (77.5%)	1,355,185 (46.9%)	1,219,070 (42.2%)
	Black	330,151 (8.9%)	126,455 (38.3%)	110,160 (33.4%)
	Asian/PI	107,435 (2.9%)	75,987 (70.7%)	66,142 (61.6%)
	American Indian	399,986 (10.7%)	140,521 (35.1%)	113,242 (28.3%)
	Other	-	98,176	79,162
	Unknown	-	413,631	282,429
Ethnicity				
	Hispanic or Latino	403,212 (10.8%)	209,894 (52.1%)	179,859 (44.6%)
	Not Hispanic or Latino	3,324,055 (89.2%)	1,389,854 (41.8%)	1,273,134 (38.3%)
	Unknown	-	610,207	417,212

Note: Fully vaccinated refers to individuals (ages 5 years+) completing series after receiving either Pfizer and/or Moderna COVID-19 vaccines (both doses) and/or receiving single shot of J&J/Janssen Vaccine. Data Source: 1. Vintage 2020 bridged-race postcensal population estimates files contain estimates of the resident population of the United States as of April 1, 2010 - July 1, 2020 (based on the 2010 census). Released by the National Center for Health Statistics (NCHS) 2. Vaccination Reporting Specification (CVRS) Dataset - Oklahoma State Immunization Information System (OSIIS); Data reflect information entered as of 11:59PM 4/5/2022. *Data does not include doses administered by federal entities in Oklahoma.

OKLAHOMA COVID-19 AT LEAST 1 DOSE COUNTY LEVEL VACCINE ADMINISTRATION FOR AGES 5+ AND 65+

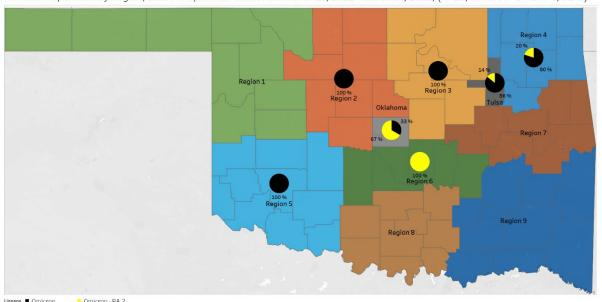


OKLAHOMA COVID-19 FULLY VACCINATED COUNTY LEVEL VACCINE ADMINISTRATION FOR AGES 5+ AND 65+



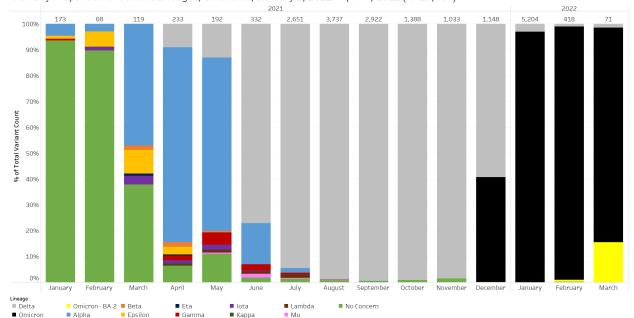
COVID-19 VARIANT STRAINS SEQUENCED*

Variant Proportions by Region, Dates of Specimen Collection: March 15, 2022 - March 24, 2022, (N=25; Omicron - BA.2 n=8, 32 %):



*No results for sequenced specimens collected between 3/15-3/24 were available at the time of this report for regions 1, 7, 8, and 9.

Monthly Proportion of Variant Lineages, Oklahoma, January 1, 2021 - April 4, 2022 (N=19,689)



Note: Data presented represent samples sequenced by the Oklahoma Public Health Lab (PHL) or other Reference Labs that reported the results to the OSDH. The PHL sequences all samples which are received and that meet necessary sample collection and specimen quality requirements. As additional samples are sequenced, these percentages may change.

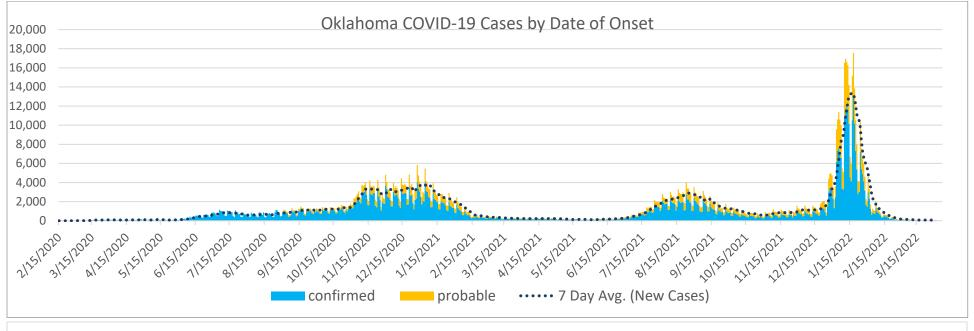
DISTRIBUTION OF RECENT COVID-19 HOSPITAL ADMISSIONS BY VACCINATION STATUS AND AGE GROUP AS OF APRIL 5, 2022*

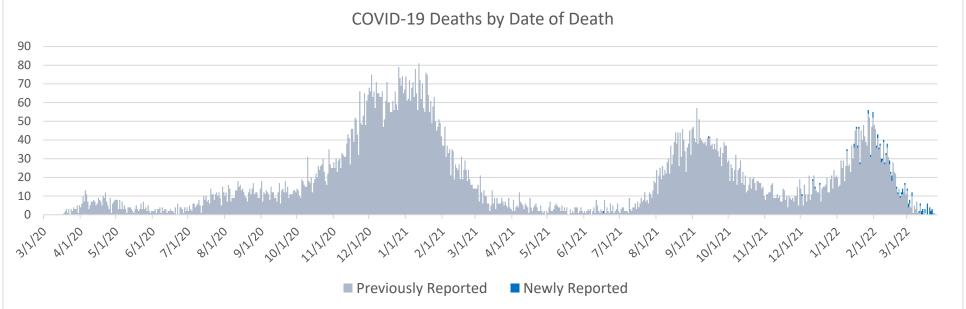
	,	Hospital Admissions	Percentage within	Percentage of
Vaccination Status	Age Group	in the last 30 days***	Vaccination Status Category	Total Hospitalizations
Non-Vaccinated	Under 1- 4	0	0.0%	0.0%
	5-17	3	4.2%	2.6%
	18-35	7	9.7%	6.1%
	36-49	5	6.9%	4.3%
	50-64	17	23.6%	14.8%
	65+	38	52.8%	33.0%
	Unknown	2	2.8%	1.7%
	Total	72	100.0%	62.6%
Fully Vaccinated*	5-17	3	10.0%	2.6%
	18-35	1	3.3%	0.9%
	36-49	0	0.0%	0.0%
	50-64	8	26.7%	7.0%
	65+	18	60.0%	15.7%
	Unknown	0	0.0%	0.0%
	Total	30	100.0%	26.1%
Partially Vaccinated**	5-17	0	0.0%	0.0%
	18-35	1	7.7%	0.9%
	36-49	2	15.4%	1.7%
	50-64	10	76.9%	8.7%
	65+	0	0.0%	0.0%
	Unknown	0	0.0%	0.0%
	Total	13	100.0%	11.3%
Total Hospitalizations			115	

⁺ Data are preliminary and subject to change as more information is gathered, reviewed and quality assurance procedures are applied. The information presented in the table above (hospital admissions by vaccination status) will be limited to cases reported two (2) weeks prior allowing for additional review and quality assurance checks to be applied. *Fully Vaccinated Vaccine breakthrough cases are defined as an individual with a COVID-19 positive laboratory results (PCR/Antigen) and documentation of COVID-19 vaccination that meets the definition of fully vaccinated. (Individuals are considered fully vaccinated ≥2 weeks after receiving the last dose in the COVID-19 vaccine series.) **Partially Vaccinated Vaccine breakthrough cases is defined as an individual with a COVID-19 the first dose in a 2-dose COVID-19 vaccine series.) **Numbers based on hospital admission date within the past 30 days as reported in the OSDH PHIDDO system.

CASES AND DEATHS

New cases (by date of onset) and new deaths (by date of death) of COVID-19 in Oklahoma, February 2020–April 2022





Please note the different axes for new cases (top—from 0 to 20,000 for new cases) and new deaths (bottom—from 0 to 90 for new deaths). Additionally, a 7-day lag has been applied to the COVID-19 case trend line based on information.

DEMOGRAPHIC INFORMATION FOR 2022 CASES AS OF APRIL 6, 2022

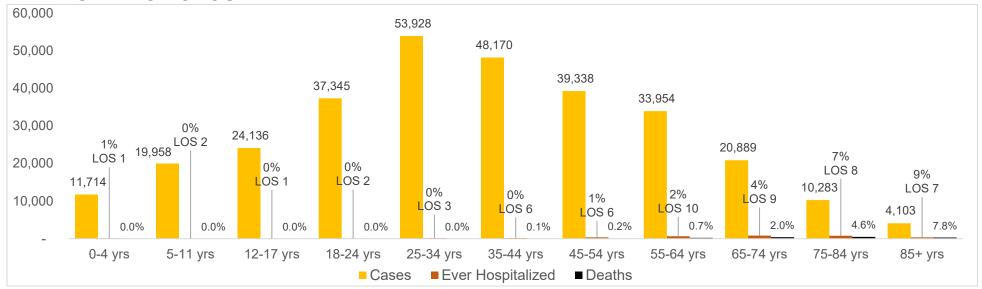
	Case			aths	2022	2022
	count	(%) ¹	count (%) ¹		Incidence Rate ²	Mortality Rate
Oklahoma	303,8	96	1,	589	7,634.1	39.9
Gender						
Male	134,516	(44.3)	887	(55.8)	6,824.1	45.0
Female	169,380	(55.7)	702	(44.2)	8,428.5	34.9
Unknown	0	(0.0)	0	(0.0)		
Age group						
Under 1- 4	11,714	(3.9)	2	(0.1)	4,620.6	8.0
5-11	19,958	(6.6)	0	(0.0)	5,299.9	0.0
12-17	24,136	(7.9)	0	(0.0)	7,462.4	0.0
18-24	37,345	(12.3)	2	(0.1)	9,776.8	0.5
25-34	53,928	(17.7)	13	(8.0)	9,894.4	2.4
35-44	48,170	(15.9)	35	(2.2)	9,520.7	6.9
45-54	39,338	(12.9)	93	(5.9)	8,719.0	20.6
55-64	33,954	(11.2)	238	(15.0)	6,929.8	48.6
65-74	20,889	(6.9)	415	(26.1)	5,489.2	109.1
75-84	10,283	(3.4)	473	(29.8)	5,203.3	239.3
85+	4,103	(1.4)	318	(20.0)	5,471.6	424.1
Unknown	78	(0.0)	0	(0.0)		
Race						
American Indian or Alaska Native	34,232	(11.3)	77	(4.8)	8,957.6	20.1
Asian or Pacific Islander	3,860	(1.3)	10	(0.6)	3,668.6	9.5
Black or African American	16,792	(5.5)	65	(4.1)	5,413.1	21.0
At Least 2 or More Races	924	(0.3)	1	(0.1)	359.0	0.4
White	139,266	(45.8)	919	(57.8)	4,759.9	31.4
Unknown/Other	108,822	(35.8)	517	(32.5)		
Ethnicity		-		-		
Hispanic or Latino	17,941	(5.9)	28	(1.8)	3,965.0	6.2
Not Hispanic or Latino	153,731	(50.6)	834	(52.5)	4,357.1	23.6
Unknown/Other	132,224	(43.5)	727	(45.8)		

^{1.} Percentages may not add up to 100 due to rounding. 2. Rate per 100,000 population based on 2020 Census Population data.

NEW CASES, HOSPITALIZATIONS, AND DEATHS BY AGE GROUP FOR WEEK OF MAR 27-APR 2

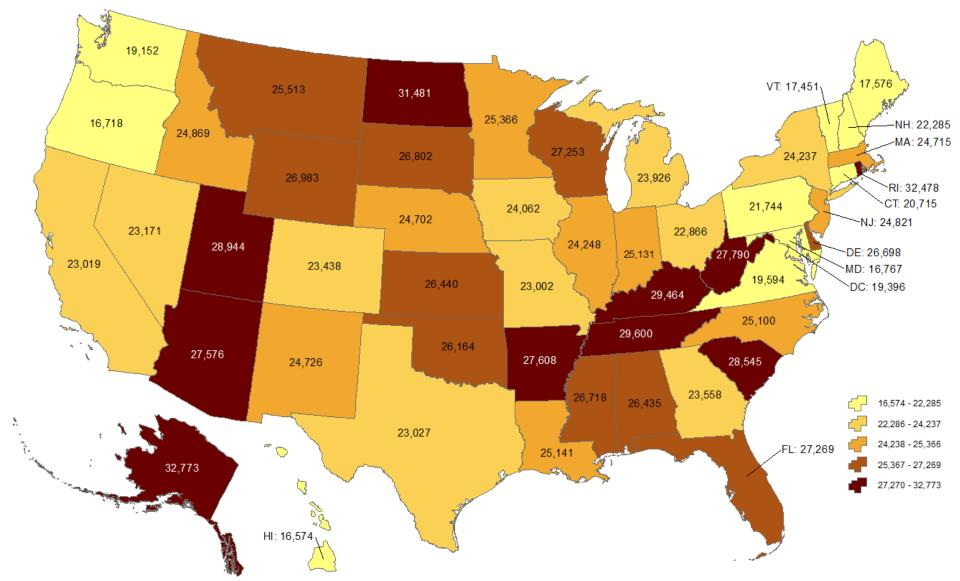
Age group	Percentage of Population Fully Vaccinated	New Cases (%)	New Hospitalizations Reported (%)	New Deaths Confirmed (%)
Under 1- 4	-	26 (5.8%)	0 (0.0%)	0 (0.0%)
5-11	13.3%	29 (6.4%)	3 (7.0%)	0 (0.0%)
12-17	35.3%	18 (4.0%)	-2	0 (0.0%)
18-24	41.5%	39 (8.6%)	3 (7.0%)	1 (1.3%)
25-34	43.3%	70 (15.5%)	-4	1 (1.3%)
35-44	51.5%	63 (13.9%)	0 (0.0%)	3 (3.9%)
45-54	57.3%	43 (9.5%)	-5	0 (0.0%)
55-64	64.1%	52 (11.5%)	9 (20.9%)	10 (13.0%)
65-74	74.3%	66 (14.6%)	7 (16.3%)	20 (26.0%)
75-84	73.1%	29 (6.4%)	15 (34.9%)	27 (35.1%)
85+	68.4%	17 (3.8%)	6 (14.0%)	15 (19.5%)
Unknown	-	0	0 (0.0%)	0

2022 CASES, PERCENT HOSPITALIZED, AVERAGE LENGTH OF STAY (JANUARY 2022 CASES) AND DEATHS BY AGE GROUP



OKLAHOMA IN COMPARISON Cumulative incidence of reported COVID-19 cases

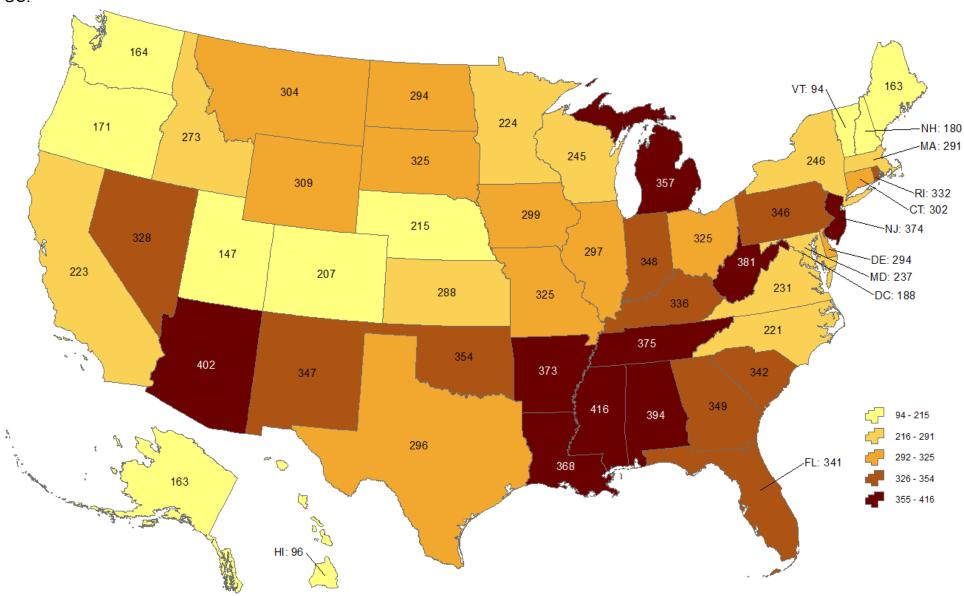
Oklahoma ranks 19 (out of all States and DC) in the cumulative incidence (per 100,000 persons) of reported COVID-19 cases in the US.



Data from CDC. Available at https://www.cdc.gov/covid-data-tracker/index.html Data as of April 5, 2022

Cumulative death rate of reported COVID-19 cases

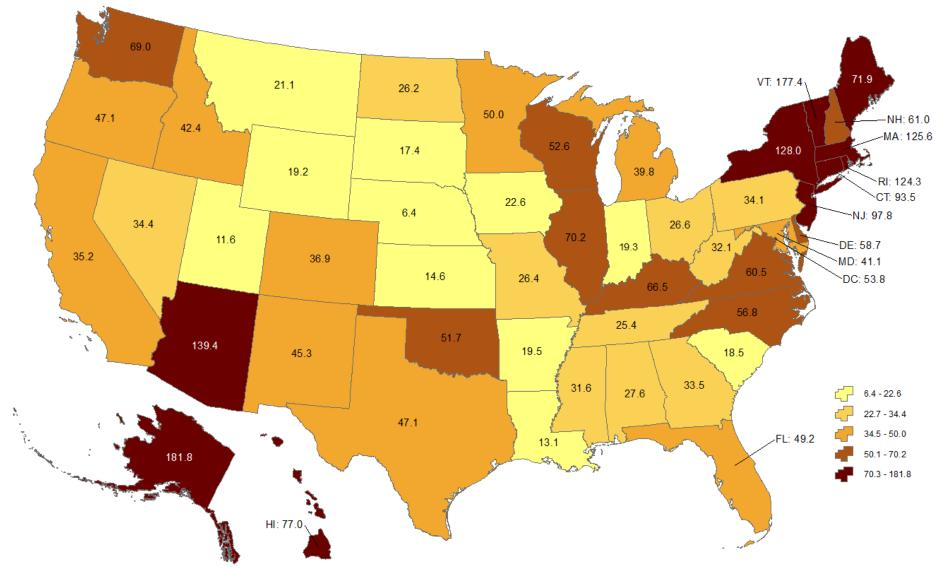
Oklahoma ranks 10 (out of all States and DC) in the cumulative death rate (per 100,000 persons) of reported COVID-19 cases in the US.



Data from CDC. Available at https://www.cdc.gov/covid-data-tracker/index.html Data as of April 5, 2022

Cumulative incidence of reported COVID-19 cases in last 7 days

Oklahoma ranks **20** (out of all States and DC) in the cumulative incidence (per 100,000 persons) of reported COVID-19 cases in the last 7 days.

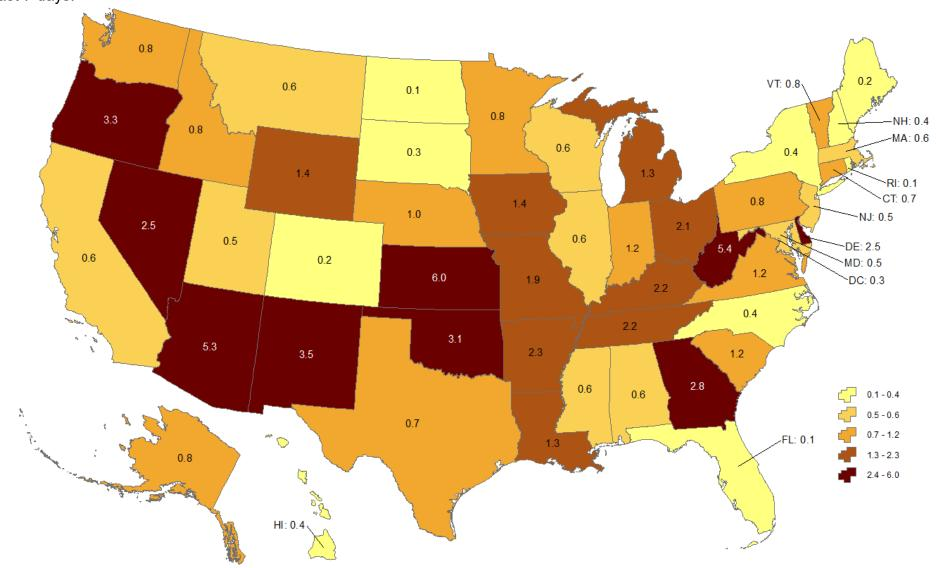


Data from CDC. Available at https://www.cdc.gov/covid-data-tracker/index.html Data as of April 5, 2022

NOTE: Totals per 100,000 people in the last 7 days are calculated as the 7-day moving average of new cases or deaths (April 5, 2022 + 6 preceding days divided by 7) per 100,000 people using the U.S. Census Bureau, 2019.

Cumulative death rate of reported COVID-19 cases in last 7 days

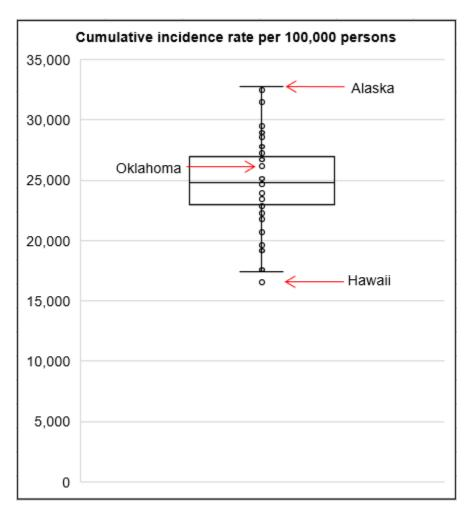
Oklahoma ranks **6** (out of all States and DC) in the cumulative death rate (per 100,000 persons) of reported COVID-19 cases in the last 7 days.

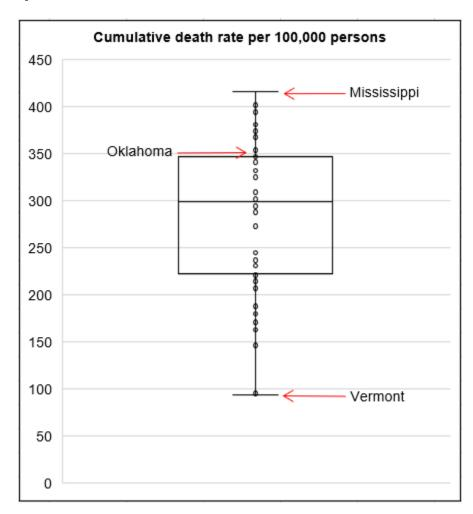


Data from CDC. Available at https://www.cdc.gov/covid-data-tracker/index.html: Data as of April 5, 2022

NOTE: Totals per 100,000 people in the last 7 days are calculated as the 7-day moving average of new cases or deaths (April 5, 2022 + 6 preceding days divided by 7) per 100,000 people using the U.S. Census Bureau, 2019.

Cumulative incidence and cumulative death rate of reported COVID-19 cases





Interpretation: Oklahoma has cumulative incidence rate that is **below the 75**th **percentile** of the US and cumulative death rate that is **above the 75**th **percentile** for the US.

Data from CDC. Available at https://www.cdc.gov/covid-data-tracker/index.html Data as of April 5, 2022

.....

OKLAHOMA EXCESS DEATH ANALYSIS

- + indicates observed count above threshold
- g Predicted number of deaths from all causes
- average expected number of deaths
- upper bound threshold for excess deaths

Weekly number of deaths (from all causes)

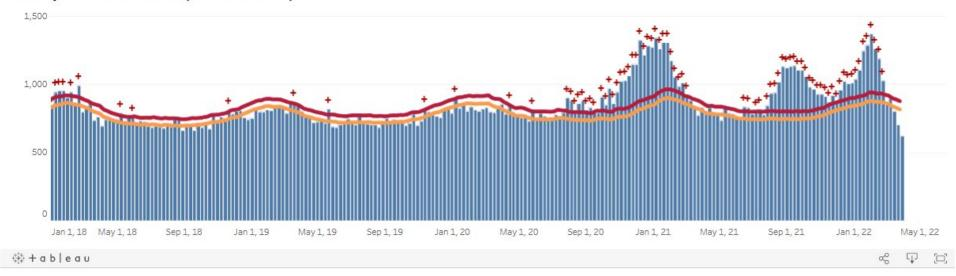


Figure notes: Contains data up to the week-ending date of March 26, 2022. Data in recent weeks are incomplete. Only 60% of the death records are submitted to NCHS within 10 days of the date of death, and completeness varies by jurisdiction.

Source: CDC, National Center for Health Statistics, https://www.cdc.gov/nchs/nvss/vsrr/covid19/excess_deaths.htm#dashboard, April 6, 2022 9:30 AM

COVID-19 LONG TERM CARE FACILITY CASES, Week Ending 3/20/22

Provider Name	County	Current Census	Resident Cases	Staff Cases
ACCEL AT CRYSTAL PARK	Oklahoma			
ADA CARE CENTER	Pontotoc	45	0	0
AMBASSADOR MANOR NURSING CENTER	Tulsa	101	0	0
ANADARKO NURSING & REHAB	Caddo	63	0	0
ANTLERS MANOR	Pushmataha	33	0	0
ARBOR VILLAGE	Creek	61	0	0
ARTESIAN HOME	Murray	30	0	0
ASCENSION LIVING VIA CHRISTI VILLAGE PONCA CITY	Kay	56	0	0
ASPEN HEALTH AND REHAB	Tulsa	82	0	0
ATOKA MANOR	Atoka	34	0	0
AYERS NURSING HOME	Kiowa	*	*	*
BALLARD NURSING CENTER	Pontotoc	45	0	0
BAPTIST VILLAGE OF HUGO	Choctaw	45	0	0
BAPTIST VILLAGE OF OKLAHOMA CITY	Oklahoma	81	0	0
BAPTIST VILLAGE OF OWASSO	Tulsa	62	0	0
BARNSDALL NURSING HOME	Osage	26	0	0
BARTLESVILLE HEALTH AND REHABILITATION COMMUNITY	Washington	66	0	0
BEACON RIDGE	Creek	54	0	0
BEADLES NURSING HOME	Woods	47	0	0
BEARE MANOR	Pittsburg	30	0	0
BEAVER COUNTY NURSING HOME	Beaver	36	0	0
BELL AVENUE NURSING CENTER	Beckham	46	0	0
BELLEVUE HEALTH & REHABILITATION CENTER	Oklahoma	124	0	0
BETTY ANN NURSING CENTER	Delaware	51	0	0
BINGER NURSING AND REHABILITATION	Caddo	41	0	0
BLUE RIVER HEALTHCARE, INC	Johnston	44	0	0
BOYCE MANOR NURSING HOME	Hughes	44	0	0
BRADFORD VILLAGE HEALTHCARE CENTER	Oklahoma	87	0	0
BRENTWOOD EXTENDED CARE & REHAB	Muskogee	58	0	0
BROADWAY LIVING CENTER	Cleveland	85	0	0
BROADWAY MANOR NURSING HOME	Muskogee	63	0	0
BROKEN ARROW NURSING HOME, INC	Tulsa	63	0	0
BROKEN BOW NURSING HOME	McCurtain	*	0*	0*
BROOKSIDE NURSING CENTER	Marshall	52	0	0
BROOKWOOD SKILLED NURSING AND THERAPY	Oklahoma	92	0	0
BURFORD MANOR	Murray	46	0	0

Provider Name	County	Current Census	Resident Cases	Staff Cases
CALERA MANOR	Bryan	68	0	0
CALLAWAY NURSING HOME	Murray	*	0*	0*
CAPITOL HILL SKILLED NURSING AND THERAPY	Oklahoma	55	0	0
CARNEGIE NURSING HOME, INC.	Caddo	26	0	0
CEARU MEDICAL RESORT	Tulsa	47	0	0
CEDAR CREST MANOR	Comanche	66	0	0
CEDARCREST CARE CENTER	Tulsa	56	0	0
CHANDLER THERAPY & LIVING CENTER LLC	Lincoln	32	0	0
CHECOTAH NURSING CENTER	McIntosh	31	0	0
CHEROKEE COUNTY NURSING CENTER	Cherokee	100	0	0
CHICKASHA NURSING CENTER, INC	Grady	35*	0*	0*
CHOCTAW NATION NURSING HOME	Pushmataha	23	0	0
CIMARRON NURSING CENTER	Kingfisher	57	0	0
CIMARRON POINTE CARE CENTER	Creek	32	0	0
CLAREMORE SKILLED NURSING AND THERAPY	Rogers	73	0	0
CLEVELAND MANOR NURSING HOME	Pawnee	43	0	0
CLINTON THERAPY & LIVING CENTER	Custer	34	0	0
COLONIAL MANOR II	Harmon	38	0	0
COLONIAL MANOR NURSING HOME, INC	Tulsa	47*	0*	0*
COLONIAL PARK MANOR	Okfuskee	64	0	0
COLONIAL TERRACE CARE CENTER	Mayes		0	0
COMMUNITY HEALTH CARE OF GORE	Sequoyah	43	0	0
COMMUNITY HEALTH CENTER	Grant	33	0	0
CORDELL CHRISTIAN HOME	Washita	39	0	0
CORN HERITAGE VILLAGE AND REHAB	Washita	74	0	0
CORN HERITAGE VILLAGE AND REHAB OF WEATHERFORD	Custer	65*	0*	0*
COTTONWOOD CREEK SKILLED NURSING & THERAPY	Grady	69	0	0
COUNTRY CLUB CARE NURSING AND REHABILITATION	Stephens	56	0	0
COUNTRYSIDE ESTATES	Muskogee	69	0	0
COVENANT LIVING AT INVERNESS	Creek	23	0	0
COWETA MANOR NURSING HOME	Wagoner	58	0	0
CROSS TIMBERS NURSING AND REHABILITATION	Oklahoma	83	0	0
DR W F & MADA DUNAWAY MANOR	Texas	41	0	0
DRUMRIGHT NURSING HOME	Creek	37	0	0
EASTGATE VILLAGE RETIREMENT CENTER	Muskogee	70	0	0
EASTWOOD MANOR	Ottawa	39	0	0
EDMOND HEALTH CARE CENTER	Oklahoma	65	0	0
EL RENO POST-ACUTE REHABILITATION CENTER	Canadian	37	0	0

Provider Name	County	Current Census	Resident Cases	Staff Cases
ELK CITY NURSING AND REHABILITATION CENTER	Beckham	47	0	0
ELK CROSSING	Stephens	77	0	0
ELMBROOK HOME	Carter	57	0	0
ELMWOOD MANOR NURSING HOME	Seminole	37	0	0
EMERALD CARE CENTER CLAREMORE	Rogers	111	0	0
EMERALD CARE CENTER MIDWEST	Oklahoma			
EMERALD CARE CENTER SOUTHWEST LLC	Oklahoma	56*	0*	0*
EMERALD CARE CENTER TULSA	Tulsa	58	0	0
ENGLISH VILLAGE SKILLED NURSING AND THERAPY	Jackson	62	0	0
ENID SENIOR CARE	Garfield	54	0	0
EPWORTH VILLA HEALTH SERVICES	Oklahoma	71*	0*	0*
EUFAULA MANOR NURSING AND REHABILITATION CENTER	McIntosh	54	0	0
FAIRFAX MANOR	Osage	21	0	0
FAIRMONT SKILLED NURSING AND THERAPY	Oklahoma	94	0	0
FAIRVIEW FELLOWSHIP HOME FOR SENIOR CITIZENS, INC	Major	56	0	0
FAMILY CARE CENTER OF KINGSTON	Marshall			
FIRST SHAMROCK CARE CENTER	Kingfisher	37	0	0
FOREST HILLS CARE AND REHABILITATION CENTER	Tulsa	99	2	1
FORREST MANOR NURSING CENTER	Washington	58	0	0
FORT GIBSON NURSING HOME	Muskogee	41	0	0
FOUNTAIN VIEW MANOR, INC	Okmulgee	73	0	0
FOUR SEASONS REHABILITATION & CARE	Bryan	49	0	0
FRANCISCAN VILLA	Tulsa	76	0	0
GARLAND ROAD NURSING & REHAB CENTER	Garfield	90	0	0
GLENHAVEN RETIREMENT VILLAGE	Grady	52	0	0
GLENWOOD SKILLED NURSING AND THERAPY	Tulsa	68	0	0
GOLDEN AGE NURSING HOME OF GUTHRIE, LLC	Logan	91	0	0
GOLDEN OAKS VILLAGE	Garfield	65	0	0
GRACE SKILLED AND NURSING THERAPY NORMAN	Cleveland	96	0	0
GRACE SKILLED NURSING AND THERAPY JENKS	Tulsa	118	7	1
GRACEWOOD HEALTH & REHAB	Tulsa	56	0	0
GRAN GRANS PLACE	Canadian	31	0	0
GRAND LAKE VILLA	Delaware	60	0	0
GREEN COUNTRY CARE CENTER	Tulsa	79	0	0
GREENBRIER NURSING HOME	Garfield	0	0	0
GREGSTON NURSING HOME, INC.	Stephens	59	0	0
GROVE NURSING CENTER	Delaware	46	0	0
HARRAH NURSING CENTER	Oklahoma	58	0	0

Provider Name	County	Current Census	Resident Cases	Staff Cases
HASKELL CARE CENTER	Muskogee	38	0	0
HASKELL COUNTY NURSING CENTER, INC	Haskell	58	0	0
HEARTSWORTH CENTER FOR NURSING & REHABILITATION	Craig	71	1	0
HEAVENER NURSING & REHAB	Le Flore	63	0	0
HENNESSEY NURSING & REHAB	Kingfisher	33	0	0
HENRYETTA COMMUNITY SKILLED HEALTHCARE & REHAB	Okmulgee	29	0	0
HENSLEY NURSING & REHAB	Beckham	34	0	0
HERITAGE AT BRANDON PLACE HEALTH & REHABILITATION	Oklahoma	63	0	0
HERITAGE HILLS LIVING & REHABILITATION CENTER	Pittsburg	59	0	0
HERITAGE MANOR	Oklahoma	53	0	0
HERITAGE PARK	Oklahoma	49	0	0
HERITAGE SKILLED NURSING AND THERAPY	Pottawatomie	59	0	0
HERITAGE VILLA NURSING CENTER	Washington	64	0	0
HERITAGE VILLAGE NURSING HOME	Hughes	61	0	0
HIGHER CALL NURSING CENTER	Ottawa	*	*	*
HIGHLAND PARK HEALTH CARE	Okmulgee	67	0	0
HILL NURSING HOME, INC.	McCurtain	33	0	0
HILLCREST MANOR NURSING CENTER	Kay	40	0	0
HOBART NURSING & REHAB	Kiowa	36	0	0
HOLIDAY HEIGHTS HEALTHCARE	Cleveland	39	0	0
HOMESTEAD OF HUGO	Choctaw	46	0	0
IGNITE MEDICAL RESORT ADAMS PARC	Washington	49	0	0
IGNITE MEDICAL RESORT NORMAN, LLC	Cleveland	75	0	0
IGNITE MEDICAL RESORT OKC, LLC	Oklahoma	70	0	0
JAN FRANCES CARE CENTER	Pontotoc	41	0	0
KINGWOOD SKILLED NURSING AND THERAPY	Oklahoma	54	0	0
LAKE COUNTRY NURSING CENTER	Love	52	0	0
LAKELAND MANOR, INC	Carter	37	0	0
LAKEVIEW NURSING & REHAB	McIntosh	48	0	0
LANDMARK OF MIDWEST CITY REHABILITATION AND NURSIN	Oklahoma	62	0	0
LANE NURSING & VENTILATOR CARE	Rogers	35	0	0
LATIMER NURSING HOME	Latimer	27	0	0
LEISURE VILLAGE HEALTH CARE CENTER	Tulsa	78	0	0
LEXINGTON NURSING HOME, INC.	Cleveland	43	0	0
LINDSAY NURSING & REHAB	Garvin	39	0	0
LINWOOD VILLAGE NURSING & RETIREMENT APTS	Payne	34	0	0
MAGNOLIA CREEK SKILLED NURSING AND THERAPY	Jackson	80	1	0
MANGUM SKILLED NURSING AND THERAPY	Greer	36	0	0

Provider Name	County	Current Census	Resident Cases	Staff Cases
MAPLE HEALTHCARE AND REHAB	Ottawa	13	0	0
MAPLE LAWN NURSING AND REHABILITATION	Blaine	34	0	0
MAPLEWOOD CARE CENTER	Tulsa	119	0	0
MARLOW NURSING & REHAB	Stephens	26	0	0
MCALESTER NURSING & REHAB	Pittsburg	41	0	0
MCLOUD NURSING CENTER	Pottawatomie	49	0	0
MCMAHON-TOMLINSON NURSING CENTER	Comanche	75	0	0
MEADOWBROOK NURSING CENTER	Mayes	27	0	0
MEADOWLAKE ESTATES	Cleveland	110	0	0
MEDICAL PARK WEST REHABILITATION & SKILLED CARE	Cleveland	90	0	0
MEDICALODGES DEWEY	Washington	37	0	0
MEEKER NURSING CENTER	Lincoln	35	0	0
MEMORIAL HEIGHTS NURSING CENTER	McCurtain	51	0	0
MEMORIAL NURSING CENTER	Tillman	24	0	0
MEMORY CARE CENTER AT EMERALD	Rogers	59	0	0
MERIDIAN NURSING HOME	Stephens	33	0	0
MIAMI NURSING CENTER, LLC	Ottawa	59	0	0
MID-DEL SKILLED NURSING AND THERAPY	Oklahoma	39	0	0
MITCHELL MANOR	Pittsburg	69	0	0
MONROE MANOR	Delaware	38	0	0
MONTEREAU, INC	Tulsa	68	0	0
MONTEVISTA REHABILITATION AND SKILLED	Comanche	96	0	0
MOORELAND HERITAGE MANOR	Woodward	29	0	0
MUSCOGEE (CREEK) NATION SKILLED NURSING FACILITY	Okmulgee	6*	0*	0*
MUSKOGEE NURSING CENTER	Muskogee	33	0	0
NEW HOPE RETIREMENT & CARE CENTER	Pittsburg	44	0	0
NOBLE HEALTH CARE CENTER	Cleveland	87	0	0
NORTH COUNTY CENTER FOR NURSING AND REHABILITATION	Tulsa	38	0	0
NORTH WINDS LIVING CENTER	Oklahoma	21	0	0
NORTHWEST NURSING CENTER	Oklahoma	56	0	0
NOWATA NURSING CENTER	Nowata	29	0	0
OAK HILLS LIVING CENTER	Oklahoma	93	0	0
OAKRIDGE NURSING CENTER	Bryan	51	0	0
OK VETERANS CENTER, TALIHINA	Latimer	*	*	*
OKEMAH CARE CENTER	Okfuskee	42	0	0
OKLAHOMA MEMORY CARE INSTITUTE	Tulsa	13	1	2
OSAGE NURSING HOME, LLC	Nowata	27	0	0
PARK PLACE HEALTHCARE AND REHAB	Oklahoma	16	0	0

Provider Name	County	Current Census	Resident Cases	Staff Cases
PARKHILL NORTH NURSING HOME	Mayes	36	0	0
PARKLAND MANOR LIVING CENTER	Lincoln	20	0	0
PAULS VALLEY CARE CENTER	Garvin	23	0	0
PERRY GREEN VALLEY NURSING CENTER, LLC	Noble	47	0	0
PLEASANT VALLEY HEALTH CARE CENTER	Muskogee	71	0	0
POCOLA HEALTH AND REHAB	Le Flore	40	0	0
PONCA CITY NURSING & REHABILITATION CENTER	Kay	76	0	0
PURCELL CARE CENTER	McClain	29	0	0
QUAIL RIDGE LIVING CENTER, INC	Delaware	65	0	0
QUINTON MANOR	Pittsburg	*	0*	0*
RAINBOW HEALTH CARE COMMUNITY AND RAINBOW ASSISTED	Creek	75	0	0
RAINBOW TERRACE CARE CENTER	Okfuskee	26	0	0
RANCH TERRACE NURSING HOME	Creek	38	0	0
RANCHWOOD NURSING CENTER	Canadian	114	0	0
RIVER OAKS SKILLED NURSING AND THERAPY	Canadian	77	0	0
RIVER VALLEY SKILLED NURSING AND THERAPY	Custer	56	0	0
RIVERSIDE HEALTH SERVICES	Le Flore	33	0	0
ROLLING HILLS CARE CENTER	Rogers	50	0	0
RUTH WILSON HURLEY MANOR	Coal	41	0	0
SAINT SIMEONS EPISCOPAL HOME	Tulsa		0	0
SAND SPRINGS NURSING AND REHABILITATION	Tulsa	46	0	0
SEILING NURSING CENTER	Dewey	23	0	0
SEMINOLE CARE AND REHABILITATION CENTER	Seminole	87	0	1
SEMINOLE PIONEER NURSING HOME	Seminole	44	0	0
SENIOR SUITES HEALTHCARE	Tulsa	80*	0*	0*
SENIOR VILLAGE HEALTHCARE	McClain	39	0	0
SEQUOYAH EAST NURSING CENTER, LLC	Sequoyah	47	0	0
SEQUOYAH MANOR, LLC	Sequoyah	62	0	0
SEQUOYAH POINTE LIVING CENTER	Tulsa	52	0	0
SEQUOYAH POINTE SKILLED NURSING AND THERAPY	Cherokee	53	0	0
SHADY REST CARE CENTER	Mayes	27	0	0
SHANOAN SPRINGS NURSING AND REHABILITATION	Grady	52	0	0
SHARE MEDICAL CENTER	Woods	38	0	0
SHATTUCK NURSING CENTER	Ellis	41	0	0
SHAWN MANOR NURSING HOME	Kay	30	0	0
SHAWNEE CARE CENTER	Pottawatomie	55	0	0
SHAWNEE COLONIAL ESTATES NURSING HOME	Pottawatomie	76	0	0
SHERWOOD MANOR NURSING HOME	Tulsa	60	0	0

Provider Name	County	Current Census	Resident Cases	Staff Cases
SIENNA EXTENDED CARE & REHAB	Oklahoma	75	0	0
SKIATOOK NURSING HOME,LLC	Osage	35*	0*	0*
SKYVIEW NURSING CENTER	Oklahoma	32	0	0
SOUTH PARK EAST	Oklahoma	29	0	0
SOUTH POINTE REHABILITATION AND CARE CENTER	Oklahoma	147	0	0
SOUTHBROOK HEALTHCARE, INC	Carter	47	0	0
SOUTHERN HILLS REHABILITATION CENTER	Tulsa	61	0	0
SOUTHERN OAKS CARE CENTER	Pawnee	34	0	0
SOUTHERN POINTE LIVING CENTER	Bryan	47	0	0
SPANISH COVE HOUSING AUTHORITY	Canadian	42	0	0
SPIRO NURSING HOME, INC.	Le Flore	53	0	0
ST. ANN'S SKILLED NURSING AND THERAPY	Oklahoma	98	0	0
STILLWATER CREEK SKILLED NURSING AND THERAPY	Payne	70	0	0
STILWELL NURSING HOME, LLC	Adair	58	0	0
STROUD HEALTH CARE CENTER SOUTH	Lincoln	49	0	0
SUMMERS HEALTHCARE, LLC	Blaine	24	0	0
SUNSET ESTATES OF PURCELL	McClain	45	0	0
TALIHINA MANOR	Le Flore	27	0	0
TEMPLE MANOR NURSING HOME	Cotton	35	0	0
THE COMMONS	Garfield	80	0	0
THE COTTAGE EXTENDED CARE	Tulsa	77*	0*	0*
THE FOUNTAINS AT CANTERBURY	Oklahoma	36	0	0
THE GARDENS	Creek	43	0	0
THE GOLDEN RULE HOME	Pottawatomie	52	0	0
THE GRAND AT BETHANY SKILLED NURSING AND THERAPY	Oklahoma	94	0	0
THE HEALTH CENTER AT CONCORDIA	Oklahoma	29	0	0
THE HIGHLANDS AT OWASSO	Tulsa	89	0	0
THE KING'S DAUGHTERS & SONS NURSING HOME	Bryan	47	0	0
THE LAKES	Oklahoma	52	0	0
THE LIVING CENTER	Garfield	21	0	0
THE LODGE AT BROOKLINE	Oklahoma	36	0	0
THE OAKS HEALTHCARE CENTER	Le Flore	83	0	0
THE REGENCY SKILLED NURSING AND THERAPY	Pottawatomie	92	0	0
THE SPRINGS SKILLED NURSING AND THERAPY	Muskogee	85	0	0
THE TIMBERS SKILLED NURSING AND THERAPY	Oklahoma	94	2	0
THE VILLAGES AT SOUTHERN HILLS	Tulsa	102	0	0
THE WILSHIRE SKILLED NURSING AND THERAPY	Oklahoma	30	0	0
THE WOLFE LIVING CENTER AT SUMMIT RIDGE	Oklahoma	37	0	0

Provider Name	County	Current Census	Resident Cases	Staff Cases
THUNDER CARE AND REHABILITATION	Cleveland	76	0	0
TIDWELL LIVING CENTER	Latimer	33	0	0
TOWN OF VICI NURSING HOME	Dewey	41	0	0
TRINITY WOODS, INC.	Tulsa	50	0	0
TULSA NURSING CENTER	Tulsa	95	0	0
TUSCANY VILLAGE NURSING CENTER	Oklahoma	109	0	0
TUTTLE CARE CENTER	Grady	38	0	0
24TH PLACE	Cleveland	52	0	0
UNIVERSITY PARK SKILLED NURSING AND THERAPY MEMORY	Cherokee	65	0	0
UNIVERSITY VILLAGE RETIREMENT COMMUNITY	Tulsa	68	0	0
VIAN NURSING & REHAB, LLC	Sequoyah	45	0	0
VILLAGE HEALTH CARE CENTER	Tulsa	48	0	0
WAGONER HEALTH & REHAB	Wagoner	54	0	0
WALNUT GROVE LIVING CENTER	Pittsburg	66	0	0
WARR ACRES NURSING CENTER	Oklahoma	40	0	0
WASHITA VALLEY LIVING CENTER	Garvin	42	0	0
WESTBROOK HEALTHCARE, INC	Jefferson	30	0	0
WESTERN SKILLED NURSING AND THERAPY	Harper	27	0	0
WESTHAVEN NURSING HOME	Payne	62	0	0
WEWOKA HEALTHCARE CENTER	Seminole	34	0	0
WHISPERING OAKS	Carter			
WILDEWOOD SKILLED NURSING AND THERAPY	Oklahoma	63	0	0
WILKINS HEALTH & REHABILITATION COMMUNITY	Stephens	101	0	0
WILLOW CREEK HEALTH CARE	Logan	52	0	0
WILLOW HAVEN NURSING HOME	Kay	29	0	0
WILLOW PARK HEALTH CARE CENTER	Comanche	68	0	0
WILSON NURSING CENTER	Carter	25	0	0
WINDRIDGE NURSING AND REHABILITATION CENTER	Ottawa	34	0	0
WINDSOR HILLS NURSING CENTER	Oklahoma	64	0	0
WOODLANDS SKILLED NURSING AND THERAPY	Okmulgee	57	0	0
WOODVIEW HOME, INC.	Carter	38	0	0
WOODWARD SKILLED NURSING AND THERAPY	Woodward	58	0	0
YORK MANOR NURSING HOME	Muskogee	43	0	0
ZARROW POINTE	Tulsa	58	0	0

Source: Data from COVID-19 Nursing Home Data Week ending 3/20/2022 Notes: *Facility did not report data/had missing data for 1 or more weeks.

Additional data can be found at https://data.cms.gov/covid-19/covid-19-nursing-home-data

ACKNOWLEDGEMENT

The weekly report is made by possible through the efforts of county and city public health and healthcare professionals.

.....

NOTES

Every effort is made to ensure accuracy and the data is up-to-date for the time period reported.

DISCLAIMER

The purpose of publishing aggregated statistical COVID-19 data through the OSDH Dashboard, the Executive Order Report, and the Weekly Epidemiology and Surveillance Report is to support the needs of the general public in receiving important and necessary information regarding the state of the health and safety of the citizens of Oklahoma. These resources may be used only for statistical purposes and may not be used in any way that would determine the identity of any reported cases.