OKLAHOMA COVID-19 WEEKLY REPORT

Weekly Epidemiology and Surveillance Report April 17-23, 2022



PURPOSE To provide up-to-date weekly epidemiological data on COVID-19 in Oklahoma.

WEEKLY SUMMARY FOR APRIL 17-23, 2022

Cases ¹	
Previously Reported Cases	1,038,224
New Cases week of April 17 – April 23	686
Total Cumulative Cases	1,039,953
Deaths ²	
Previously Reported Deaths	14,219
Newly Reported Deaths	48
Total Deaths	14,267

^{1.} Weekly case total is based on the number of cases with a symptom onset/specimen collection date in the given time frame. The cumulative total includes new cases as well as older cases identified as a result of delayed reported.

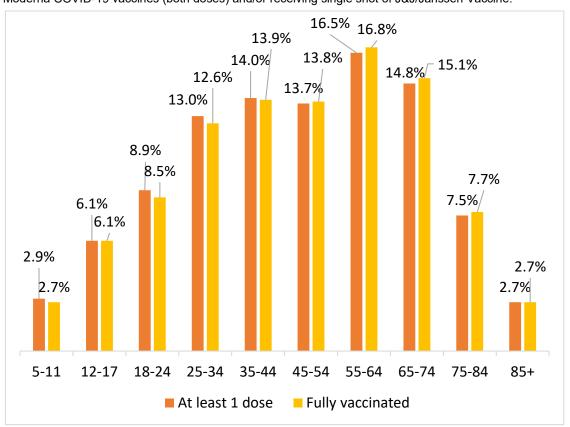
2. Newly reported deaths had dates of death ranging from 2021 to April 2022 with the majority occurring February and March 2022. Please refer to the graph on page 9 which shows when newly reported deaths occurred.

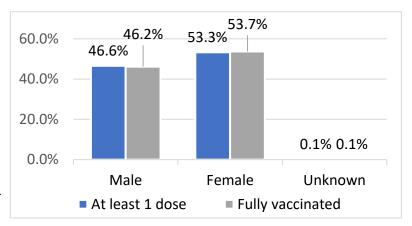
COVID- 19 VACCINE DATA BY TOTAL AND KEY METRICS¹

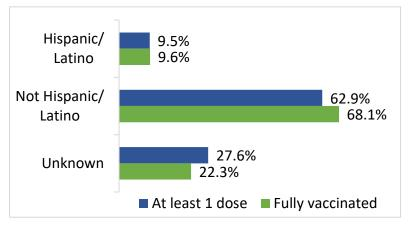
	April 20 - April 26	Total Number
Doses Administered	19,851	4,801,295
At least 1 dose ²	2,673	2,219,211
Fully vaccinated ³	3,182	1,880,625

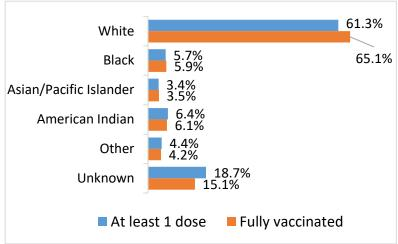
1. Doses administered amount does not include doses administered by federal entities in Oklahoma.

- 2. At least one does refers to individuals (ages 5 years+) receiving Pfizer and Moderna COVID-19 vaccines and/or receiving single shot of J&J/Janssen Vaccine.
- 3. Fully vaccinated refers to individuals (ages 5 years+) fully vaccinated after receiving either Pfizer and/or Moderna COVID-19 vaccines (both doses) and/or receiving single shot of J&J/Janssen Vaccine.









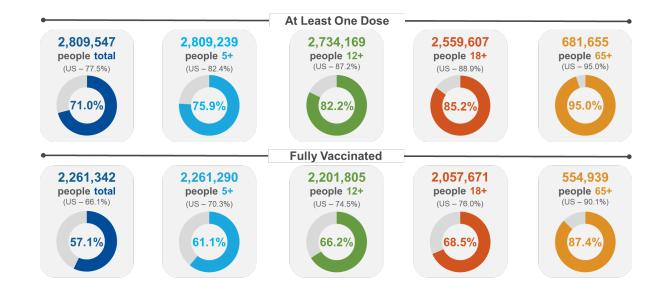
Source: COVID-19 Vaccination Reporting Specification Dataset Oklahoma State Immunization

Information System (OSIIS). Data reflect information entered as of 11:59PM 4/26/2022. <u>Data does not include doses administered by federal entities in Oklahoma</u>

COVID-19 VACCINATIONS IN OKLAHOMA - FEDERAL AND STATE, AS OF APRIL 26, 2022

	Count*	Adult Rate per 100K
Total Doses Administered	5,897,164	180,461
Additional doses (booster/3rd) Administered	845,699	Na

^{*}Includes state and federal administered doses.



Percent of 5+ Population with At Least 1 Dose-Oklahoma Counties

County	At Least 1 Dose (%)	County	At Least 1 Dose (%)	County	At Least 1 Dose (%)	County	At Least 1 Dose (%)	County	At Least 1 Dose (%)
Adair	58.8%	Cotton	63.0%	Jackson	67.6%	McIntosh	65.4%	Roger Mills	44.3%
Alfalfa	53.5%	Craig	71.1%	Jefferson	53.1%	Murray	55.2%	Rogers	58.8%
Atoka	43.7%	Creek	54.5%	Johnston	54.0%	Muskogee	70.9%	Seminole	66.8%
Beaver	40.1%	Custer	61.3%	Kay	54.3%	Noble	78.0%	Sequoyah	57.0%
Beckham	50.8%	Delaware	57.4%	Kingfisher	58.6%	Nowata	61.8%	Stephens	60.7%
Blaine	57.7%	Dewey	30.4%	Kiowa	63.6%	Okfuskee	55.9%	Texas	59.5%
Bryan	55.4%	Ellis	42.5%	Latimer	41.7%	Oklahoma	89.0%	Tillman	62.9%
Caddo	81.6%	Garfield	63.8%	LeFlore	49.1%	Okmulgee	52.3%	Tulsa	82.2%
Canadian	77.7%	Garvin	58.2%	Lincoln	51.3%	Osage	44.5%	Wagoner	60.5%
Carter	58.3%	Grady	49.5%	Logan	44.8%	Ottawa	51.1%	Washington	60.4%
Cherokee	70.9%	Grant	52.7%	Love	55.2%	Pawnee	62.0%	Washita	49.2%
Choctaw	45.1%	Greer	44.6%	Major	59.8%	Payne	63.0%	Woods	51.3%
Cimarron	43.1%	Harmon	61.5%	Marshall	59.0%	Pittsburg	57.4%	Woodward	46.8%
Cleveland	75.1%	Harper	53.8%	Mayes	57.5%	Pontotoc	66.0%		
Coal	50.0%	Haskell	51.0%	McClain	61.6%	Pottawatomie	65.4%		
Comanche	80.0%	Hughes	57.1%	McCurtain	46.5%	Pushmataha	43.4%		


Source: CDC COVID Data Tracker - COVID-19 Vaccinations in the United States and COVID-19 Integrated County View. Posted: 4/26/2022

STATE ADMINISTERED COVID- 19 VACCINATION DEMOGRAPHICS*

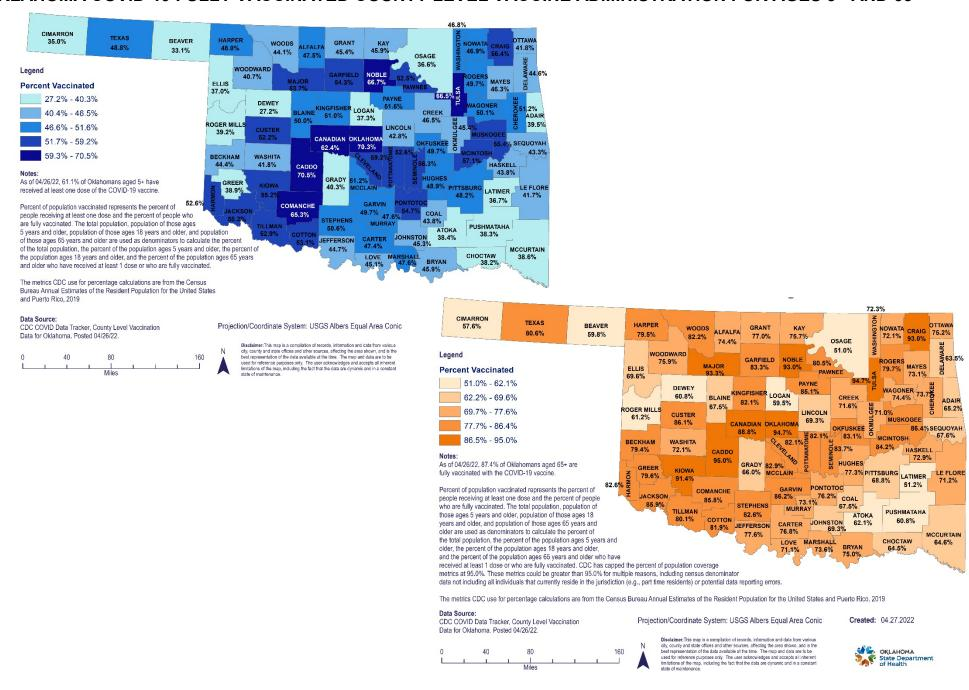
		Total Population	People who received	People who are fully vaccinated
		≥5 years of age	at least 1 dose	
Oklahoma		3,727,267	2,219,211 (59.5%)	1,880,625 (50.5%)
Gender				
	Male	1,841,326 (49.4%)	1,033,188 (56.1%)	867,987 (47.1%)
	Female	1,885,941 (50.6%)	1,182,979 (62.7%)	1,010,702 (53.6%)
	Unknown		3,044	1,936
Age group				
	5-11	376,571 (10.1%)	63,619 (16.9%)	50,961 (13.5%)
	12-17	323,433 (8.7%)	134,923 (41.7%)	115,058 (35.6%)
	18-24	381,974 (10.2%)	196,483 (51.4%)	159,829 (41.8%)
	25-34	545,036 (14.6%)	287,678 (52.8%)	237,103 (43.5%)
	35-44	505,948 (13.6%)	310,062 (61.3%)	261,655 (51.7%)
	45-54	451,176 (12.1%)	304,596 (67.5%)	259,329 (57.5%)
	55-64	489,970 (13.1%)	367,237 (75.0%)	315,210 (64.3%)
	65-74	380,547 (10.2%)	327,546 (86.1%)	284,343 (74.7%)
	75-84	197,625 (5.3%)	166,992 (84.5%)	145,521 (73.6%)
	85+	74,987 (2.0%)	59,916 (79.9%)	51,592 (68.8%)
Race				
	White	2,889,695 (77.5%)	1,360,059 (47.1%)	1,225,163 (42.4%)
	Black	330,151 (8.9%)	127,185 (38.5%)	110,976 (33.6%)
	Asian/PI	107,435 (2.9%)	76,272 (71.0%)	66,464 (61.9%)
	American Indian	399,986 (10.7%)	141,925 (35.5%)	114,900 (28.7%)
	Other	-	98,585	79,639
	Unknown	-	415,185	283,483
Ethnicity				
_	Hispanic or Latino	403,212 (10.8%)	210,974 (52.3%)	180,959 (44.9%)
	Not Hispanic or Latino	3,324,055 (89.2%)	1,395,529 (42.0%)	1,280,570 (38.5%)
	Unknown	-	612,708	419,096

Note: Fully vaccinated refers to individuals (ages 5 years+) completing series after receiving either Pfizer and/or Moderna COVID-19 vaccines (both doses) and/or receiving single shot of J&J/Janssen Vaccine. Data Source: 1. Vintage 2020 bridged-race postcensal population estimates files contain estimates of the resident population of the United States as of April 1, 2010 - July 1, 2020 (based on the 2010 census). Released by the National Center for Health Statistics (NCHS) 2. Vaccination Reporting Specification (CVRS) Dataset - Oklahoma State Immunization Information System (OSIIS); Data reflect information entered as of 11:59PM 4/26/2022. *Data does not include doses administered by federal entities in Oklahoma.

OKLAHOMA COVID-19 AT LEAST 1 DOSE COUNTY LEVEL VACCINE ADMINISTRATION FOR AGES 5+ AND 65+

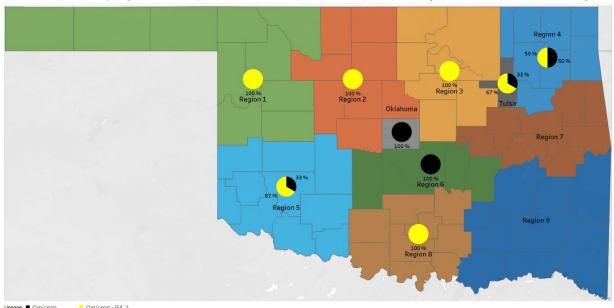


OKLAHOMA COVID-19 FULLY VACCINATED COUNTY LEVEL VACCINE ADMINISTRATION FOR AGES 5+ AND 65+



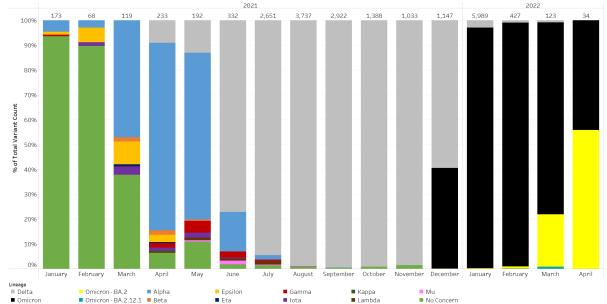
COVID-19 VARIANT STRAINS SEQUENCED*

Variant Proportions by Region, Dates of Specimen Collection: April 4, 2022 - April 13, 2022, (N=20; Omicron - BA.2 n=13, 65%):



*No results for sequenced specimens collected between 4/4-4/13 were available at the time of this report for region 7 and 9.





Note: Data presented represent samples sequenced by the Oklahoma Public Health Lab (PHL) or other Reference Labs that reported the results to the OSDH. The PHL sequences all samples which are received and that meet necessary sample collection and specimen quality requirements. As additional samples are sequenced, these percentages may change.

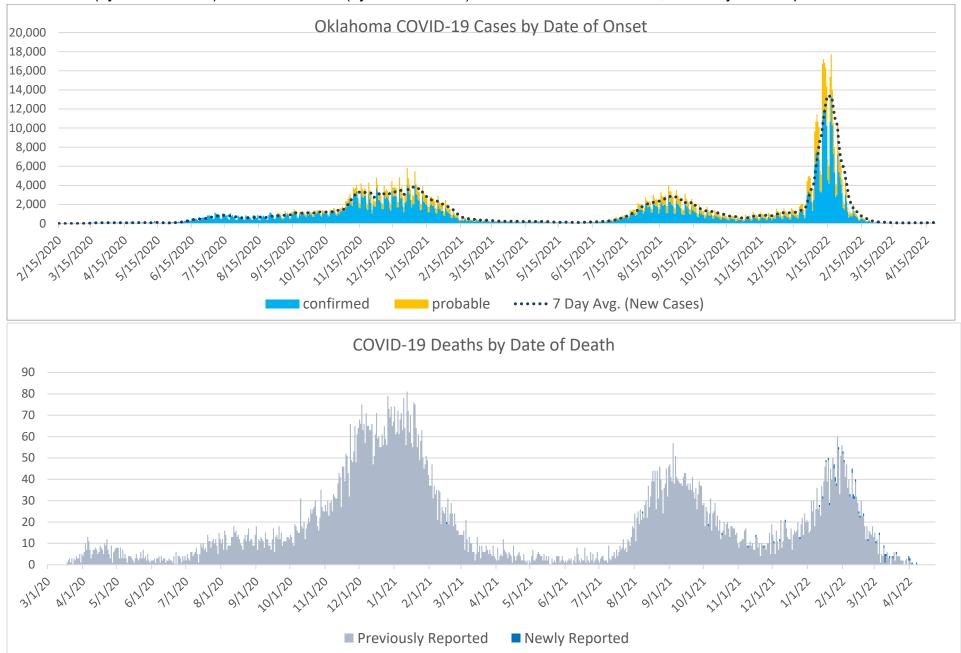
DISTRIBUTION OF RECENT COVID-19 HOSPITAL ADMISSIONS BY VACCINATION STATUS AND AGE GROUP AS OF APRIL 26, 2022⁺

		Hospital Admissions	Percentage within	Percentage of
Vaccination Status	Age Group	in the last 30 days***	Vaccination Status Category	Total Hospitalizations
Non-Vaccinated	Under 1- 4	1	3.2%	1.0%
	5-17	4	12.9%	4.1%
	18-35	1	3.2%	1.0%
	36-49	2	6.5%	2.0%
	50-64	5	16.1%	5.1%
	65+	18	58.1%	18.4%
	Unknown	0	0.0%	0.0%
	Total	31	100.0%	31.6%
Fully Vaccinated*	5-17	0	0.0%	0.0%
	18-35	5	9.3%	5.1%
	36-49	0	0.0%	0.0%
	50-64	6	11.1%	6.1%
	65+	15	27.8%	15.3%
	Unknown	28	51.9%	28.6%
	Total	54	100.0%	55.1%
Partially Vaccinated**	5-17	0	0.0%	0.0%
	18-35	0	0.0%	0.0%
	36-49	0	0.0%	0.0%
	50-64	0	0.0%	0.0%
	65+	13	100.0%	13.3%
	Unknown	0	0.0%	0.0%
	Total	13	100.0%	13.3%
Total Hospitalizations			98	

^{*}Data are preliminary and subject to change as more information is gathered, reviewed and quality assurance procedures are applied. The information presented in the table above (hospital admissions by vaccination status) will be limited to cases reported two (2) weeks prior allowing for additional review and quality assurance checks to be applied. *Fully Vaccinated Vaccine breakthrough cases are defined as an individual with a COVID-19 positive laboratory results (PCR/Antigen) and documentation of COVID-19 vaccination that meets the definition of fully vaccinated. (Individuals are considered fully vaccinated ≥2 weeks after receiving the last dose in the COVID-19 vaccine series.) **Partially Vaccinated Vaccine breakthrough cases is defined as an individual with a COVID-19 the first dose in a 2-dose COVID-19 vaccine series.) ***Numbers based on hospital admission date within the past 30 days as reported in the OSDH PHIDDO system.

CASES AND DEATHS

New cases (by date of onset) and new deaths (by date of death) of COVID-19 in Oklahoma, February 2020–April 2022



Please note the different axes for new cases (top—from 0 to 20,000 for new cases) and new deaths (bottom—from 0 to 90 for new deaths).

DEMOGRAPHIC INFORMATION FOR 2022 CASES AS OF APRIL 27, 2022

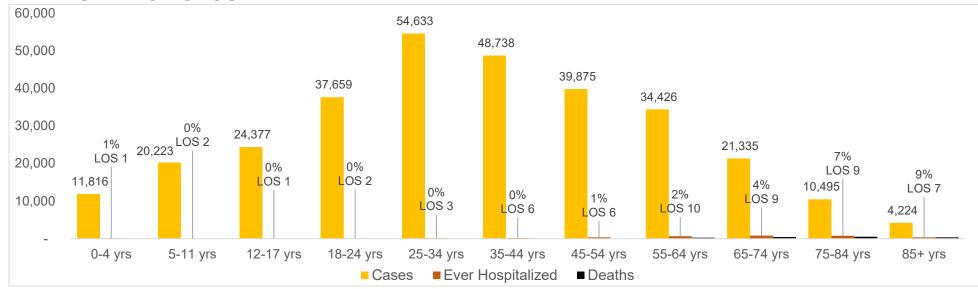
	Case			aths	2022	2022	
	count	(%) ¹	cour	nt (%) ¹	Incidence Rate ²	Mortality Rate	
Oklahoma	307,8	78	1,739		7,734.1	43.7	
Gender							
Male	136,332	(44.3)	978	(56.2)	6,916.3	49.6	
Female	171,546	(55.7)	761	(43.8)	8,536.3	37.9	
Unknown	0	(0.0)	0	(0.0)			
Age group							
Under 1- 4	11,816	(3.8)	2	(0.1)	4,660.8	0.8	
5-11	20,223	(6.6)	1	(0.1)	5,370.3	0.3	
12-17	24,377	(7.9)	0	(0.0)	7,537.0	0.0	
18-24	37,659	(12.2)	2	(0.1)	9,859.0	0.5	
25-34	54,633	(17.7)	13	(0.7)	10,023.7	2.4	
35-44	48,738	(15.8)	38	(2.2)	9,633.0	7.5	
45-54	39,875	(13.0)	104	(6.0)	8,838.0	23.1	
55-64	34,426	(11.2)	263	(15.1)	7,026.1	53.7	
65-74	21,335	(6.9)	461	(26.5)	5,606.4	121.1	
75-84	10,495	(3.4)	508	(29.2)	5,310.6	257.1	
85+	4,224	(1.4)	347	(20.0)	5,633.0	462.7	
Unknown	77	(0.0)	0	(0.0)			
Race							
American Indian or Alaska Native	34,553	(11.2)	88	(5.1)	9,041.6	23.0	
Asian or Pacific Islander	3,908	(1.3)	10	(0.6)	3,714.2	9.5	
Black or African American	16,990	(5.5)	79	(4.5)	5,477.0	25.5	
At Least 2 or More Races	931	(0.3)	1	(0.1)	361.7	0.4	
White	141,003	(45.8)	1,004	(57.7)	4,819.3	34.3	
Unknown/Other	110,493	(35.9)	557	(32.0)			
Ethnicity		-		-			
Hispanic or Latino	18,120	(5.9)	36	(2.1)	4,004.5	8.0	
Not Hispanic or Latino	155,649	(50.6)	902	(51.9)	4,411.4	25.6	
Unknown/Other	134,109	(43.6)	801	(46.1)			

^{1.} Percentages may not add up to 100 due to rounding. 2. Rate per 100,000 population based on 2020 Census Population data.

NEW CASES, HOSPITALIZATIONS, AND DEATHS BY AGE GROUP FOR WEEK OF APR 17-23

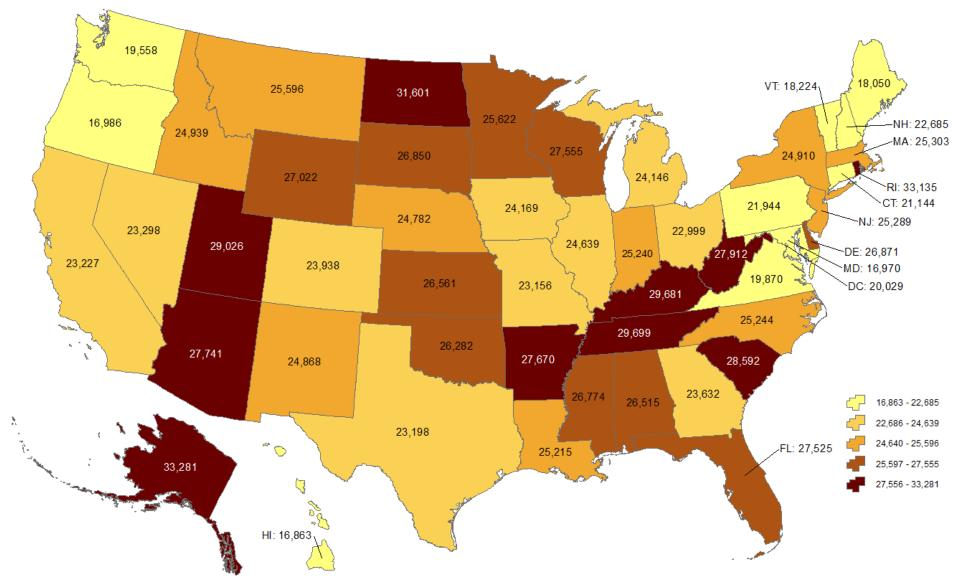
Age group	Percentage of Population Fully Vaccinated	New Cases (%)	New Hospitalizations Reported (%)	New Deaths Confirmed (%)
Under 1-4	-	38 (5.5%)	0 (0.0%)	-1
5-11	13.5%	24 (3.5%)	-2	0 (0.0%)
12-17	35.6%	19 (2.8%)	0 (0.0%)	0 (0.0%)
18-24	41.8%	63 (9.2%)	2 (11.8%)	0 (0.0%)
25-34	43.5%	116 (16.9%)	-2	1 (2.1%)
35-44	51.7%	100 (14.6%)	-2	1 (2.1%)
45-54	57.5%	76 (11.1%)	2 (11.8%)	3 (6.3%)
55-64	64.3%	90 (13.1%)	-9	4 (8.3%)
65-74	74.7%	87 (12.7%)	7 (41.2%)	12 (25.0%)
75-84	73.6%	46 (6.7%)	10 (58.8%)	15 (31.3%)
85+	68.8%	27 (3.9%)	11 (64.7%)	13 (27.1%)
Unknown	-	0	0	0

2022 CASES, PERCENT HOSPITALIZED, AVERAGE LENGTH OF STAY (JANUARY 2022 CASES) AND DEATHS BY AGE GROUP



OKLAHOMA IN COMPARISON Cumulative incidence of reported COVID-19 cases

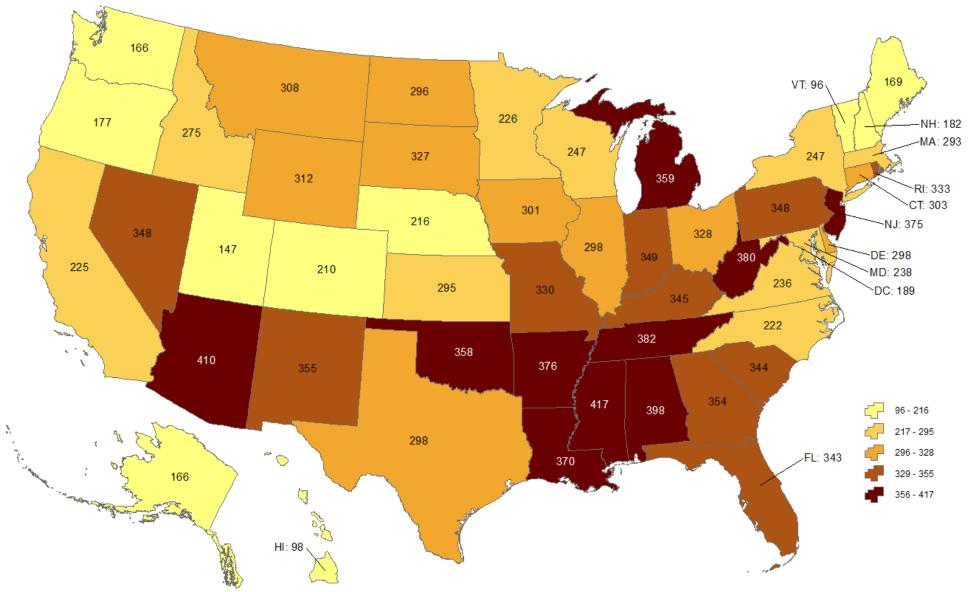
Oklahoma ranks 19 (out of all States and DC) in the cumulative incidence (per 100,000 persons) of reported COVID-19 cases in the US.



Data from CDC. Available at https://www.cdc.gov/covid-data-tracker/index.html Data as of April 26, 2022

Cumulative death rate of reported COVID-19 cases

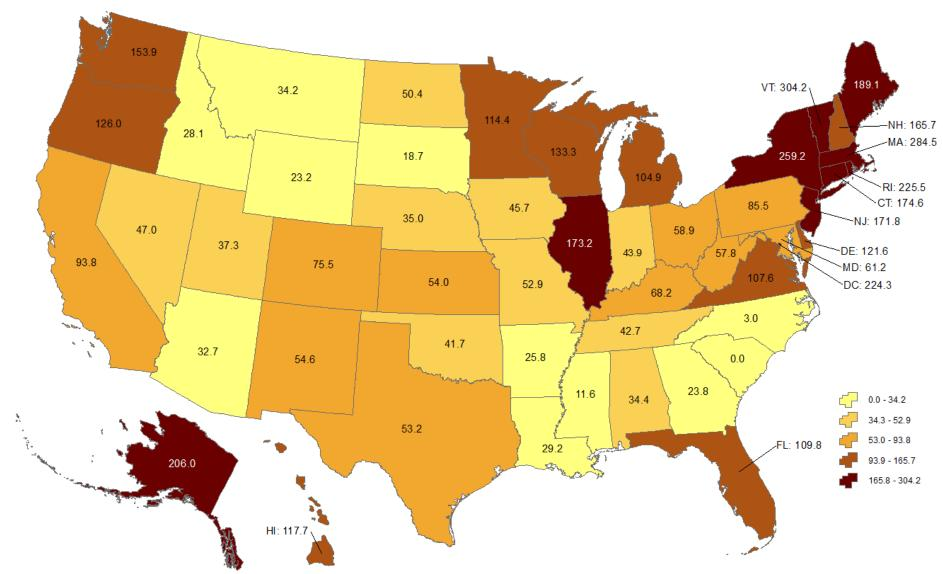
Oklahoma ranks 10 (out of all States and DC) in the cumulative death rate (per 100,000 persons) of reported COVID-19 cases in the US.



Data from CDC. Available at https://www.cdc.gov/covid-data-tracker/index.html Data as of April 26, 2022

Cumulative incidence of reported COVID-19 cases in last 7 days

Oklahoma ranks **37** (out of all States and DC) in the cumulative incidence (per 100,000 persons) of reported COVID-19 cases in the last 7 days.

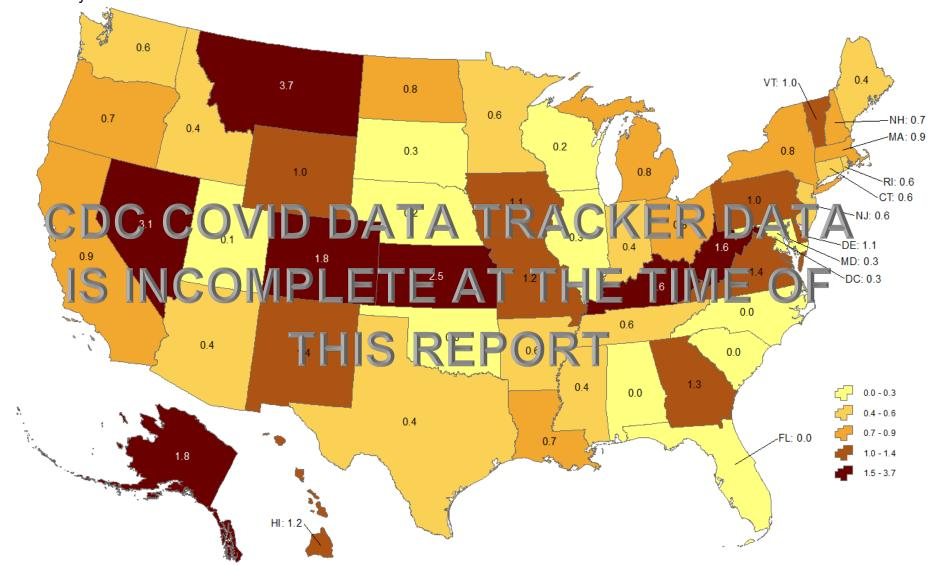


Data from CDC. Available at https://www.cdc.gov/covid-data-tracker/index.html Data as of April 26, 2022

NOTE: Totals per 100,000 people in the last 7 days are calculated as the 7-day moving average of new cases or deaths (April 26, 2022 + 6 preceding days divided by 7) per 100,000 people using the U.S. Census Bureau, 2019.

Cumulative death rate of reported COVID-19 cases in last 7 days

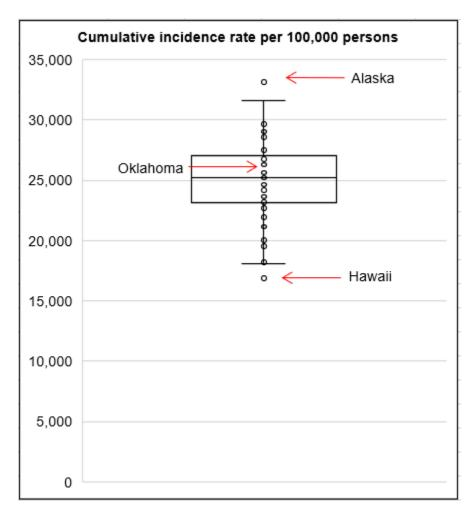
Oklahoma ranks **NA** (out of all States and DC) in the cumulative death rate (per 100,000 persons) of reported COVID-19 cases in the last 7 days.

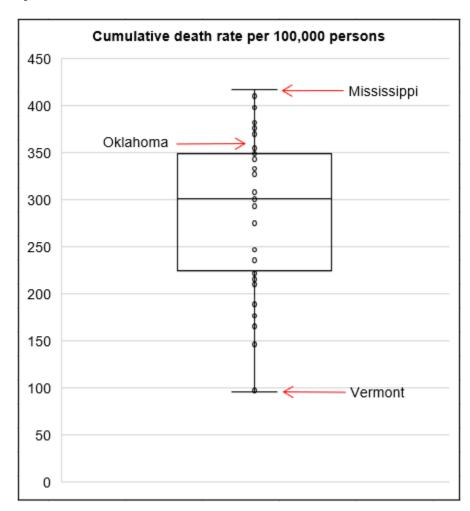


Data from CDC. Available at https://www.cdc.gov/covid-data-tracker/index.html: Data as of April 26, 2022

NOTE: Totals per 100,000 people in the last 7 days are calculated as the 7-day moving average of new cases or deaths (April 26, 2022 + 6 preceding days divided by 7) per 100,000 people using the U.S. Census Bureau, 2019.

Cumulative incidence and cumulative death rate of reported COVID-19 cases





Interpretation: Oklahoma has cumulative incidence rate that is **below the 75**th **percentile** of the US and cumulative death rate that is **above the 75**th **percentile** for the US.

Data from CDC. Available at https://www.cdc.gov/covid-data-tracker/index.html Data as of April 26, 2022

.....

OKLAHOMA EXCESS DEATH ANALYSIS

- + indicates observed count above threshold
- g Predicted number of deaths from all causes
- average expected number of deaths
- upper bound threshold for excess deaths

Weekly number of deaths (from all causes)

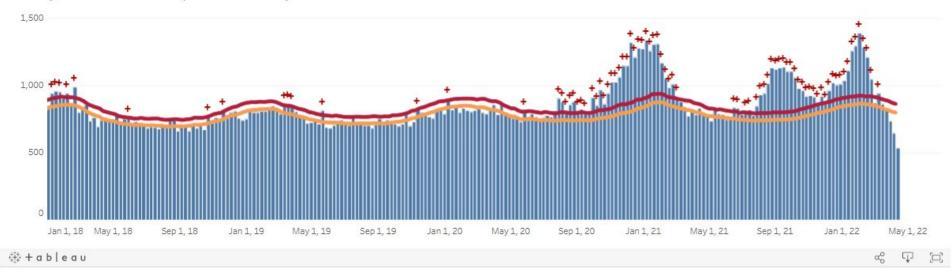


Figure notes: Contains data up to the week-ending date of April 9, 2022. Data in recent weeks are incomplete. Only 60% of the death records are submitted to NCHS within 10 days of the date of death, and completeness varies by jurisdiction.

Source: CDC, National Center for Health Statistics, https://www.cdc.gov/nchs/nvss/vsrr/covid19/excess deaths.htm#dashboard, April 28, 2022 8:00 AM

COVID-19 LONG TERM CARE FACILITY CASES, Week Ending 4/10/22

Provider Name	County	Current Census	Resident Cases	Staff Cases
ACCEL AT CRYSTAL PARK	Oklahoma			
ADA CARE CENTER	Pontotoc	46*	0*	0*
AMBASSADOR MANOR NURSING CENTER	Tulsa	104	0	0
ANADARKO NURSING & REHAB	Caddo	64	0	0
ANTLERS MANOR	Pushmataha	34	0	0
ARBOR VILLAGE	Creek	62	0	0
ARTESIAN HOME	Murray	33	0	0
ASCENSION LIVING VIA CHRISTI VILLAGE PONCA CITY	Kay	59	0	0
ASPEN HEALTH AND REHAB	Tulsa	82	0	0
ATOKA MANOR	Atoka	31	0	0
AYERS NURSING HOME	Kiowa	*	*	*
BALLARD NURSING CENTER	Pontotoc	45	0	0
BAPTIST VILLAGE OF HUGO	Choctaw	47	0	0
BAPTIST VILLAGE OF OKLAHOMA CITY	Oklahoma	79	0	0
BAPTIST VILLAGE OF OWASSO	Tulsa	66	0	0
BARNSDALL NURSING HOME	Osage	28	0	0
BARTLESVILLE HEALTH AND REHABILITATION COMMUNITY	Washington	64	0	0
BEACON RIDGE	Creek	54	0	0
BEADLES NURSING HOME	Woods	49	0	0
BEARE MANOR	Pittsburg	32	0	0
BEAVER COUNTY NURSING HOME	Beaver	37	0	0
BELL AVENUE NURSING CENTER	Beckham	47	0	0
BELLEVUE HEALTH & REHABILITATION CENTER	Oklahoma	135	0	1
BETTY ANN NURSING CENTER	Delaware	53	0	0
BINGER NURSING AND REHABILITATION	Caddo	40	0	0
BLUE RIVER HEALTHCARE, INC	Johnston	43	0	0
BOYCE MANOR NURSING HOME	Hughes	44	0	0
BRADFORD VILLAGE HEALTHCARE CENTER	Oklahoma	87	0	0
BRENTWOOD EXTENDED CARE & REHAB	Muskogee	*	0*	0*
BROADWAY LIVING CENTER	Cleveland	89	0	0
BROADWAY MANOR NURSING HOME	Muskogee	64	0	0
BROKEN ARROW NURSING HOME, INC	Tulsa	64	0	0
BROKEN BOW NURSING HOME	McCurtain	50	0	0
BROOKSIDE NURSING CENTER	Marshall	51	0	0
BROOKWOOD SKILLED NURSING AND THERAPY	Oklahoma	101	0	0
BURFORD MANOR	Murray	48*	0*	0*
CALERA MANOR	Bryan	63	0	0

Provider Name	County	Current Census	Resident Cases	Staff Cases
CALLAWAY NURSING HOME	Murray	44	0	0
CAPITOL HILL SKILLED NURSING AND THERAPY	Oklahoma	49	0	0
CARNEGIE NURSING HOME, INC.	Caddo	26	0	0
CEARU MEDICAL RESORT	Tulsa	41	0	0
CEDAR CREST MANOR	Comanche	64	0	0
CEDARCREST CARE CENTER	Tulsa	54	0	0
CHANDLER THERAPY & LIVING CENTER LLC	Lincoln	34	0	0
CHECOTAH NURSING CENTER	McIntosh	31	0	0
CHEROKEE COUNTY NURSING CENTER	Cherokee	97	0	0
CHICKASHA NURSING CENTER, INC	Grady	35	0	0
CHOCTAW NATION NURSING HOME	Pushmataha	25	0	0
CIMARRON NURSING CENTER	Kingfisher	56	0	0
CIMARRON POINTE CARE CENTER	Creek	34	0	0
CLAREMORE SKILLED NURSING AND THERAPY	Rogers	76	0	0
CLEVELAND MANOR NURSING HOME	Pawnee	44	0	0
CLINTON THERAPY & LIVING CENTER	Custer	37	0	0
COLONIAL MANOR II	Harmon	38	0	0
COLONIAL MANOR NURSING HOME, INC	Tulsa	46	0	0
COLONIAL PARK MANOR	Okfuskee	65	0	0
COLONIAL TERRACE CARE CENTER	Mayes	*	0*	0*
COMMUNITY HEALTH CARE OF GORE	Sequoyah	41	0	0
COMMUNITY HEALTH CENTER	Grant	37	0	0
CORDELL CHRISTIAN HOME	Washita	39	0	0
CORN HERITAGE VILLAGE AND REHAB	Washita	73	0	0
CORN HERITAGE VILLAGE AND REHAB OF WEATHERFORD	Custer	66	0	0
COTTONWOOD CREEK SKILLED NURSING & THERAPY	Grady	64	0	0
COUNTRY CLUB CARE NURSING AND REHABILITATION	Stephens	56	0	0
COUNTRYSIDE ESTATES	Muskogee	74	0	0
COVENANT LIVING AT INVERNESS	Creek	25	0	0
COWETA MANOR NURSING HOME	Wagoner	58	0	0
CROSS TIMBERS NURSING AND REHABILITATION	Oklahoma	80	0	0
DR W F & MADA DUNAWAY MANOR	Texas	39	0	0
DRUMRIGHT NURSING HOME	Creek	36	0	0
EASTGATE VILLAGE RETIREMENT CENTER	Muskogee	67	0	0
EASTWOOD MANOR	Ottawa	37	0	0
EDMOND HEALTH CARE CENTER	Oklahoma	80	0	0
EL RENO POST-ACUTE REHABILITATION CENTER	Canadian	35	0	0
ELK CITY NURSING AND REHABILITATION CENTER	Beckham	48	0	0
ELK CROSSING	Stephens	78	0	0

Provider Name	County	Current Census	Resident Cases	Staff Cases
ELMBROOK HOME	Carter	57	0	0
ELMWOOD MANOR NURSING HOME	Seminole	37	0	0
EMERALD CARE CENTER CLAREMORE	Rogers	108	0	0
EMERALD CARE CENTER MIDWEST	Oklahoma			
EMERALD CARE CENTER SOUTHWEST LLC	Oklahoma	57*	0*	0*
EMERALD CARE CENTER TULSA	Tulsa	58	0	0
ENGLISH VILLAGE SKILLED NURSING AND THERAPY	Jackson	61	0	0
ENID SENIOR CARE	Garfield	55	0	0
EPWORTH VILLA HEALTH SERVICES	Oklahoma	64	0	0
EUFAULA MANOR NURSING AND REHABILITATION CENTER	McIntosh	47	0	0
FAIRFAX MANOR	Osage	22	0	0
FAIRMONT SKILLED NURSING AND THERAPY	Oklahoma	97	0	0
FAIRVIEW FELLOWSHIP HOME FOR SENIOR CITIZENS, INC	Major	60	0	0
FAMILY CARE CENTER OF KINGSTON	Marshall			
FIRST SHAMROCK CARE CENTER	Kingfisher	*	0*	0*
FOREST HILLS CARE AND REHABILITATION CENTER	Tulsa	104	0	0
FORREST MANOR NURSING CENTER	Washington	58	0	0
FORT GIBSON NURSING HOME	Muskogee	39	0	0
FOUNTAIN VIEW MANOR, INC	Okmulgee	71	0	0
FOUR SEASONS REHABILITATION & CARE	Bryan	48	0	0
FRANCISCAN VILLA	Tulsa	84	0	0
GARLAND ROAD NURSING & REHAB CENTER	Garfield	91	0	0
GLENHAVEN RETIREMENT VILLAGE	Grady	48	0	0
GLENWOOD SKILLED NURSING AND THERAPY	Tulsa	72	0	0
GOLDEN AGE NURSING HOME OF GUTHRIE, LLC	Logan	97	0	0
GOLDEN OAKS VILLAGE	Garfield	57	0	0
GRACE SKILLED AND NURSING THERAPY NORMAN	Cleveland	93	0	0
GRACE SKILLED NURSING AND THERAPY JENKS	Tulsa	112	0	0
GRACEWOOD HEALTH & REHAB	Tulsa	62	0	0
GRAN GRANS PLACE	Canadian	31	0	0
GRAND LAKE VILLA	Delaware	61	0	0
GREEN COUNTRY CARE CENTER	Tulsa	78	0	0
GREENBRIER NURSING HOME	Garfield	104	0	0
GREGSTON NURSING HOME, INC.	Stephens	58	0	0
GROVE NURSING CENTER	Delaware		0	0
HARRAH NURSING CENTER	Oklahoma	65	0	0
HASKELL CARE CENTER	Muskogee	41	0	0
HASKELL COUNTY NURSING CENTER, INC	Haskell	52	0	0
HEARTSWORTH CENTER FOR NURSING & REHABILITATION	Craig	71	0	0

Provider Name	County	Current Census	Resident Cases	Staff Cases
HEAVENER NURSING & REHAB	Le Flore	64	0	0
HENNESSEY NURSING & REHAB	Kingfisher	34	0	0
HENRYETTA COMMUNITY SKILLED HEALTHCARE & REHAB	Okmulgee	27	0	0
HENSLEY NURSING & REHAB	Beckham	34	0	0
HERITAGE AT BRANDON PLACE HEALTH & REHABILITATION	Oklahoma	63	0	0
HERITAGE HILLS LIVING & REHABILITATION CENTER	Pittsburg	63	0	0
HERITAGE MANOR	Oklahoma	54	0	0
HERITAGE PARK	Oklahoma	50	0	0
HERITAGE SKILLED NURSING AND THERAPY	Pottawatomie	64	0	0
HERITAGE VILLA NURSING CENTER	Washington	63	0	0
HERITAGE VILLAGE NURSING HOME	Hughes	60	0	0
HIGHER CALL NURSING CENTER	Ottawa	*	*	*
HIGHLAND PARK HEALTH CARE	Okmulgee	60	0	0
HILL NURSING HOME, INC.	McCurtain	30	0	0
HILLCREST MANOR NURSING CENTER	Kay	40	0	0
HOBART NURSING & REHAB	Kiowa	34	0	0
HOLIDAY HEIGHTS HEALTHCARE	Cleveland	41	0	0
HOMESTEAD OF HUGO	Choctaw	45	0	0
IGNITE MEDICAL RESORT ADAMS PARC	Washington	51	0	0
IGNITE MEDICAL RESORT NORMAN, LLC	Cleveland	40	0	0
IGNITE MEDICAL RESORT OKC, LLC	Oklahoma	67	0	0
JAN FRANCES CARE CENTER	Pontotoc	41	0	0
KINGWOOD SKILLED NURSING AND THERAPY	Oklahoma	53	0	0
LAKE COUNTRY NURSING CENTER	Love	49	0	0
LAKELAND MANOR, INC	Carter	38	0	0
LAKEVIEW NURSING & REHAB	McIntosh	49	0	0
LANDMARK OF MIDWEST CITY REHABILITATION AND NURSIN	Oklahoma	63	0	0
LANE NURSING & VENTILATOR CARE	Rogers	40	0	0
LATIMER NURSING HOME	Latimer	24	0	0
LEISURE VILLAGE HEALTH CARE CENTER	Tulsa	80	0	0
LEXINGTON NURSING HOME, INC.	Cleveland	43	0	0
LINDSAY NURSING & REHAB	Garvin	41	0	0
LINWOOD VILLAGE NURSING & RETIREMENT APTS	Payne	37	0	0
MAGNOLIA CREEK SKILLED NURSING AND THERAPY	Jackson	80	1	0
MANGUM SKILLED NURSING AND THERAPY	Greer	39	0	0
MAPLE HEALTHCARE AND REHAB	Ottawa	13	0	0
MAPLE LAWN NURSING AND REHABILITATION	Blaine	37	0	0
MAPLEWOOD CARE CENTER	Tulsa	113	0	0
MARLOW NURSING & REHAB	Stephens	25	0	0

Provider Name	County	Current Census	Resident Cases	Staff Cases
MCALESTER NURSING & REHAB	Pittsburg	42	0	0
MCLOUD NURSING CENTER	Pottawatomie	45	0	0
MCMAHON-TOMLINSON NURSING CENTER	Comanche	75	0	0
MEADOWBROOK NURSING CENTER	Mayes	27	0	0
MEADOWLAKE ESTATES	Cleveland	110	0	0
MEDICAL PARK WEST REHABILITATION & SKILLED CARE	Cleveland	85	0	0
MEDICALODGES DEWEY	Washington	38	0	0
MEEKER NURSING CENTER	Lincoln	35*	0*	0*
MEMORIAL HEIGHTS NURSING CENTER	McCurtain	52	0	0
MEMORIAL NURSING CENTER	Tillman	20	0	0
MEMORY CARE CENTER AT EMERALD	Rogers	58	0	0
MERIDIAN NURSING HOME	Stephens	35	0	0
MIAMI NURSING CENTER, LLC	Ottawa	58*	0*	0*
MID-DEL SKILLED NURSING AND THERAPY	Oklahoma	42	0	0
MITCHELL MANOR	Pittsburg	66	0	0
MONROE MANOR	Delaware	39	0	0
MONTEREAU, INC	Tulsa	71	0	0
MONTEVISTA REHABILITATION AND SKILLED CARE	Comanche	101	0	0
MOORELAND HERITAGE MANOR	Woodward	29	0	0
MUSCOGEE (CREEK) NATION SKILLED NURSING FACILITY	Okmulgee	6	0	0
MUSKOGEE NURSING CENTER	Muskogee	34	0	0
NEW HOPE RETIREMENT & CARE CENTER	Pittsburg	38	0	0
NOBLE HEALTH CARE CENTER	Cleveland	82	0	0
NORTH COUNTY CENTER FOR NURSING AND REHABILITATION	Tulsa	32	0	0
NORTH WINDS LIVING CENTER	Oklahoma	23	0	0
NORTHWEST NURSING CENTER	Oklahoma	64	0	0
NOWATA NURSING CENTER	Nowata	31	0	0
OAK HILLS LIVING CENTER	Oklahoma	103	0	0
OAKRIDGE NURSING CENTER	Bryan	52	0	0
OK VETERANS CENTER, TALIHINA	Latimer	*	*	*
OKEMAH CARE CENTER	Okfuskee	44	0	0
OKLAHOMA MEMORY CARE INSTITUTE	Tulsa	13	0	0
OSAGE NURSING HOME, LLC	Nowata	27	0	0
PARC PLACE MEDICAL RESORT	Oklahoma	*	*	*
PARK PLACE HEALTHCARE AND REHAB	Oklahoma	19	0	0
PARKHILL NORTH NURSING HOME	Mayes	38	0	0
PARKLAND MANOR LIVING CENTER	Lincoln	23	0	0
PAULS VALLEY CARE CENTER	Garvin	22	0	0
PERRY GREEN VALLEY NURSING CENTER, LLC	Noble	47	0	0

Provider Name	County	Current Census	Resident Cases	Staff Cases
PLEASANT VALLEY HEALTH CARE CENTER	Muskogee	71	0	0
POCOLA HEALTH AND REHAB	Le Flore	39	0	0
PONCA CITY NURSING & REHABILITATION CENTER	Kay	70	0	0
PURCELL CARE CENTER	McClain	30	0	0
QUAIL RIDGE LIVING CENTER, INC	Delaware	67	0	0
QUINTON MANOR	Pittsburg	*	0*	0*
RAINBOW HEALTH CARE COMMUNITY AND RAINBOW ASSISTED	Creek	74	0	0
RAINBOW TERRACE CARE CENTER	Okfuskee	30	0	0
RANCH TERRACE NURSING HOME	Creek	36	0	0
RANCHWOOD NURSING CENTER	Canadian	121	0	0
RIVER OAKS SKILLED NURSING AND THERAPY	Canadian	72	0	0
RIVER VALLEY SKILLED NURSING AND THERAPY	Custer	56	0	0
RIVERSIDE HEALTH SERVICES	Le Flore	35	0	0
ROLLING HILLS CARE CENTER	Rogers	50	0	0
RUTH WILSON HURLEY MANOR	Coal	38	0	0
SAINT SIMEONS EPISCOPAL HOME	Tulsa		0	0
SAND SPRINGS NURSING AND REHABILITATION	Tulsa	46	0	0
SEILING NURSING CENTER	Dewey	23	0	0
SEMINOLE CARE AND REHABILITATION CENTER	Seminole	89	0	0
SEMINOLE PIONEER NURSING HOME	Seminole	44	0	0
SENIOR SUITES HEALTHCARE	Tulsa	80*	0*	0*
SENIOR VILLAGE HEALTHCARE	McClain	39	0	0
SEQUOYAH EAST NURSING CENTER, LLC	Sequoyah	50	0	0
SEQUOYAH MANOR, LLC	Sequoyah	59	0	0
SEQUOYAH POINTE LIVING CENTER	Tulsa	50	0	0
SEQUOYAH POINTE SKILLED NURSING AND THERAPY	Cherokee	54	0	0
SHADY REST CARE CENTER	Mayes	34	0	0
SHANOAN SPRINGS NURSING AND REHABILITATION	Grady	49	0	0
SHARE MEDICAL CENTER	Woods	35	0	1
SHATTUCK NURSING CENTER	Ellis	43	0	0
SHAWN MANOR NURSING HOME	Kay	31	0	0
SHAWNEE CARE CENTER	Pottawatomie	56	0	0
SHAWNEE COLONIAL ESTATES NURSING HOME	Pottawatomie	74	0	0
SHERWOOD MANOR NURSING HOME	Tulsa	61	0	0
SIENNA EXTENDED CARE & REHAB	Oklahoma	83	0	0
SKIATOOK NURSING HOME,LLC	Osage	36	0	0
SKYVIEW NURSING CENTER	Oklahoma	*	0*	0*
SOUTH PARK EAST	Oklahoma	28	0	0
SOUTH POINTE REHABILITATION AND CARE CENTER	Oklahoma	146	0	0

Provider Name	County	Current Census	Resident Cases	Staff Cases
SOUTHBROOK HEALTHCARE, INC	Carter	43	0	0
SOUTHERN HILLS REHABILITATION CENTER	Tulsa	62	0	0
SOUTHERN OAKS CARE CENTER	Pawnee	32	0	0
SOUTHERN POINTE LIVING CENTER	Bryan	44	0	0
SPANISH COVE HOUSING AUTHORITY	Canadian	40	0	0
SPIRO NURSING HOME, INC.	Le Flore	53	0	0
ST. ANN'S SKILLED NURSING AND THERAPY	Oklahoma	93	0	0
STILLWATER CREEK SKILLED NURSING AND THERAPY	Payne	72	0	1
STILWELL NURSING AND REHAB	Adair	59	0	0
STROUD HEALTH CARE CENTER SOUTH	Lincoln	50	0	0
SUMMERS HEALTHCARE, LLC	Blaine	24	0	0
SUNSET ESTATES OF PURCELL	McClain	46	0	0
TALIHINA MANOR	Le Flore	27	0	0
TEMPLE MANOR NURSING HOME	Cotton	38	0	0
THE COMMONS	Garfield	79	0	0
THE COTTAGE EXTENDED CARE	Tulsa	73	0	0
THE FOUNTAINS AT CANTERBURY	Oklahoma	37	0	0
THE GARDENS	Creek	45	0	0
THE GOLDEN RULE HOME	Pottawatomie	52	0	0
THE GRAND AT BETHANY SKILLED NURSING AND THERAPY	Oklahoma	98	0	0
THE HEALTH CENTER AT CONCORDIA	Oklahoma	30	0	0
THE HIGHLANDS AT OWASSO	Tulsa	80	0	0
THE KING'S DAUGHTERS & SONS NURSING HOME	Bryan	44	0	0
THE LAKES	Oklahoma	53	0	0
THE LIVING CENTER	Garfield	24*	0*	0*
THE LODGE AT BROOKLINE	Oklahoma	33	0	0
THE OAKS HEALTHCARE CENTER	Le Flore	89	0	0
THE REGENCY SKILLED NURSING AND THERAPY	Pottawatomie	92	0	0
THE SPRINGS SKILLED NURSING AND THERAPY	Muskogee	89	0	0
THE TIMBERS SKILLED NURSING AND THERAPY	Oklahoma	93	0	0
THE VILLAGES AT SOUTHERN HILLS	Tulsa	98	0	0
THE WILSHIRE SKILLED NURSING AND THERAPY	Oklahoma	30	0	0
THE WOLFE LIVING CENTER AT SUMMIT RIDGE	Oklahoma	39	0	0
THUNDER CARE AND REHABILITATION	Cleveland	76	0	0
TIDWELL LIVING CENTER	Latimer	33	0	0
TOWN OF VICI NURSING HOME	Dewey	43	0	0
TRINITY WOODS, INC.	Tulsa	51	0	0
TULSA NURSING CENTER	Tulsa	94	0	0
TUSCANY VILLAGE NURSING CENTER	Oklahoma	110	0	0

Provider Name	County	Current Census	Resident Cases	Staff Cases
TUTTLE CARE CENTER	Grady	40	0	0
24TH PLACE	Cleveland	56	0	0
UNIVERSITY PARK SKILLED NURSING AND THERAPY MEMORY	Cherokee	61	0	0
UNIVERSITY VILLAGE RETIREMENT COMMUNITY	Tulsa	70	0	0
VIAN NURSING & REHAB, LLC	Sequoyah	46	0	0
VILLAGE HEALTH CARE CENTER	Tulsa	45	0	0
WAGONER HEALTH & REHAB	Wagoner	53	0	0
WALNUT GROVE LIVING CENTER	Pittsburg	63	0	0
WARR ACRES NURSING CENTER	Oklahoma	40	0	0
WASHITA VALLEY LIVING CENTER	Garvin	43	0	0
WESTBROOK HEALTHCARE, INC	Jefferson	32	0	0
WESTERN SKILLED NURSING AND THERAPY	Harper	26	0	0
WESTHAVEN NURSING HOME	Payne	68	0	0
WEWOKA HEALTHCARE CENTER	Seminole	30	0	0
WHISPERING OAKS	Carter	*	*	*
WILDEWOOD SKILLED NURSING AND THERAPY	Oklahoma	61	0	0
WILKINS HEALTH & REHABILITATION COMMUNITY	Stephens	101	0	0
WILLOW CREEK HEALTH CARE	Logan	53	0	0
WILLOW HAVEN NURSING HOME	Kay	30	0	0
WILLOW PARK HEALTH CARE CENTER	Comanche	60	0	0
WILSON NURSING CENTER	Carter	25	0	0
WINDRIDGE NURSING AND REHABILITATION CENTER	Ottawa	37	0	0
WINDSOR HILLS NURSING CENTER	Oklahoma	65	0	0
WOODLANDS SKILLED NURSING AND THERAPY	Okmulgee	56	0	0
WOODVIEW HOME, INC.	Carter	35	0	0
WOODWARD SKILLED NURSING AND THERAPY	Woodward	57	0	0
YORK MANOR NURSING HOME	Muskogee	44	0	0
ZARROW POINTE	Tulsa	54	0	0

Source: Data from COVID-19 Nursing Home Data Week ending 4/10/2022

Notes: *Facility did not report data/had missing data for 1 or more weeks.

Additional data can be found at https://data.cms.gov/covid-19/covid-19-nursing-home-data

ACKNOWLEDGEMENT

The weekly report is made by possible through the efforts of county and city public health and healthcare professionals.

.....

NOTES

Every effort is made to ensure accuracy and the data is up-to-date for the time period reported.

DISCLAIMER

The purpose of publishing aggregated statistical COVID-19 data through the OSDH Dashboard, the Executive Order Report, and the Weekly Epidemiology and Surveillance Report is to support the needs of the general public in receiving important and necessary information regarding the state of the health and safety of the citizens of Oklahoma. These resources may be used only for statistical purposes and may not be used in any way that would determine the identity of any reported cases.