### OKLAHOMA COVID-19 WEEKLY REPORT

Weekly Epidemiology and Surveillance Report May 1–7, 2022



**PURPOSE** To provide up-to-date weekly epidemiological data on COVID-19 in Oklahoma.

## WEEKLY SUMMARY FOR MAY 1-7, 2022

Cases <sup>1</sup>	
Previously Reported Cases	1,041,394
New Cases week of May 1-7, 2022	1,046
Total Cumulative Cases	1,043,536
Deaths <sup>2</sup>	
Previously Reported Deaths	14,346
Newly Reported Deaths	34
Total Deaths	14,380

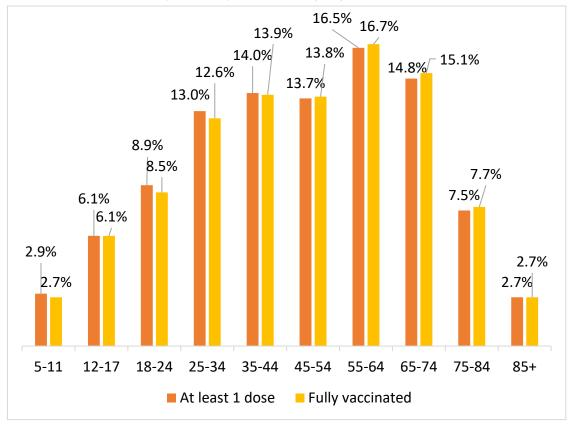
<sup>1.</sup> Weekly case total is based on the number of cases with a symptom onset/specimen collection date in the given time frame. The cumulative total includes new cases as well as older cases identified as a result of delayed reported. 2. Newly reported deaths had dates of death ranging from 2021 to April 2022 with the majority occurring January 2022. Please refer to the graph on page 9 which shows when newly reported deaths occurred.

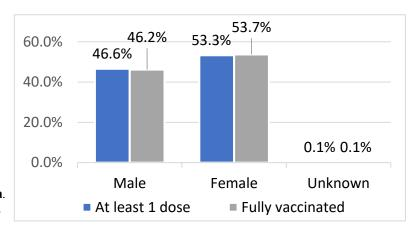
## COVID- 19 VACCINE DATA BY TOTAL AND KEY METRICS<sup>1</sup>

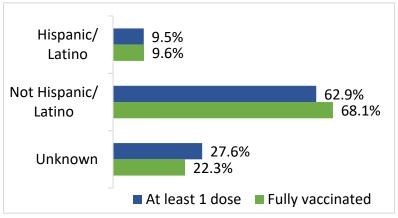
	May 4 - May 10	Total Number
Doses Administered	15,711	4,834,581
At least 1 dose <sup>2</sup>	2,392	2,224,177
Fully vaccinated <sup>3</sup>	2,682	1,886,266

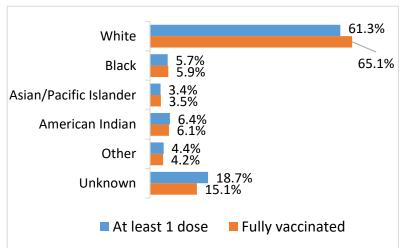
#### 1. Doses administered amount does not include doses administered by federal entities in Oklahoma.

- 2. At least one does refers to individuals (ages 5 years+) receiving Pfizer and Moderna COVID-19 vaccines and/or receiving single shot of J&J/Janssen Vaccine.
- 3. Fully vaccinated refers to individuals (ages 5 years+) fully vaccinated after receiving either Pfizer and/or Moderna COVID-19 vaccines (both doses) and/or receiving single shot of J&J/Janssen Vaccine.









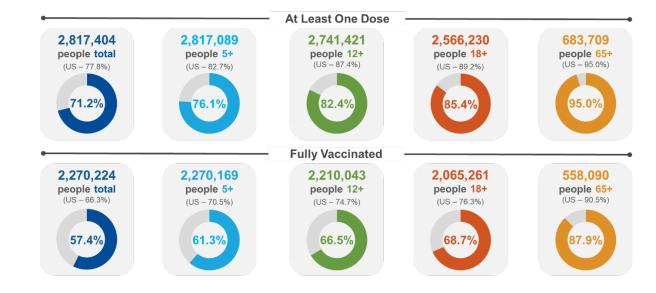
Source: COVID-19 Vaccination Reporting Specification Dataset Oklahoma State Immunization

Information System (OSIIS). Data reflect information entered as of 11:59PM 5/10/2022. Data does not include doses administered by federal entities in Oklahoma

## COVID-19 VACCINATIONS IN OKLAHOMA - FEDERAL AND STATE, AS OF MAY 10, 2022

	Count*	Adult Rate
	Count*	per 100K
Total Doses	5,938,551	181,737
Administered	3,930,331	101,737
Additional		
doses	853,175	Na
(booster/3rd)	000,175	INA
Administered		

<sup>\*</sup>Includes state and federal administered doses.



Percent of 5+ Population with At Least 1 Dose-Oklahoma Counties

County	At Least 1 Dose (%)	County	At Least 1 Dose (%)	County	At Least 1 Dose (%)	County	At Least 1 Dose (%)	County	At Least 1 Dose (%)
Adair	59.0%	Cotton	63.1%	Jackson	67.8%	McIntosh	65.5%	Roger Mills	44.3%
Alfalfa	53.6%	Craig	71.3%	Jefferson	53.2%	Murray	55.3%	Rogers	58.9%
Atoka	44.0%	Creek	54.7%	Johnston	54.1%	Muskogee	71.0%	Seminole	67.0%
Beaver	40.3%	Custer	61.3%	Kay	54.5%	Noble	78.2%	Sequoyah	57.2%
Beckham	50.9%	Delaware	57.6%	Kingfisher	58.7%	Nowata	62.0%	Stephens	60.9%
Blaine	57.8%	Dewey	30.5%	Kiowa	63.7%	Okfuskee	56.0%	Texas	59.7%
Bryan	55.8%	Ellis	42.6%	Latimer	41.8%	Oklahoma	89.2%	Tillman	63.1%
Caddo	81.8%	Garfield	63.9%	LeFlore	49.2%	Okmulgee	52.4%	Tulsa	82.4%
Canadian	77.9%	Garvin	58.3%	Lincoln	51.4%	Osage	44.6%	Wagoner	60.6%
Carter	58.5%	Grady	49.7%	Logan	44.9%	Ottawa	51.2%	Washington	60.7%
Cherokee	71.2%	Grant	52.7%	Love	55.3%	Pawnee	62.1%	Washita	49.3%
Choctaw	45.2%	Greer	44.7%	Major	59.9%	Payne	63.2%	Woods	51.4%
Cimarron	43.4%	Harmon	61.6%	Marshall	59.1%	Pittsburg	57.6%	Woodward	46.9%
Cleveland	75.4%	Harper	53.9%	Mayes	57.6%	Pontotoc	66.2%		
Coal	50.1%	Haskell	51.2%	McClain	61.7%	Pottawatomie	65.7%		
Comanche	80.3%	Hughes	57.3%	McCurtain	46.6%	Pushmataha	43.5%		


Source: CDC COVID Data Tracker - COVID-19 Vaccinations in the United States and COVID-19 Integrated County View. Posted: 5/10/2022

### STATE ADMINISTERED COVID- 19 VACCINATION DEMOGRAPHICS\*


		Total Population ≥5 years of age	People who received at least 1 dose	People who are fully vaccinated
Oklahoma		3,727,267	2,224,177 (59.7%)	1,886,266 (50.6%)
Gender				
	Male	1,841,326 (49.4%)	1,035,455 (56.2%)	870,558 (47.3%)
	Female	1,885,941 (50.6%)	1,185,670 (62.9%)	1,013,771 (53.8%)
	Unknown	·	3,052	1,937
Age group				
	5-11	376,571 (10.1%)	64,102 (17.0%)	51,501 (13.7%)
	12-17	323,433 (8.7%)	135,380 (41.9%)	115,596 (35.7%)
	18-24	381,974 (10.2%)	197,247 (51.6%)	160,599 (42.0%)
	25-34	545,036 (14.6%)	288,443 (52.9%)	237,783 (43.6%)
	35-44	505,948 (13.6%)	310,637 (61.4%)	262,171 (51.8%)
	45-54	451,176 (12.1%)	305,064 (67.6%)	259,820 (57.6%)
	55-64	489,970 (13.1%)	367,758 (75.1%)	315,938 (64.5%)
	65-74	380,547 (10.2%)	328,065 (86.2%)	285,136 (74.9%)
	75-84	197,625 (5.3%)	167,288 (84.6%)	145,953 (73.9%)
	85+	74,987 (2.0%)	60,032 (80.1%)	51,744 (69.0%)
Race				
	White	2,889,695 (77.5%)	1,362,589 (47.2%)	1,228,408 (42.5%)
	Black	330,151 (8.9%)	127,625 (38.7%)	111,399 (33.7%)
	Asian/PI	107,435 (2.9%)	76,460 (71.2%)	66,668 (62.1%)
	American Indian	399,986 (10.7%)	142,581 (35.6%)	115,765 (28.9%)
	Other	-	98,848	79,895
	Unknown	-	416,074	284,131
Ethnicity				
	Hispanic or Latino	403,212 (10.8%)	211,526 (52.5%)	181,536 (45.0%)
	Not Hispanic or Latino	3,324,055 (89.2%)	1,398,549 (42.1%)	1,284,531 (38.6%)
	Unknown	-	614,102	420,199

Note: Fully vaccinated refers to individuals (ages 5 years+) completing series after receiving either Pfizer and/or Moderna COVID-19 vaccines (both doses) and/or receiving single shot of J&J/Janssen Vaccine. Data Source: 1. Vintage 2020 bridged-race postcensal population estimates files contain estimates of the resident population of the United States as of April 1, 2010 - July 1, 2020 (based on the 2010 census). Released by the National Center for Health Statistics (NCHS) 2. Vaccination Reporting Specification (CVRS) Dataset - Oklahoma State Immunization Information System (OSIIS); Data reflect information entered as of 11:59PM 5/10/2022. \*Data does not include doses administered by federal entities in Oklahoma.

#### OKLAHOMA COVID-19 AT LEAST 1 DOSE COUNTY LEVEL VACCINE ADMINISTRATION FOR AGES 5+ AND 65+

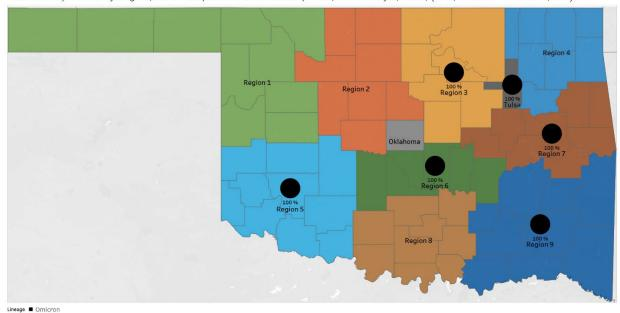


#### OKLAHOMA COVID-19 FULLY VACCINATED COUNTY LEVEL VACCINE ADMINISTRATION FOR AGES 5+ AND 65+



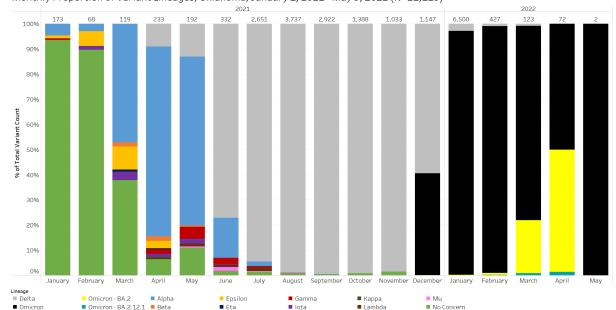
## **COVID-19 VARIANT STRAINS SEQUENCED\***

Variant Proportions by Region, Dates of Specimen Collection: April 22, 2022 - May 1, 2022, (N=9; Omicron - BA.2 n=0, 0%):



\*No results for sequenced specimens collected between 4/22-5/1 were available at the time of this report for Region 1, 2, 4, 8 and Oklahoma County.

Monthly Proportion of Variant Lineages, Oklahoma, January 1, 2021 - May 9, 2022 (N=21,119)



Note: Data presented represent samples sequenced by the Oklahoma Public Health Lab (PHL) or other Reference Labs that reported the results to the OSDH. The PHL sequences all samples which are received and that meet necessary sample collection and specimen quality requirements. As additional samples are sequenced, these percentages may change.

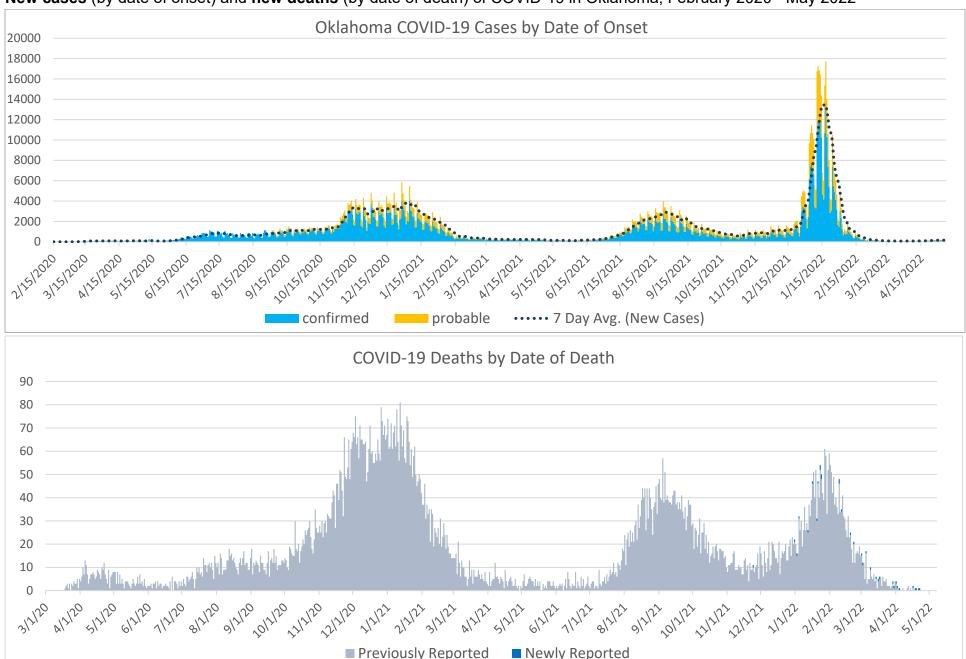
## DISTRIBUTION OF RECENT COVID-19 HOSPITAL ADMISSIONS BY VACCINATION STATUS AND AGE GROUP AS OF MAY 9, 2022<sup>+</sup>

AGE GROOF AG G		Hospital Admissions	Percentage within	Percentage of
Vaccination Status	Age Group	in the last 30 days***	Vaccination Status Category	Total Hospitalizations
Non-Vaccinated	Under 1- 4	2	8.0%	2.0%
	5-17	2	8.0%	2.0%
	18-35	2	8.0%	2.0%
	36-49	8	32.0%	7.8%
	50-64	10	40.0%	9.8%
	65+	1	4.0%	1.0%
	Unknown	0	0.0%	0.0%
	Total	25	100.0%	24.5%
Fully Vaccinated*	5-17	0	0.0%	0.0%
	18-35	3	4.5%	2.9%
	36-49	7	10.6%	6.9%
	50-64	18	27.3%	17.6%
	65+	38	57.6%	37.3%
	Unknown	0	0.0%	0.0%
	Total	66	100.0%	64.7%
Partially Vaccinated**	5-17	0	0.0%	0.0%
	18-35	0	0.0%	0.0%
	36-49	0	0.0%	0.0%
	50-64	0	0.0%	0.0%
	65+	11	100.0%	10.8%
	Unknown	0	0.0%	0.0%
	Total	11	100.0%	10.8%
Total Hospitalizations			102	

Total are preliminary and subject to change as more information is gathered, reviewed and quality assurance procedures are applied. The information presented in the table above (hospital admissions by vaccination status) will be limited to cases reported two (2) weeks prior allowing for additional review and quality assurance checks to be applied. \*Fully Vaccinated Vaccine breakthrough cases are defined as an individual with a COVID-19 positive laboratory results (PCR/Antigen) and documentation of COVID-19 vaccination that meets the definition of fully vaccinated. (Individuals are considered fully vaccinated ≥2 weeks after receiving the last dose in the COVID-19 vaccine series.) \*\*Partially Vaccinated Vaccine breakthrough cases is defined as an individual with a COVID-19 the first dose in a 2-dose COVID-19 vaccine series.) \*\*\*Numbers based on hospital admission date within the past 30 days as reported in the OSDH PHIDDO system.

### **CASES AND DEATHS**

New cases (by date of onset) and new deaths (by date of death) of COVID-19 in Oklahoma, February 2020 - May 2022



Please note the different axes for new cases (top—from 0 to 20,000 for new cases) and new deaths (bottom—from 0 to 90 for new deaths). COVID-19 Weekly Epidemiology Report / May 1-7, 2022 / Updated May 11, 2022

## **DEMOGRAPHIC INFORMATION FOR 2022 CASES AS OF MAY 11, 2022**

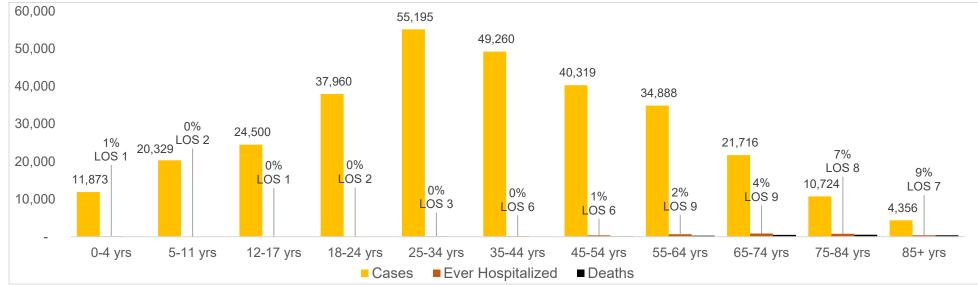
	Case			aths	2022	2022	
	· · ·		count (%) <sup>1</sup>		Incidence Rate <sup>2</sup>	Mortality Rate <sup>2</sup> 46.0	
Oklahoma			833	7,817.5			
Gender							
Male	137,786	(44.3)	1,022	(55.8)	6,990.0	51.8	
Female	173,412	(55.7)	811	(44.2)	8,629.2	40.4	
Unknown	0	(0.0)	0	(0.0)			
Age group							
Under 1- 4	11,873	(3.8)	1	(0.1)	4,683.3	0.4	
5-11	20,329	(6.5)	1	(0.1)	5,398.5	0.3	
12-17	24,500	(7.9)	0	(0.0)	7,575.0	0.0	
18-24	37,960	(12.2)	4	(0.2)	9,937.8	1.0	
25-34	55,195	(17.7)	13	(0.7)	10,126.9	2.4	
35-44	49,260	(15.8)	43	(2.3)	9,736.2	8.5	
45-54	40,319	(13.0)	108	(5.9)	8,936.4	23.9	
55-64	34,888	(11.2)	280	(15.3)	7,120.4	57.1	
65-74	21,716	(7.0)	479	(26.1)	5,706.5	125.9	
75-84	10,724	(3.4)	533	(29.1)	5,426.4	269.7	
85+	4,356	(1.4)	371	(20.2)	5,809.0	494.8	
Unknown	78	(0.0)	0	(0.0)			
Race		•		•			
American Indian or Alaska Native	34,928	(11.2)	92	(5.0)	9,139.8	24.1	
Asian or Pacific Islander	3,971	(1.3)	10	(0.5)	3,774.1	9.5	
Black or African American	17,150	(5.5)	88	(4.8)	5,528.5	28.4	
At Least 2 or More Races	959	(0.3)	1	(0.1)	372.6	0.4	
White	142,881	(45.9)	1,063	(58.0)	4,883.5	36.3	
Unknown/Other	111,309	(35.8)	579	(31.6)			
Ethnicity	•	•		• •			
Hispanic or Latino	18,354	(5.9)	38	(2.1)	4,056.2	8.4	
Not Hispanic or Latino	157,637	(50.7)	959	(52.3)	4,467.8	27.2	
Unknown/Other	135,207	(43.4)	836	(45.6)	•		

<sup>1.</sup> Percentages may not add up to 100 due to rounding. 2. Rate per 100,000 population based on 2020 Census Population data.

## NEW CASES, HOSPITALIZATIONS, AND DEATHS BY AGE GROUP FOR WEEK OF MAY 1-7

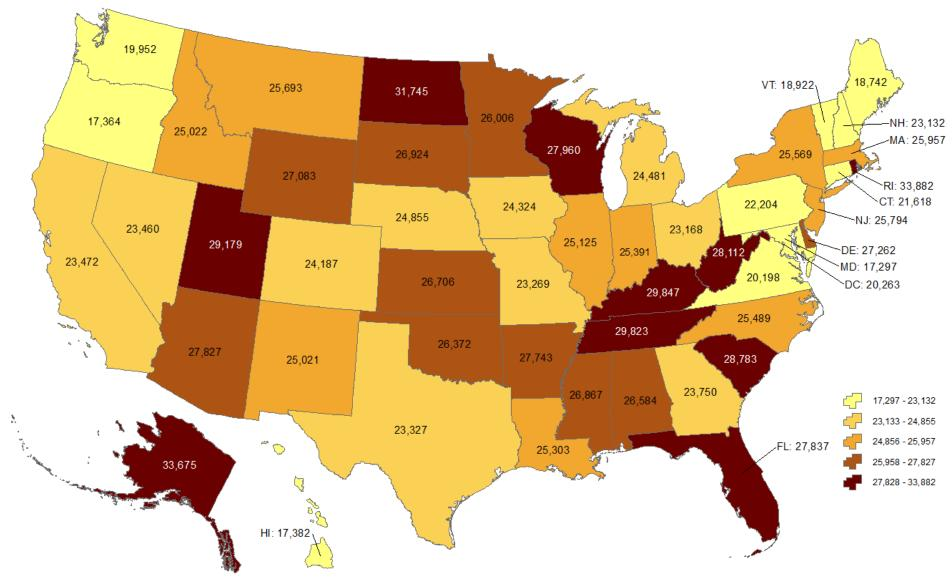
Age group	Percentage of Population Fully Vaccinated	New Cases (%)	New Hospitalizations Reported (%)	New Deaths Confirmed (%)
Under 1- 4	-	45 (4.3%)	1 (4.5%)	0 (0.0%)
5-11	13.7%	34 (3.3%)	1 (4.5%)	0 (0.0%)
12-17	35.7%	33 (3.2%)	-1	0 (0.0%)
18-24	42.0%	92 (8.8%)	0 (0.0%)	1 (2.9%)
25-34	43.6%	175 (16.7%)	0 (0.0%)	0 (0.0%)
35-44	51.8%	136 (13.0%)	2 (9.1%)	2 (5.9%)
45-54	57.6%	126 (12.0%)	-1	2 (5.9%)
55-64	64.5%	157 (15.0%)	-5	5 (14.7%)
65-74	74.9%	141 (13.5%)	12 (54.5%)	8 (23.5%)
75-84	73.9%	70 (6.7%)	5 (22.7%)	5 (14.7%)
85+	69.0%	37 (3.5%)	8 (36.4%)	11 (32.4%)
Unknown	-	0	0	0

# 2022 CASES, PERCENT HOSPITALIZED, AVERAGE LENGTH OF STAY (JAN-FEB 2022 CASES) AND DEATHS BY AGE GROUP



# OKLAHOMA IN COMPARISON Cumulative incidence of reported COVID-19 cases

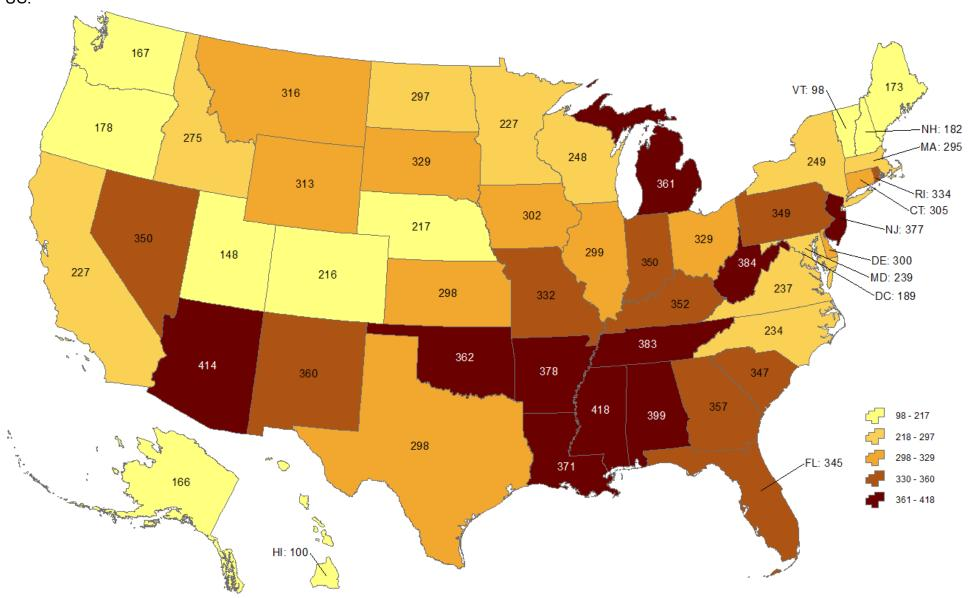
Oklahoma ranks 19 (out of all States and DC) in the cumulative incidence (per 100,000 persons) of reported COVID-19 cases in the US.



Data from CDC. Available at <a href="https://www.cdc.gov/covid-data-tracker/index.html">https://www.cdc.gov/covid-data-tracker/index.html</a> Data as of May 10, 2022

## **Cumulative death rate of reported COVID-19 cases**

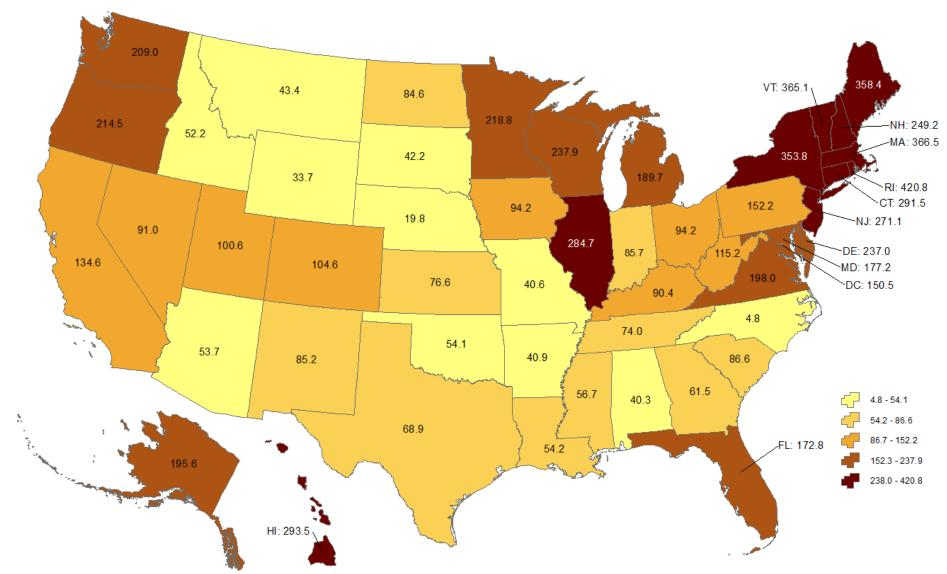
Oklahoma ranks **9** (out of all States and DC) in the cumulative death rate (per 100,000 persons) of reported COVID-19 cases in the US.



Data from CDC. Available at <a href="https://www.cdc.gov/covid-data-tracker/index.html">https://www.cdc.gov/covid-data-tracker/index.html</a> Data as of May 10, 2022

## Cumulative incidence of reported COVID-19 cases in last 7 days

Oklahoma ranks 41 (out of all States and DC) in the cumulative incidence (per 100,000 persons) of reported COVID-19 cases in the last 7 days.

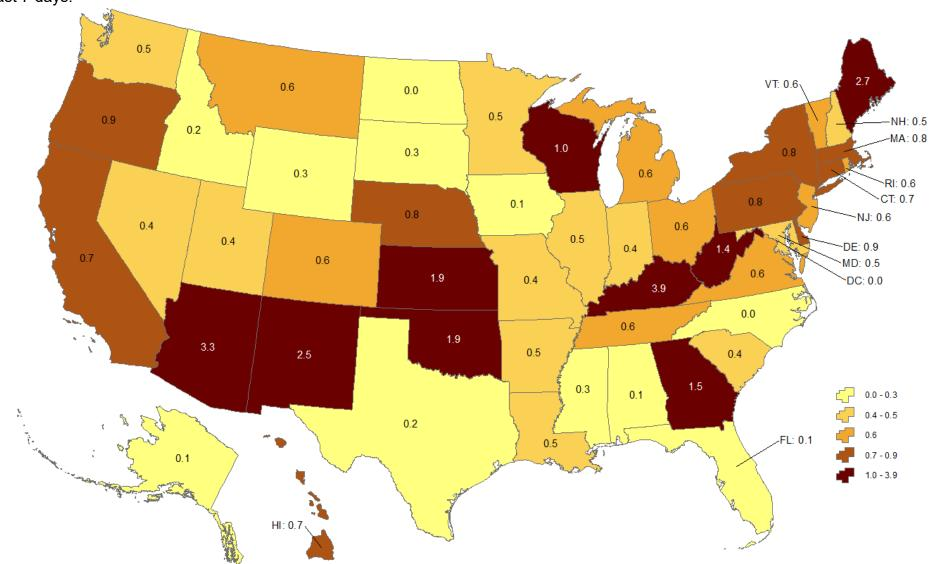


Data from CDC. Available at <a href="https://www.cdc.gov/covid-data-tracker/index.html">https://www.cdc.gov/covid-data-tracker/index.html</a> Data as of May 10, 2022

NOTE: Totals per 100,000 people in the last 7 days are calculated as the 7-day moving average of new cases or deaths (May 10, 2022 + 6 preceding days divided by 7) per 100,000 people using the U.S. Census Bureau, 2019.

## Cumulative death rate of reported COVID-19 cases in last 7 days

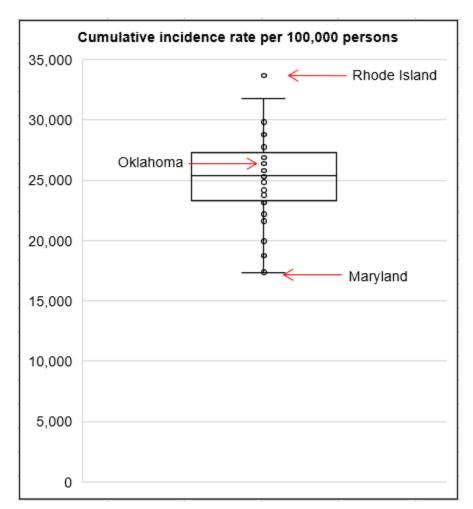
Oklahoma ranks **6** (out of all States and DC) in the cumulative death rate (per 100,000 persons) of reported COVID-19 cases in the last 7 days.

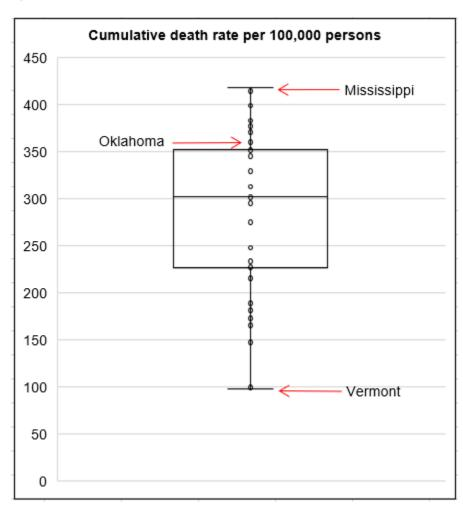


Data from CDC. Available at <a href="https://www.cdc.gov/covid-data-tracker/index.html">https://www.cdc.gov/covid-data-tracker/index.html</a>: Data as of May 10, 2022

NOTE: Totals per 100,000 people in the last 7 days are calculated as the 7-day moving average of new cases or deaths (May 10, 2022 + 6 preceding days divided by 7) per 100,000 people using the U.S. Census Bureau, 2019.

## Cumulative incidence and cumulative death rate of reported COVID-19 cases





**Interpretation**: Oklahoma has cumulative incidence rate that is **below the 75**<sup>th</sup> **percentile** of the US and cumulative death rate that is **above the 75**<sup>th</sup> **percentile** for the US.

Data from CDC. Available at <a href="https://www.cdc.gov/covid-data-tracker/index.html">https://www.cdc.gov/covid-data-tracker/index.html</a> Data as of May 10, 2022

.....

### **OKLAHOMA EXCESS DEATH ANALYSIS**

- indicates observed count above threshold
   Predicted number of deaths from all causes
   average expected number of deaths
- upper bound threshold for excess deaths

## Weekly number of deaths (from all causes)

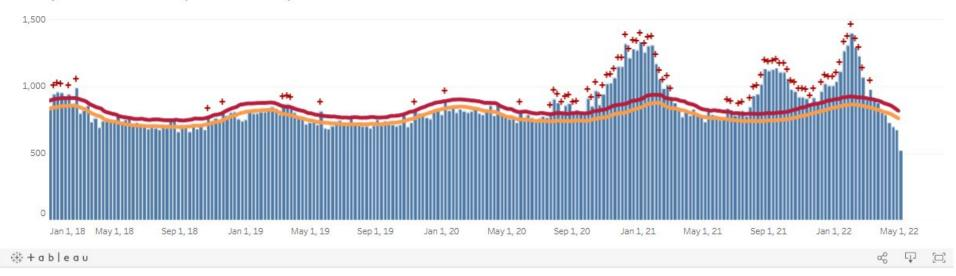


Figure notes: Contains data up to the week-ending date of April 30, 2022. Data in recent weeks are incomplete. Only 60% of the death records are submitted to NCHS within 10 days of the date of death, and completeness varies by jurisdiction.

Source: CDC, National Center for Health Statistics, <a href="https://www.cdc.gov/nchs/nvss/vsrr/covid19/excess\_deaths.htm#dashboard">https://www.cdc.gov/nchs/nvss/vsrr/covid19/excess\_deaths.htm#dashboard</a>, May 11, 2022 12:30 PM

## COVID-19 LONG TERM CARE FACILITY CASES, Week Ending 4/24/22

Provider Name	County	Current Census	Resident Cases	Staff Cases
ACCEL AT CRYSTAL PARK	Oklahoma			
ADA CARE CENTER	Pontotoc	47	0	0
AMBASSADOR MANOR NURSING CENTER	Tulsa	102	0	0
ANADARKO NURSING & REHAB	Caddo	65	0	0
ANTLERS MANOR	Pushmataha	36	0	0
ARBOR VILLAGE	Creek	57	0	0
ARTESIAN HOME	Murray	36	0	0
ASCENSION LIVING VIA CHRISTI VILLAGE PONCA CITY	Kay	57	0	0
ASPEN HEALTH AND REHAB	Tulsa	83*	0*	0*
ATOKA MANOR	Atoka	31	0	0
AYERS NURSING HOME	Kiowa	*	*	*
BALLARD NURSING CENTER	Pontotoc	43	0	0
BAPTIST VILLAGE OF HUGO	Choctaw	47	0	0
BAPTIST VILLAGE OF OKLAHOMA CITY	Oklahoma	85	0	0
BAPTIST VILLAGE OF OWASSO	Tulsa	66	0	1
BARNSDALL NURSING HOME	Osage	27	0	0
BARTLESVILLE HEALTH AND REHABILITATION COMMUNITY	Washington	64	0	0
BEACON RIDGE	Creek	54	0	0
BEADLES NURSING HOME	Woods	49	0	0
BEARE MANOR	Pittsburg	31	0	0
BEAVER COUNTY NURSING HOME	Beaver	37	0	0
BELL AVENUE NURSING CENTER	Beckham	43	0	0
BELLEVUE HEALTH & REHABILITATION CENTER	Oklahoma	136	0	0
BETTY ANN NURSING CENTER	Delaware	52	0	0
BINGER NURSING AND REHABILITATION	Caddo	39	0	0
BLUE RIVER HEALTHCARE, INC	Johnston	43	0	0
BOYCE MANOR NURSING HOME	Hughes	44	0	0
BRADFORD VILLAGE HEALTHCARE CENTER	Oklahoma	81	0	0
BRENTWOOD EXTENDED CARE & REHAB	Muskogee	*	0*	0*
BROADWAY LIVING CENTER	Cleveland	90	0	0
BROADWAY MANOR NURSING HOME	Muskogee	61	0	0
BROKEN ARROW NURSING HOME, INC	Tulsa	63	0	0
BROKEN BOW NURSING HOME	McCurtain	51	0	0
BROOKSIDE NURSING CENTER	Marshall	50	0	0
BROOKWOOD SKILLED NURSING AND THERAPY	Oklahoma	99	0	0
BURFORD MANOR	Murray	49	0	0
CALERA MANOR	Bryan	66	0	0

Provider Name	County	Current Census	Resident Cases	Staff Cases
CALLAWAY NURSING HOME	Murray	44	0	0
CAPITOL HILL SKILLED NURSING AND THERAPY	Oklahoma	50	0	0
CARNEGIE NURSING HOME, INC.	Caddo	26	0	0
CEARU MEDICAL RESORT	Tulsa	44	0	0
CEDAR CREST MANOR	Comanche	66	0	0
CEDARCREST CARE CENTER	Tulsa	56	0	0
CHANDLER THERAPY & LIVING CENTER LLC	Lincoln	35	0	0
CHECOTAH NURSING CENTER	McIntosh	32	0	0
CHEROKEE COUNTY NURSING CENTER	Cherokee	94	0	0
CHICKASHA NURSING CENTER, INC	Grady	35	0	0
CHOCTAW NATION NURSING HOME	Pushmataha	26	0	0
CIMARRON NURSING CENTER	Kingfisher	56	0	0
CIMARRON POINTE CARE CENTER	Creek	33	0	0
CLAREMORE SKILLED NURSING AND THERAPY	Rogers	75	0	0
CLEVELAND MANOR NURSING HOME	Pawnee	44	0	0
CLINTON THERAPY & LIVING CENTER	Custer	35	0	0
COLONIAL MANOR II	Harmon	37	0	0
COLONIAL MANOR NURSING HOME, INC	Tulsa	46	0	0
COLONIAL PARK MANOR	Okfuskee	65	0	0
COLONIAL TERRACE CARE CENTER	Mayes		0	0
COMMUNITY HEALTH CARE OF GORE	Sequoyah	44	0	0
COMMUNITY HEALTH CENTER	Grant	37	0	0
CORDELL CHRISTIAN HOME	Washita	40	0	0
CORN HERITAGE VILLAGE AND REHAB	Washita	72	0	0
CORN HERITAGE VILLAGE AND REHAB OF WEATHERFORD	Custer	65	0	0
COTTONWOOD CREEK SKILLED NURSING & THERAPY	Grady	65	0	0
COUNTRY CLUB CARE NURSING AND REHABILITATION	Stephens	56	0	0
COUNTRYSIDE ESTATES	Muskogee	73	0	0
COVENANT LIVING AT INVERNESS	Creek	20	0	0
COWETA MANOR NURSING HOME	Wagoner	59	0	0
CROSS TIMBERS NURSING AND REHABILITATION	Oklahoma	82	0	0
DR W F & MADA DUNAWAY MANOR	Texas	41	0	0
DRUMRIGHT NURSING HOME	Creek	38	0	0
EASTGATE VILLAGE RETIREMENT CENTER	Muskogee	71	0	0
EASTWOOD MANOR	Ottawa	40	0	0
EDMOND HEALTH CARE CENTER	Oklahoma	83	0	0
EL RENO POST-ACUTE REHABILITATION CENTER	Canadian	37	0	0
ELK CITY NURSING AND REHABILITATION CENTER	Beckham	47	0	0
ELK CROSSING	Stephens	77	0	0

Provider Name	County	Current Census	Resident Cases	Staff Cases
ELMBROOK HOME	Carter	61	0	0
ELMWOOD MANOR NURSING HOME	Seminole	39	0	0
EMERALD CARE CENTER CLAREMORE	Rogers	106	0	0
EMERALD CARE CENTER MIDWEST	Oklahoma			
EMERALD CARE CENTER SOUTHWEST LLC	Oklahoma	54*	0*	0*
EMERALD CARE CENTER TULSA	Tulsa	54	0	1
ENGLISH VILLAGE SKILLED NURSING AND THERAPY	Jackson	61	0	0
ENID SENIOR CARE	Garfield	57	0	0
EPWORTH VILLA HEALTH SERVICES	Oklahoma	60	0	0
EUFAULA MANOR NURSING AND REHABILITATION CENTER	McIntosh	51	0	0
FAIRFAX MANOR	Osage	22	0	0
FAIRMONT SKILLED NURSING AND THERAPY	Oklahoma	89	0	0
FAIRVIEW FELLOWSHIP HOME FOR SENIOR CITIZENS, INC	Major	60	0	0
FAMILY CARE CENTER OF KINGSTON	Marshall			
FIRST SHAMROCK CARE CENTER	Kingfisher	38	0	0
FOREST HILLS CARE AND REHABILITATION CENTER	Tulsa	104	0	0
FORREST MANOR NURSING CENTER	Washington	62	0	0
FORT GIBSON NURSING HOME	Muskogee	38	0	0
FOUNTAIN VIEW MANOR, INC	Okmulgee	74	0	0
FOUR SEASONS REHABILITATION & CARE	Bryan	52	0	0
FRANCISCAN VILLA	Tulsa	78	0	0
GARLAND ROAD NURSING & REHAB CENTER	Garfield	89	0	0
GLENHAVEN RETIREMENT VILLAGE	Grady	46	0	0
GLENWOOD SKILLED NURSING AND THERAPY	Tulsa	70	0	0
GOLDEN AGE NURSING HOME OF GUTHRIE, LLC	Logan	100	0	0
GOLDEN OAKS VILLAGE	Garfield	62	0	0
GRACE SKILLED AND NURSING THERAPY NORMAN	Cleveland	100	0	0
GRACE SKILLED NURSING AND THERAPY JENKS	Tulsa	113	0	0
GRACEWOOD HEALTH & REHAB	Tulsa	64	0	0
GRAN GRANS PLACE	Canadian	30	0	0
GRAND LAKE VILLA	Delaware	58	0	0
GREEN COUNTRY CARE CENTER	Tulsa	77	0	0
GREENBRIER NURSING HOME	Garfield	100	0	0
GREGSTON NURSING HOME, INC.	Stephens	58	0	0
GROVE NURSING CENTER	Delaware	43	0	0
HARRAH NURSING CENTER	Oklahoma	63	0	0
HASKELL CARE CENTER	Muskogee	41	0	0
HASKELL COUNTY NURSING CENTER, INC	Haskell	50	0	0
HEARTSWORTH CENTER FOR NURSING & REHABILITATION	Craig	73	0	0

Provider Name	County	Current Census	Resident Cases	Staff Cases
HEAVENER NURSING & REHAB	Le Flore	60	0	0
HENNESSEY NURSING & REHAB	Kingfisher	34	0	0
HENRYETTA COMMUNITY SKILLED HEALTHCARE & REHAB	Okmulgee	27	0	0
HENSLEY NURSING & REHAB	Beckham	33	0	0
HERITAGE AT BRANDON PLACE HEALTH & REHABILITATION	Oklahoma	64	0	1
HERITAGE HILLS LIVING & REHABILITATION CENTER	Pittsburg	61	0	0
HERITAGE MANOR	Oklahoma	50	0	0
HERITAGE PARK	Oklahoma	51	0	0
HERITAGE SKILLED NURSING AND THERAPY	Pottawatomie	65	0	0
HERITAGE VILLA NURSING CENTER	Washington	64	0	0
HERITAGE VILLAGE NURSING HOME	Hughes	63	0	0
HIGHER CALL NURSING CENTER	Ottawa	*	*	*
HIGHLAND PARK HEALTH CARE	Okmulgee	60	0	0
HILL NURSING HOME, INC.	McCurtain	29*	0*	0*
HILLCREST MANOR NURSING CENTER	Kay	39	0	0
HOBART NURSING & REHAB	Kiowa	32	0	0
HOLIDAY HEIGHTS HEALTHCARE	Cleveland	40	0	0
HOMESTEAD OF HUGO	Choctaw	47	0	0
IGNITE MEDICAL RESORT ADAMS PARC	Washington	51	1	0
IGNITE MEDICAL RESORT NORMAN, LLC	Cleveland	38	0	0
IGNITE MEDICAL RESORT OKC, LLC	Oklahoma	70	0	0
JAN FRANCES CARE CENTER	Pontotoc	48	0	0
KINGWOOD SKILLED NURSING AND THERAPY	Oklahoma	54	0	0
LAKE COUNTRY NURSING CENTER	Love	51	0	0
LAKELAND MANOR, INC	Carter	37*	0*	0*
LAKEVIEW NURSING & REHAB	McIntosh	52	0	0
LANDMARK OF MIDWEST CITY REHABILITATION AND NURSIN	Oklahoma	62	0	0
LANE NURSING & VENTILATOR CARE	Rogers	40	0	0
LATIMER NURSING HOME	Latimer	25	0	0
LEISURE VILLAGE HEALTH CARE CENTER	Tulsa	78	0	0
LEXINGTON NURSING HOME, INC.	Cleveland	43	0	0
LINDSAY NURSING & REHAB	Garvin	42	0	0
LINWOOD VILLAGE NURSING & RETIREMENT APTS	Payne	36	0	0
MAGNOLIA CREEK SKILLED NURSING AND THERAPY	Jackson	82	0	0
MANGUM SKILLED NURSING AND THERAPY	Greer	34	0	0
MAPLE HEALTHCARE AND REHAB	Ottawa	15	0	0
MAPLE LAWN NURSING AND REHABILITATION	Blaine	37	0	0
MAPLEWOOD CARE CENTER	Tulsa	109	0	0
MARLOW NURSING & REHAB	Stephens	24	0	0

Provider Name	County	Current Census	Resident Cases	Staff Cases
MCALESTER NURSING & REHAB	Pittsburg	41	0	0
MCLOUD NURSING CENTER	Pottawatomie	43	0	0
MCMAHON-TOMLINSON NURSING CENTER	Comanche	68	0	0
MEADOWBROOK NURSING CENTER	Mayes	28	0	0
MEADOWLAKE ESTATES	Cleveland	100	0	0
MEDICAL PARK WEST REHABILITATION & SKILLED CARE	Cleveland	88	0	0
MEDICALODGES DEWEY	Washington	39	0	0
MEEKER NURSING CENTER	Lincoln	35*	0*	0*
MEMORIAL HEIGHTS NURSING CENTER	McCurtain	51	0	0
MEMORIAL NURSING CENTER	Tillman	18	0	0
MEMORY CARE CENTER AT EMERALD	Rogers	55	0	0
MERIDIAN NURSING HOME	Stephens	37	0	0
MIAMI NURSING CENTER, LLC	Ottawa	60*	0*	0*
MID-DEL SKILLED NURSING AND THERAPY	Oklahoma	39	0	0
MITCHELL MANOR	Pittsburg	61	0	0
MONROE MANOR	Delaware	41*	0*	0*
MONTEREAU, INC	Tulsa	67	0	0
MONTEVISTA REHABILITATION AND SKILLED CARE	Comanche	95	0	0
MOORELAND HERITAGE MANOR	Woodward	30	0	0
MUSCOGEE (CREEK) NATION SKILLED NURSING FACILITY	Okmulgee	7*	0*	0*
MUSKOGEE NURSING CENTER	Muskogee	33	0	0
NEW HOPE RETIREMENT & CARE CENTER	Pittsburg	36	0	0
NOBLE HEALTH CARE CENTER	Cleveland	82	0	0
NORTH COUNTY CENTER FOR NURSING AND REHABILITATION	Tulsa	30	0	0
NORTH WINDS LIVING CENTER	Oklahoma	25	0	0
NORTHWEST NURSING CENTER	Oklahoma	62	0	0
NOWATA NURSING CENTER	Nowata	31	0	0
OAK HILLS LIVING CENTER	Oklahoma	102	0	0
OAKRIDGE NURSING CENTER	Bryan	51	0	0
OK VETERANS CENTER, TALIHINA	Latimer	*	*	*
OKEMAH CARE CENTER	Okfuskee	44	0	0
OKLAHOMA MEMORY CARE INSTITUTE	Tulsa	13	0	0
OSAGE NURSING HOME, LLC	Nowata	27	0	0
PARC PLACE MEDICAL RESORT	Oklahoma	*	*	*
PARK PLACE HEALTHCARE AND REHAB	Oklahoma	16	0	0
PARKHILL NORTH NURSING HOME	Mayes	37	0	0
PARKLAND MANOR LIVING CENTER	Lincoln	23	0	0
PAULS VALLEY CARE CENTER	Garvin	23	0	0
PERRY GREEN VALLEY NURSING CENTER, LLC	Noble	46	0	0

Provider Name	County	Current Census	Resident Cases	Staff Cases
PLEASANT VALLEY HEALTH CARE CENTER	Muskogee	71	0	0
POCOLA HEALTH AND REHAB	Le Flore	41	0	0
PONCA CITY NURSING & REHABILITATION CENTER	Kay	71	0	0
PURCELL CARE CENTER	McClain	27	0	0
QUAIL RIDGE LIVING CENTER, INC	Delaware	69	0	0
QUINTON MANOR	Pittsburg	*	0*	0*
RAINBOW HEALTH CARE COMMUNITY AND RAINBOW ASSISTED	Creek	74	0	0
RAINBOW TERRACE CARE CENTER	Okfuskee	30	0	0
RANCH TERRACE NURSING HOME	Creek	37	0	0
RANCHWOOD NURSING CENTER	Canadian	116	0	0
RIVER OAKS SKILLED NURSING AND THERAPY	Canadian	67	0	0
RIVER VALLEY SKILLED NURSING AND THERAPY	Custer	58	0	0
RIVERSIDE HEALTH SERVICES	Le Flore	34	0	0
ROLLING HILLS CARE CENTER	Rogers	52	0	0
RUTH WILSON HURLEY MANOR	Coal	38	0	0
SAINT SIMEONS EPISCOPAL HOME	Tulsa		0	0
SAND SPRINGS NURSING AND REHABILITATION	Tulsa	47	0	0
SEILING NURSING CENTER	Dewey	23	0	0
SEMINOLE CARE AND REHABILITATION CENTER	Seminole	90	0	0
SEMINOLE PIONEER NURSING HOME	Seminole	44	0	0
SENIOR SUITES HEALTHCARE	Tulsa	80*	0*	0*
SENIOR VILLAGE HEALTHCARE	McClain	40	0	0
SEQUOYAH EAST NURSING CENTER, LLC	Sequoyah	47	0	0
SEQUOYAH MANOR, LLC	Sequoyah	58	0	0
SEQUOYAH POINTE LIVING CENTER	Tulsa	46	0	0
SEQUOYAH POINTE SKILLED NURSING AND THERAPY	Cherokee	54	0	0
SHADY REST CARE CENTER	Mayes	34	0	0
SHANOAN SPRINGS NURSING AND REHABILITATION	Grady	52	0	0
SHARE MEDICAL CENTER	Woods	36	0	0
SHATTUCK NURSING CENTER	Ellis	42	0	0
SHAWN MANOR NURSING HOME	Kay	33	0	0
SHAWNEE CARE CENTER	Pottawatomie	57	0	0
SHAWNEE COLONIAL ESTATES NURSING HOME	Pottawatomie	73	0	0
SHERWOOD MANOR NURSING HOME	Tulsa	66	0	0
SIENNA EXTENDED CARE & REHAB	Oklahoma	76	0	0
SKIATOOK NURSING HOME,LLC	Osage	37	0	0
SKYVIEW NURSING CENTER	Oklahoma	*	0*	0*
SOUTH PARK EAST	Oklahoma	27	0	0
SOUTH POINTE REHABILITATION AND CARE CENTER	Oklahoma	151	0	0

Provider Name	County	Current Census	Resident Cases	Staff Cases
SOUTHBROOK HEALTHCARE, INC	Carter	41	0	0
SOUTHERN HILLS REHABILITATION CENTER	Tulsa	62	0	0
SOUTHERN OAKS CARE CENTER	Pawnee	34	0	0
SOUTHERN POINTE LIVING CENTER	Bryan	44	0	0
SPANISH COVE HOUSING AUTHORITY	Canadian	38*	0*	0*
SPIRO NURSING HOME, INC.	Le Flore	54*	0*	0*
ST. ANN'S SKILLED NURSING AND THERAPY	Oklahoma	96	0	0
STILLWATER CREEK SKILLED NURSING AND THERAPY	Payne	62	0	0
STILWELL NURSING AND REHAB	Adair	55	0	0
STROUD HEALTH CARE CENTER SOUTH	Lincoln	49	0	0
SUMMERS HEALTHCARE, LLC	Blaine	24	0	0
SUNSET ESTATES OF PURCELL	McClain	45	0	0
TALIHINA MANOR	Le Flore	27	0	0
TEMPLE MANOR NURSING HOME	Cotton	39	0	0
THE COMMONS	Garfield	80	0	0
THE COTTAGE EXTENDED CARE	Tulsa	80	0	0
THE FOUNTAINS AT CANTERBURY	Oklahoma	39*	0*	0*
THE GARDENS	Creek	42	0	0
THE GOLDEN RULE HOME	Pottawatomie	55	0	0
THE GRAND AT BETHANY SKILLED NURSING AND THERAPY	Oklahoma	90	0	0
THE HEALTH CENTER AT CONCORDIA	Oklahoma	30	1	0
THE HIGHLANDS AT OWASSO	Tulsa	80*	0*	0*
THE KING'S DAUGHTERS & SONS NURSING HOME	Bryan	44	0	0
THE LAKES	Oklahoma	53	0	0
THE LIVING CENTER	Garfield	19	0	0
THE LODGE AT BROOKLINE	Oklahoma	33	0	0
THE OAKS HEALTHCARE CENTER	Le Flore	99	0	0
THE REGENCY SKILLED NURSING AND THERAPY	Pottawatomie	93	0	0
THE SPRINGS SKILLED NURSING AND THERAPY	Muskogee	86	0	0
THE TIMBERS SKILLED NURSING AND THERAPY	Oklahoma	91	0	0
THE VILLAGES AT SOUTHERN HILLS	Tulsa	98	0	0
THE WILSHIRE SKILLED NURSING AND THERAPY	Oklahoma	27	0	0
THE WOLFE LIVING CENTER AT SUMMIT RIDGE	Oklahoma	37	0	0
THUNDER CARE AND REHABILITATION	Cleveland	76	0	0
TIDWELL LIVING CENTER	Latimer	33	0	0
TOWN OF VICI NURSING HOME	Dewey	40	0	0
TRINITY WOODS, INC.	Tulsa	50	0	0
TULSA NURSING CENTER	Tulsa	90	0	0
TUSCANY VILLAGE NURSING CENTER	Oklahoma	107	0	0

Provider Name	County	<b>Current Census</b>	Resident Cases	Staff Cases
TUTTLE CARE CENTER	Grady	37	0	0
24TH PLACE	Cleveland	56	0	0
UNIVERSITY PARK SKILLED NURSING AND THERAPY MEMORY	Cherokee	62	0	0
UNIVERSITY VILLAGE RETIREMENT COMMUNITY	Tulsa	70	0	0
VIAN NURSING & REHAB, LLC	Sequoyah	48	0	0
VILLAGE HEALTH CARE CENTER	Tulsa	49	0	0
WAGONER HEALTH & REHAB	Wagoner	52	0	0
WALNUT GROVE LIVING CENTER	Pittsburg	60	0	0
WARR ACRES NURSING CENTER	Oklahoma	38	0	0
WASHITA VALLEY LIVING CENTER	Garvin	43	0	0
WESTBROOK HEALTHCARE, INC	Jefferson	31	0	0
WESTERN SKILLED NURSING AND THERAPY	Harper	27	0	0
WESTHAVEN NURSING HOME	Payne	67	0	0
WEWOKA HEALTHCARE CENTER	Seminole	32	0	0
WHISPERING OAKS	Carter	*	*	*
WILDEWOOD SKILLED NURSING AND THERAPY	Oklahoma	63	0	0
WILKINS HEALTH & REHABILITATION COMMUNITY	Stephens	103	0	0
WILLOW CREEK HEALTH CARE	Logan	52	0	0
WILLOW HAVEN NURSING HOME	Kay	30	0	0
WILLOW PARK HEALTH CARE CENTER	Comanche	61	0	0
WILSON NURSING CENTER	Carter	26	0	0
WINDRIDGE NURSING AND REHABILITATION CENTER	Ottawa	36	0	0
WINDSOR HILLS NURSING CENTER	Oklahoma	67	0	0
WOODLANDS SKILLED NURSING AND THERAPY	Okmulgee	52	0	0
WOODVIEW HOME, INC.	Carter	35	0	0
WOODWARD SKILLED NURSING AND THERAPY	Woodward	55	0	0
YORK MANOR NURSING HOME	Muskogee	44	0	0
ZARROW POINTE	Tulsa	55	0	0

Source: Data from COVID-19 Nursing Home Data Week ending 4/24/2022 Notes: \*Facility did not report data/had missing data for 1 or more weeks.

Additional data can be found at <a href="https://data.cms.gov/covid-19/covid-19-nursing-home-data">https://data.cms.gov/covid-19/covid-19-nursing-home-data</a>

### **ACKNOWLEDGEMENT**

The weekly report is made by possible through the efforts of county and city public health and healthcare professionals.

.....

### **NOTES**

Every effort is made to ensure accuracy and the data is up-to-date for the time period reported.

## **DISCLAIMER**

The purpose of publishing aggregated statistical COVID-19 data through the OSDH Dashboard, the Executive Order Report, and the Weekly Epidemiology and Surveillance Report is to support the needs of the general public in receiving important and necessary information regarding the state of the health and safety of the citizens of Oklahoma. These resources may be used only for statistical purposes and may not be used in any way that would determine the identity of any reported cases.