OKLAHOMA COVID-19 WEEKLY REPORT

Weekly Epidemiology and Surveillance Report May 8-14, 2022



PURPOSE To provide up-to-date weekly epidemiological data on COVID-19 in Oklahoma.

WEEKLY SUMMARY FOR MAY 8-14, 2022

Cases ¹	
Previously Reported Cases	1,041,536
New Cases week of May 1-7, 2022	1,388
Total Cumulative Cases	1,045,574
Deaths ²	
Previously Reported Deaths	14,380
Newly Reported Deaths	39
Total Deaths	14,419

.....

 Weekly case total is based on the number of cases with a symptom onset/specimen collection date in the given time frame. The cumulative total includes new cases as well as older cases identified as a result of delayed reported.
Newly reported deaths had dates of death ranging from January 2022 to May 2022 with the majority occurring March 2022. Please refer to the graph on page 9 which shows when newly reported deaths occurred.

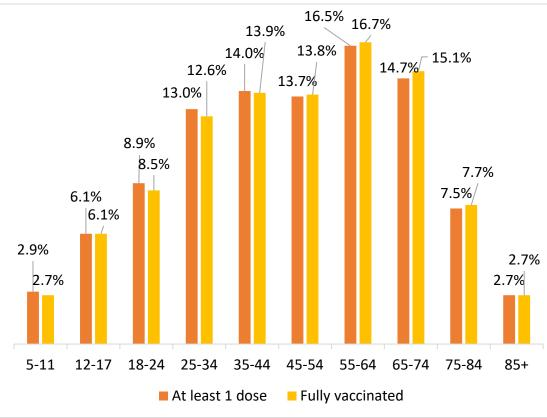
COVID- 19 VACCINE DATA BY TOTAL AND KEY METRICS¹

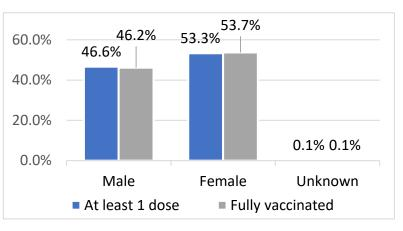
	May 11 - May 17	Total Number
Doses Administered	16,230	4,850,811
At least 1 dose ²	2,319	2,226,496
Fully vaccinated ³	2,523	1,888,789

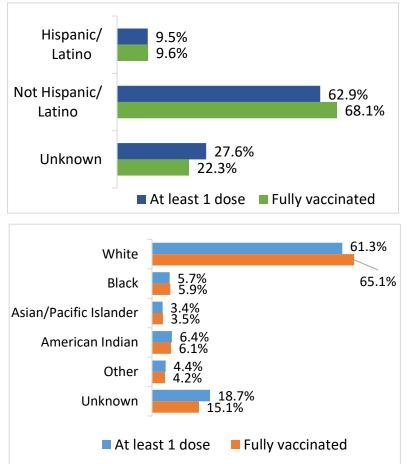
1. Doses administered amount does not include doses administered by federal entities in Oklahoma.

2. At least one does refers to individuals (ages 5 years+) receiving Pfizer and Moderna COVID-19 vaccines and/or receiving single shot of J&J/Janssen Vaccine.

3. Fully vaccinated refers to individuals (ages 5 years+) fully vaccinated after receiving either Pfizer and/or Moderna COVID-19 vaccines (both doses) and/or receiving single shot of J&J/Janssen Vaccine.







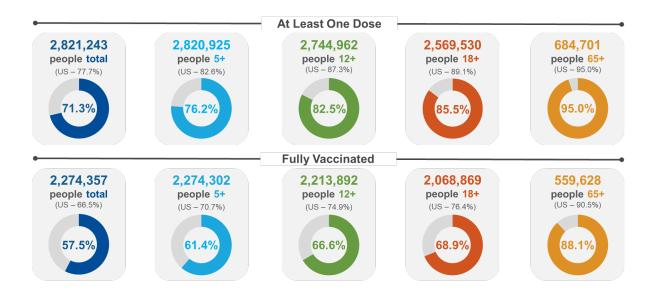
Source: COVID-19 Vaccination Reporting Specification Dataset Oklahoma State Immunization

Information System (OSIIS). Data reflect information entered as of 11:59PM 5/17/2022. Data does not include doses administered by federal entities in Oklahoma

COVID-19 VACCINATIONS IN OKLAHOMA - FEDERAL AND STATE, AS OF MAY 17, 2022

	Count*	Adult Rate per 100K
Total Doses Administered	5,958,986	182,371
Additional doses (booster/3rd) Administered	856,999	Na

*Includes state and federal administered doses.



Percent of 5+ Population with At Least 1 Dose- Oklahoma Counties

County	At Least 1 Dose (%)	County	At Least 1 Dose (%)	County	At Least 1 Dose (%)	County	At Least 1 Dose (%)	County	At Least 1 Dose (%)
Adair	59.2%	Cotton	63.1%	Jackson	67.9%	McIntosh	65.6%	Roger Mills	44.4%
Alfalfa	53.6%	Craig	71.4%	Jefferson	53.2%	Murray	55.3%	Rogers	59.0%
Atoka	44.1%	Creek	54.7%	Johnston	54.1%	Muskogee	71.1%	Seminole	67.0%
Beaver	40.3%	Custer	61.4%	Kay	54.6%	Noble	78.3%	Sequoyah	57.3%
Beckham	50.9%	Delaware	57.7%	Kingfisher	58.8%	Nowata	62.0%	Stephens	61.0%
Blaine	57.9%	Dewey	30.5%	Kiowa	63.7%	Okfuskee	56.0%	Texas	59.8%
Bryan	55.9%	Ellis	42.6%	Latimer	41.9%	Oklahoma	89.4%	Tillman	63.2%
Caddo	81.9%	Garfield	64.0%	LeFlore	49.3%	Okmulgee	52.4%	Tulsa	82.6%
Canadian	78.0%	Garvin	58.4%	Lincoln	51.5%	Osage	44.7%	Wagoner	60.7%
Carter	58.6%	Grady	49.8%	Logan	44.9%	Ottawa	51.3%	Washington	60.8%
Cherokee	71.4%	Grant	52.8%	Love	55.4%	Pawnee	62.2%	Washita	49.4%
Choctaw	45.3%	Greer	44.7%	Major	60.0%	Payne	63.3%	Woods	51.7%
Cimarron	43.5%	Harmon	61.7%	Marshall	59.2%	Pittsburg	57.7%	Woodward	46.9%
Cleveland	75.5%	Harper	53.9%	Mayes	57.7%	Pontotoc	66.2%		
Coal	50.2%	Haskell	51.3%	McClain	61.8%	Pottawatomie	65.7%		
Comanche	80.5%	Hughes	57.3%	McCurtain	46.7%	Pushmataha	43.5%		

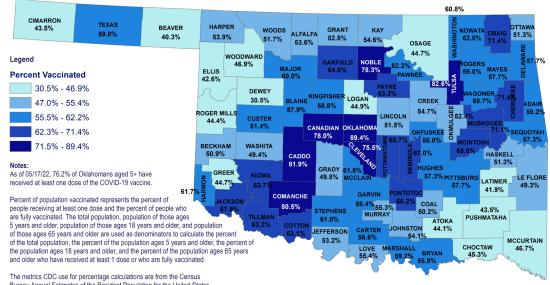
Source: CDC COVID Data Tracker – COVID-19 Vaccinations in the United States and COVID-19 Integrated County View. Posted: 5/17/2022

		Total Population ≥5 years of age	People who received at least 1 dose	People who are fully vaccinated
Oklahoma		3,727,267	2,226,496 (59.7%)	1,888,789 (50.7%)
Gender				
	Male	1,841,326 (49.4%)	1,036,518 (56.3%)	871,721 (47.3%)
	Female	1,885,941 (50.6%)	1,186,926 (62.9%)	1,015,131 (53.8%)
	Unknown		3,052	1,937
Age group				
	5-11	376,571 (10.1%)	64,325 (17.1%)	51,757 (13.7%)
	12-17	323,433 (8.7%)	135,564 (41.9%)	115,781 (35.8%)
	18-24	381,974 (10.2%)	197,598 (51.7%)	160,883 (42.1%)
	25-34	545,036 (14.6%)	288,851 (53.0%)	238,102 (43.7%)
	35-44	505,948 (13.6%)	310,906 (61.5%)	262,379 (51.9%)
	45-54	451,176 (12.1%)	305,264 (67.7%)	260,027 (57.6%)
	55-64	489,970 (13.1%)	368,023 (75.1%)	316,287 (64.6%)
	65-74	380,547 (10.2%)	328,286 (86.3%)	285,486 (75.0%)
	75-84	197,625 (5.3%)	167,419 (84.7%)	146,202 (74.0%)
	85+	74,987 (2.0%)	60,099 (80.1%)	51,860 (69.2%)
Race				
	White	2,889,695 (77.5%)	1,363,803 (47.2%)	1,229,864 (42.6%)
	Black	330,151 (8.9%)	127,861 (38.7%)	111,602 (33.8%)
	Asian/PI	107,435 (2.9%)	76,546 (71.2%)	66,758 (62.1%)
	American Indian	399,986 (10.7%)	142,840 (35.7%)	116,034 (29.0%)
	Other	-	98,969	80,027
	Unknown	-	416,477	284,504
Ethnicity				
	Hispanic or Latino	403,212 (10.8%)	211,778 (52.5%)	181,786 (45.1%)
	Not Hispanic or Latino	3,324,055 (89.2%)	1,399,966 (42.1%)	1,286,223 (38.7%)
	Unknown	-	614,752	420,780

STATE ADMINISTERED COVID- 19 VACCINATION DEMOGRAPHICS*

Note: Fully vaccinated refers to individuals (ages 5 years+) completing series after receiving either Pfizer and/or Moderna COVID-19 vaccines (both doses) and/or receiving single shot of J&J/Janssen Vaccine. Data Source: 1. Vintage 2020 bridged-race postcensal population estimates files contain estimates of the resident population of the United States as of April 1, 2010 - July 1, 2020 (based on the 2010 census). Released by the National Center for Health Statistics (NCHS) 2. Vaccination Reporting Specification (CVRS) Dataset - Oklahoma State Immunization Information System (OSIIS); Data reflect information entered as of 11:59PM 5/17/2022. *Data does not include doses administered by federal entities in Oklahoma.

OKLAHOMA COVID-19 AT LEAST 1 DOSE COUNTY LEVEL VACCINE ADMINISTRATION FOR AGES 5+ AND 65+



The metrics CDC use for percentage calculations are from the Census Bureau Annual Estimates of the Resident Population for the United States and Puerto Rico, 2019

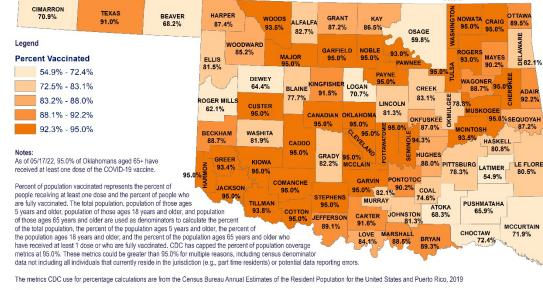
Data Source:

CDC COVID Data Tracker, County Level Vaccination Data for Oklahoma. Posted 05/17/22.




Distaliance: This map is a compliation of records, information and data from various only, ocurity and state offices and other sources, affecting the area shown, and is the best representation of the data available at the time. The map and data are to be used for reference purposes only. The user adshowledges and accepts all inherent limitations of the map, including the fact that the data are dynamic and in a constant state of minimum.

Projection/Coordinate System: USGS Albers Equal Area Conic



Data Source:





Projection/Coordinate System: USGS Albers Equal Area Conic

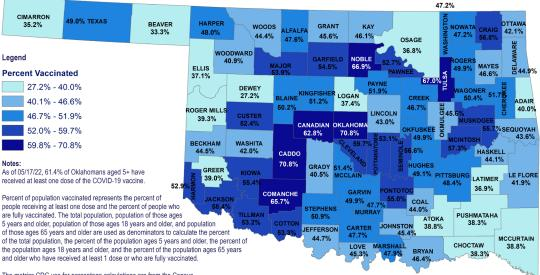
Created: 05.18.2022

93.5%

Disclaiment This must is a compliation of records information and data from valous dip, county and state afflose and other sources, effecting the area shown, and is the used for informed purposes and ". The use achieving and accepts all there ent limitations of the map, including the fact that the data are dynamic and in a constant state of maintenace.



OKLAHOMA COVID-19 FULLY VACCINATED COUNTY LEVEL VACCINE ADMINISTRATION FOR AGES 5+ AND 65+



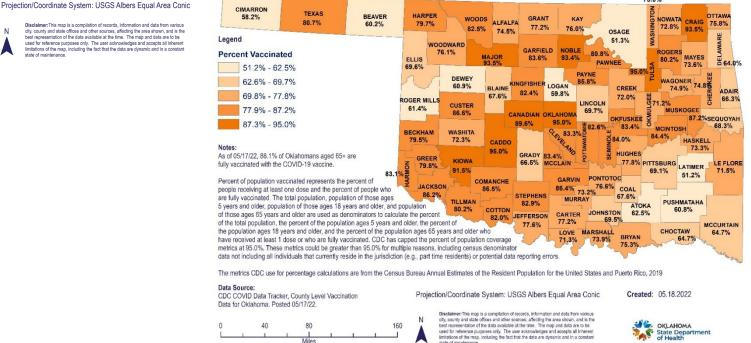
The metrics CDC use for percentage calculations are from the Census Bureau Annual Estimates of the Resident Population for the United States and Puerto Rico, 2019

Data Source:

CDC COVID Data Tracker, County Level Vaccination Data for Oklahoma, Posted 05/17/22,



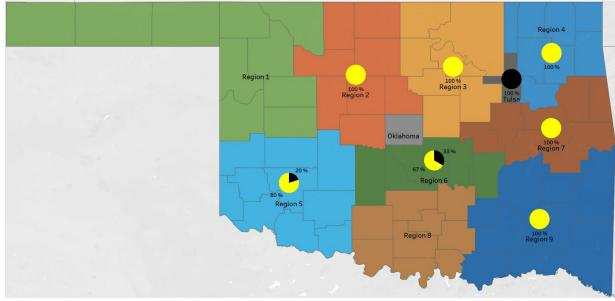
Disclaimer:This map is a compilation of records, information and data from various city, county and state offices and other sources, affecting the area shown, and is the best representation of the data available at the time. The map and data are to be used for reference purposes only. The user acknowledges and accepts all inherent limitations of the map, including the fact that the data are dynamic and in a constant



73.0%

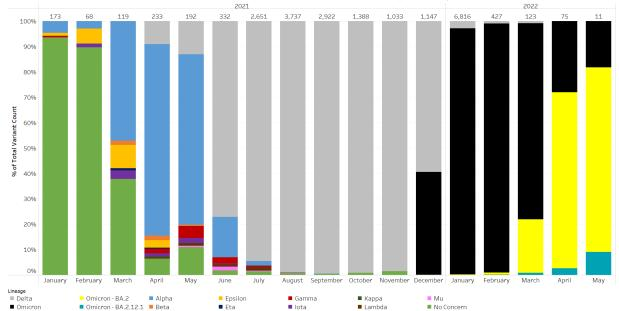
COVID-19 VARIANT STRAINS SEQUENCED*

Variant Proportions by Region, Dates of Specimen Collection: April 25, 2022 - May 4, 2022, (N=15; Omicron - BA.2 n=12, 80%):



Lineage 🔳 Omicron 🗧 Omicron - BA.2

*No results for sequenced specimens collected between 4/25-5/4 were available at the time of this report for Region 1, 8 and Oklahoma County.



Monthly Proportion of Variant Lineages, Oklahoma, January 1, 2021 - May 16, 2022 (N=21,447)

Note: Data presented represent samples sequenced by the Oklahoma Public Health Lab (PHL) or other Reference Labs that reported the results to the OSDH. The PHL sequences all samples which are received and that meet necessary sample collection and specimen quality requirements. As additional samples are sequenced, these percentages may change.

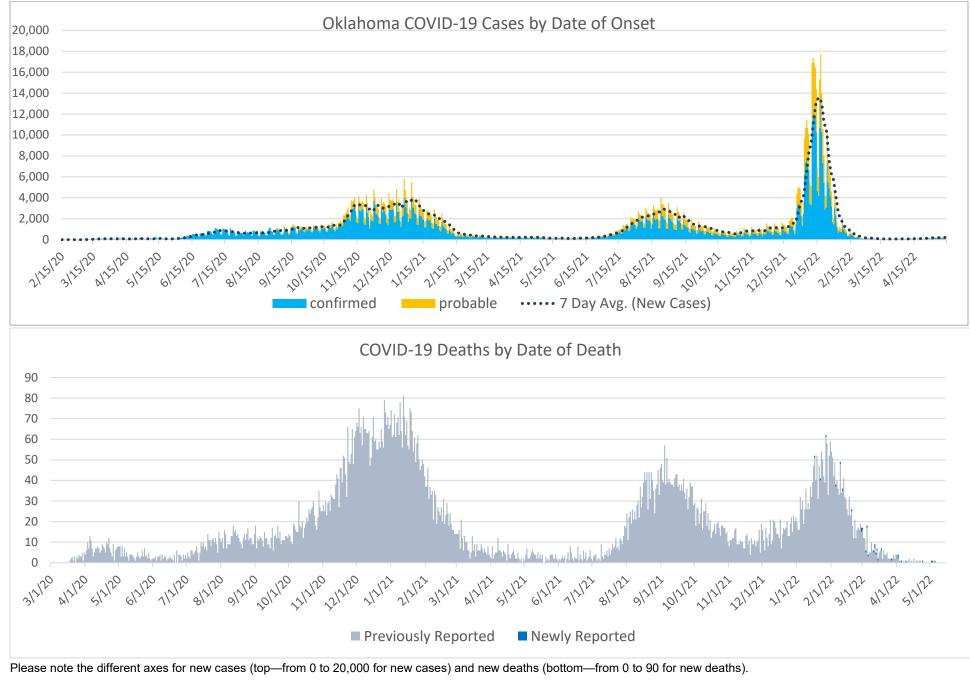
DISTRIBUTION OF RECENT COVID-19 HOSPITAL ADMISSIONS BY VACCINATION STATUS AND AGE GROUP AS OF MAY 16, 2022⁺

		Hospital Admissions	Percentage within	Percentage of
Vaccination Status	Age Group	in the last 30 days***	Vaccination Status Category	Total Hospitalizations
Non-Vaccinated	Under 1- 4	1	3.7%	0.8%
	5-17	0	0.0%	0.0%
	18-35	3	11.1%	2.5%
	36-49	2	7.4%	1.6%
	50-64	8	29.6%	6.6%
	65+	12	44.4%	9.8%
	Unknown	1	3.7%	0.8%
	Total	27	100.0%	22.1%
Fully Vaccinated*	5-17	0	0.0%	0.0%
	18-35	5	5.9%	4.1%
	36-49	5	5.9%	4.1%
	50-64	16	18.8%	13.1%
	65+	59	69.4%	48.4%
	Unknown	0	0.0%	0.0%
	Total	85	100.0%	69.7%
Partially Vaccinated**	5-17	0	0.0%	0.0%
	18-35	0	0.0%	0.0%
	36-49	0	0.0%	0.0%
	50-64	0	0.0%	0.0%
	65+	10	100.0%	8.2%
	Unknown	0	0.0%	0.0%
	Total	10	100.0%	8.2%
Total Hospitalizations			122	
•				

* Data are preliminary and subject to change as more information is gathered, reviewed and quality assurance procedures are applied. The information presented in the table above (hospital admissions by vaccination status) will be limited to cases reported two (2) weeks prior allowing for additional review and quality assurance checks to be applied. *Fully Vaccinated Vaccine breakthrough cases are defined as an individual with a COVID-19 positive laboratory results (PCR/Antigen) and documentation of COVID-19 vaccination that meets the definition of fully vaccinated. (Individuals are considered fully vaccinated ≥2 weeks after receiving the last dose in the COVID-19 vaccine series.) **Partially Vaccinated Vaccine breakthrough cases is defined as an individual with a COVID-19 the first dose in a 2-dose COVID-19 vaccine series.) **Numbers based on hospital admission date within the past 30 days as reported in the OSDH PHIDDO system.

CASES AND DEATHS

New cases (by date of onset) and new deaths (by date of death) of COVID-19 in Oklahoma, February 2020 - May 2022



	Case count (aths nt (%) ¹	2022 Incidence Rate ²	2022 Mortality Rate ²
Oklahoma	313,2	. ,		867	7,868.3	46.9
Gender	010,2	20	.,.		1,000.0	-1010
Male	138,611	(44.3)	1,046	(56.0)	7,031.9	53.1
Female	174,609	(55.7)	821	(44.0)	8,688.7	40.9
Unknown	Ó	(0.0)	0	(0.0)	,	
Age group						
Under 1- 4	11,916	(3.8)	1	(0.1)	4,700.3	0.4
5-11	20,372	(6.5)	1	(0.1)	5,409.9	0.3
12-17	24,559	(7.8)	0	(0.0)	7,593.2	0.0
18-24	38,151	(12.2)	4	(0.2)	9,987.9	1.0
25-34	55,561	(17.7)	13	(0.7)	10,194.0	2.4
35-44	49,587	(15.8)	45	(2.4)	9,800.8	8.9
45-54	40,615	(13.0)	108	(5.8)	9,002.0	23.9
55-64	35,157	(11.2)	289	(15.5)	7,175.3	59.0
65-74	21,971	(7.0)	488	(26.1)	5,773.5	128.2
75-84	10,837	(3.5)	540	(28.9)	5,483.6	273.2
85+	4,413	(1.4)	378	(20.2)	5,885.0	504.1
Unknown	81	(0.0)	0	(0.0)		
Race						
American Indian or Alaska Native	35,139	(11.2)	93	(5.0)	9,195.0	24.3
Asian or Pacific Islander	4,019	(1.3)	10	(0.5)	3,819.7	9.5
Black or African American	17,267	(5.5)	92	(4.9)	5,566.3	29.7
At Least 2 or More Races	985	(0.3)	1	(0.1)	382.7	0.4
White	144,036	(46.0)	1,085	(58.1)	4,923.0	37.1
Unknown/Other	111,774	(35.7)	586	(31.4)		
Ethnicity						
Hispanic or Latino	18,448	(5.9)	39	(2.1)	4,077.0	8.6
Not Hispanic or Latino	158,890	(50.7)	974	(52.2)	4,503.3	27.6
Unknown/Other	135,882	(43.4)	854	(45.7)		

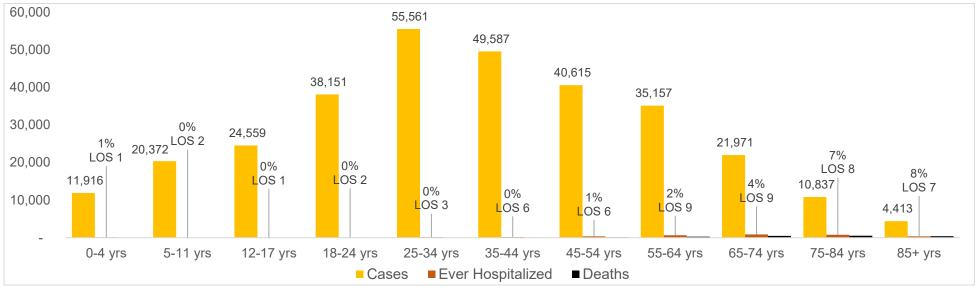
DEMOGRAPHIC INFORMATION FOR 2022 CASES AS OF MAY 18, 2022

1. Percentages may not add up to 100 due to rounding. 2. Rate per 100,000 population based on 2020 Census Population data.

LVV CASES,	INSPITALIZATIONS, A	ND DEATHO DT AG		
Age group	Percentage of Population Fully Vaccinated	New Cases (%)	New Hospitalizations Reported (%)	New Deaths Confirmed (%)
Under 1- 4	-	64 (4.6%)	-1	0 (0.0%)
5-11	13.7%	42 (3.0%)	1 (5.9%)	0 (0.0%)
12-17	35.8%	44 (3.2%)	-2	0 (0.0%)
18-24	42.1%	136 (9.8%)	0 (0.0%)	0 (0.0%)
25-34	43.7%	253 (18.3%)	-2	0 (0.0%)
35-44	51.9%	186 (13.4%)	-3	1 (2.6%)
45-54	57.6%	204 (14.7%)	5 (29.4%)	0 (0.0%)
55-64	64.6%	197 (14.2%)	-6	10 (25.6%)
65-74	75.0%	150 (10.8%)	11 (64.7%)	7 (17.9%)
75-84	74.0%	75 (5.4%)	6 (35.3%)	13 (33.3%)
85+	69.2%	35 (2.5%)	8 (47.1%)	8 (20.5%)
Unknown	-	2 (0.1%)	0 (0.0%)	0 (0.0%)

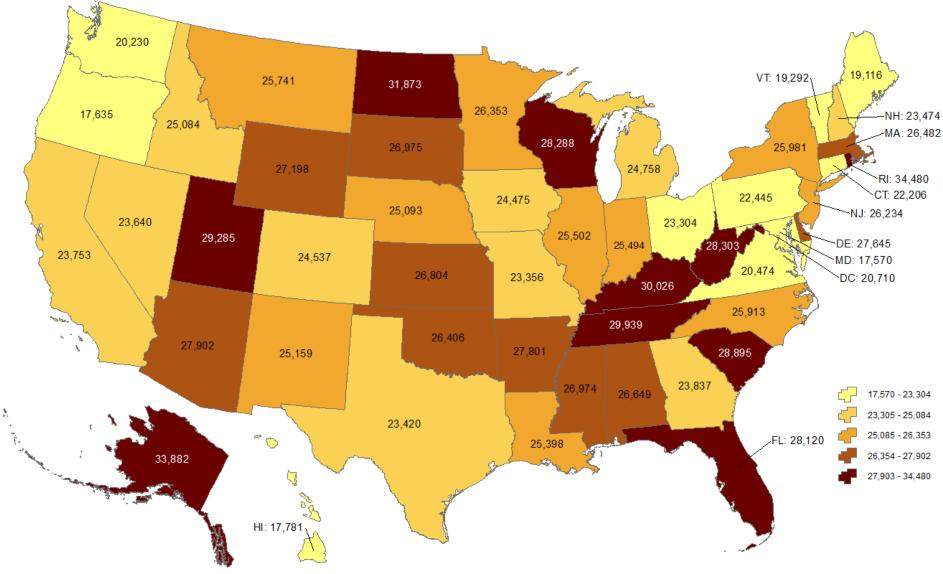
NEW CASES, HOSPITALIZATIONS, AND DEATHS BY AGE GROUP FOR WEEK OF MAY 8-14

2022 CASES, PERCENT HOSPITALIZED, AVERAGE LENGTH OF STAY (JAN-FEB 2022 CASES) AND DEATHS BY AGE GROUP



OKLAHOMA IN COMPARISON Cumulative incidence of reported COVID-19 cases

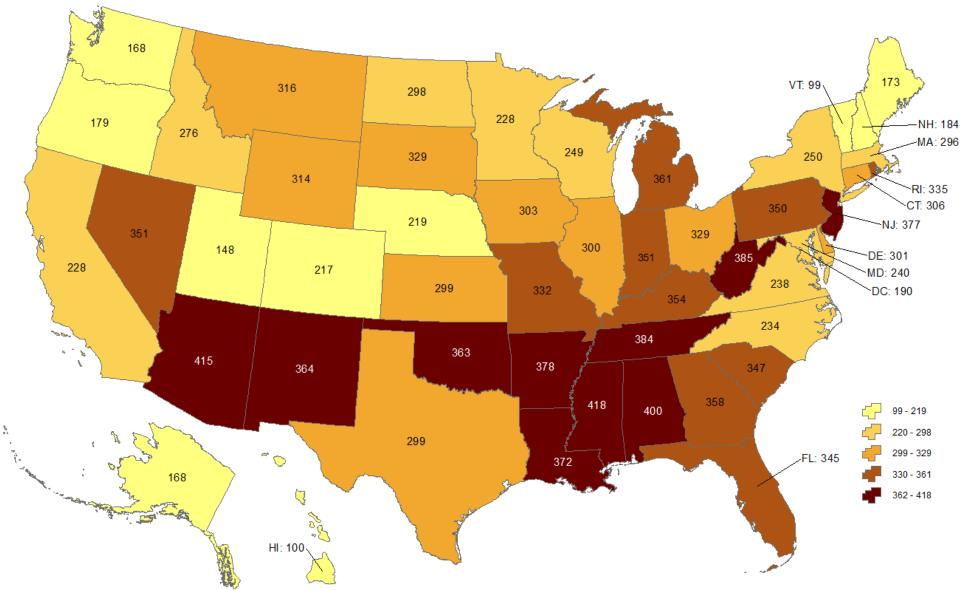
Oklahoma ranks **20** (out of all States and DC) in the cumulative incidence (per 100,000 persons) of reported COVID-19 cases in the US.



Data from CDC. Available at <u>https://www.cdc.gov/covid-data-tracker/index.html</u> Data as of May 17, 2022

Cumulative death rate of reported COVID-19 cases

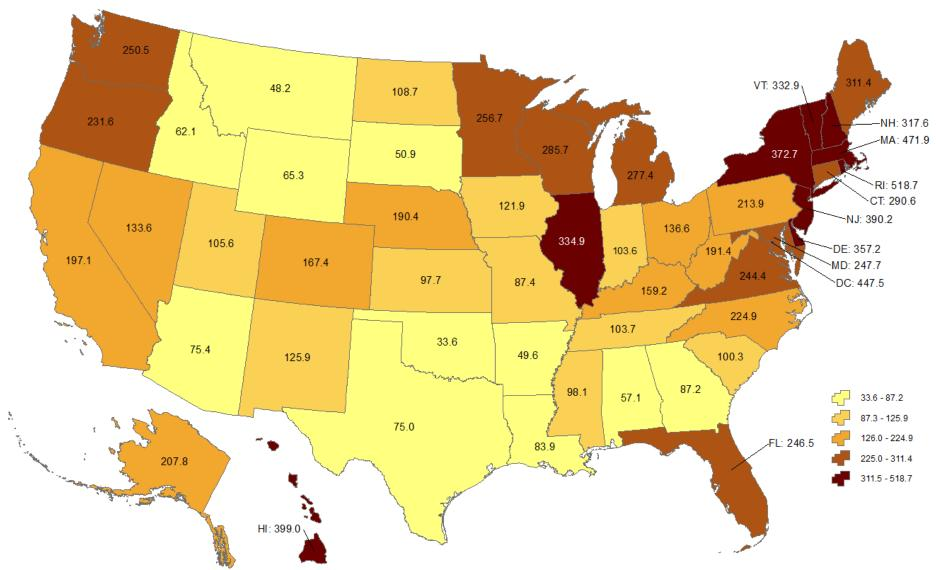
Oklahoma ranks **10** (out of all States and DC) in the cumulative death rate (per 100,000 persons) of reported COVID-19 cases in the US.



Data from CDC. Available at <u>https://www.cdc.gov/covid-data-tracker/index.html</u> Data as of May 17, 2022

Cumulative incidence of reported COVID-19 cases in last 7 days

Oklahoma ranks **51** (out of all States and DC) in the cumulative incidence (per 100,000 persons) of reported COVID-19 cases in the last 7 days.

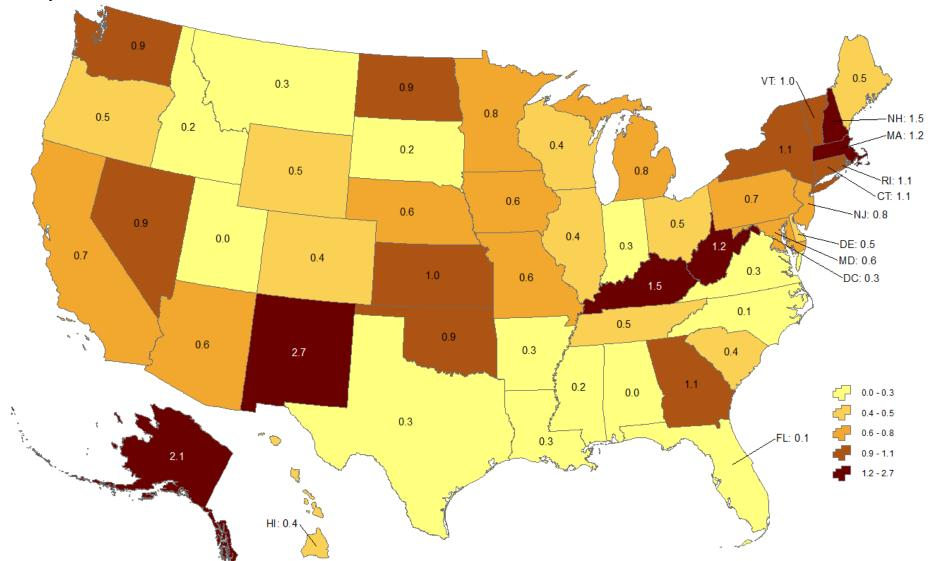


Data from CDC. Available at <u>https://www.cdc.gov/covid-data-tracker/index.html</u> Data as of May 17, 2022

NOTE: Totals per 100,000 people in the last 7 days are calculated as the 7-day moving average of new cases or deaths (May 17, 2022 + 6 preceding days divided by 7) per 100,000 people using the U.S. Census Bureau, 2019.

Cumulative death rate of reported COVID-19 cases in last 7 days

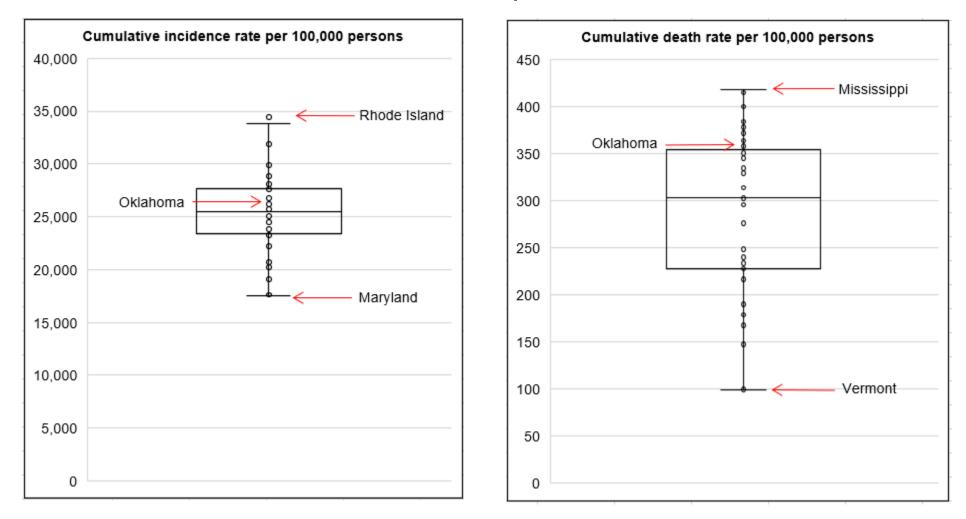
Oklahoma ranks **16** (out of all States and DC) in the cumulative death rate (per 100,000 persons) of reported COVID-19 cases in the last 7 days.



Data from CDC. Available at <u>https://www.cdc.gov/covid-data-tracker/index.html:</u> Data as of May 17, 2022

NOTE: Totals per 100,000 people in the last 7 days are calculated as the 7-day moving average of new cases or deaths (May 17, 2022 + 6 preceding days divided by 7) per 100,000 people using the U.S. Census Bureau, 2019.

Cumulative incidence and cumulative death rate of reported COVID-19 cases



Interpretation: Oklahoma has cumulative incidence rate that is **below the 75th percentile** of the US and cumulative death rate that is **above the 75th percentile** for the US.

Data from CDC. Available at <u>https://www.cdc.gov/covid-data-tracker/index.html</u> Data as of May 17, 2022

OKLAHOMA EXCESS DEATH ANALYSIS

- + indicates observed count above threshold
- Predicted number of deaths from all causes
- average expected number of deaths
- upper bound threshold for excess deaths

Weekly number of deaths (from all causes)

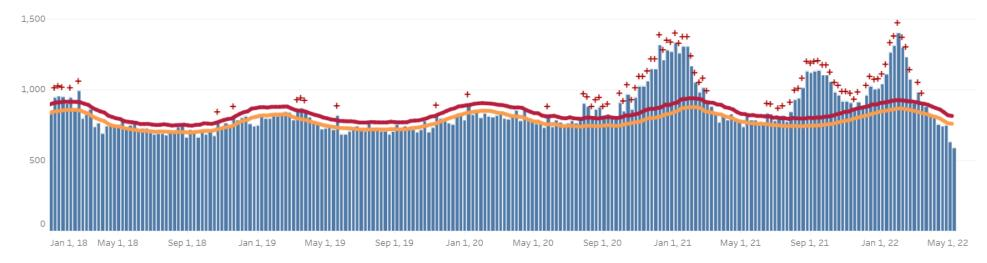


Figure notes: Contains data up to the week-ending date of May 7, 2022. Data in recent weeks are incomplete. Only 60% of the death records are submitted to NCHS within 10 days of the date of death, and completeness varies by jurisdiction.

Source: CDC, National Center for Health Statistics, https://www.cdc.gov/nchs/nvss/vsrr/covid19/excess_deaths.htm#dashboard, May 18, 2022 5:45 PM

COVID-19 LONG TERM CARE FACILITY CASES, Week Ending 5/1/22

Provider Name	County	Current Census	Resident Cases	Staff Cases
ACCEL AT CRYSTAL PARK	Oklahoma			
ADA CARE CENTER	Pontotoc	43	0	0
AMBASSADOR MANOR NURSING CENTER	Tulsa	104	0	0
ANADARKO NURSING & REHAB	Caddo	65	0	0
ANTLERS MANOR	Pushmataha	34	0	0
ARBOR VILLAGE	Creek	58	0	0
ARTESIAN HOME	Murray	38	0	0
ASCENSION LIVING VIA CHRISTI VILLAGE PONCA CITY	Kay	59	0	0
ASPEN HEALTH AND REHAB	Tulsa	83	0	0
ATOKA MANOR	Atoka	32*	0*	0*
AYERS NURSING HOME	Kiowa	*	*	*
BALLARD NURSING CENTER	Pontotoc	45	0	0
BAPTIST VILLAGE OF HUGO	Choctaw	47	0	0
BAPTIST VILLAGE OF OKLAHOMA CITY	Oklahoma	83	0	0
BAPTIST VILLAGE OF OWASSO	Tulsa	62	0	0
BARNSDALL NURSING HOME	Osage	27	0	0
BARTLESVILLE HEALTH AND REHABILITATION COMMUNITY	Washington	64	0	0
BEACON RIDGE	Creek	54	0	0
BEADLES NURSING HOME	Woods	49	0	0
BEARE MANOR	Pittsburg	30	0	0
BEAVER COUNTY NURSING HOME	Beaver	37	0	0
BELL AVENUE NURSING CENTER	Beckham	46	0	0
BELLEVUE HEALTH & REHABILITATION CENTER	Oklahoma	134	0	0
BETTY ANN NURSING CENTER	Delaware	49	0	0
BINGER NURSING AND REHABILITATION	Caddo	39	0	0
BLUE RIVER HEALTHCARE, INC	Johnston	43	0	0
BOYCE MANOR NURSING HOME	Hughes	45	0	0
BRADFORD VILLAGE HEALTHCARE CENTER	Oklahoma	81	0	0
BRENTWOOD EXTENDED CARE & REHAB	Muskogee	*	0*	0*
BROADWAY LIVING CENTER	Cleveland	90	0	0
BROADWAY MANOR NURSING HOME	Muskogee	61	0	0
BROKEN ARROW NURSING HOME, INC	Tulsa	60	0	0
BROKEN BOW NURSING HOME	McCurtain	51*	0*	0*
BROOKSIDE NURSING CENTER	Marshall	52	0	0
BROOKWOOD SKILLED NURSING AND THERAPY	Oklahoma	99	0	0
BURFORD MANOR	Murray	49	0	0
CALERA MANOR	Bryan	67	0	0

Provider Name	County	Current Census	Resident Cases	Staff Cases
CALLAWAY NURSING HOME	Murray	44	0	0
CAPITOL HILL SKILLED NURSING AND THERAPY	Oklahoma	45	0	0
CARNEGIE NURSING HOME, INC.	Caddo	26	0	0
CEARU MEDICAL RESORT	Tulsa	41	0	0
CEDAR CREST MANOR	Comanche	68	0	0
CEDARCREST CARE CENTER	Tulsa	57	0	0
CHANDLER THERAPY & LIVING CENTER LLC	Lincoln	37	0	0
CHECOTAH NURSING CENTER	McIntosh	32	0	0
CHEROKEE COUNTY NURSING CENTER	Cherokee	100	0	0
CHICKASHA NURSING CENTER, INC	Grady	34	0	0
CHOCTAW NATION NURSING HOME	Pushmataha	26	0	0
CIMARRON NURSING CENTER	Kingfisher	55	0	0
CIMARRON POINTE CARE CENTER	Creek	34	0	0
CLAREMORE SKILLED NURSING AND THERAPY	Rogers	76	0	0
CLEVELAND MANOR NURSING HOME	Pawnee	45	0	0
CLINTON THERAPY & LIVING CENTER	Custer	36	0	0
COLONIAL MANOR II	Harmon	37	0	0
COLONIAL MANOR NURSING HOME, INC	Tulsa	46	0	0
COLONIAL PARK MANOR	Okfuskee	69	0	0
COLONIAL TERRACE CARE CENTER	Mayes	55	0	0
COMMUNITY HEALTH CARE OF GORE	Sequoyah	45	0	0
COMMUNITY HEALTH CENTER	Grant	36	0	0
CORDELL CHRISTIAN HOME	Washita	39	0	0
CORN HERITAGE VILLAGE AND REHAB	Washita	71	0	0
CORN HERITAGE VILLAGE AND REHAB OF WEATHERFORD	Custer	66	0	0
COTTONWOOD CREEK SKILLED NURSING & THERAPY	Grady	65	0	0
COUNTRY CLUB CARE NURSING AND REHABILITATION	Stephens	57	0	0
COUNTRYSIDE ESTATES	Muskogee	70	0	0
COVENANT LIVING AT INVERNESS	Creek	23	0	0
COWETA MANOR NURSING HOME	Wagoner	60	0	0
CROSS TIMBERS NURSING AND REHABILITATION	Oklahoma	84	0	0
DR W F & MADA DUNAWAY MANOR	Texas	41	0	0
DRUMRIGHT NURSING HOME	Creek	39	0	0
EASTGATE VILLAGE RETIREMENT CENTER	Muskogee	71	0	0
EASTWOOD MANOR	Ottawa	40	0	0
EDMOND HEALTH CARE CENTER	Oklahoma	83	0	0
EL RENO POST-ACUTE REHABILITATION CENTER	Canadian	36	0	0
ELK CITY NURSING AND REHABILITATION CENTER	Beckham	49	0	0
ELK CROSSING	Stephens	78	0	0

Provider Name	County	Current Census	Resident Cases	Staff Cases
ELMBROOK HOME	Carter	66	0	0
ELMWOOD MANOR NURSING HOME	Seminole	39	0	0
EMERALD CARE CENTER CLAREMORE	Rogers	102	0	0
EMERALD CARE CENTER MIDWEST	Oklahoma			
EMERALD CARE CENTER SOUTHWEST LLC	Oklahoma	55	0	0
EMERALD CARE CENTER TULSA	Tulsa	60	0	0
ENGLISH VILLAGE SKILLED NURSING AND THERAPY	Jackson	61	0	0
ENID SENIOR CARE	Garfield	58	0	0
EPWORTH VILLA HEALTH SERVICES	Oklahoma	62	6	0
EUFAULA MANOR NURSING AND REHABILITATION CENTER	McIntosh	54	0	0
FAIRFAX MANOR	Osage	22	0	0
FAIRMONT SKILLED NURSING AND THERAPY	Oklahoma	92	0	0
FAIRVIEW FELLOWSHIP HOME FOR SENIOR CITIZENS, INC	Major	60	0	0
FAMILY CARE CENTER OF KINGSTON	Marshall			
FIRST SHAMROCK CARE CENTER	Kingfisher	42	0	0
FOREST HILLS CARE AND REHABILITATION CENTER	Tulsa	103	0	0
FORREST MANOR NURSING CENTER	Washington	62	0	0
FORT GIBSON NURSING HOME	Muskogee	40	0	0
FOUNTAIN VIEW MANOR, INC	Okmulgee	74	0	0
FOUR SEASONS REHABILITATION & CARE	Bryan	52	0	0
FRANCISCAN VILLA	Tulsa	80	0	0
GARLAND ROAD NURSING & REHAB CENTER	Garfield	90	0	0
GLENHAVEN RETIREMENT VILLAGE	Grady	46	0	0
GLENWOOD SKILLED NURSING AND THERAPY	Tulsa	72	0	0
GOLDEN AGE NURSING HOME OF GUTHRIE, LLC	Logan	98	0	0
GOLDEN OAKS VILLAGE	Garfield	61	0	0
GRACE SKILLED AND NURSING THERAPY NORMAN	Cleveland	105	0	0
GRACE SKILLED NURSING AND THERAPY JENKS	Tulsa	106	0	0
GRACEWOOD HEALTH & REHAB	Tulsa	62	0	0
GRAN GRANS PLACE	Canadian	29	0	0
GRAND LAKE VILLA	Delaware	58	0	0
GREEN COUNTRY CARE CENTER	Tulsa	77	0	0
GREENBRIER NURSING HOME	Garfield	100	0	0
GREGSTON NURSING HOME, INC.	Stephens	57	0	0
GROVE NURSING CENTER	Delaware	42	0	0
HARRAH NURSING CENTER	Oklahoma	64	0	0
HASKELL CARE CENTER	Muskogee	41	0	0
HASKELL COUNTY NURSING CENTER, INC	Haskell	51	0	0
HEARTSWORTH CENTER FOR NURSING & REHABILITATION	Craig	73	0	0

Provider Name	County	Current Census	Resident Cases	Staff Cases
HEAVENER NURSING & REHAB	Le Flore	62	0	0
HENNESSEY NURSING & REHAB	Kingfisher	33	0	0
HENRYETTA COMMUNITY SKILLED HEALTHCARE & REHAB	Okmulgee	24	0	0
HENSLEY NURSING & REHAB	Beckham	34	0	0
HERITAGE AT BRANDON PLACE HEALTH & REHABILITATION	Oklahoma	66	2	2
HERITAGE HILLS LIVING & REHABILITATION CENTER	Pittsburg	58	0	0
HERITAGE MANOR	Oklahoma	51	0	0
HERITAGE PARK	Oklahoma	50	0	0
HERITAGE SKILLED NURSING AND THERAPY	Pottawatomie	62	0	0
HERITAGE VILLA NURSING CENTER	Washington	63	0	0
HERITAGE VILLAGE NURSING HOME	Hughes	63	0	0
HIGHER CALL NURSING CENTER	Ottawa	*	*	*
HIGHLAND PARK HEALTH CARE	Okmulgee	64	0	0
HILL NURSING HOME, INC.	McCurtain	31	0	0
HILLCREST MANOR NURSING CENTER	Kay	40	0	0
HOBART NURSING & REHAB	Kiowa	32	0	0
HOLIDAY HEIGHTS HEALTHCARE	Cleveland	42	0	0
HOMESTEAD OF HUGO	Choctaw	45	0	0
IGNITE MEDICAL RESORT ADAMS PARC	Washington	42	0	0
IGNITE MEDICAL RESORT NORMAN, LLC	Cleveland	39*	0*	0*
IGNITE MEDICAL RESORT OKC, LLC	Oklahoma	70*	0*	0*
JAN FRANCES CARE CENTER	Pontotoc	50	0	0
KINGWOOD SKILLED NURSING AND THERAPY	Oklahoma	53	0	0
LAKE COUNTRY NURSING CENTER	Love	52	0	0
LAKELAND MANOR, INC	Carter	38*	0*	0*
LAKEVIEW NURSING & REHAB	McIntosh	52	0	0
LANDMARK OF MIDWEST CITY REHABILITATION AND NURSIN	Oklahoma	62	0	0
LANE NURSING & VENTILATOR CARE	Rogers	40	0	0
LATIMER NURSING HOME	Latimer	25	0	0
LEISURE VILLAGE HEALTH CARE CENTER	Tulsa	78	0	0
LEXINGTON NURSING HOME, INC.	Cleveland	43	0	0
LINDSAY NURSING & REHAB	Garvin	42	0	0
LINWOOD VILLAGE NURSING & RETIREMENT APTS	Payne	37	0	0
MAGNOLIA CREEK SKILLED NURSING AND THERAPY	Jackson	82	0	0
MANGUM SKILLED NURSING AND THERAPY	Greer	35	0	0
MAPLE HEALTHCARE AND REHAB	Ottawa	15	0	0
MAPLE LAWN NURSING AND REHABILITATION	Blaine	35	0	0
MAPLEWOOD CARE CENTER	Tulsa	109	0	0
MARLOW NURSING & REHAB	Stephens	24	0	0

Provider Name	County	Current Census	Resident Cases	Staff Cases
MCALESTER NURSING & REHAB	Pittsburg	41	0	0
MCLOUD NURSING CENTER	Pottawatomie	42	0	0
MCMAHON-TOMLINSON NURSING CENTER	Comanche	78	0	0
MEADOWBROOK NURSING CENTER	Mayes	27	0	0
MEADOWLAKE ESTATES	Cleveland	100	0	0
MEDICAL PARK WEST REHABILITATION & SKILLED CARE	Cleveland	86	0	0
MEDICALODGES DEWEY	Washington	39	1	3
MEEKER NURSING CENTER	Lincoln	37	0	0
MEMORIAL HEIGHTS NURSING CENTER	McCurtain	52	0	0
MEMORIAL NURSING CENTER	Tillman	19	0	0
MEMORY CARE CENTER AT EMERALD	Rogers	53	0	0
MERIDIAN NURSING HOME	Stephens	37	0	0
MIAMI NURSING CENTER, LLC	Ottawa	60	0	0
MID-DEL SKILLED NURSING AND THERAPY	Oklahoma	38	1	0
MITCHELL MANOR	Pittsburg	62	0	0
MONROE MANOR	Delaware	41	0	0
MONTEREAU, INC	Tulsa	73	0	0
MONTEVISTA REHABILITATION AND SKILLED CARE	Comanche	96	0	0
MOORELAND HERITAGE MANOR	Woodward	30*	0*	0*
MUSCOGEE (CREEK) NATION SKILLED NURSING FACILITY	Okmulgee	*	0*	0*
MUSKOGEE NURSING CENTER	Muskogee	33	0	0
NEW HOPE RETIREMENT & CARE CENTER	Pittsburg	35	0	0
NOBLE HEALTH CARE CENTER	Cleveland	82	0	0
NORTH COUNTY CENTER FOR NURSING AND REHABILITATION	Tulsa	34	0	0
NORTH WINDS LIVING CENTER	Oklahoma	23	0	0
NORTHWEST NURSING CENTER	Oklahoma	64	0	0
NOWATA NURSING CENTER	Nowata	33	0	0
OAK HILLS LIVING CENTER	Oklahoma	101	0	0
OAKRIDGE NURSING CENTER	Bryan	49	0	0
OK VETERANS CENTER, TALIHINA	Latimer	*	*	*
OKEMAH CARE CENTER	Okfuskee	43	0	0
OKLAHOMA MEMORY CARE INSTITUTE	Tulsa	14	0	0
OSAGE NURSING HOME, LLC	Nowata	27	0	0
PARC PLACE MEDICAL RESORT	Oklahoma	*	*	*
PARK PLACE HEALTHCARE AND REHAB	Oklahoma	16	0	0
PARKHILL NORTH NURSING HOME	Mayes	38	0	0
PARKLAND MANOR LIVING CENTER	Lincoln	25	0	0
PAULS VALLEY CARE CENTER	Garvin	22	0	0
PERRY GREEN VALLEY NURSING CENTER, LLC	Noble	46	0	0

Provider Name	County	Current Census	Resident Cases	Staff Cases
PLEASANT VALLEY HEALTH CARE CENTER	Muskogee	72	0	0
POCOLA HEALTH AND REHAB	Le Flore	40	0	0
PONCA CITY NURSING & REHABILITATION CENTER	Kay	67	0	0
PURCELL CARE CENTER	McClain	27*	0*	0*
QUAIL RIDGE LIVING CENTER, INC	Delaware	76	0	0
RAINBOW HEALTH CARE COMMUNITY AND RAINBOW ASSISTED	Creek	72	0	0
RAINBOW TERRACE CARE CENTER	Okfuskee	30	0	0
RANCH TERRACE NURSING HOME	Creek	41	0	0
RANCHWOOD NURSING CENTER	Canadian	116	0	0
RIVER OAKS SKILLED NURSING AND THERAPY	Canadian	69	0	0
RIVER VALLEY SKILLED NURSING AND THERAPY	Custer	59	0	0
RIVERSIDE HEALTH SERVICES	Le Flore	34	0	0
ROLLING HILLS CARE CENTER	Rogers	51	0	0
RUTH WILSON HURLEY MANOR	Coal	40	0	0
SAINT SIMEONS EPISCOPAL HOME	Tulsa		0	0
SAND SPRINGS NURSING AND REHABILITATION	Tulsa	47	0	0
SEILING NURSING CENTER	Dewey	23	0	0
SEMINOLE CARE AND REHABILITATION CENTER	Seminole	86	0	0
SEMINOLE PIONEER NURSING HOME	Seminole	44*	0*	0*
SENIOR SUITES HEALTHCARE	Tulsa	80*	0*	0*
SENIOR VILLAGE HEALTHCARE	McClain	38	0	0
SEQUOYAH EAST NURSING CENTER, LLC	Sequoyah	49	0	0
SEQUOYAH MANOR, LLC	Sequoyah	60	0	0
SEQUOYAH POINTE LIVING CENTER	Tulsa	51	0	0
SEQUOYAH POINTE SKILLED NURSING AND THERAPY	Cherokee	54	0	0
SHADY REST CARE CENTER	Mayes	31	0	0
SHANOAN SPRINGS NURSING AND REHABILITATION	Grady	52	0	0
SHARE MEDICAL CENTER	Woods	35	0	0
SHATTUCK NURSING CENTER	Ellis	42*	0*	0*
SHAWN MANOR NURSING HOME	Kay	33	0	0
SHAWNEE CARE CENTER	Pottawatomie	57	0	0
SHAWNEE COLONIAL ESTATES NURSING HOME	Pottawatomie	73	0	0
SHERWOOD MANOR NURSING HOME	Tulsa	66*	0*	0*
SIENNA EXTENDED CARE & REHAB	Oklahoma	74	0	0
SKIATOOK NURSING HOME,LLC	Osage	37*	0*	0*
SKYVIEW NURSING CENTER	Oklahoma	*	0*	0*
SOUTH PARK EAST	Oklahoma	28	0	0
SOUTH POINTE REHABILITATION AND CARE CENTER	Oklahoma	152	0	0
SOUTHBROOK HEALTHCARE, INC	Carter	42	0	0

Provider Name	County	Current Census	Resident Cases	Staff Cases
SOUTHERN HILLS REHABILITATION CENTER	Tulsa	62*	0*	0*
SOUTHERN OAKS CARE CENTER	Pawnee	33	0	0
SOUTHERN POINTE LIVING CENTER	Bryan	44	0	0
SPANISH COVE HOUSING AUTHORITY	Canadian	40	0	0
SPIRO NURSING HOME, INC.	Le Flore	54	0	0
ST. ANN'S SKILLED NURSING AND THERAPY	Oklahoma	91	0	0
STILLWATER CREEK SKILLED NURSING AND THERAPY	Payne	65	0	0
STILWELL NURSING AND REHAB	Adair	56	0	0
STROUD HEALTH CARE CENTER SOUTH	Lincoln	48	0	0
SUMMERS HEALTHCARE, LLC	Blaine	24	0	0
SUNSET ESTATES OF PURCELL	McClain	42	0	1
TALIHINA MANOR	Le Flore	27	0	0
TEMPLE MANOR NURSING HOME	Cotton	39	0	0
THE COMMONS	Garfield	80	0	0
THE COTTAGE EXTENDED CARE	Tulsa	83	0	0
THE FOUNTAINS AT CANTERBURY	Oklahoma	*	0*	0*
THE GARDENS	Creek	43	0	0
THE GOLDEN RULE HOME	Pottawatomie	50	0	0
THE GRAND AT BETHANY SKILLED NURSING AND THERAPY	Oklahoma	89	0	0
THE HEALTH CENTER AT CONCORDIA	Oklahoma	28	6	0
THE HIGHLANDS AT OWASSO	Tulsa	91	0	0
THE KING'S DAUGHTERS & SONS NURSING HOME	Bryan	42	0	0
THE LAKES	Oklahoma	55	0	0
THE LIVING CENTER	Garfield	19*	0*	0*
THE LODGE AT BROOKLINE	Oklahoma	33	0	0
THE OAKS HEALTHCARE CENTER	Le Flore	99	0	0
THE REGENCY SKILLED NURSING AND THERAPY	Pottawatomie	93	0	0
THE SPRINGS SKILLED NURSING AND THERAPY	Muskogee	84	0	0
THE TIMBERS SKILLED NURSING AND THERAPY	Oklahoma	95	0	0
THE VILLAGES AT SOUTHERN HILLS	Tulsa	101	0	0
THE WILSHIRE SKILLED NURSING AND THERAPY	Oklahoma	29	0	0
THE WOLFE LIVING CENTER AT SUMMIT RIDGE	Oklahoma	40	0	0
THUNDER CARE AND REHABILITATION	Cleveland	76	0	0
TIDWELL LIVING CENTER	Latimer	33	0	0
TOWN OF VICI NURSING HOME	Dewey	39	0	0
TRINITY WOODS, INC.	Tulsa	54	0	0
TULSA NURSING CENTER	Tulsa	95	0	0
TUSCANY VILLAGE NURSING CENTER	Oklahoma	107	0	0
TUTTLE CARE CENTER	Grady	38	0	0

Provider Name	County	Current Census	Resident Cases	Staff Cases
24TH PLACE	Cleveland	53	0	0
UNIVERSITY PARK SKILLED NURSING AND THERAPY MEMORY	Cherokee	63	0	0
UNIVERSITY VILLAGE RETIREMENT COMMUNITY	Tulsa	67	0	0
VIAN NURSING & REHAB, LLC	Sequoyah	49	0	0
VILLAGE HEALTH CARE CENTER	Tulsa	49	0	0
WAGONER HEALTH & REHAB	Wagoner	53	0	0
WALNUT GROVE LIVING CENTER	Pittsburg	61	0	0
WARR ACRES NURSING CENTER	Oklahoma	39	0	0
WASHITA VALLEY LIVING CENTER	Garvin	42	0	0
WESTBROOK HEALTHCARE, INC	Jefferson	32	0	0
WESTERN SKILLED NURSING AND THERAPY	Harper	26	0	0
WESTHAVEN NURSING HOME	Payne	66	0	0
WEWOKA HEALTHCARE CENTER	Seminole	32	0	0
WHISPERING OAKS	Carter	*	0*	0*
WILDEWOOD SKILLED NURSING AND THERAPY	Oklahoma	60	0	0
WILKINS HEALTH & REHABILITATION COMMUNITY	Stephens	103	0	0
WILLOW CREEK HEALTH CARE	Logan	52	0	0
WILLOW HAVEN NURSING HOME	Kay	30	0	0
WILLOW PARK HEALTH CARE CENTER	Comanche	65	0	0
WILSON NURSING CENTER	Carter	26	0	0
WINDRIDGE NURSING AND REHABILITATION CENTER	Ottawa	35	0	0
WINDSOR HILLS NURSING CENTER	Oklahoma	33	0	0
WOODLANDS SKILLED NURSING AND THERAPY	Okmulgee	56	0	0
WOODVIEW HOME, INC.	Carter	36	0	0
WOODWARD SKILLED NURSING AND THERAPY	Woodward	56	0	0
YORK MANOR NURSING HOME	Muskogee	44	0	0
ZARROW POINTE	Tulsa	56	0	0

Source: Data from COVID-19 Nursing Home Data Week ending 5/1/2022 Notes: *Facility did not report data/had missing data for 1 or more weeks. Additional data can be found at <u>https://data.cms.gov/covid-19/covid-19-nursing-home-data</u>

ACKNOWLEDGEMENT

The weekly report is made by possible through the efforts of county and city public health and healthcare professionals.

NOTES

Every effort is made to ensure accuracy and the data is up-to-date for the time period reported.

DISCLAIMER

The purpose of publishing aggregated statistical COVID-19 data through the OSDH Dashboard, the Executive Order Report, and the Weekly Epidemiology and Surveillance Report is to support the needs of the general public in receiving important and necessary information regarding the state of the health and safety of the citizens of Oklahoma. These resources may be used only for statistical purposes and may not be used in any way that would determine the identity of any reported cases.