OKLAHOMA COVID-19 WEEKLY REPORT

Weekly Epidemiology and Surveillance Report June 26 – July 2, 2022



PURPOSE To provide up-to-date weekly epidemiological data on COVID-19 in Oklahoma.

WEEKLY SUMMARY FOR JUNE 26 – July 2, 2022

Cases ¹	
Previously Reported Cases	1,073,197
New Cases week of June 26 – July 2, 2022	7,570
Total Cumulative Cases	1,082,397
Deaths	
Previously Reported Deaths	14,472
Newly Reported Deaths	1
Total Deaths	14,473

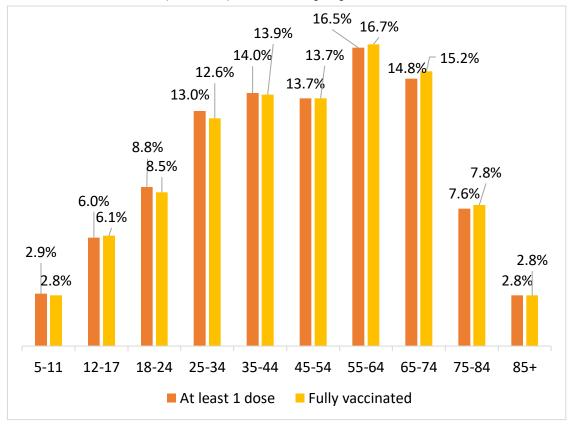
^{1.} Weekly case total is based on the number of cases with a symptom onset/specimen collection date in the given time frame. The cumulative total includes new cases as well as older cases identified as a result of delayed reported.

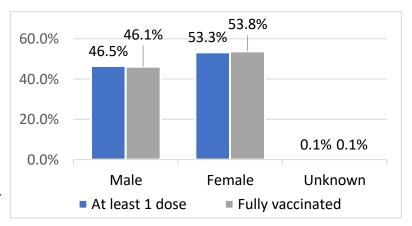
COVID- 19 VACCINE DATA BY TOTAL AND KEY METRICS¹

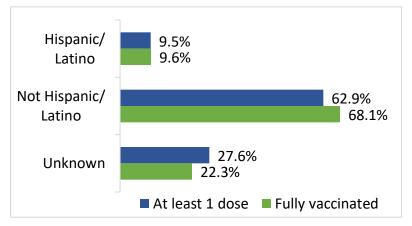
	June 29 – July 5	Total Number
Doses Administered	10,246	4,940,639
At least 1 dose ²	2,083	2,241,184
Fully vaccinated ³	1,407	1,901,958

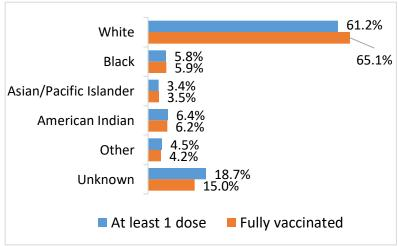
1. Doses administered amount does not include doses administered by federal entities in Oklahoma.

- 2. At least one does refers to individuals (ages 5 years+) receiving Pfizer and Moderna COVID-19 vaccines and/or receiving single shot of J&J/Janssen Vaccine.
- 3. Fully vaccinated refers to individuals (ages 5 years+) fully vaccinated after receiving either Pfizer and/or Moderna COVID-19 vaccines (both doses) and/or receiving single shot of J&J/Janssen Vaccine.







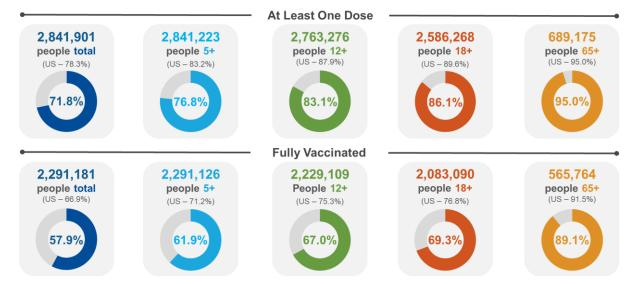


Source: COVID-19 Vaccination Reporting Specification Dataset Oklahoma State Immunization
Information System (OSIIS). Data reflect information entered as of 11:59PM 7/5/2022. <u>Data does not include doses administered by federal entities in Oklahoma</u>

COVID-19 VACCINATIONS IN OKLAHOMA - FEDERAL AND STATE, AS OF JUNE 30, 2022

	Count*	Adult Rate per 100K
Total Doses Administered	6,044,065	184,892
Additional doses (booster/3rd) Administered	881,418	N/A

^{*}Includes state and federal administered doses.



Percent of 5+ Population with At Least 1 Dose-Oklahoma Counties

County	At Least 1 Dose (%)	County	At Least 1 Dose (%)	County	At Least 1 Dose (%)	County	At Least 1 Dose (%)	County	At Least 1 Dose (%)
Adair	59.4%	Cotton	63.6%	Jackson	68.2%	McIntosh	66.0%	Roger Mills	44.8%
Alfalfa	53.9%	Craig	71.8%	Jefferson	53.4%	Murray	55.6%	Rogers	59.4%
Atoka	44.4%	Creek	55.1%	Johnston	54.5%	Muskogee	71.6%	Seminole	67.6%
Beaver	40.8%	Custer	61.7%	Kay	55.2%	Noble	78.6%	Sequoyah	57.6%
Beckham	51.2%	Delaware	57.9%	Kingfisher	59.1%	Nowata	62.3%	Stephens	61.4%
Blaine	58.2%	Dewey	30.6%	Kiowa	64.0%	Okfuskee	56.4%	Texas	60.5%
Bryan	56.4%	Ellis	42.8%	Latimer	42.2%	Oklahoma	90.1%	Tillman	63.5%
Caddo	82.4%	Garfield	64.4%	LeFlore	49.7%	Okmulgee	52.7%	Tulsa	83.2%
Canadian	78.5%	Garvin	58.7%	Lincoln	51.8%	Osage	44.9%	Wagoner	61.1%
Carter	59.0%	Grady	50.1%	Logan	45.3%	Ottawa	51.6%	Washington	61.2%
Cherokee	71.7%	Grant	52.9%	Love	55.8%	Pawnee	62.6%	Washita	49.7%
Choctaw	45.6%	Greer	44.9%	Major	60.3%	Payne	63.7%	Woods	52.4%
Cimarron	43.6%	Harmon	62.0%	Marshall	59.6%	Pittsburg	58.0%	Woodward	47.2%
Cleveland	76.2%	Harper	54.1%	Mayes	58.0%	Pontotoc	66.8%		
Coal	50.6%	Haskell	51.8%	McClain	62.1%	Pottawatomie	66.2%		
Comanche	81.5%	Hughes	57.8%	McCurtain	47.1%	Pushmataha	43.8%		

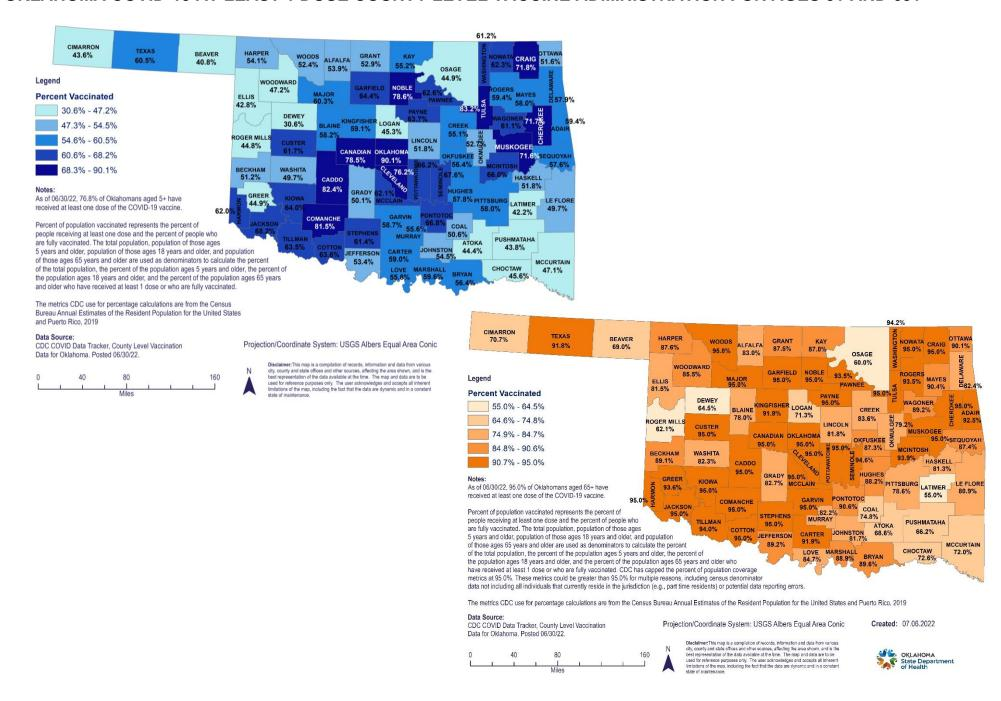
Source: CDC COVID Data Tracker – COVID-19 Vaccinations in the United States and COVID-19 Integrated County View. Posted: 6/30/2022. The CDC has moved to weekly vaccine administration update that is released on Thursdays.

STATE ADMINISTERED COVID- 19 VACCINATION DEMOGRAPHICS*

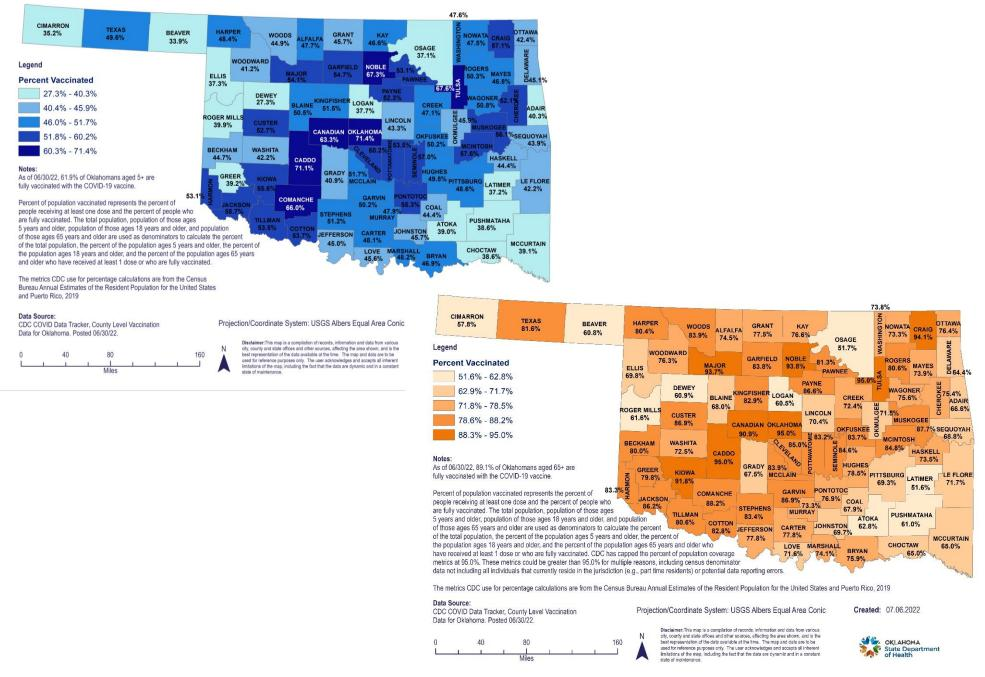
		Total Population ≥5 years of age	People who received at least 1 dose	People who are fully vaccinated
Oklahoma		3,727,267	2,241,184 (60.1%)	1,901,958 (51.0%)
Gender		, ,	, , ,	
	Male	1,841,326 (49.4%)	1,043,195 (56.7%)	877,547 (47.7%)
	Female	1,885,941 (50.6%)	1,194,920 (63.4%)	1,022,461 (54.2%)
	Unknown	.,,	3,055	1,941
Age group				
0 0 .	5-11	376,571 (10.1%)	65,400 (17.4%)	53,203 (14.1%)
	12-17	323,433 (8.7%)	135,378 (41.9%)	116,846 (36.1%)
	18-24	381,974 (10.2%)	196,969 (51.6%)	160,971 (42.1%)
	25-34	545,036 (14.6%)	290,460 (53.3%)	239,421 (43.9%)
	35-44	505,948 (13.6%)	312,586 (61.8%)	263,554 (52.1%)
	45-54	451,176 (12.1%)	306,257 (67.9%)	261,052 (57.9%)
	55-64	489,970 (13.1%)	369,114 (75.3%)	318,231 (64.9%)
	65-74	380,547 (10.2%)	331,278 (87.1%)	288,325 (75.8%)
	75-84	197,625 (5.3%)	170,474 (86.3%)	147,783 (74.8%)
	85+	74,987 (2.0%)	61,712 (82.3%)	52,523 (70.0%)
Race				
	White	2,889,695 (77.5%)	1,371,886 (47.5%)	1,237,857 (42.8%)
	Black	330,151 (8.9%)	129,098 (39.1%)	112,835 (34.2%)
	Asian/PI	107,435 (2.9%)	77,167 (71.8%)	67,285 (62.6%)
	American Indian	399,986 (10.7%)	143,978 (36.0%)	117,053 (29.3%)
	Other	-	99,795	80,745
	Unknown	<u>-</u>	419,246	286,174
Ethnicity				
	Hispanic or Latino	403,212 (10.8%)	213,525 (53.0%)	183,287 (45.5%)
	Not Hispanic or Latino	3,324,055 (89.2%)	1,408,824 (42.4%)	1,295,236 (39.0%)
	Unknown	-	618,821	423,426

Note: Fully vaccinated refers to individuals (ages 5 years+) completing series after receiving either Pfizer and/or Moderna COVID-19 vaccines (both doses) and/or receiving single shot of J&J/Janssen Vaccine. Data Source: 1. Vintage 2020 bridged-race postcensal population estimates files contain estimates of the resident population of the United States as of April 1, 2010 - July 1, 2020 (based on the 2010 census). Released by the National Center for Health Statistics (NCHS) 2. Vaccination Reporting Specification (CVRS) Dataset - Oklahoma State Immunization Information System (OSIIS); Data reflect information entered as of 11:59PM 7/5/2022. *Data does not include doses administered by federal entities in Oklahoma.

OKLAHOMA COVID-19 AT LEAST 1 DOSE COUNTY LEVEL VACCINE ADMINISTRATION FOR AGES 5+ AND 65+

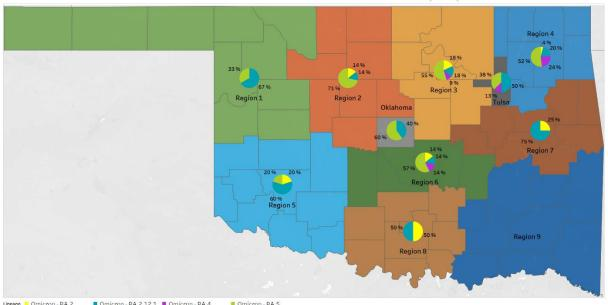


OKLAHOMA COVID-19 FULLY VACCINATED COUNTY LEVEL VACCINE ADMINISTRATION FOR AGES 5+ AND 65+



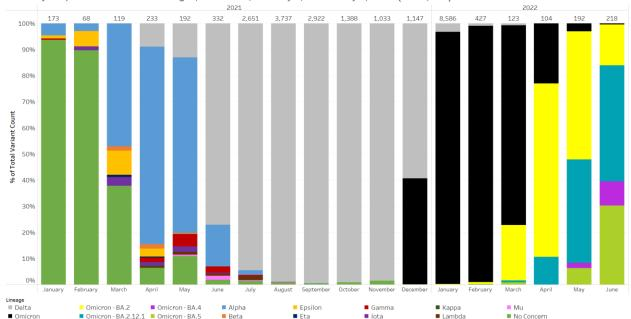
COVID-19 VARIANT STRAINS SEQUENCED*

Variant Proportions by Region, Dates of Specimen Collection: June 14, 2022 - June 23, 2022, (N=77):



*No results for sequenced specimens collected between 6/14 - 6/23 were available at the time of this report for Region 9.





Note: Data presented represent samples sequenced by the Oklahoma Public Health Lab (PHL) or other Reference Labs that reported the results to the OSDH. The PHL sequences all samples which are received and that meet necessary sample collection and specimen quality requirements. As additional samples are sequenced, these percentages may change.

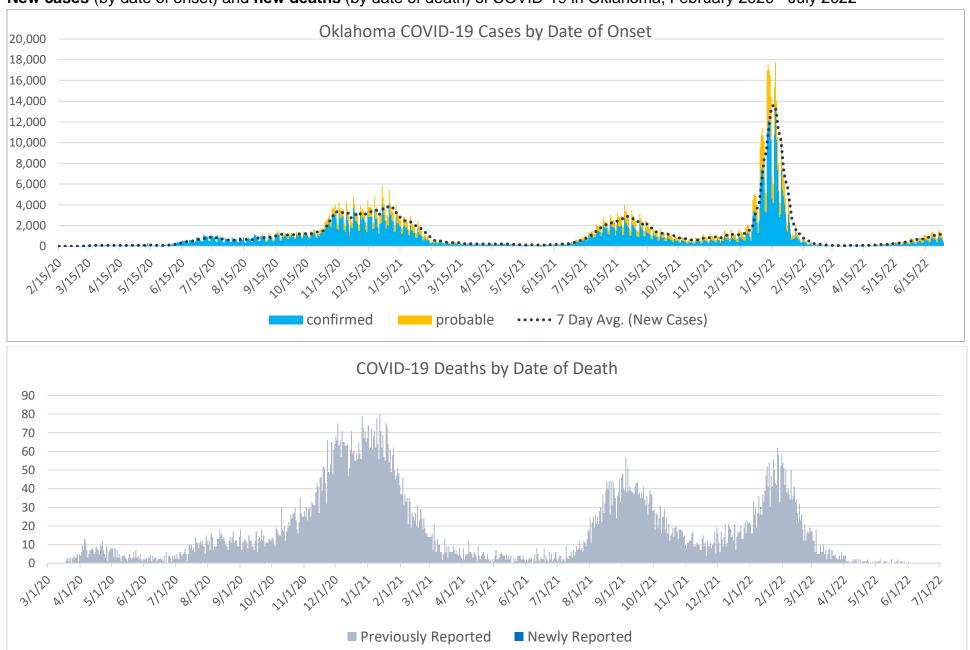
DISTRIBUTION OF RECENT COVID-19 HOSPITAL ADMISSIONS BY VACCINATION STATUS AND AGE GROUP AS OF JULY 5, 2022+

	Í	Hospital Admissions	Percentage within	Percentage of
Vaccination Status	Age Group	in the last 30 days***	Vaccination Status Category	Total Hospitalizations
Non-Vaccinated	Under 1- 4	6	3.9%	1.4%
	5-17	4	2.6%	0.9%
	18-35	9	5.8%	2.1%
	36-49	10	6.5%	2.3%
	50-64	38	24.7%	8.8%
	65+	81	52.6%	18.8%
	Unknown	6	3.9%	1.4%
	Total	154	100.0%	35.8%
Fully Vaccinated*	5-17	0	0.0%	0.0%
	18-35	6	2.7%	1.4%
	36-49	11	4.9%	2.6%
	50-64	46	20.4%	10.7%
	65+	162	72.0%	37.7%
	Unknown	0	0.0%	0.0%
	Total	225	100.0%	52.3%
Partially Vaccinated**	5-17	2	3.9%	0.5%
	18-35	3	5.9%	0.7%
	36-49	2	3.9%	0.5%
	50-64	10	19.6%	2.3%
	65+	34	66.7%	7.9%
	Unknown	0	0.0%	0.0%
	Total	51	100.0%	11.9%
Total Hospitalizations			430	

^{*}Data are preliminary and subject to change as more information is gathered, reviewed and quality assurance procedures are applied. The information presented in the table above (hospital admissions by vaccination status) will be limited to cases reported two (2) weeks prior allowing for additional review and quality assurance checks to be applied. *Fully Vaccinated Vaccine breakthrough cases are defined as an individual with a COVID-19 positive laboratory results (PCR/Antigen) and documentation of COVID-19 vaccination that meets the definition of fully vaccinated. (Individuals are considered fully vaccinated ≥2 weeks after receiving the last dose in the COVID-19 vaccine series.) **Partially Vaccinated Vaccine breakthrough cases is defined as an individual with a COVID-19 the first dose in a 2-dose COVID-19 vaccine series.) ***Numbers based on hospital admission date within the past 30 days as reported in the OSDH PHIDDO system.

CASES AND DEATHS

New cases (by date of onset) and new deaths (by date of death) of COVID-19 in Oklahoma, February 2020 - July 2022



Please note the different axes for new cases (top—from 0 to 20,000 for new cases) and new deaths (bottom—from 0 to 90 for new deaths).

DEMOGRAPHIC INFORMATION FOR 2022 CASES AS OF JULY 6, 2022

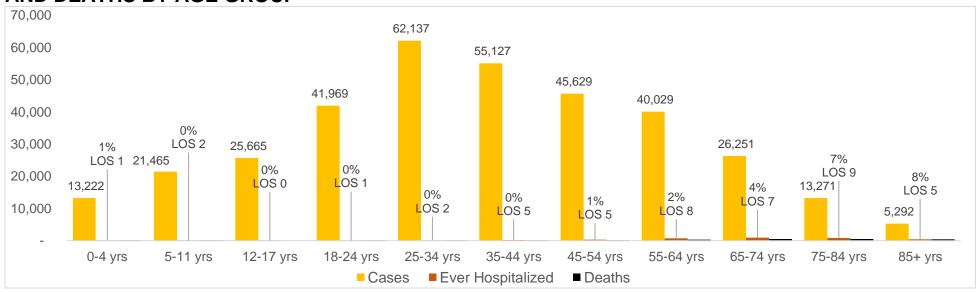
	Case count (aths nt (%)¹	2022 Incidence Rate ²	2022 Mortality Rate
Oklahama						
Oklahoma	350,1	5 1	1,3	910	8,796.0	48.0
Gender	454.000	(44.0)	4.004	(EE 7)	7 000 0	540
Male	154,206	(44.0)	1,064	(55.7)	7,823.0	54.0
Female	195,945	(56.0)	846	(44.3)	9,750.4	42.1
Unknown	0	(0.0)	0	(0.0)		
Age group						
Under 1- 4	13,222	(3.8)	2	(0.1)	5,215.4	8.0
5-11	21,465	(6.1)	1	(0.1)	5,700.1	0.3
12-17	25,665	(7.3)	0	(0.0)	7,935.2	0.0
18-24	41,969	(12.0)	4	(0.2)	10,987.4	1.0
25-34	62,137	(17.7)	13	(0.7)	11,400.5	2.4
35-44	55,127	(15.7)	45	(2.4)	10,895.8	8.9
45-54	45,629	(13.0)	113	(5.9)	10,113.3	25.0
55-64	40,029	(11.4)	293	(15.3)	8,169.7	59.8
65-74	26,251	(7.5)	491	(25.7)	6,898.2	129.0
75-84	13,271	(3.8)	551	(28.8)	6,715.2	278.8
85+	5,292	(1.5)	397	(20.8)	7,057.2	529.4
Unknown	94	(0.0)	0	(0.0)		
Race						
American Indian or Alaska Native	40,067	(11.4)	99	(5.2)	10,484.5	25.9
Asian or Pacific Islander	4,922	(1.4)	11	(0.6)	4,677.9	10.5
Black or African American	19,761	(5.6)	94	(4.9)	6,370.2	30.3
At Least 2 or More Races	1,091	(0.3)	1	(0.1)	423.8	0.4
White	165,198	(47.2)	1,126	(59.0)	5,646.3	38.5
Unknown/Other	119,112	(34.0)	579	(30.3)	,	
Ethnicity	•	. ,		. ,		
Hispanic or Latino	20,523	(5.9)	46	(2.4)	4,535.6	10.2
Not Hispanic or Latino	182,250	(52.0)	1,003	(52.5)	5,165.4	28.4
Unknown/Other	147,378	(42.1)	861	(45.1)	-,	

^{1.} Percentages may not add up to 100 due to rounding. 2. Rate per 100,000 population based on 2020 Census Population data.

NEW CASES FOR WEEK OF JUNE 26 – JULY 2, AND HOSPITALIZATIONS AND DEATHS OCCURRING IN THE PAST 90 DAYS

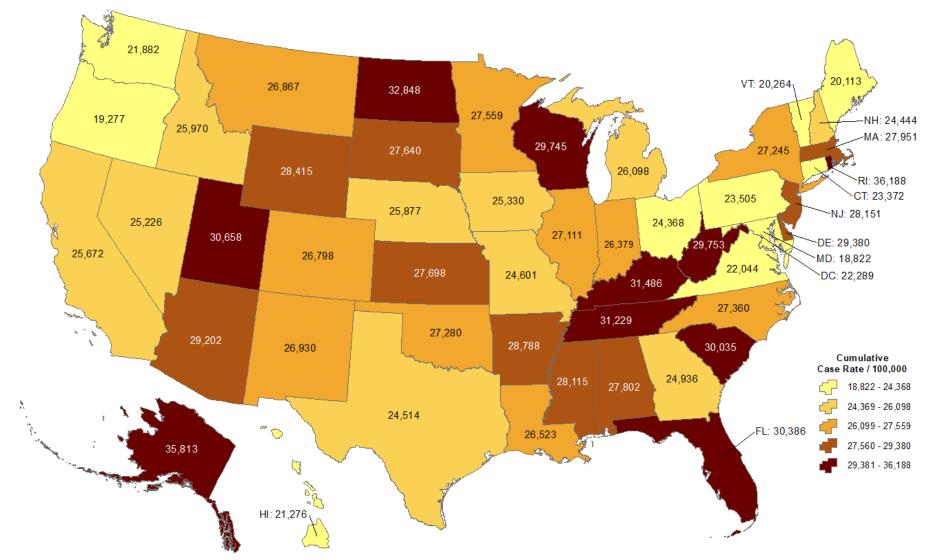
Age group	Percentage of Population Fully Vaccinated	New Cases (%)	Hospitalizations Admitted in the Past 90 Days (%)	Deaths Occurring in the Past 90 Days (%)
Under 1- 4	-	379 (5.0%)	21 (5.1%)	0 (0.0%)
5-11	14.1%	266 (3.5%)	2 (0.5%)	0 (0.0%)
12-17	36.1%	278 (3.7%)	4 (1.0%)	0 (0.0%)
18-24	42.1%	839 (11.1%)	7 (1.7%)	0 (0.0%)
25-34	43.9%	1,349 (17.8%)	14 (3.4%)	0 (0.0%)
35-44	52.1%	1,058 (14.0%)	21 (5.1%)	0 (0.0%)
45-54	57.9%	999 (13.2%)	32 (7.8%)	3 (6.8%)
55-64	64.9%	937 (12.4%)	58 (14.1%)	4 (9.1%)
65-74	75.8%	841 (11.1%)	86 (21.0%)	6 (13.6%)
75-84	74.8%	466 (6.2%)	106 (25.9%)	18 (40.9%)
85+	70.0%	158 (2.1%)	59 (14.4%)	13 (29.5%)
Unknown	-	0 (0.0%)	0 (0.0%)	0 (0.0%)

2022 CASES, PERCENT HOSPITALIZED, AVERAGE LENGTH OF STAY (FEB-APR 2022 CASES) AND DEATHS BY AGE GROUP



OKLAHOMA IN COMPARISON Cumulative incidence of reported COVID-19 cases

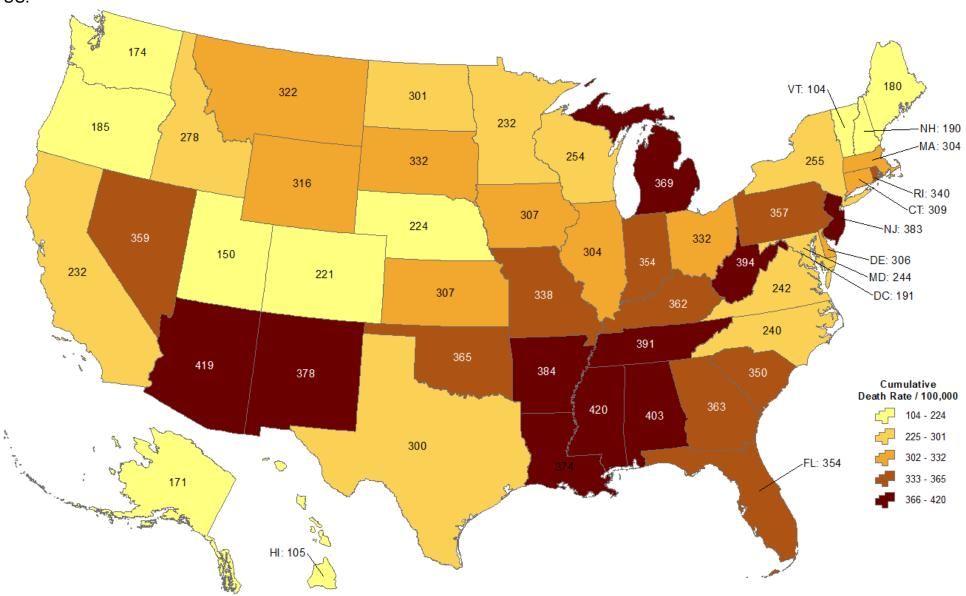
Oklahoma ranks 23 (out of all States and DC) in the cumulative incidence (per 100,000 persons) of reported COVID-19 cases in the US.



Data from CDC. Available at https://www.cdc.gov/covid-data-tracker/index.html Data as of July 5, 2022

Cumulative death rate of reported COVID-19 cases

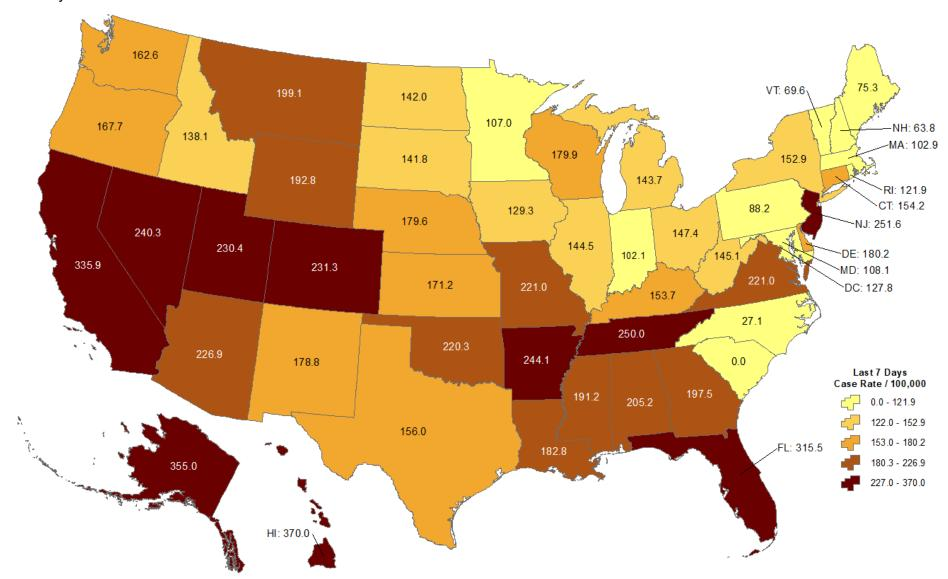
Oklahoma ranks 11 (out of all States and DC) in the cumulative death rate (per 100,000 persons) of reported COVID-19 cases in the US.



Data from CDC. Available at https://www.cdc.gov/covid-data-tracker/index.html Data as of July 5, 2022

Cumulative incidence of reported COVID-19 cases in last 7 days

Oklahoma ranks 14 (out of all States and DC) in the cumulative incidence (per 100,000 persons) of reported COVID-19 cases in the last 7 days.

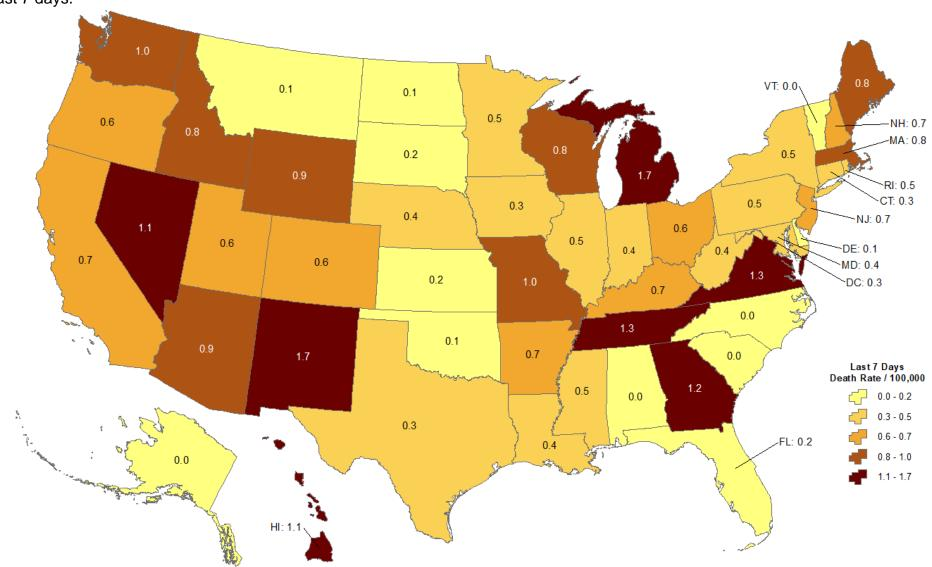


Data from CDC. Available at https://www.cdc.gov/covid-data-tracker/index.html Data as of July 5, 2022

NOTE: Totals per 100,000 people in the last 7 days are calculated as the 7-day moving average of new cases or deaths (July 5, 2022 + 6 preceding days divided by 7) per 100,000 people using the U.S. Census Bureau, 2019.

Cumulative death rate of reported COVID-19 cases in last 7 days

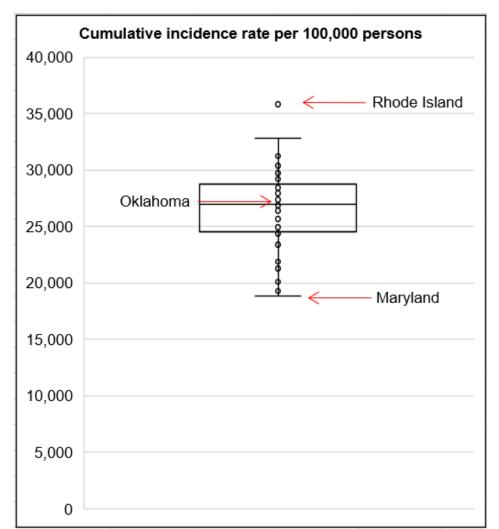
Oklahoma ranks 43 (out of all States and DC) in the cumulative death rate (per 100,000 persons) of reported COVID-19 cases in the last 7 days.

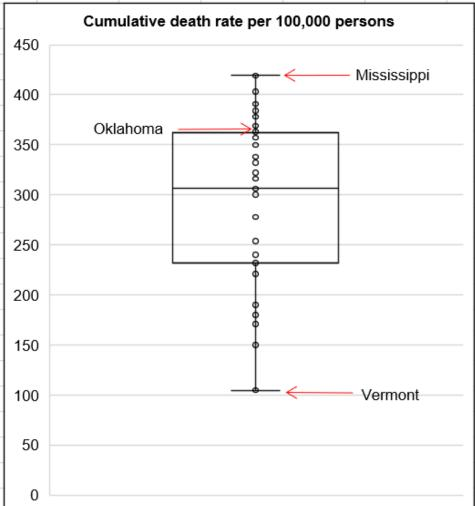


Data from CDC. Available at https://www.cdc.gov/covid-data-tracker/index.html: Data as of July 5, 2022

NOTE: Totals per 100,000 people in the last 7 days are calculated as the 7-day moving average of new cases or deaths (July 5, 2022 + 6 preceding days divided by 7) per 100,000 people using the U.S. Census Bureau, 2019.

Cumulative incidence and cumulative death rate of reported COVID-19 cases





Interpretation: Oklahoma has cumulative incidence rate that is **below the 75**th **percentile** of the US and cumulative death rate that is **above the 75**th **percentile** for the US.

Data from CDC. Available at https://www.cdc.gov/covid-data-tracker/index.html Data as of July 5, 2022

......

OKLAHOMA EXCESS DEATH ANALYSIS*

- + indicates observed count above threshold
- Predicted number of deaths from all causes
- average expected number of deaths
- upper bound threshold for excess deaths

Weekly number of deaths (from all causes)

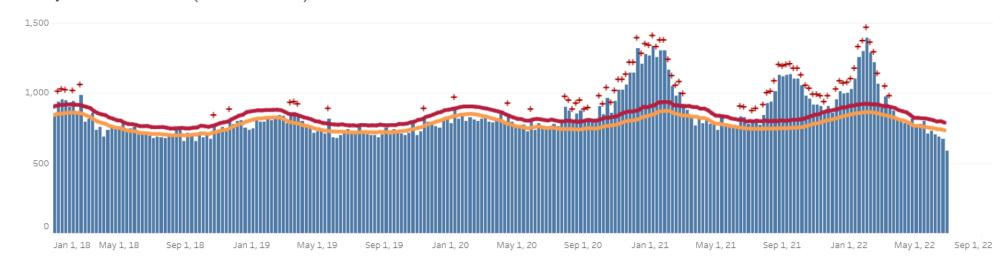


Figure notes: Contains data up to the week-ending date of June 25, 2022. Data in recent weeks are incomplete. Only 60% of the death records are submitted to NCHS within 10 days of the date of death, and completeness varies by jurisdiction.

Source: CDC, National Center for Health Statistics, https://www.cdc.gov/nchs/nvss/vsrr/covid19/excess_deaths.htm#dashboard, accessed July 6, 2022 4 PM

* On June 6, 2022, the National Vital Statistics System (NVSS) cause of death coding system began a system-wide upgrade, which required a temporary suspension of routine NVSS surveillance reporting. The upgrade required all 2022 death records to be reprocessed into the system. As routine NVSS surveillance reporting resumes, users may temporarily observe lower death counts for prior weeks in 2022 as the backlog is reprocessed and reloaded into the system.

COVID-19 LONG TERM CARE FACILITY CASES, Week Ending 6/19/22

Provider Name	County	Current Census	Resident Cases	Staff Cases
ACCEL AT CRYSTAL PARK	Oklahoma			
ADA CARE CENTER	Pontotoc	45	0	1
AMBASSADOR MANOR NURSING CENTER	Tulsa	110	0	0
ANADARKO NURSING & REHAB	Caddo	68	0	0
ANTLERS MANOR	Pushmataha	35	0	0
ARBOR VILLAGE	Creek	64	0	0
ARTESIAN HOME	Murray	37	0	0
ASCENSION LIVING VIA CHRISTI VILLAGE PONCA CITY	Kay	53	0	0
ASPEN HEALTH AND REHAB	Tulsa	87	0	0
ATOKA MANOR	Atoka	33	0	0
AYERS NURSING HOME	Kiowa	*	*	*
BALLARD NURSING CENTER	Pontotoc	45	0	1
BAPTIST VILLAGE OF HUGO	Choctaw	48	0	0
BAPTIST VILLAGE OF OKLAHOMA CITY	Oklahoma	79	0	2
BAPTIST VILLAGE OF OWASSO	Tulsa	60	0	0
BARNSDALL NURSING HOME	Osage	29	0	0
BARTLESVILLE HEALTH AND REHABILITATION COMMUNITY	Washington	67	0	0
BEACON RIDGE	Creek	53	0	3
BEADLES NURSING HOME	Woods	52	0	0
BEARE MANOR	Pittsburg	32	0	0
BEAVER COUNTY NURSING HOME	Beaver	42	0	0
BELL AVENUE NURSING CENTER	Beckham	45	0	1
BELLEVUE HEALTH & REHABILITATION CENTER	Oklahoma	131	0	0
BETTY ANN NURSING CENTER	Delaware	52	0	0
BINGER NURSING AND REHABILITATION	Caddo	38	0	0
BLUE RIVER HEALTHCARE, INC	Johnston	45	0	0
BOYCE MANOR NURSING HOME	Hughes	44	0	0
BRADFORD VILLAGE HEALTHCARE CENTER	Oklahoma	87	0	0
BRENTWOOD EXTENDED CARE & REHAB	Muskogee	*	0*	0*
BROADWAY LIVING CENTER	Cleveland	84	0	0
BROADWAY MANOR NURSING HOME	Muskogee	60	0	0
BROKEN ARROW NURSING HOME, INC	Tulsa	62	0	0
BROKEN BOW NURSING HOME	McCurtain	*	0*	0*
BROOKSIDE NURSING CENTER	Marshall	53	0	0
BROOKWOOD SKILLED NURSING AND THERAPY	Oklahoma	113	0	0
BURFORD MANOR	Murray	50	0	0

Provider Name	County	Current Census	Resident Cases	Staff Cases
CALERA MANOR	Bryan	72	0	0
CALLAWAY NURSING HOME	Murray	42	0	0
CAPITOL HILL SKILLED NURSING AND THERAPY	Oklahoma	42	0	0
CARNEGIE NURSING HOME, INC.	Caddo	29	0	0
CEARU MEDICAL RESORT	Tulsa	50	0	1
CEDAR CREST MANOR	Comanche	66	0	0
CEDARCREST CARE CENTER	Tulsa	58	0	0
CHANDLER THERAPY & LIVING CENTER LLC	Lincoln	34	0	0
CHECOTAH NURSING CENTER	McIntosh	34	0	0
CHEROKEE COUNTY NURSING CENTER	Cherokee	96	0	0
CHICKASHA NURSING CENTER, INC	Grady	32	0	0
CHOCTAW NATION NURSING HOME	Pushmataha	26	0	0
CIMARRON NURSING CENTER	Kingfisher	61	0	0
CIMARRON POINTE CARE CENTER	Creek	35	0	0
CLAREMORE SKILLED NURSING AND THERAPY	Rogers	68	0	1
CLEVELAND MANOR NURSING HOME	Pawnee	44	0	0
CLINTON THERAPY & LIVING CENTER	Custer	36	0	1
COLONIAL MANOR II	Harmon	38	0	2
COLONIAL MANOR NURSING HOME, INC	Tulsa	49	0	0
COLONIAL PARK MANOR	Okfuskee	69	0	0
COLONIAL TERRACE CARE CENTER	Mayes	50	0	0
COMMUNITY HEALTH CARE OF GORE	Sequoyah	44	0	0
COMMUNITY HEALTH CENTER	Grant	36	0	0
CORDELL CHRISTIAN HOME	Washita	42	0	0
CORN HERITAGE VILLAGE AND REHAB	Washita	72	0	0
CORN HERITAGE VILLAGE AND REHAB OF WEATHERFORD	Custer	64	0	1
COTTONWOOD CREEK SKILLED NURSING & THERAPY	Grady	66	0	0
COUNTRY CLUB CARE NURSING AND REHABILITATION	Stephens	60	1	2
COUNTRYSIDE ESTATES	Muskogee	71	0	0
COVENANT LIVING AT INVERNESS	Creek	23	0	0
COWETA MANOR NURSING HOME	Wagoner	63	0	0
CROSS TIMBERS NURSING AND REHABILITATION	Oklahoma	80	0	0
DR W F & MADA DUNAWAY MANOR	Texas	38	0	0
DRUMRIGHT NURSING HOME	Creek	41	0	2
EASTGATE VILLAGE RETIREMENT CENTER	Muskogee	67	0	0
EASTWOOD MANOR	Ottawa	43	0	0
EDMOND HEALTH CARE CENTER	Oklahoma	79	0	1
EL RENO POST-ACUTE REHABILITATION CENTER	Canadian	35	0	0

Provider Name	County	Current Census	Resident Cases	Staff Cases
ELK CITY NURSING AND REHABILITATION CENTER	Beckham	55	0	0
ELK CROSSING	Stephens	71	0	0
ELMBROOK HOME	Carter	65	0	0
ELMWOOD MANOR NURSING HOME	Seminole	36	0	1
EMERALD CARE CENTER CLAREMORE	Rogers	101*	0*	0*
EMERALD CARE CENTER MIDWEST	Oklahoma			
EMERALD CARE CENTER SOUTHWEST LLC	Oklahoma	56*	0*	0*
EMERALD CARE CENTER TULSA	Tulsa	64	0	0
ENGLISH VILLAGE SKILLED NURSING AND THERAPY	Jackson	61	0	0
ENID SENIOR CARE	Garfield	59	0	0
EPWORTH VILLA HEALTH SERVICES	Oklahoma	67	0	0
EUFAULA MANOR NURSING AND REHABILITATION CENTER	McIntosh	51	0	0
FAIRFAX MANOR	Osage	22	0	0
FAIRMONT SKILLED NURSING AND THERAPY	Oklahoma	94	0	0
FAIRVIEW FELLOWSHIP HOME FOR SENIOR CITIZENS, INC	Major	59	0	0
FAMILY CARE CENTER OF KINGSTON	Marshall			
FIRST SHAMROCK CARE CENTER	Kingfisher	38	0	0
FOREST HILLS CARE AND REHABILITATION CENTER	Tulsa	94	0	1
FORREST MANOR NURSING CENTER	Washington	63*	0*	0*
FORT GIBSON NURSING HOME	Muskogee	42	1	2
FOUNTAIN VIEW MANOR, INC	Okmulgee	74	0	0
FOUR SEASONS REHABILITATION & CARE	Bryan	51	0	0
FRANCISCAN VILLA	Tulsa	88	0	0
GARLAND ROAD NURSING & REHAB CENTER	Garfield	103	0	0
GLENHAVEN RETIREMENT VILLAGE	Grady	49	0	0
GLENWOOD SKILLED NURSING AND THERAPY	Tulsa	74	0	0
GOLDEN AGE NURSING HOME OF GUTHRIE, LLC	Logan	102	0	0
GOLDEN OAKS VILLAGE	Garfield	70	0	0
GRACE SKILLED AND NURSING THERAPY NORMAN	Cleveland	108	0	0
GRACE SKILLED NURSING AND THERAPY JENKS	Tulsa	113	0	0
GRACEWOOD HEALTH & REHAB	Tulsa	54	0	0
GRAN GRANS PLACE	Canadian	31	0	0
GRAND LAKE VILLA	Delaware	58*	0*	0*
GREEN COUNTRY CARE CENTER	Tulsa	79	0	0
GREENBRIER NURSING HOME	Garfield	98	0	0
GREGSTON NURSING HOME, INC.	Stephens	58	0	0
GROVE NURSING CENTER	Delaware	53	2	1
HARRAH NURSING CENTER	Oklahoma	63	0	0

Provider Name	County	Current Census	Resident Cases	Staff Cases
HASKELL CARE CENTER	Muskogee	38	0	1
HASKELL COUNTY NURSING CENTER, INC	Haskell	52	0	0
HEARTSWORTH CENTER FOR NURSING & REHABILITATION	Craig	64	0	0
HEAVENER NURSING & REHAB	Le Flore	64	0	1
HENNESSEY NURSING & REHAB	Kingfisher	33	0	0
HENRYETTA COMMUNITY SKILLED HEALTHCARE & REHAB	Okmulgee	25	0	0
HENSLEY NURSING & REHAB	Beckham	34	0	0
HERITAGE AT BRANDON PLACE HEALTH & REHABILITATION	Oklahoma	78	0	1
HERITAGE HILLS LIVING & REHABILITATION CENTER	Pittsburg	59	0	0
HERITAGE MANOR	Oklahoma	52	0	0
HERITAGE PARK	Oklahoma	50	0	0
HERITAGE SKILLED NURSING AND THERAPY	Pottawatomie	70	0	0
HERITAGE VILLA NURSING CENTER	Washington	62	0	0
HERITAGE VILLAGE NURSING HOME	Hughes	57	0	0
HIGHER CALL NURSING CENTER	Ottawa	*	*	*
HIGHLAND PARK HEALTH CARE	Okmulgee	59	0	1
HILL NURSING HOME, INC.	McCurtain	35	0	0
HILLCREST MANOR NURSING CENTER	Kay	45	0	0
HOBART NURSING & REHAB	Kiowa	30	0	0
HOLIDAY HEIGHTS HEALTHCARE	Cleveland	41	0	0
HOMESTEAD OF HUGO	Choctaw	45	0	0
IGNITE MEDICAL RESORT ADAMS PARC	Washington	43	0	0
IGNITE MEDICAL RESORT NORMAN, LLC	Cleveland	38	0	0
IGNITE MEDICAL RESORT OKC, LLC	Oklahoma	71	0	0
JAN FRANCES CARE CENTER	Pontotoc	48	0	0
KINGWOOD SKILLED NURSING AND THERAPY	Oklahoma	55	0	1
LAKE COUNTRY NURSING CENTER	Love	50	0	0
LAKELAND MANOR, INC	Carter	39	0	0
LAKEVIEW NURSING & REHAB	McIntosh	52	0	0
LANDMARK OF MIDWEST CITY REHABILITATION AND NURSIN	Oklahoma	66	0	1
LANE NURSING & VENTILATOR CARE	Rogers	40	0	0
LATIMER NURSING HOME	Latimer	27	0	0
LEISURE VILLAGE HEALTH CARE CENTER	Tulsa	84	0	0
LEXINGTON NURSING HOME, INC.	Cleveland	46	0	0
LINDSAY NURSING & REHAB	Garvin	38	0	0
LINWOOD VILLAGE NURSING & RETIREMENT APTS	Payne	38	0	0
MAGNOLIA CREEK SKILLED NURSING AND THERAPY	Jackson	79	0	0
MANGUM SKILLED NURSING AND THERAPY	Greer	43	0	0

Provider Name	County	Current Census	Resident Cases	Staff Cases
MAPLE HEALTHCARE AND REHAB	Ottawa	0	0	0
MAPLE LAWN NURSING AND REHABILITATION	Blaine	40	0	0
MAPLEWOOD CARE CENTER	Tulsa	100	0	0
MARLOW NURSING & REHAB	Stephens	26	0	0
MCALESTER NURSING & REHAB	Pittsburg	42	0	0
MCLOUD NURSING CENTER	Pottawatomie	44	0	0
MCMAHON-TOMLINSON NURSING CENTER	Comanche	76	0	0
MEADOWBROOK NURSING CENTER	Mayes	28	0	0
MEADOWLAKE ESTATES	Cleveland	101	0	0
MEDICAL PARK WEST REHABILITATION & SKILLED CARE	Cleveland	75	0	1
MEDICALODGES DEWEY	Washington	37	1	1
MEEKER NURSING CENTER	Lincoln	42*	0*	0*
MEMORIAL HEIGHTS NURSING CENTER	McCurtain	52	0	0
MEMORIAL NURSING CENTER	Tillman	20	0	0
MEMORY CARE CENTER AT EMERALD	Rogers	58	0	0
MERIDIAN NURSING HOME	Stephens	34	0	0
MIAMI NURSING CENTER, LLC	Ottawa	62*	0*	0*
MID-DEL SKILLED NURSING AND THERAPY	Oklahoma	40	0	0
MITCHELL MANOR	Pittsburg	67	0	1
MONROE MANOR	Delaware	38	0	0
MONTEREAU, INC	Tulsa	72	0	0
MONTEVISTA REHABILITATION AND SKILLED CARE	Comanche	98	0	0
MOORELAND HERITAGE MANOR	Woodward	27	0	0
MUSCOGEE (CREEK) NATION SKILLED NURSING FACILITY	Okmulgee	*	0*	0*
MUSKOGEE NURSING CENTER	Muskogee	31	0	0
NEW HOPE RETIREMENT & CARE CENTER	Pittsburg	47	0	0
NOBLE HEALTH CARE CENTER	Cleveland	81	0	0
NORTH COUNTY CENTER FOR NURSING AND REHABILITATION	Tulsa	33	0	0
NORTH WINDS LIVING CENTER	Oklahoma	27	0	0
NORTHWEST NURSING CENTER	Oklahoma	58	0	0
NOWATA NURSING CENTER	Nowata	32	0	0
OAK HILLS LIVING CENTER	Oklahoma	97	0	0
OAKRIDGE NURSING CENTER	Bryan	54	0	0
OK VETERANS CENTER, TALIHINA	Latimer	*	*	*
OKEMAH CARE CENTER	Okfuskee	41	0	5
OKLAHOMA MEMORY CARE INSTITUTE	Tulsa	19	0	0
OSAGE NURSING HOME, LLC	Nowata	27	0	0
PARC PLACE MEDICAL RESORT	Oklahoma	13	0	0

Provider Name	County	Current Census	Resident Cases	Staff Cases
PARK PLACE HEALTHCARE AND REHAB	Oklahoma	0	0	0
PARKHILL NORTH NURSING HOME	Mayes	41	0	1
PARKLAND MANOR LIVING CENTER	Lincoln	22	0	0
PAULS VALLEY CARE CENTER	Garvin	52	0	0
PERRY GREEN VALLEY NURSING CENTER, LLC	Noble	44	0	0
PLEASANT VALLEY HEALTH CARE CENTER	Muskogee	74	0	0
POCOLA HEALTH AND REHAB	Le Flore	45	0	0
PONCA CITY NURSING & REHABILITATION CENTER	Kay	65	0	0
PURCELL CARE CENTER	McClain	30	1	0
QUAIL RIDGE LIVING CENTER, INC	Delaware	78	0	4
RAINBOW HEALTH CARE COMMUNITY AND RAINBOW ASSISTED	Creek	74	0	0
RAINBOW TERRACE CARE CENTER	Okfuskee	32	0	0
RANCH TERRACE NURSING HOME	Creek	*	0*	0*
RANCHWOOD NURSING CENTER	Canadian	119	0	0
RIVER OAKS SKILLED NURSING AND THERAPY	Canadian	67	0	0
RIVER VALLEY SKILLED NURSING AND THERAPY	Custer	60	0	0
RIVERSIDE HEALTH SERVICES	Le Flore	33	0	0
ROLLING HILLS CARE CENTER	Rogers	45	0	1
RUTH WILSON HURLEY MANOR	Coal	41	0	0
SAINT SIMEONS EPISCOPAL HOME	Tulsa		0	0
SAND SPRINGS NURSING AND REHABILITATION	Tulsa	49	0	0
SEILING NURSING CENTER	Dewey	20	0	2
SEMINOLE CARE AND REHABILITATION CENTER	Seminole	89	0	0
SEMINOLE PIONEER NURSING HOME	Seminole	36*	0*	0*
SENIOR SUITES HEALTHCARE	Tulsa	80*	0*	0*
SENIOR VILLAGE HEALTHCARE	McClain	37	0	0
SEQUOYAH EAST NURSING CENTER, LLC	Sequoyah	49	15	2
SEQUOYAH MANOR, LLC	Sequoyah	63	0	0
SEQUOYAH POINTE LIVING CENTER	Tulsa	58	3	2
SEQUOYAH POINTE SKILLED NURSING AND THERAPY	Cherokee	58	0	0
SHADY REST CARE CENTER	Mayes	34	0	0
SHANOAN SPRINGS NURSING AND REHABILITATION	Grady	53	0	0
SHARE MEDICAL CENTER	Woods	34	0	1
SHATTUCK NURSING CENTER	Ellis	37	0	0
SHAWN MANOR NURSING HOME	Kay	31	0	0
SHAWNEE CARE CENTER	Pottawatomie	56	0	0
SHAWNEE COLONIAL ESTATES NURSING HOME	Pottawatomie	37	0	0
SHERWOOD MANOR NURSING HOME	Tulsa	64	0	0

Provider Name	County	Current Census	Resident Cases	Staff Cases
SIENNA EXTENDED CARE & REHAB	Oklahoma	72	0	0
SKIATOOK NURSING HOME,LLC	Osage	35	0	1
SOUTH PARK EAST	Oklahoma	28	0	1
SOUTH POINTE REHABILITATION AND CARE CENTER	Oklahoma	159	2	0
SOUTHBROOK HEALTHCARE, INC	Carter	45	0	0
SOUTHERN HILLS REHABILITATION CENTER	Tulsa	*	0*	0*
SOUTHERN OAKS CARE CENTER	Pawnee	34	0	0
SOUTHERN POINTE LIVING CENTER	Bryan	41	0	0
SPANISH COVE HOUSING AUTHORITY	Canadian	41	0	0
SPIRO NURSING HOME, INC.	Le Flore	58	0	2
ST. ANN'S SKILLED NURSING AND THERAPY	Oklahoma	95	0	1
STILLWATER CREEK SKILLED NURSING AND THERAPY	Payne	69	1	2
STILWELL NURSING AND REHAB	Adair	55*	0*	0*
STROUD HEALTH CARE CENTER SOUTH	Lincoln	46	0	0
SUMMERS HEALTHCARE, LLC	Blaine	23	0	0
SUNSET ESTATES OF PURCELL	McClain	43	0	0
TALIHINA MANOR	Le Flore	26	0	0
TEMPLE MANOR NURSING HOME	Cotton	41	0	0
THE COMMONS	Garfield	77	0	0
THE COTTAGE EXTENDED CARE	Tulsa	73	0	0
THE FOUNTAINS AT CANTERBURY	Oklahoma	*	0*	0*
THE GARDENS	Creek	48	0	0
THE GOLDEN RULE HOME	Pottawatomie	48	0	0
THE GRAND AT BETHANY SKILLED NURSING AND THERAPY	Oklahoma	98	0	0
THE HEALTH CENTER AT CONCORDIA	Oklahoma	26	0	1
THE HIGHLANDS AT OWASSO	Tulsa	88	2	0
THE KING'S DAUGHTERS & SONS NURSING HOME	Bryan	37	0	0
THE LAKES	Oklahoma	59	0	0
THE LIVING CENTER	Garfield	20*	0*	0*
THE LODGE AT BROOKLINE	Oklahoma	30	0	1
THE OAKS HEALTHCARE CENTER	Le Flore	92	0	0
THE REGENCY SKILLED NURSING AND THERAPY	Pottawatomie	95	0	0
THE SPRINGS SKILLED NURSING AND THERAPY	Muskogee	89	0	0
THE TIMBERS SKILLED NURSING AND THERAPY	Oklahoma	94	0	0
THE VILLAGES AT SOUTHERN HILLS	Tulsa			
THE WILSHIRE SKILLED NURSING AND THERAPY	Oklahoma	26	0	2
THE WOLFE LIVING CENTER AT SUMMIT RIDGE	Oklahoma	38	0	0
THUNDER CARE AND REHABILITATION	Cleveland	80	0	0

Provider Name	County	Current Census	Resident Cases	Staff Cases
TIDWELL LIVING CENTER	Latimer	33	0	0
TOWN OF VICI NURSING HOME	Dewey	39	0	0
TRINITY WOODS, INC.	Tulsa	58	0	1
TULSA NURSING CENTER	Tulsa	87	0	0
TUSCANY VILLAGE NURSING CENTER	Oklahoma	108	1	1
TUTTLE CARE CENTER	Grady	40	0	0
24TH PLACE	Cleveland	57	0	0
UNIVERSITY PARK SKILLED NURSING AND THERAPY MEMORY	Cherokee	66	0	0
UNIVERSITY VILLAGE RETIREMENT COMMUNITY	Tulsa	72	0	0
VIAN NURSING & REHAB, LLC	Sequoyah	48	0	1
VILLAGE HEALTH CARE CENTER	Tulsa	51	0	0
WAGONER HEALTH & REHAB	Wagoner	52	0	0
WALNUT GROVE LIVING CENTER	Pittsburg	60	0	0
WARR ACRES NURSING CENTER	Oklahoma	41	0	0
WASHITA VALLEY LIVING CENTER	Garvin	42	0	0
WESTBROOK HEALTHCARE, INC	Jefferson	32	0	0
WESTERN SKILLED NURSING AND THERAPY	Harper	27	0	0
WESTHAVEN NURSING HOME	Payne	67	13	5
WEWOKA HEALTHCARE CENTER	Seminole	43	0	0
WHISPERING OAKS	Carter	0	0	0
WILDEWOOD SKILLED NURSING AND THERAPY	Oklahoma	61	0	0
WILKINS HEALTH & REHABILITATION COMMUNITY	Stephens	103	0	0
WILLOW CREEK HEALTH CARE	Logan	52	0	0
WILLOW HAVEN NURSING HOME	Kay	28	1	0
WILLOW PARK HEALTH CARE CENTER	Comanche	72	0	0
WILSON NURSING CENTER	Carter	26	0	0
WINDRIDGE NURSING AND REHABILITATION CENTER	Ottawa	32	0	0
WINDSOR HILLS NURSING CENTER	Oklahoma	62	0	0
WOODLANDS SKILLED NURSING AND THERAPY	Okmulgee	51	0	0
WOODVIEW HOME, INC.	Carter	36	2	4
WOODWARD SKILLED NURSING AND THERAPY	Woodward	50	0	0
YORK MANOR NURSING HOME	Muskogee	43	0	0
ZARROW POINTE	Tulsa	58	0	0

Source: Data from COVID-19 Nursing Home Data Week ending 6/19/2022

Notes: *Facility did not report data/had missing data for 1 or more weeks.

Additional data can be found at https://data.cms.gov/covid-19/covid-19-nursing-home-data

ACKNOWLEDGEMENT

The weekly report is made by possible through the efforts of county and city public health and healthcare professionals.

NOTES

Every effort is made to ensure accuracy and the data is up-to-date for the time period reported.

DISCLAIMER

The purpose of publishing aggregated statistical COVID-19 data through the OSDH Dashboard, the Executive Order Report, and the Weekly Epidemiology and Surveillance Report is to support the needs of the general public in receiving important and necessary information regarding the state of the health and safety of the citizens of Oklahoma. These resources may be used only for statistical purposes and may not be used in any way that would determine the identity of any reported cases.