### OKLAHOMA COVID-19 WEEKLY REPORT

Weekly Epidemiology and Surveillance Report August 7 - 13, 2022



**PURPOSE** To provide up-to-date weekly epidemiological data on COVID-19 in Oklahoma.

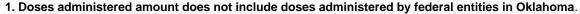
## WEEKLY SUMMARY FOR AUGUST 7 - 13, 2022

Cases <sup>1</sup>	
Previously Reported Cases	1,140,485
New Cases week of August 7 - 13, 2022	8,140
Total Cumulative Cases	1,150,203
Deaths	
Previously Reported Deaths	14,623
Newly Reported Deaths <sup>2</sup>	20
Total Deaths	14,643

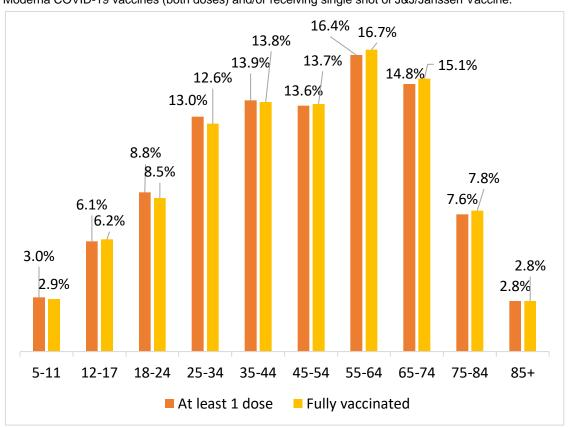
<sup>1.</sup> Weekly case total is based on the number of cases with a symptom onset/specimen collection date in the given time frame. The cumulative total includes new cases as well as older cases identified as a result of delayed reported.

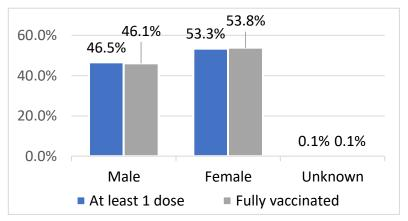
### COVID- 19 VACCINE DATA BY TOTAL AND KEY METRICS<sup>1</sup>

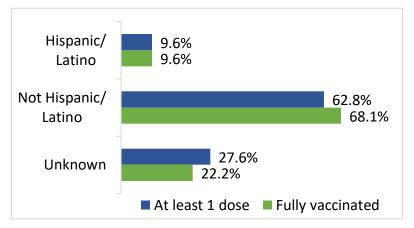
	Aug 10 – Aug 16	Total Number
Doses Administered	10,694	5,034,578
At least 1 dose <sup>2</sup>	2,371	2,258,593
Fully vaccinated <sup>3</sup>	2,145	1,915,994

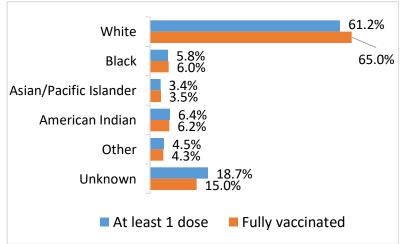


- 2. At least one does refers to individuals (ages 5 years+) receiving Pfizer and Moderna COVID-19 vaccines and/or receiving single shot of J&J/Janssen Vaccine.
- 3. Fully vaccinated refers to individuals (ages 5 years+) fully vaccinated after receiving either Pfizer and/or Moderna COVID-19 vaccines (both doses) and/or receiving single shot of J&J/Janssen Vaccine.





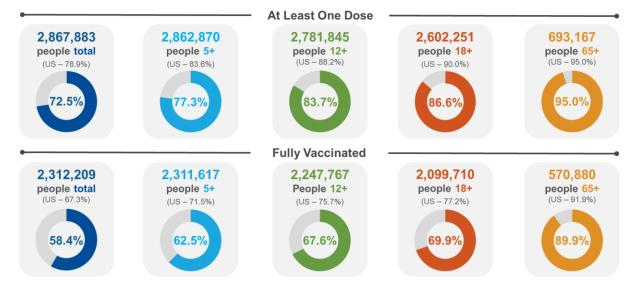




## COVID-19 VACCINATIONS IN OKLAHOMA - FEDERAL AND STATE, AS OF AUGUST 11, 2022

	Count*	Adult Rate per 100K
Total Doses Administered	6,165,367	188,183
Additional doses (booster/3rd) Administered	908,154	N/A

<sup>\*</sup>Includes state and federal administered doses.



Percent of 5+ Population with At Least 1 Dose-Oklahoma Counties

County	At Least 1 Dose (%)	County	At Least 1 Dose (%)	County	At Least 1 Dose (%)	County	At Least 1 Dose (%)	County	At Least 1 Dose (%)
Adair	59.8%	Cotton	63.3%	Jackson	68.7%	McIntosh	66.3%	Roger Mills	44.9%
Alfalfa	54.3%	Craig	72.1%	Jefferson	53.1%	Murray	56.0%	Rogers	59.7%
Atoka	44.7%	Creek	55.4%	Johnston	54.8%	Muskogee	72.0%	Seminole	68.1%
Beaver	41.3%	Custer	62.0%	Kay	55.5%	Noble	79.0%	Sequoyah	57.9%
Beckham	51.5%	Delaware	58.2%	Kingfisher	59.5%	Nowata	62.5%	Stephens	61.8%
Blaine	58.5%	Dewey	30.9%	Kiowa	64.3%	Okfuskee	56.8%	Texas	61.1%
Bryan	56.7%	Ellis	42.9%	Latimer	42.5%	Oklahoma	90.7%	Tillman	63.4%
Caddo	82.9%	Garfield	64.9%	LeFlore	50.1%	Okmulgee	53.1%	Tulsa	83.8%
Canadian	79.0%	Garvin	59.1%	Lincoln	52.1%	Osage	45.2%	Wagoner	61.4%
Carter	59.3%	Grady	50.3%	Logan	45.7%	Ottawa	52.0%	Washington	61.7%
Cherokee	72.1%	Grant	53.1%	Love	56.2%	Pawnee	63.0%	Washita	50.0%
Choctaw	45.7%	Greer	45.1%	Major	60.6%	Payne	64.0%	Woods	52.6%
Cimarron	43.7%	Harmon	62.6%	Marshall	60.0%	Pittsburg	58.4%	Woodward	47.4%
Cleveland	76.8%	Harper	54.3%	Mayes	58.3%	Pontotoc	67.4%		
Coal	51.0%	Haskell	52.0%	McClain	62.6%	Pottawatomie	66.7%		
Comanche	82.4%	Hughes	58.2%	McCurtain	47.5%	Pushmataha	44.1%		

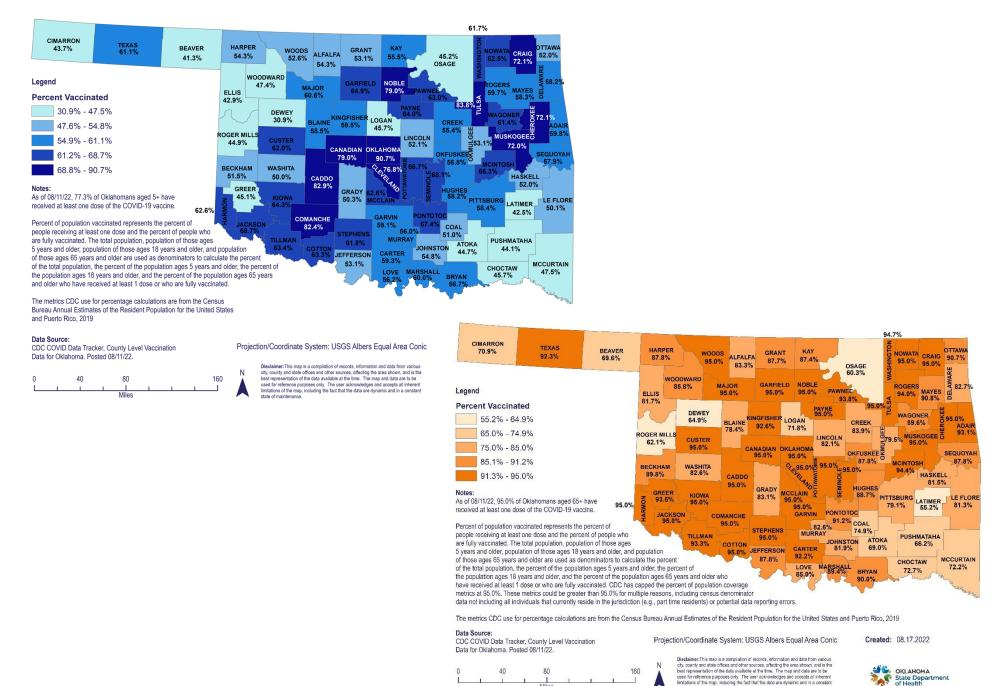
Source: CDC COVID Data Tracker – COVID-19 Vaccinations in the United States and COVID-19 Integrated County View. Posted: 8/11/2022. The CDC has moved to weekly vaccine administration update that is released on Thursdays.

### STATE ADMINISTERED COVID- 19 VACCINATION DEMOGRAPHICS\*

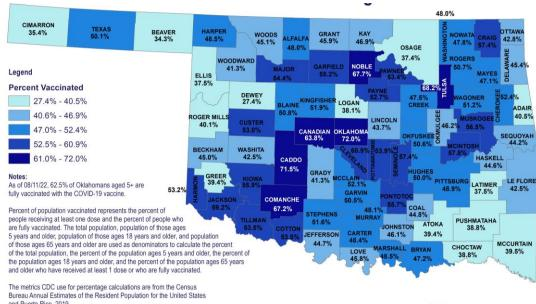
		Total Population ≥5 years of age	People who received at least 1 dose	People who are fully vaccinated
Oklahoma		3,727,267	2,258,593 (60.6%)	1,915,994 (51.4%)
Gender				
	Male	1,841,326 (49.4%)	1,051,084 (57.1%)	883,923 (48.0%)
	Female	1,885,941 (50.6%)	1,204,432 (63.9%)	1,030,116 (54.6%)
	Unknown	, ,	3,063	1,946
Age group				
	5-11	376,571 (10.1%)	68,095 (18.1%)	55,005 (14.6%)
	12-17	323,433 (8.7%)	136,907 (42.3%)	117,990 (36.5%)
	18-24	381,974 (10.2%)	198,807 (52.0%)	162,398 (42.5%)
	25-34	545,036 (14.6%)	292,125 (53.6%)	240,712 (44.2%)
	35-44	505,948 (13.6%)	313,834 (62.0%)	264,528 (52.3%)
	45-54	451,176 (12.1%)	307,460 (68.1%)	262,095 (58.1%)
	55-64	489,970 (13.1%)	370,502 (75.6%)	319,848 (65.3%)
	65-74	380,547 (10.2%)	332,408 (87.4%)	289,746 (76.1%)
	75-84	197,625 (5.3%)	171,132 (86.6%)	148,548 (75.2%)
	85+	74,987 (2.0%)	62,035 (82.7%)	52,851 (70.5%)
Race				
	White	2,889,695 (77.5%)	1,381,276 (47.8%)	1,246,322 (43.1%)
	Black	330,151 (8.9%)	130,684 (39.6%)	114,024 (34.5%)
	Asian/PI	107,435 (2.9%)	77,842 (72.5%)	67,840 (63.1%)
	American Indian	399,986 (10.7%)	145,227 (36.3%)	118,151 (29.5%)
	Other	-	100,920	81,590
	Unknown	-	422,630	288,058
Ethnicity				
	Hispanic or Latino	403,212 (10.8%)	215,817 (53.5%)	184,873 (45.9%)
	Not Hispanic or Latino	3,324,055 (89.2%)	1,419,149 (42.7%)	1,304,823 (39.3%)
	Unknown	-	623,613	426,289

Note: Fully vaccinated refers to individuals (ages 5 years+) completing series after receiving either Pfizer and/or Moderna COVID-19 vaccines (both doses) and/or receiving single shot of J&J/Janssen Vaccine. Data Source: 1. Vintage 2020 bridged-race postcensal population estimates files contain estimates of the resident population of the United States as of April 1, 2010 - July 1, 2020 (based on the 2010 census). Released by the National Center for Health Statistics (NCHS) 2. Vaccination Reporting Specification (CVRS) Dataset - Oklahoma State Immunization Information System (OSIIS); Data reflect information entered as of 11:59PM 8/16/2022. \*Data does not include doses administered by federal entities in Oklahoma.


#### OKLAHOMA COVID-19 AT LEAST 1 DOSE COUNTY LEVEL VACCINE ADMINISTRATION FOR AGES 5+ AND 65+




### OKLAHOMA COVID-19 FULLY VACCINATED COUNTY LEVEL VACCINE ADMINISTRATION FOR AGES 5+ AND 65+

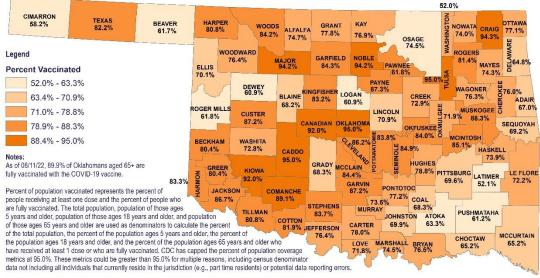


and Puerto Rico, 2019



Projection/Coordinate System: USGS Albers Equal Area Conic



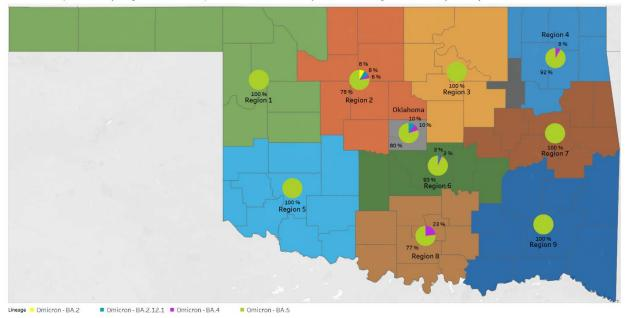


The metrics CDC use for percentage calculations are from the Census Bureau Annual Estimates of the Resident Population for the United States and Puerto Rico, 2019

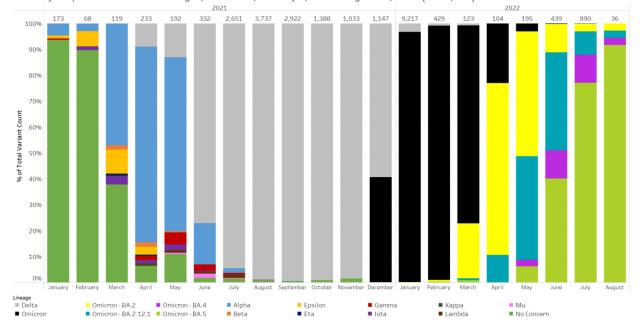


### **COVID-19 VARIANT STRAINS SEQUENCED\***

Variant Proportions by Region, Dates of Specimen Collection: July 26, 2022 - August 4, 2022, (N=189):



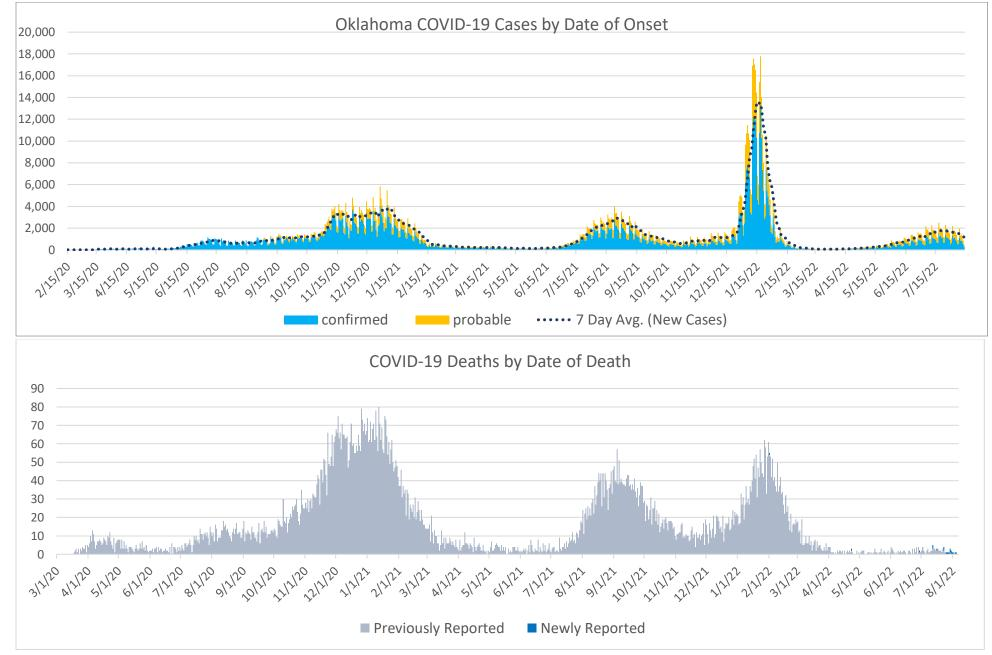
Monthly Proportion of Variant Lineages, Oklahoma, January 1, 2021 - August 15, 2022 (N=25,428)



Note: Data presented represent samples sequenced by the Oklahoma Public Health Lab (PHL) or other Reference Labs that reported the results to the OSDH. The PHL sequences all samples which are received and that meet necessary sample collection and specimen quality requirements. As additional samples are sequenced, these percentages may change.

### **CASES AND DEATHS**

New cases (by date of onset) and new deaths (by date of death) of COVID-19 in Oklahoma, February 2020 - August 2022



Please note the different axes for new cases (top—from 0 to 20,000 for new cases) and new deaths (bottom—from 0 to 90 for new deaths).

## **DEMOGRAPHIC INFORMATION FOR 2022 CASES AS OF AUGUST 17, 2022**

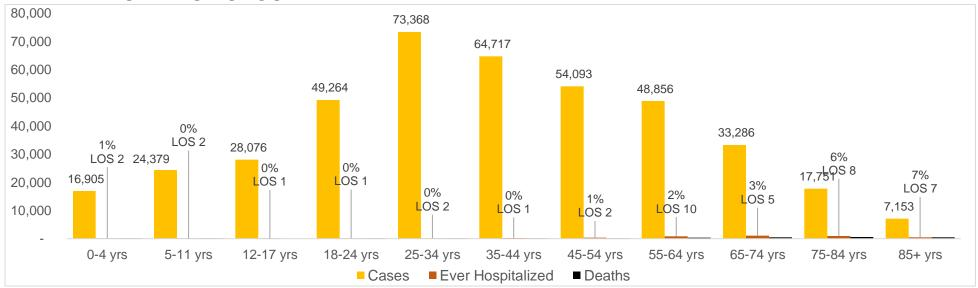
	Case			aths	2022	2022		
	count	(%) <sup>1</sup>	cour	nt (%) <sup>1</sup>	Incidence Rate <sup>2</sup>	Mortality Rate		
Oklahoma	417,9	53	2,069		2,069		10,499.3	52.0
Gender								
Male	183,042	(43.8)	1,153	(55.7)	9,285.9	58.5		
Female	234,911	(56.2)	916	(44.3)	11,689.4	45.6		
Unknown	0	(0.0)	0	(0.0)				
Age group								
Under 1- 4	16,905	(4.0)	2	(0.1)	6,668.2	8.0		
5-11	24,379	(5.8)	1	(0.0)	6,473.9	0.3		
12-17	28,076	(6.7)	0	(0.0)	8,680.6	0.0		
18-24	49,264	(11.8)	4	(0.2)	12,897.2	1.0		
25-34	73,368	(17.6)	16	(8.0)	13,461.1	2.9		
35-44	64,717	(15.5)	51	(2.5)	12,791.2	10.1		
45-54	54,093	(12.9)	118	(5.7)	11,989.3	26.2		
55-64	48,856	(11.7)	311	(15.0)	9,971.2	63.5		
65-74	33,286	(8.0)	510	(24.6)	8,746.9	134.0		
75-84	17,751	(4.2)	609	(29.4)	8,982.2	308.2		
85+	7,153	(1.7)	447	(21.6)	9,539.0	596.1		
Unknown	105	(0.0)	0	(0.0)				
Race								
American Indian or Alaska Native	49,717	(11.9)	108	(5.2)	13,009.7	28.3		
Asian or Pacific Islander	6,030	(1.4)	12	(0.6)	5,731.0	11.4		
Black or African American	24,741	(5.9)	101	(4.9)	7,975.6	32.6		
At Least 2 or More Races	1,049	(0.3)	1	(0.0)	407.5	0.4		
White	201,513	(48.2)	1,227	(59.3)	6,887.5	41.9		
Unknown/Other	134,903	(32.3)	620	(30.0)				
Ethnicity								
Hispanic or Latino	24,791	(5.9)	49	(2.4)	5,478.8	10.8		
Not Hispanic or Latino	222,355	(53.2)	1,085	(52.4)	6,302.1	30.8		
Unknown/Other	170,807	(40.9)	935	(45.2)	•			

<sup>1.</sup> Percentages may not add up to 100 due to rounding. 2. Rate per 100,000 population based on 2020 Census Population data.

## NEW CASES FOR WEEK OF AUGUST 7-13, AND HOSPITALIZATIONS AND DEATHS OCCURRING IN THE PAST 90 DAYS

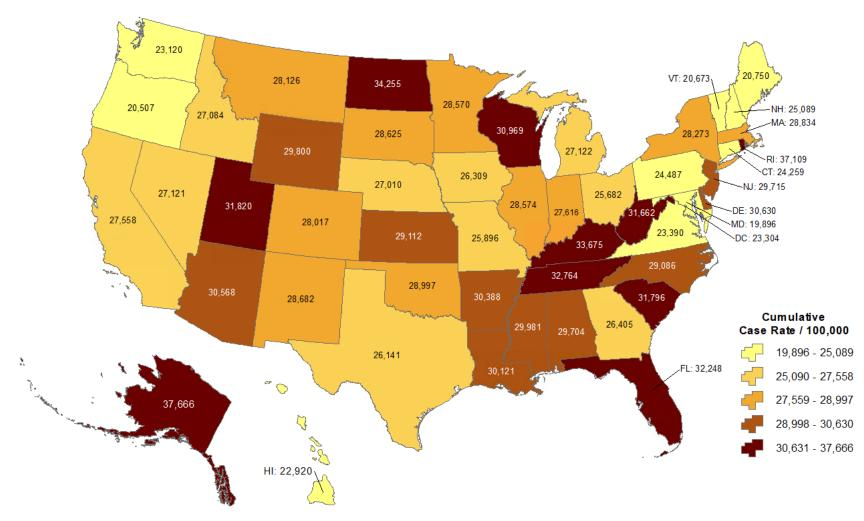
Age group	Percentage of Population Fully Vaccinated	New Cases (%)	Hospitalizations Admitted in the Past 90 Days (%)	Deaths Occurring in the Past 90 Days (%)
Under 1- 4	<u>-</u>	527 (6.5%)	48 (5.4%)	0 (0.0%)
5-11	14.6%	465 (5.7%)	10 (1.1%)	0 (0.0%)
12-17	36.5%	324 (4.0%)	7 (0.8%)	0 (0.0%)
18-24	42.5%	877 (10.8%)	15 (1.7%)	0 (0.0%)
25-34	44.2%	1,322 (16.2%)	27 (3.0%)	0 (0.0%)
35-44	52.3%	1,085 (13.3%)	33 (3.7%)	3 (2.3%)
45-54	58.1%	957 (11.8%)	67 (7.5%)	3 (2.3%)
55-64	65.3%	1,024 (12.6%)	146 (16.4%)	15 (11.4%)
65-74	76.1%	811 (10.0%)	199 (22.3%)	16 (12.1%)
75-84	75.2%	529 (6.5%)	205 (23.0%)	46 (34.8%)
85+	70.5%	218 (2.7%)	135 (15.1%)	49 (37.1%)
Unknown	-	1 (0.0%)	0 (0.0%)	0 (0.0%)

## 2022 CASES, PERCENT HOSPITALIZED, AVERAGE LENGTH OF STAY (MAR-MAY 2022 CASES) AND DEATHS BY AGE GROUP



# OKLAHOMA IN COMPARISON Cumulative incidence of reported COVID-19 cases

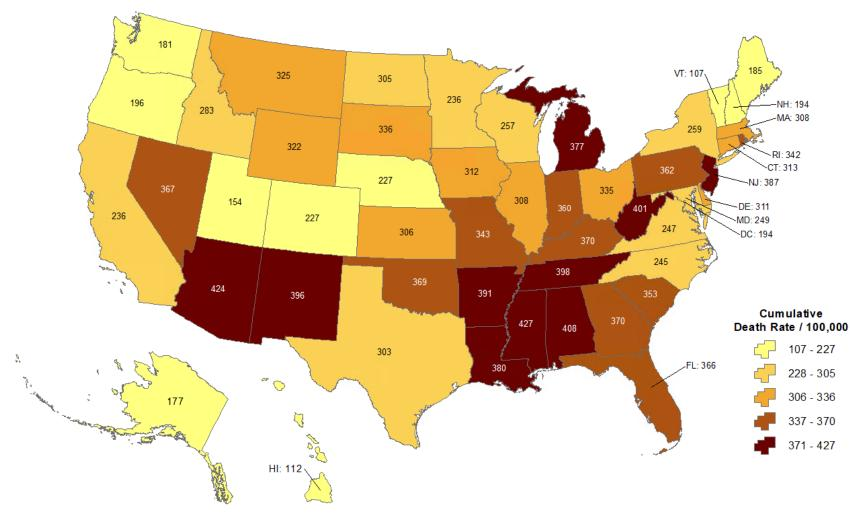
Oklahoma ranks **21** (out of all States and DC) in the cumulative incidence (per 100,000 persons) of reported COVID-19 cases in the US.



Data from CDC. Available at <a href="https://www.cdc.gov/covid-data-tracker/index.html">https://www.cdc.gov/covid-data-tracker/index.html</a> Data as of August 15, 2022

## **Cumulative death rate of reported COVID-19 cases**

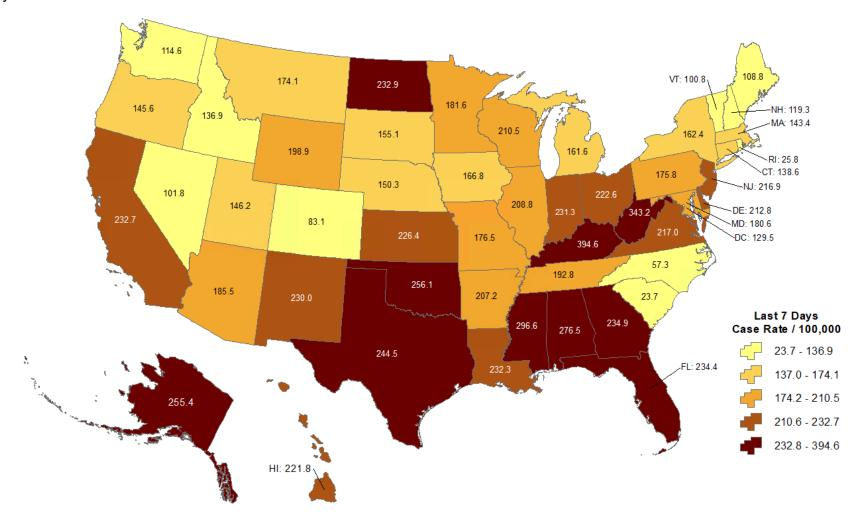
Oklahoma ranks 13 (out of all States and DC) in the cumulative death rate (per 100,000 persons) of reported COVID-19 cases in the US.



Data from CDC. Available at <a href="https://www.cdc.gov/covid-data-tracker/index.html">https://www.cdc.gov/covid-data-tracker/index.html</a> Data as of August 15, 2022

## **Cumulative incidence of reported COVID-19 cases in last 7 days**

Oklahoma ranks **5** (out of all States and DC) in the cumulative incidence (per 100,000 persons) of reported COVID-19 cases in the last 7 days.

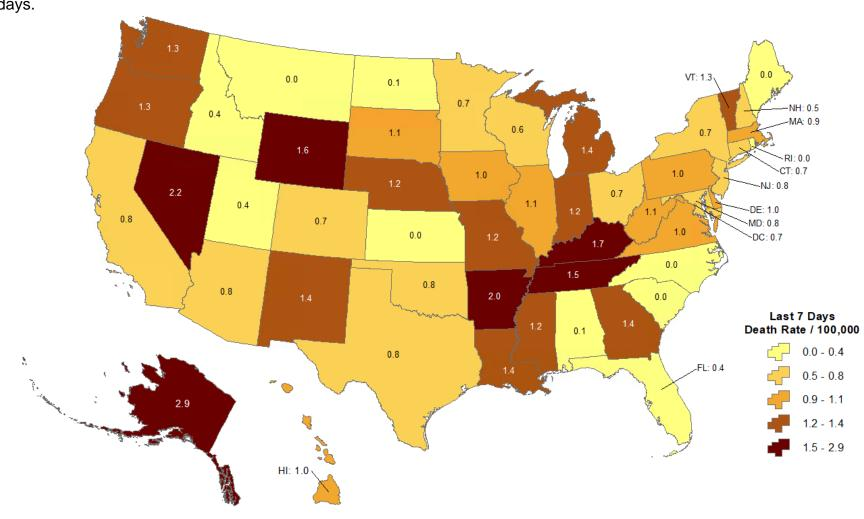


Data from CDC. Available at <a href="https://www.cdc.gov/covid-data-tracker/index.html">https://www.cdc.gov/covid-data-tracker/index.html</a> Data as of August 15, 2022

NOTE: Totals per 100,000 people in the last 7 days are calculated as the 7-day moving average of new cases or deaths (July 19, 2022 + 6 preceding days divided by 7) per 100,000 people using the U.S. Census Bureau, 2019.

## Cumulative death rate of reported COVID-19 cases in last 7 days

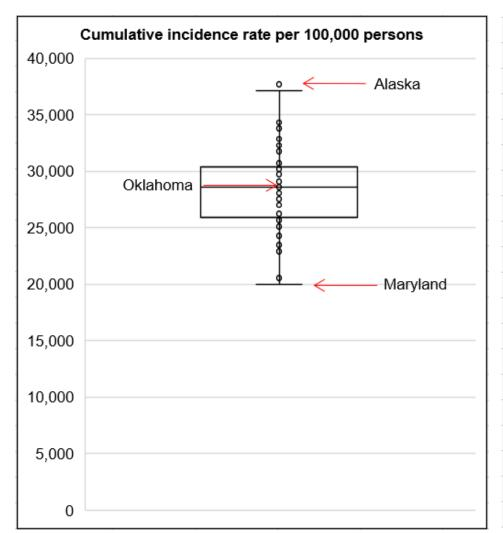
Oklahoma ranks 27 (out of all States and DC) in the cumulative death rate (per 100,000 persons) of reported COVID-19 cases in the last 7 days.

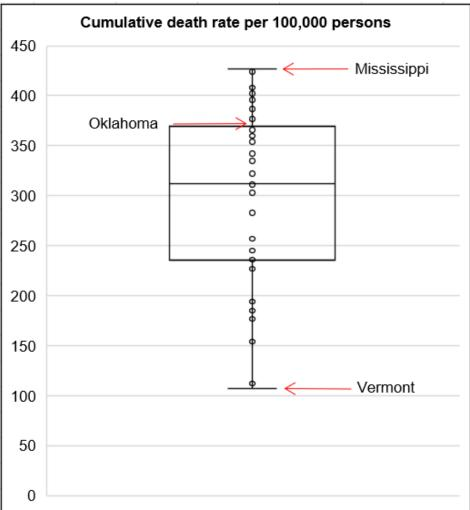


Data from CDC. Available at <a href="https://www.cdc.gov/covid-data-tracker/index.html">https://www.cdc.gov/covid-data-tracker/index.html</a>: Data as of August 15, 2022

NOTE: Totals per 100,000 people in the last 7 days are calculated as the 7-day moving average of new cases or deaths (July 19, 2022 + 6 preceding days divided by 7) per 100,000 people using the U.S. Census Bureau, 2019.

## Cumulative incidence and cumulative death rate of reported COVID-19 cases





Interpretation: Oklahoma has cumulative incidence rate that is **between the 50<sup>th</sup> and 75<sup>th</sup> percentile** of the US and cumulative death rate that is **above the 75<sup>th</sup> percentile** for the US.

Data from CDC. Available at <a href="https://www.cdc.gov/covid-data-tracker/index.html">https://www.cdc.gov/covid-data-tracker/index.html</a> Data as of August 16, 2022

## **OKLAHOMA EXCESS DEATH ANALYSIS**

- + indicates observed count above threshold
- Predicted number of deaths from all causes
- average expected number of deaths
- upper bound threshold for excess deaths

### Weekly number of deaths (from all causes)

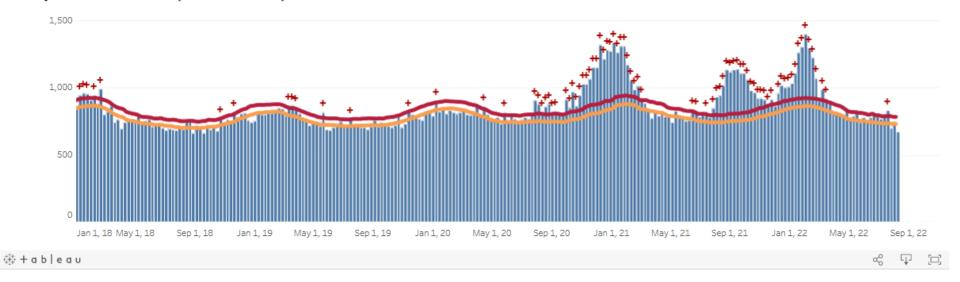


Figure notes: Contains data up to the week-ending date of August 6, 2022. Data in recent weeks are incomplete. Only 60% of the death records are submitted to NCHS within 10 days of the date of death, and completeness varies by jurisdiction.

Source: CDC, National Center for Health Statistics, <a href="https://www.cdc.gov/nchs/nvss/vsrr/covid19/excess">https://www.cdc.gov/nchs/nvss/vsrr/covid19/excess</a> deaths.htm#dashboard, accessed August 17, 2022 1:30 PM

## COVID-19 LONG TERM CARE FACILITY CASES, Week Ending 7/31/22

Provider Name	County	Current Census	Resident Cases	Staff Cases
ACCEL AT CRYSTAL PARK	Oklahoma	**	**	**
ADA CARE CENTER	Pontotoc	44	0	0
AMBASSADOR MANOR NURSING CENTER	Tulsa	111	1	2
ANADARKO NURSING & REHAB	Caddo	69	0	2
ANTLERS MANOR	Pushmataha	33	0	0
ARBOR VILLAGE	Creek	68	1	2
ARTESIAN HOME	Murray	38	0	2
ASCENSION LIVING VIA CHRISTI VILLAGE PONCA CITY	Kay	54	2	3
ASPEN HEALTH AND REHAB	Tulsa	88	0	1
ATOKA MANOR	Atoka	35	0	0
AYERS NURSING HOME	Kiowa	57	0	3
BALLARD NURSING CENTER	Pontotoc	49	8	1
BAPTIST VILLAGE OF HUGO	Choctaw	53	0	1
BAPTIST VILLAGE OF OKLAHOMA CITY	Oklahoma	87	1	0
BAPTIST VILLAGE OF OWASSO	Tulsa	63	2	2
BARNSDALL NURSING HOME	Osage	32	7	2
BARTLESVILLE HEALTH AND REHABILITATION COMMUNITY	Washington	69	0	0
BEACON RIDGE	Creek	53	10	1
BEADLES NURSING HOME	Woods	52	0	0
BEARE MANOR	Pittsburg	32	0	1
BEAVER COUNTY NURSING HOME	Beaver	40	0	0
BELL AVENUE NURSING CENTER	Beckham	44	0	1
BELLEVUE HEALTH & REHABILITATION CENTER	Oklahoma	146	1	7
BETTY ANN NURSING CENTER	Delaware	51	0	1
BINGER NURSING AND REHABILITATION	Caddo	37	6	6
BLUE RIVER HEALTHCARE, INC	Johnston	43	0	0
BOYCE MANOR NURSING HOME	Hughes	43	0	1
BRADFORD VILLAGE HEALTHCARE CENTER	Oklahoma	90	4	2
BRENTWOOD EXTENDED CARE & REHAB	Muskogee	51*	0*	0*
BROADWAY LIVING CENTER	Cleveland	83	0	0
BROADWAY MANOR NURSING HOME	Muskogee	64	0	0
BROKEN ARROW NURSING HOME, INC	Tulsa	65	0	0
BROKEN BOW NURSING HOME	McCurtain	*	0*	0*
BROOKSIDE NURSING CENTER	Marshall	48	0	0
BROOKWOOD SKILLED NURSING AND THERAPY	Oklahoma	115	0	2
BURFORD MANOR	Murray	**	**	**

Provider Name	County	Current Census	Resident Cases	Staff Cases
CALERA MANOR	Bryan	69	3	0
CALLAWAY NURSING HOME	Murray	44	0	0
CAPITOL HILL SKILLED NURSING AND THERAPY	Oklahoma	57	0	1
CARNEGIE NURSING HOME, INC.	Caddo	28	1	0
CEARU MEDICAL RESORT	Tulsa	66	2	3
CEDAR CREST MANOR	Comanche	63	0	0
CEDARCREST CARE CENTER	Tulsa	56	0	0
CHANDLER THERAPY & LIVING CENTER LLC	Lincoln	34	0	0
CHECOTAH NURSING CENTER	McIntosh	37	0	1
CHEROKEE COUNTY NURSING CENTER	Cherokee	99	0	0
CHICKASHA NURSING CENTER, INC	Grady	30	0	0
CHOCTAW NATION NURSING HOME	Pushmataha	28	1	0
CIMARRON NURSING CENTER	Kingfisher	58	1	0
CIMARRON POINTE CARE CENTER	Creek	35	0	1
CLAREMORE SKILLED NURSING AND THERAPY	Rogers	75	0	0
CLEVELAND MANOR NURSING HOME	Pawnee	45	1	2
CLINTON THERAPY & LIVING CENTER	Custer	36	0	3
COLONIAL MANOR II	Harmon	37	0	0
COLONIAL MANOR NURSING HOME, INC	Tulsa	49	0	0
COLONIAL PARK MANOR	Okfuskee	67	6	9
COLONIAL TERRACE CARE CENTER	Mayes	46	0	0
COMMUNITY HEALTH CARE OF GORE	Sequoyah	43	0	1
COMMUNITY HEALTH CENTER	Grant	36	0	2
CORDELL CHRISTIAN HOME	Washita	44	0	0
CORN HERITAGE VILLAGE AND REHAB	Washita	77	0	0
CORN HERITAGE VILLAGE AND REHAB OF WEATHERFORD	Custer	64	0	0
COTTONWOOD CREEK SKILLED NURSING & THERAPY	Grady	62	0	2
COUNTRY CLUB CARE NURSING AND REHABILITATION	Stephens	57	0	0
COUNTRYSIDE ESTATES	Muskogee	71	0	1
COVENANT LIVING AT INVERNESS	Creek	22	0	0
COWETA MANOR NURSING HOME	Wagoner	66	0	2
CROSS TIMBERS NURSING AND REHABILITATION	Oklahoma	76	0	1
DR W F & MADA DUNAWAY MANOR	Texas	38*	0*	0*
DRUMRIGHT NURSING HOME	Creek	41	0	0
EASTGATE VILLAGE RETIREMENT CENTER	Muskogee	71	0	0
EASTWOOD MANOR	Ottawa	37	0	0
EDMOND HEALTH CARE CENTER	Oklahoma	82	0	0
EL RENO POST-ACUTE REHABILITATION CENTER	Canadian	41	0	0

Provider Name	County	Current Census	Resident Cases	Staff Cases
ELK CITY NURSING AND REHABILITATION CENTER	Beckham	56	0	0
ELK CROSSING	Stephens	81	0	0
ELMBROOK HOME	Carter	69	0	0
ELMWOOD MANOR NURSING HOME	Seminole	36	1	1
EMERALD CARE CENTER CLAREMORE	Rogers	102	3	4
EMERALD CARE CENTER MIDWEST	Oklahoma	**	**	**
EMERALD CARE CENTER SOUTHWEST LLC	Oklahoma	53*	0*	0*
EMERALD CARE CENTER TULSA	Tulsa	55	2	0
ENGLISH VILLAGE SKILLED NURSING AND THERAPY	Jackson	65	0	0
ENID SENIOR CARE	Garfield	57	2	0
EPWORTH VILLA HEALTH SERVICES	Oklahoma	67	0	0
EUFAULA MANOR NURSING AND REHABILITATION CENTER	McIntosh	50	0	1
FAIRFAX MANOR	Osage	22	0	0
FAIRMONT SKILLED NURSING AND THERAPY	Oklahoma	98	0	0
FAIRVIEW FELLOWSHIP HOME FOR SENIOR CITIZENS, INC	Major	64	0	0
FAMILY CARE CENTER OF KINGSTON	Marshall	33	1	0
FIRST SHAMROCK CARE CENTER	Kingfisher	46	0	5
FOREST HILLS CARE AND REHABILITATION CENTER	Tulsa	98	8	2
FORREST MANOR NURSING CENTER	Washington	63	0	0
FORT GIBSON NURSING HOME	Muskogee	44	0	1
FOUNTAIN VIEW MANOR, INC	Okmulgee	75	0	0
FOUR SEASONS REHABILITATION & CARE	Bryan	49	0	0
FRANCISCAN VILLA	Tulsa	87	0	0
GARLAND ROAD NURSING & REHAB CENTER	Garfield	102	1	1
GLENHAVEN RETIREMENT VILLAGE	Grady	51	0	0
GLENWOOD SKILLED NURSING AND THERAPY	Tulsa	69	5	3
GOLDEN AGE NURSING HOME OF GUTHRIE, LLC	Logan	103	1	4
GOLDEN OAKS VILLAGE	Garfield	65	1	0
GRACE SKILLED AND NURSING THERAPY NORMAN	Cleveland	107	1	3
GRACE SKILLED NURSING AND THERAPY JENKS	Tulsa	110	0	2
GRACEWOOD HEALTH & REHAB	Tulsa	56	0	0
GRAN GRANS PLACE	Canadian	34	0	0
GRAND LAKE VILLA	Delaware	53	0	0
GREEN COUNTRY CARE CENTER	Tulsa	79	0	0
GREENBRIER NURSING HOME	Garfield	92	0	1
GREGSTON NURSING HOME, INC.	Stephens	56	6	2
GROVE NURSING CENTER	Delaware	51	0	1
HARRAH NURSING CENTER	Oklahoma	66	0	0

Provider Name	County	Current Census	Resident Cases	Staff Cases
HASKELL CARE CENTER	Muskogee	37	0	0
HASKELL COUNTY NURSING CENTER, INC	Haskell	47	0	1
HEARTSWORTH CENTER FOR NURSING & REHABILITATION	Craig	66	0	2
HEAVENER NURSING & REHAB	Le Flore	68	0	0
HENNESSEY NURSING & REHAB	Kingfisher	32	0	0
HENRYETTA COMMUNITY SKILLED HEALTHCARE & REHAB	Okmulgee	27	0	0
HENSLEY NURSING & REHAB	Beckham	30	0	0
HERITAGE AT BRANDON PLACE HEALTH & REHABILITATION	Oklahoma	80	4	0
HERITAGE HILLS LIVING & REHABILITATION CENTER	Pittsburg	*	0*	0*
HERITAGE MANOR	Oklahoma	53	0	1
HERITAGE PARK	Oklahoma	47	1	0
HERITAGE SKILLED NURSING AND THERAPY	Pottawatomie	61	0	1
HERITAGE VILLA NURSING CENTER	Washington	66	0	0
HERITAGE VILLAGE NURSING HOME	Hughes	62	0	1
HIGHER CALL NURSING CENTER	Ottawa	*	*	*
HIGHLAND PARK HEALTH CARE	Okmulgee	61	0	0
HILL NURSING HOME, INC.	McCurtain	40	0	0
HILLCREST MANOR NURSING CENTER	Kay	47	0	0
HOBART NURSING & REHAB	Kiowa	33	2	0
HOLIDAY HEIGHTS HEALTHCARE	Cleveland	41	0	1
HOMESTEAD OF HUGO	Choctaw	52	2	2
IGNITE MEDICAL RESORT ADAMS PARC	Washington	50	0	4
IGNITE MEDICAL RESORT NORMAN, LLC	Cleveland	37	1	0
IGNITE MEDICAL RESORT OKC, LLC	Oklahoma	69	0	0
JAN FRANCES CARE CENTER	Pontotoc	46	1	1
KINGWOOD SKILLED NURSING AND THERAPY	Oklahoma	61	0	1
LAKE COUNTRY NURSING CENTER	Love	50	0	0
LAKELAND MANOR, INC	Carter	35	0	0
LAKEVIEW NURSING & REHAB	McIntosh	50	0	1
LANDMARK OF MIDWEST CITY REHABILITATION AND NURSIN	Oklahoma	60	0	0
LANE NURSING & VENTILATOR CARE	Rogers	37	0	0
LATIMER NURSING HOME	Latimer	23*	0*	0*
LEISURE VILLAGE HEALTH CARE CENTER	Tulsa	77	6	3
LEXINGTON NURSING HOME, INC.	Cleveland	49	0	0
LINDSAY NURSING & REHAB	Garvin	40	0	0
LINWOOD VILLAGE NURSING & RETIREMENT APTS	Payne	38	0	0
MAGNOLIA CREEK SKILLED NURSING AND THERAPY	Jackson	83	0	0
MANGUM SKILLED NURSING AND THERAPY	Greer	42	0	0

Provider Name	County	Current Census	Resident Cases	Staff Cases
MAPLE HEALTHCARE AND REHAB	Ottawa	26	0	0
MAPLE LAWN NURSING AND REHABILITATION	Blaine	43	9	5
MAPLEWOOD CARE CENTER	Tulsa	92	0	0
MARLOW NURSING & REHAB	Stephens	28	0	2
MCALESTER NURSING & REHAB	Pittsburg	42	0	0
MCLOUD NURSING CENTER	Pottawatomie	47	0	0
MCMAHON-TOMLINSON NURSING CENTER	Comanche	86	4	4
MEADOWBROOK NURSING CENTER	Mayes	28	0	0
MEADOWLAKE ESTATES	Cleveland	110	1	0
MEDICAL PARK WEST REHABILITATION & SKILLED CARE	Cleveland	91	0	1
MEDICALODGES DEWEY	Washington	41	0	0
MEEKER NURSING CENTER	Lincoln	39	0	1
MEMORIAL HEIGHTS NURSING CENTER	McCurtain	52	0	0
MEMORIAL NURSING CENTER	Tillman	20	0	0
MEMORY CARE CENTER AT EMERALD	Rogers	55*	0*	0*
MERIDIAN NURSING HOME	Stephens	32	0	0
MIAMI NURSING CENTER, LLC	Ottawa	58*	0*	0*
MID-DEL SKILLED NURSING AND THERAPY	Oklahoma	46	0	2
MITCHELL MANOR	Pittsburg	63	0	2
MONROE MANOR	Delaware	40	0	1
MONTEREAU, INC	Tulsa	71	0	0
MONTEVISTA REHABILITATION AND SKILLED CARE	Comanche	98	0	2
MOORELAND HERITAGE MANOR	Woodward	25	2	0
MUSCOGEE (CREEK) NATION SKILLED NURSING FACILITY	Okmulgee	*	0*	0*
MUSKOGEE NURSING CENTER	Muskogee	33	0	0
NEW HOPE RETIREMENT & CARE CENTER	Pittsburg	48	0	2
NOBLE HEALTH CARE CENTER	Cleveland	82	0	2
NORTH COUNTY CENTER FOR NURSING AND REHABILITATION	Tulsa	37	0	0
NORTH WINDS LIVING CENTER	Oklahoma	26	0	1
NORTHWEST NURSING CENTER	Oklahoma	57	0	0
NOWATA NURSING CENTER	Nowata	30	0	0
OAK HILLS LIVING CENTER	Oklahoma	97	0	0
OAKRIDGE NURSING CENTER	Bryan	49	0	0
OK VETERANS CENTER, TALIHINA	Latimer	*	*	*
OKEMAH CARE CENTER	Okfuskee	40	0	0
OKLAHOMA MEMORY CARE INSTITUTE	Tulsa	20	0	1
OSAGE NURSING HOME, LLC	Nowata	28	0	0
PARC PLACE MEDICAL RESORT	Oklahoma	23	1	0

Provider Name	County	Current Census	Resident Cases	Staff Cases
PARK PLACE HEALTHCARE AND REHAB	Oklahoma	17	0	0
PARKHILL NORTH NURSING HOME	Mayes	35	0	0
PARKLAND MANOR LIVING CENTER	Lincoln	23	10	8
PAULS VALLEY CARE CENTER	Garvin	22	0	0
PERRY GREEN VALLEY NURSING CENTER, LLC	Noble	45	0	1
PLEASANT VALLEY HEALTH CARE CENTER	Muskogee	74	0	1
POCOLA HEALTH AND REHAB	Le Flore	45	0	1
PONCA CITY NURSING & REHABILITATION CENTER	Kay	69	3	1
PURCELL CARE CENTER	McClain	31	0	0
QUAIL RIDGE LIVING CENTER, INC	Delaware	79	2	0
RAINBOW HEALTH CARE COMMUNITY AND RAINBOW ASSISTED	Creek	75	0	1
RAINBOW TERRACE CARE CENTER	Okfuskee	30	0	0
RANCH TERRACE NURSING HOME	Creek	*	0*	0*
RANCHWOOD NURSING CENTER	Canadian	130	0	0
RIVER OAKS SKILLED NURSING AND THERAPY	Canadian	79	0	0
RIVER VALLEY SKILLED NURSING AND THERAPY	Custer	63	5	3
RIVERSIDE HEALTH SERVICES	Le Flore	33	1	4
ROLLING HILLS CARE CENTER	Rogers	45	0	0
RUTH WILSON HURLEY MANOR	Coal	36	0	1
SAINT SIMEONS EPISCOPAL HOME	Tulsa	N/A	0	0
SAND SPRINGS NURSING AND REHABILITATION	Tulsa	54	0	0
SEILING NURSING CENTER	Dewey	22	0	0
SEMINOLE CARE AND REHABILITATION CENTER	Seminole	87	0	0
SEMINOLE PIONEER NURSING HOME	Seminole	37	9	0
SENIOR SUITES HEALTHCARE	Tulsa	70*	0*	0*
SENIOR VILLAGE HEALTHCARE	McClain	39	0	0
SEQUOYAH EAST NURSING CENTER, LLC	Sequoyah	53	1	0
SEQUOYAH MANOR, LLC	Sequoyah	55	0	0
SEQUOYAH POINTE LIVING CENTER	Tulsa	52	0	0
SEQUOYAH POINTE SKILLED NURSING AND THERAPY	Cherokee	54	0	0
SHADY REST CARE CENTER	Mayes	38	0	2
SHANOAN SPRINGS NURSING AND REHABILITATION	Grady	53	0	1
SHARE MEDICAL CENTER	Woods	33	2	2
SHATTUCK NURSING CENTER	Ellis	35	0	0
SHAWN MANOR NURSING HOME	Kay	32	0	1
SHAWNEE CARE CENTER	Pottawatomie	58	0	1
SHAWNEE COLONIAL ESTATES NURSING HOME	Pottawatomie	74	0	3
SHERWOOD MANOR NURSING HOME	Tulsa	58	0	1

Provider Name	County	Current Census	Resident Cases	Staff Cases
SIENNA EXTENDED CARE & REHAB	Oklahoma	69	0	0
SKIATOOK NURSING HOME,LLC	Osage	35	0	2
SOUTH PARK EAST	Oklahoma	28	0	0
SOUTH POINTE REHABILITATION AND CARE CENTER	Oklahoma	166	0	0
SOUTHBROOK HEALTHCARE, INC	Carter	50	0	0
SOUTHERN HILLS REHABILITATION CENTER	Tulsa	*	0*	0*
SOUTHERN OAKS CARE CENTER	Pawnee	32	0	1
SOUTHERN POINTE LIVING CENTER	Bryan	41	0	0
SPANISH COVE HOUSING AUTHORITY	Canadian	42	2	2
SPIRO NURSING HOME, INC.	Le Flore	57	6	11
ST. ANN'S SKILLED NURSING AND THERAPY	Oklahoma	102	4	1
STILLWATER CREEK SKILLED NURSING AND THERAPY	Payne	71	0	1
STILWELL NURSING AND REHAB	Adair	65	0	1
STROUD HEALTH CARE CENTER SOUTH	Lincoln	50	2	3
SUMMERS HEALTHCARE, LLC	Blaine	22	0	0
SUNSET ESTATES OF PURCELL	McClain	45	1	0
TALIHINA MANOR	Le Flore	26	2	2
TEMPLE MANOR NURSING HOME	Cotton	39	0	0
THE COMMONS	Garfield	76	1	3
THE COTTAGE EXTENDED CARE	Tulsa	70	0	0
THE FOUNTAINS AT CANTERBURY	Oklahoma	*	0*	0*
THE GARDENS	Creek	54	0	1
THE GOLDEN RULE HOME	Pottawatomie	45	0	1
THE GRAND AT BETHANY SKILLED NURSING AND THERAPY	Oklahoma	95	12	8
THE HEALTH CENTER AT CONCORDIA	Oklahoma	28	0	0
THE HIGHLANDS AT OWASSO	Tulsa	91	11	3
THE KING'S DAUGHTERS & SONS NURSING HOME	Bryan	42	0	0
THE LAKES	Oklahoma	66	2	2
THE LIVING CENTER	Garfield	18	0	0
THE LODGE AT BROOKLINE	Oklahoma	37	1	0
THE OAKS HEALTHCARE CENTER	Le Flore	90	0	1
THE REGENCY SKILLED NURSING AND THERAPY	Pottawatomie	98	1	0
THE SPRINGS SKILLED NURSING AND THERAPY	Muskogee	88	0	0
THE TIMBERS SKILLED NURSING AND THERAPY	Oklahoma	96	1	0
THE VILLAGES AT SOUTHERN HILLS	Tulsa	**	**	**
THE WILSHIRE SKILLED NURSING AND THERAPY	Oklahoma	31	0	0
THE WOLFE LIVING CENTER AT SUMMIT RIDGE	Oklahoma	41*	0*	0*
THUNDER CARE AND REHABILITATION	Cleveland	77	0	1

Provider Name	County	<b>Current Census</b>	Resident Cases	Staff Cases
TIDWELL LIVING CENTER	Latimer	33*	0*	0*
TOWN OF VICI NURSING HOME	Dewey	40	0	1
TRINITY WOODS, INC.	Tulsa	58	0	1
TULSA NURSING CENTER	Tulsa	90	1	1
TUSCANY VILLAGE NURSING CENTER	Oklahoma	119	0	0
TUTTLE CARE CENTER	Grady	42	0	0
24TH PLACE	Cleveland	66	0	0
UNIVERSITY PARK SKILLED NURSING AND THERAPY MEMORY	Cherokee	66	1	2
UNIVERSITY VILLAGE RETIREMENT COMMUNITY	Tulsa	65	0	1
VIAN NURSING & REHAB, LLC	Sequoyah	52	2	2
VILLAGE HEALTH CARE CENTER	Tulsa	49	0	1
WAGONER HEALTH & REHAB	Wagoner	46	0	0
WALNUT GROVE LIVING CENTER	Pittsburg	57	1	4
WARR ACRES NURSING CENTER	Oklahoma	42	0	0
WASHITA VALLEY LIVING CENTER	Garvin	39	0	1
WESTBROOK HEALTHCARE, INC	Jefferson	32	0	0
WESTERN SKILLED NURSING AND THERAPY	Harper	26	0	0
WESTHAVEN NURSING HOME	Payne	53	0	2
WEWOKA HEALTHCARE CENTER	Seminole	46	0	0
WHISPERING OAKS	Carter	*	0*	0*
WILDEWOOD SKILLED NURSING AND THERAPY	Oklahoma	60	0	3
WILKINS HEALTH & REHABILITATION COMMUNITY	Stephens	108	1	0
WILLOW CREEK HEALTH CARE	Logan	46	0	0
WILLOW HAVEN NURSING HOME	Kay	29	1	0
WILLOW PARK HEALTH CARE CENTER	Comanche	67	0	0
WILSON NURSING CENTER	Carter	25*	0*	0*
WINDRIDGE NURSING AND REHABILITATION CENTER	Ottawa	35	0	0
WINDSOR HILLS NURSING CENTER	Oklahoma	58	0	0
WOODLANDS SKILLED NURSING AND THERAPY	Okmulgee	49	0	1
WOODVIEW HOME, INC.	Carter	37	0	0
WOODWARD SKILLED NURSING AND THERAPY	Woodward	52	0	1
YORK MANOR NURSING HOME	Muskogee	43	0	0
ZARROW POINTE	Tulsa	60	0	0

Source: Data from COVID-19 Nursing Home Data Week ending 7/31/2022

Notes: \*Facility did not report data/had missing data for 1 or more weeks.

\*\*Facility did not pass quality assurance check.

Additional data can be found at <a href="https://data.cms.gov/covid-19/covid-19-nursing-home-data">https://data.cms.gov/covid-19/covid-19-nursing-home-data</a>

### **ACKNOWLEDGEMENT**

The weekly report is made by possible through the efforts of county and city public health and healthcare professionals.

### **NOTES**

Every effort is made to ensure accuracy and the data is up-to-date for the time period reported.

.....

### **DISCLAIMER**

The purpose of publishing aggregated statistical COVID-19 data through the OSDH Dashboard, the Executive Order Report, and the Weekly Epidemiology and Surveillance Report is to support the needs of the general public in receiving important and necessary information regarding the state of the health and safety of the citizens of Oklahoma. These resources may be used only for statistical purposes and may not be used in any way that would determine the identity of any reported cases.