OKLAHOMA COVID-19 WEEKLY REPORT

Weekly Epidemiology and Surveillance Report August 21 - 27, 2022



PURPOSE To provide up-to-date weekly epidemiological data on COVID-19 in Oklahoma.

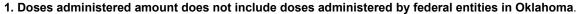
WEEKLY SUMMARY FOR AUGUST 21 - 27, 2022

Cases ¹	
Previously Reported Cases	1,159,474
New Cases week of August 21 - 27, 2022	9,169
Total Cumulative Cases	1,170,185
Deaths	
Previously Reported Deaths	14,670
Newly Reported Deaths	74
Total Deaths	14,744

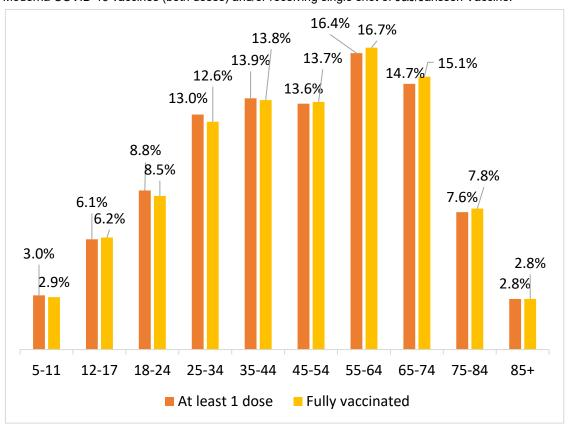
^{1.} Weekly case total is based on the number of cases with a symptom onset/specimen collection date in the given time frame. The cumulative total includes new cases as well as older cases identified as a result of delayed reported.

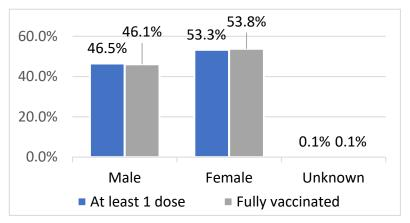
COVID- 19 VACCINE DATA BY TOTAL AND KEY METRICS¹

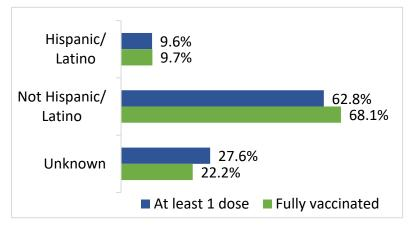
	Aug 24 – Aug 30	Total Number
Doses Administered	7,208	5,050,171
At least 1 dose ²	1,503	2,262,054
Fully vaccinated ³	1,589	1,919,441

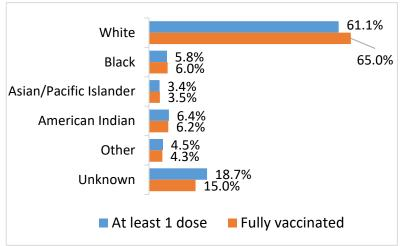


- 2. At least one does refers to individuals (ages 5 years+) receiving Pfizer and Moderna COVID-19 vaccines and/or receiving single shot of J&J/Janssen Vaccine.
- 3. Fully vaccinated refers to individuals (ages 5 years+) fully vaccinated after receiving either Pfizer and/or Moderna COVID-19 vaccines (both doses) and/or receiving single shot of J&J/Janssen Vaccine.





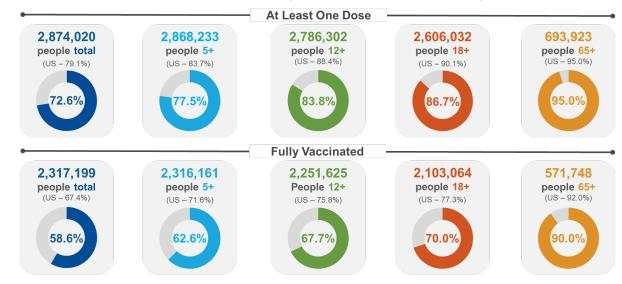




COVID-19 VACCINATIONS IN OKLAHOMA - FEDERAL AND STATE, AS OF AUGUST 25, 2022

	Count*	Adult Rate per 100K
Total Doses Administered	6,188,879	188,764
Additional doses (booster/3rd) Administered	913,149	N/A

^{*}Includes state and federal administered doses.



Percent of 5+ Population with At Least 1 Dose-Oklahoma Counties

County	At Least 1 Dose (%)	County	At Least 1 Dose (%)	County	At Least 1 Dose (%)	County	At Least 1 Dose (%)	County	At Least 1 Dose (%)
Adair	59.9%	Cotton	63.4%	Jackson	68.8%	McIntosh	66.4%	Roger Mills	45.0%
Alfalfa	54.4%	Craig	72.2%	Jefferson	53.2%	Murray	56.1%	Rogers	59.8%
Atoka	44.8%	Creek	55.5%	Johnston	54.8%	Muskogee	72.1%	Seminole	68.3%
Beaver	41.4%	Custer	62.1%	Kay	55.6%	Noble	79.1%	Sequoyah	58.1%
Beckham	51.6%	Delaware	58.3%	Kingfisher	59.6%	Nowata	62.7%	Stephens	61.9%
Blaine	58.6%	Dewey	30.9%	Kiowa	64.3%	Okfuskee	56.9%	Texas	61.3%
Bryan	56.8%	Ellis	42.9%	Latimer	42.5%	Oklahoma	90.9%	Tillman	63.6%
Caddo	83.1%	Garfield	65.1%	LeFlore	50.3%	Okmulgee	53.3%	Tulsa	83.9%
Canadian	79.1%	Garvin	59.2%	Lincoln	52.2%	Osage	45.3%	Wagoner	61.5%
Carter	59.4%	Grady	50.4%	Logan	45.8%	Ottawa	52.1%	Washington	61.8%
Cherokee	72.1%	Grant	53.2%	Love	56.4%	Pawnee	63.0%	Washita	50.1%
Choctaw	45.8%	Greer	45.1%	Major	60.7%	Payne	64.1%	Woods	52.8%
Cimarron	43.7%	Harmon	62.7%	Marshall	60.1%	Pittsburg	58.5%	Woodward	47.5%
Cleveland	77.0%	Harper	54.3%	Mayes	58.3%	Pontotoc	67.6%		
Coal	51.1%	Haskell	52.1%	McClain	62.6%	Pottawatomie	66.9%		
Comanche	82.5%	Hughes	58.3%	McCurtain	47.7%	Pushmataha	44.2%		

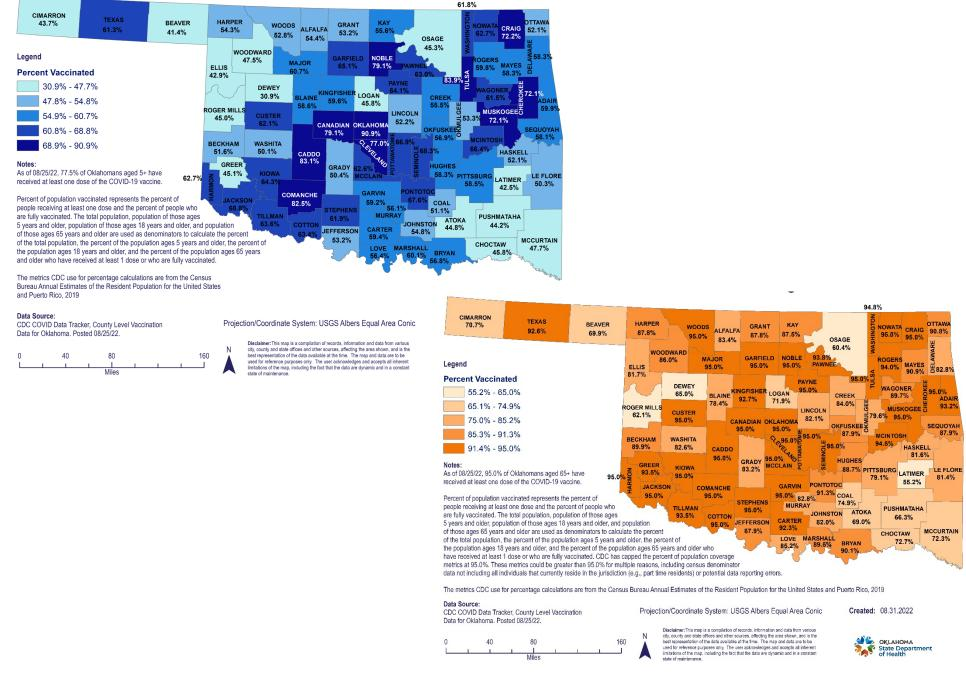
Source: CDC COVID Data Tracker – COVID-19 Vaccinations in the United States and COVID-19 Integrated County View. Posted: 8/25/2022. The CDC has moved to weekly vaccine administration update that is released on Thursdays.

STATE ADMINISTERED COVID- 19 VACCINATION DEMOGRAPHICS*

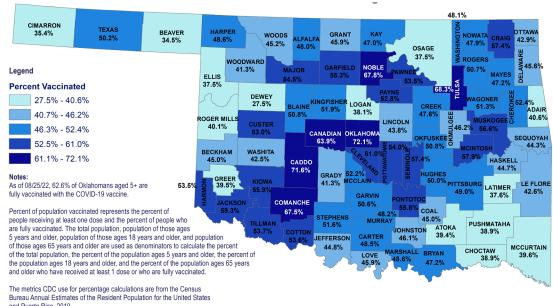
		Total Population ≥5 years of age	People who received at least 1 dose	People who are fully vaccinated
Oklahoma		3,727,267	2,262,054 (60.7%)	1,919,441 (51.5%)
Gender				
	Male	1,841,326 (49.4%)	1,052,647 (57.2%)	885,529 (48.1%)
	Female	1,885,941 (50.6%)	1,206,329 (64.0%)	1,031,957 (54.7%)
	Unknown	,	3,064	1,946
Age group				
	5-11	376,571 (10.1%)	68,544 (18.2%)	55,485 (14.7%)
	12-17	323,433 (8.7%)	137,208 (42.4%)	118,250 (36.6%)
	18-24	381,974 (10.2%)	199,188 (52.1%)	162,730 (42.6%)
	25-34	545,036 (14.6%)	292,493 (53.7%)	241,037 (44.2%)
	35-44	505,948 (13.6%)	314,134 (62.1%)	264,749 (52.3%)
	45-54	451,176 (12.1%)	307,729 (68.2%)	262,345 (58.1%)
	55-64	489,970 (13.1%)	370,835 (75.7%)	320,166 (65.3%)
	65-74	380,547 (10.2%)	332,720 (87.4%)	290,064 (76.2%)
	75-84	197,625 (5.3%)	171,288 (86.7%)	148,715 (75.3%)
	85+	74,987 (2.0%)	62,127 (82.9%)	52,927 (70.6%)
Race				
	White	2,889,695 (77.5%)	1,383,068 (47.9%)	1,248,260 (43.2%)
	Black	330,151 (8.9%)	131,028 (39.7%)	114,345 (34.6%)
	Asian/PI	107,435 (2.9%)	77,982 (72.6%)	67,985 (63.3%)
	American Indian	399,986 (10.7%)	145,497 (36.4%)	118,424 (29.6%)
	Other	-	101,142	81,832
	Unknown	-	423,323	288,586
Ethnicity				
	Hispanic or Latino	403,212 (10.8%)	216,309 (53.6%)	185,332 (46.0%)
	Not Hispanic or Latino	3,324,055 (89.2%)	1,421,179 (42.8%)	1,307,035 (39.3%)
	Unknown	-	624,552	427,065

Note: Fully vaccinated refers to individuals (ages 5 years+) completing series after receiving either Pfizer and/or Moderna COVID-19 vaccines (both doses) and/or receiving single shot of J&J/Janssen Vaccine. Data Source: 1. Vintage 2020 bridged-race postcensal population estimates files contain estimates of the resident population of the United States as of April 1, 2010 - July 1, 2020 (based on the 2010 census). Released by the National Center for Health Statistics (NCHS) 2. Vaccination Reporting Specification (CVRS) Dataset - Oklahoma State Immunization Information System (OSIIS); Data reflect information entered as of 11:59PM 8/30/2022. *Data does not include doses administered by federal entities in Oklahoma.

OKLAHOMA COVID-19 AT LEAST 1 DOSE COUNTY LEVEL VACCINE ADMINISTRATION FOR AGES 5+ AND 65+



OKLAHOMA COVID-19 FULLY VACCINATED COUNTY LEVEL VACCINE ADMINISTRATION FOR AGES 5+ AND 65+



and Puerto Rico, 2019

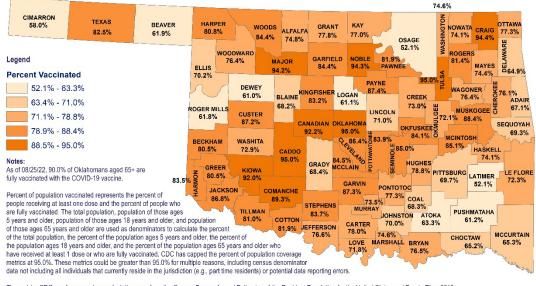
Data Source: CDC COVID Data Tracker, County Level Vaccination

Data for Oklahoma, Posted 08/25/22.

160

Projection/Coordinate System: USGS Albers Equal Area Conic

Disclaimer: This map is a compilation of records, information and data from various city, county and state offices and other sources, affecting the area shown, and is the best representation of the data available at the time. The map and data are to be used for reference purposes only. The user acknowledges and accepts all inherent limitations of the map, including the fact that the data are dynamic and in a constant



The metrics CDC use for percentage calculations are from the Census Bureau Annual Estimates of the Resident Population for the United States and Puerto Rico, 2019

CDC COVID Data Tracker, County Level Vaccination Data for Oklahoma. Posted 08/25/22.

Data Source:

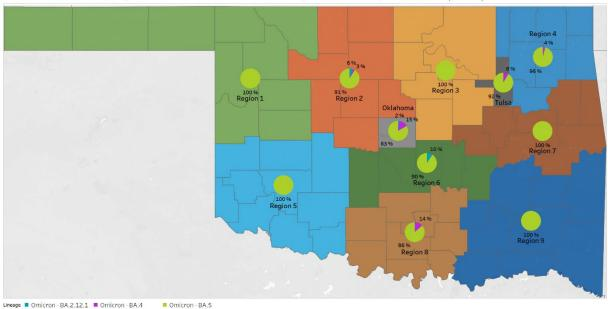
Projection/Coordinate System: USGS Albers Equal Area Conic

Created: 08.31.2022 OKLAHOMA

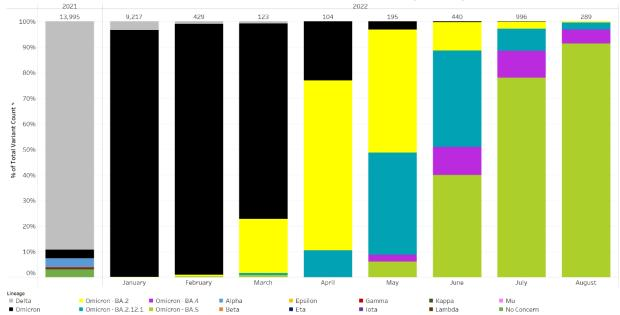
State Department of Health

COVID-19 VARIANT STRAINS SEQUENCED*

Variant Proportions by Region, Dates of Specimen Collection: August 2, 2022 - August 11, 2022, (N=203):



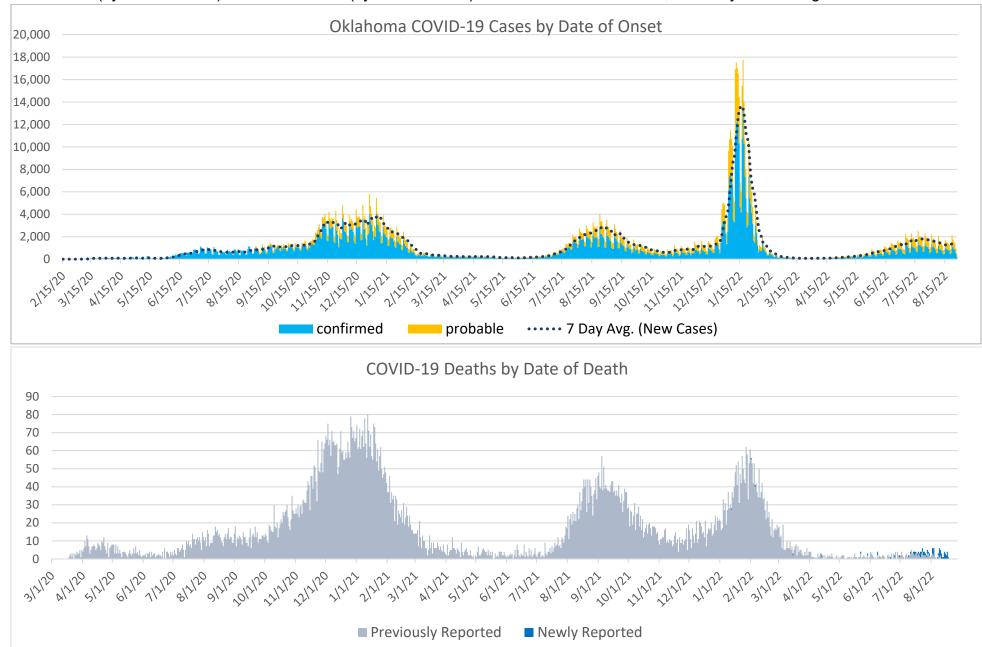
Monthly Proportion of Variant Lineages, Oklahoma, January 1, 2021 - August 23, 2022 (N=25,788)



Note: Data presented represent samples sequenced by the Oklahoma Public Health Lab (PHL) or other Reference Labs that reported the results to the OSDH. The PHL sequences all samples which are received and that meet necessary sample collection and specimen quality requirements. As additional samples are sequenced, these percentages may change.

CASES AND DEATHS

New cases (by date of onset) and new deaths (by date of death) of COVID-19 in Oklahoma, February 2020 - August 2022



Please note the different axes for new cases (top—from 0 to 20,000 for new cases) and new deaths (bottom—from 0 to 90 for new deaths).

DEMOGRAPHIC INFORMATION FOR 2022 CASES AS OF AUGUST 31, 2022

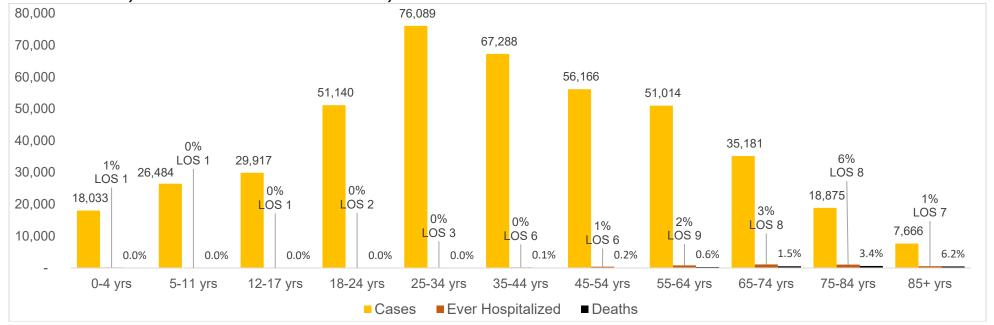
	Case			aths	2022 Incidence Rate ²	2022	
	count (%)¹		count (%) ¹		incidence Rate-	Mortality Rate	
Oklahoma	437,9	60	2,	168	11,001.9	54.5	
Gender							
Male	191,602	(43.7)	1,206	(55.6)	9,720.2	61.2	
Female	246,358	(56.3)	962	(44.4)	12,259.0	47.9	
Unknown	0	(0.0)	0	(0.0)			
Age group							
Under 1- 4	18,033	(4.1)	3	(0.1)	7,113.2	1.2	
5-11	26,484	(6.0)	1	(0.0)	7,032.9	0.3	
12-17	29,917	(6.8)	0	(0.0)	9,249.8	0.0	
18-24	51,140	(11.7)	4	(0.2)	13,388.3	1.0	
25-34	76,089	(17.4)	16	(0.7)	13,960.4	2.9	
35-44	67,288	(15.4)	55	(2.5)	13,299.4	10.9	
45-54	56,166	(12.8)	126	(5.8)	12,448.8	27.9	
55-64	51,014	(11.6)	318	(14.7)	10,411.7	64.9	
65-74	35,181	(8.0)	532	(24.5)	9,244.9	139.8	
75-84	18,875	(4.3)	638	(29.4)	9,550.9	322.8	
85+	7,666	(1.8)	475	(21.9)	10,223.1	633.4	
Unknown	107	(0.0)	0	(0.0)			
Race							
American Indian or Alaska Native	52,894	(12.1)	108	(5.0)	13,841.0	28.3	
Asian or Pacific Islander	6,321	(1.4)	12	(0.6)	6,007.5	11.4	
Black or African American	26,024	(5.9)	106	(4.9)	8,389.2	34.2	
At Least 2 or More Races	1,035	(0.2)	1	(0.0)	402.1	0.4	
White	211,832	(48.4)	1,296	(59.8)	7,240.2	44.3	
Unknown/Other	139,854	(31.9)	645	(29.8)	·		
Ethnicity	,	<u> </u>		· , ,			
Hispanic or Latino	26,141	(6.0)	52	(2.4)	5,777.2	11.5	
Not Hispanic or Latino	233,752	(53.4)	1,143	(52.7)	6,625.1	32.4	
Unknown/Other	178,067	(40.7)	973	(44.9)	•		

^{1.} Percentages may not add up to 100 due to rounding. 2. Rate per 100,000 population based on 2020 Census Population data.

NEW CASES FOR WEEK OF AUGUST 21-27, AND HOSPITALIZATIONS AND DEATHS OCCURRING IN THE PAST 90 DAYS

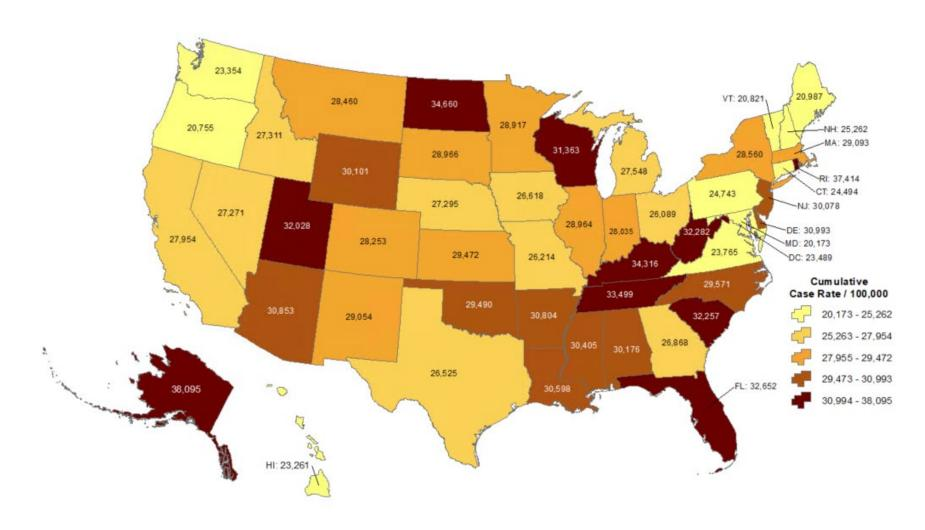
Age group	Percentage of Population Fully Vaccinated	New Cases (%)	Hospitalizations Admitted in the Past 90 Days (%)	Deaths Occurring in the Past 90 Days (%)
Under 1- 4	-	551 (6.0%)	53 (5.2%)	1 (0.5%)
5-11	14.7%	1,159 (12.6%)	15 (1.5%)	0 (0.0%)
12-17	36.6%	1,063 (11.6%)	8 (0.8%)	0 (0.0%)
18-24	42.6%	972 (10.6%)	14 (1.4%)	0 (0.0%)
25-34	44.2%	1,195 (13.0%)	32 (3.1%)	0 (0.0%)
35-44	52.3%	1,103 (12.0%)	35 (3.4%)	5 (2.4%)
45-54	58.1%	886 (9.7%)	75 (7.3%)	10 (4.8%)
55-64	65.3%	894 (9.8%)	159 (15.6%)	25 (12.1%)
65-74	76.2%	743 (8.1%)	229 (22.4%)	32 (15.5%)
75-84	75.3%	416 (4.5%)	234 (22.9%)	69 (33.3%)
85+	70.6%	186 (2.0%)	168 (16.4%)	65 (31.4%)
Unknown	<u>-</u>	1 (0.0%)	0 (0.0%)	0 (0.0%)

2022 CASES, PERCENT HOSPITALIZED, AVERAGE LENGTH OF STAY AND DEATHS BY AGE GROUP



OKLAHOMA IN COMPARISON Cumulative incidence of reported COVID-19 cases

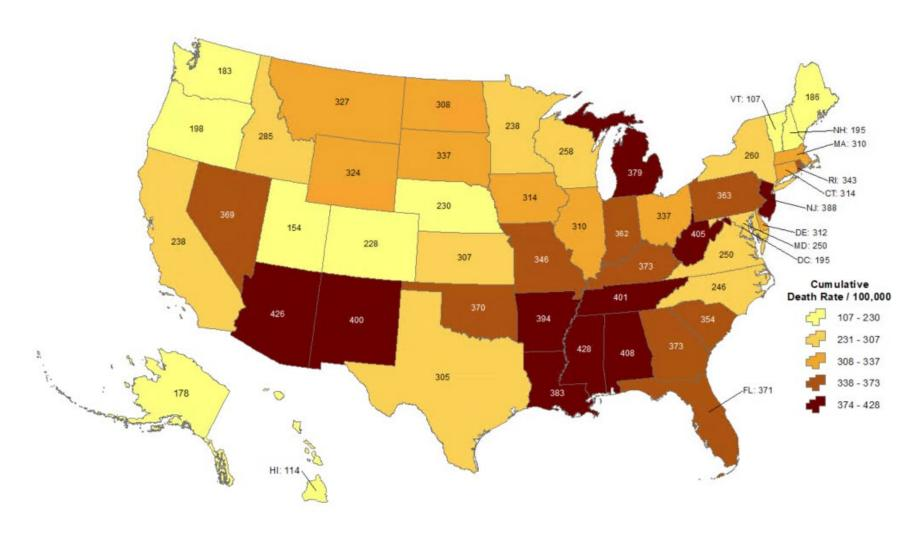
Oklahoma ranks **20** (out of all States and DC) in the cumulative incidence (per 100,000 persons) of reported COVID-19 cases in the US.



Data from CDC. Available at https://www.cdc.gov/covid-data-tracker/index.html Data as of August 29, 2022

Cumulative death rate of reported COVID-19 cases

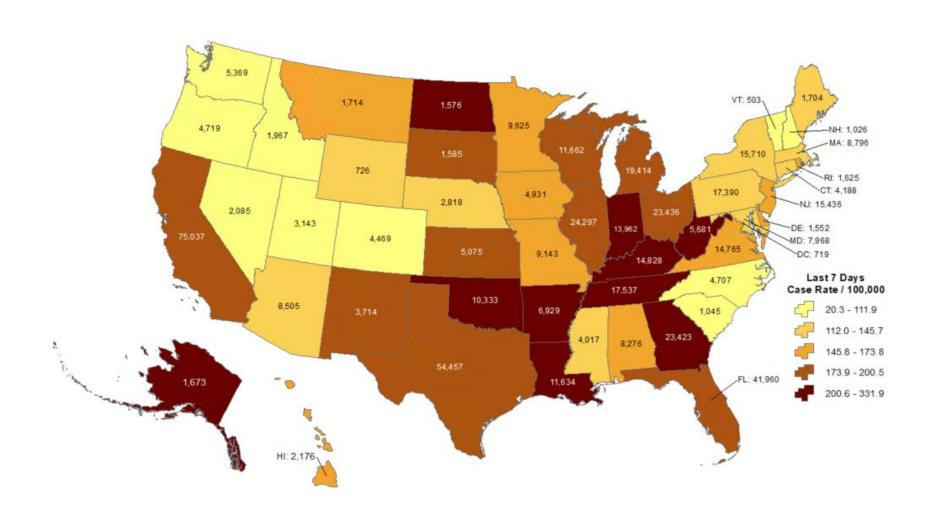
Oklahoma ranks 14 (out of all States and DC) in the cumulative death rate (per 100,000 persons) of reported COVID-19 cases in the US.



Data from CDC. Available at https://www.cdc.gov/covid-data-tracker/index.html Data as of August 29, 2022

Cumulative incidence of reported COVID-19 cases in last 7 days

Oklahoma ranks 3 (out of all States and DC) in the cumulative incidence (per 100,000 persons) of reported COVID-19 cases in the last 7 days.

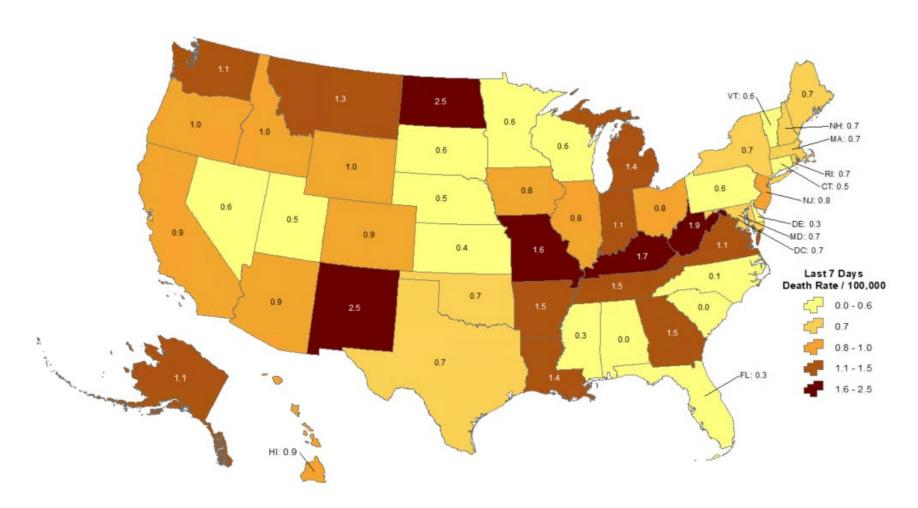


Data from CDC. Available at https://www.cdc.gov/covid-data-tracker/index.html Data as of August 29, 2022

NOTE: Totals per 100,000 people in the last 7 days are calculated as the 7-day moving average of new cases or deaths (July 19, 2022 + 6 preceding days divided by 7) per 100,000 people using the U.S. Census Bureau, 2019.

Cumulative death rate of reported COVID-19 cases in last 7 days

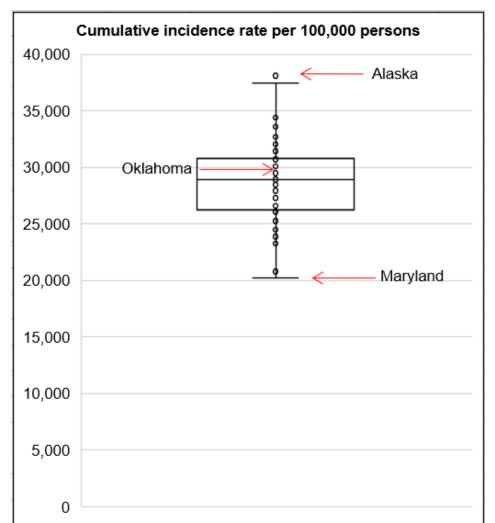
Oklahoma ranks 33 (out of all States and DC) in the cumulative death rate (per 100,000 persons) of reported COVID-19 cases in the last 7 days.

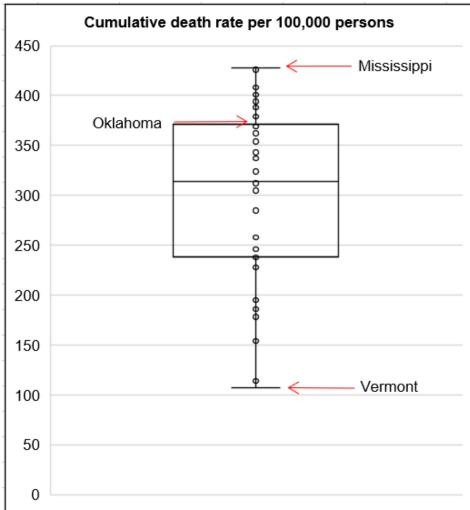


Data from CDC. Available at https://www.cdc.gov/covid-data-tracker/index.html: Data as of August 29, 2022

NOTE: Totals per 100,000 people in the last 7 days are calculated as the 7-day moving average of new cases or deaths (July 19, 2022 + 6 preceding days divided by 7) per 100,000 people using the U.S. Census Bureau, 2019.

Cumulative incidence and cumulative death rate of reported COVID-19 cases





Interpretation: Oklahoma has cumulative incidence rate that is **between the 50**th **and 75**th **percentile** of the US and cumulative death rate that is **above the 75**th **percentile** for the US.

Data from CDC. Available at https://www.cdc.gov/covid-data-tracker/index.html Data as of August 30, 2022

OKLAHOMA EXCESS DEATH ANALYSIS

- indicates observed count above threshold
 Predicted number of deaths from all causes
 average expected number of deaths
 upper bound threshold for excess deaths
- Weekly number of deaths (from all causes)

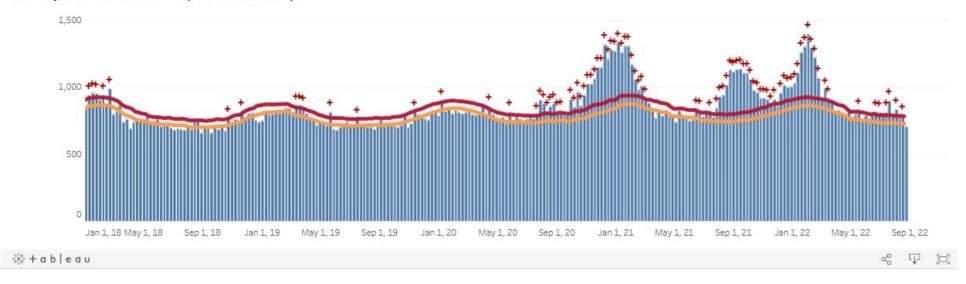


Figure notes: Contains data up to the week-ending date of August 20, 2022. Data in recent weeks are incomplete. Only 60% of the death records are submitted to NCHS within 10 days of the date of death, and completeness varies by jurisdiction.

Source: CDC, National Center for Health Statistics, https://www.cdc.gov/nchs/nvss/vsrr/covid19/excess deaths.htm#dashboard, accessed August 31, 2022

COVID-19 LONG TERM CARE FACILITY CASES, Week Ending 8/14/22

Provider Name	County	Current Census	Resident Cases	Staff Cases
ACCEL AT CRYSTAL PARK	Oklahoma	**	**	**
ADA CARE CENTER	Pontotoc	44	2	0
AMBASSADOR MANOR NURSING CENTER	Tulsa	111	0	2
ANADARKO NURSING & REHAB	Caddo	68	0	0
ANTLERS MANOR	Pushmataha	34	0	0
ARBOR VILLAGE	Creek	68	0	2
ARTESIAN HOME	Murray	42	12	5
ASCENSION LIVING VIA CHRISTI VILLAGE PONCA CITY	Kay	53	26	7
ASPEN HEALTH AND REHAB	Tulsa	84	0	0
ATOKA MANOR	Atoka	35	0	1
AYERS NURSING HOME	Kiowa	61	0	0
BALLARD NURSING CENTER	Pontotoc	48	3	0
BAPTIST VILLAGE OF HUGO	Choctaw	49	0	0
BAPTIST VILLAGE OF OKLAHOMA CITY	Oklahoma	85	2	2
BAPTIST VILLAGE OF OWASSO	Tulsa	60	0	1
BARNSDALL NURSING HOME	Osage	29	0	0
BARTLESVILLE HEALTH AND REHABILITATION COMMUNITY	Washington	68	1	2
BEACON RIDGE	Creek	50	3	1
BEADLES NURSING HOME	Woods	53	0	0
BEARE MANOR	Pittsburg	32	0	0
BEAVER COUNTY NURSING HOME	Beaver	39	0	0
BELL AVENUE NURSING CENTER	Beckham	42	0	1
BELLEVUE HEALTH & REHABILITATION CENTER	Oklahoma	148	4	7
BETTY ANN NURSING CENTER	Delaware	50	0	0
BINGER NURSING AND REHABILITATION	Caddo	37	4	2
BLUE RIVER HEALTHCARE, INC	Johnston	44	0	0
BOYCE MANOR NURSING HOME	Hughes	44	0	0
BRADFORD VILLAGE HEALTHCARE CENTER	Oklahoma	89	2	3
BRENTWOOD EXTENDED CARE & REHAB	Muskogee	52	0	0
BROADWAY LIVING CENTER	Cleveland	83	12	6
BROADWAY MANOR NURSING HOME	Muskogee	69	0	0
BROKEN ARROW NURSING HOME, INC	Tulsa	64	0	0
BROKEN BOW NURSING HOME	McCurtain	58	0	0
BROOKSIDE NURSING CENTER	Marshall	47	0	0
BROOKWOOD SKILLED NURSING AND THERAPY	Oklahoma	117	0	1
BURFORD MANOR	Murray	**	**	**

Provider Name	County	Current Census	Resident Cases	Staff Cases
CALERA MANOR	Bryan	64	9	5
CALLAWAY NURSING HOME	Murray	45*	0*	0*
CAPITOL HILL SKILLED NURSING AND THERAPY	Oklahoma	58	0	1
CARNEGIE NURSING HOME, INC.	Caddo	28	0	0
CEARU MEDICAL RESORT	Tulsa	64	0	1
CEDAR CREST MANOR	Comanche	64	6	4
CEDARCREST CARE CENTER	Tulsa	58	0	0
CHANDLER THERAPY & LIVING CENTER LLC	Lincoln	33*	0*	0*
CHECOTAH NURSING CENTER	McIntosh	42	0	0
CHEROKEE COUNTY NURSING CENTER	Cherokee	98	1	0
CHICKASHA NURSING CENTER, INC	Grady	34	0	0
CHOCTAW NATION NURSING HOME	Pushmataha	28	0	0
CIMARRON NURSING CENTER	Kingfisher	56	0	0
CIMARRON POINTE CARE CENTER	Creek	32	0	2
CLAREMORE SKILLED NURSING AND THERAPY	Rogers	76	0	0
CLEVELAND MANOR NURSING HOME	Pawnee	48	0	2
CLINTON THERAPY & LIVING CENTER	Custer	35	0	0
COLONIAL MANOR II	Harmon	36	0	0
COLONIAL MANOR NURSING HOME, INC	Tulsa	50	0	1
COLONIAL PARK MANOR	Okfuskee	67	0	1
COLONIAL TERRACE CARE CENTER	Mayes	50	0	0
COMMUNITY HEALTH CARE OF GORE	Sequoyah	44	1	0
COMMUNITY HEALTH CENTER	Grant	36	18	8
CORDELL CHRISTIAN HOME	Washita	45	0	0
CORN HERITAGE VILLAGE AND REHAB	Washita	78	0	0
CORN HERITAGE VILLAGE AND REHAB OF WEATHERFORD	Custer	62	3	0
COTTONWOOD CREEK SKILLED NURSING & THERAPY	Grady	68	0	0
COUNTRY CLUB CARE NURSING AND REHABILITATION	Stephens	55	0	1
COUNTRYSIDE ESTATES	Muskogee	72	0	3
COVENANT LIVING AT INVERNESS	Creek	25	0	0
COWETA MANOR NURSING HOME	Wagoner	68	3	1
CROSS TIMBERS NURSING AND REHABILITATION	Oklahoma	78	0	1
DR W F & MADA DUNAWAY MANOR	Texas	*	0*	0*
DRUMRIGHT NURSING HOME	Creek	42	0	0
EASTGATE VILLAGE RETIREMENT CENTER	Muskogee	72	0	0
EASTWOOD MANOR	Ottawa	*	0*	0*
EDMOND HEALTH CARE CENTER	Oklahoma	83	0	0
EL RENO POST-ACUTE REHABILITATION CENTER	Canadian	41	3	3

Provider Name	County	Current Census	Resident Cases	Staff Cases
ELK CITY NURSING AND REHABILITATION CENTER	Beckham	55	0	0
ELK CROSSING	Stephens	74	0	0
ELMBROOK HOME	Carter	67	0	1
ELMWOOD MANOR NURSING HOME	Seminole	36	0	0
EMERALD CARE CENTER CLAREMORE	Rogers	103*	0*	0*
EMERALD CARE CENTER MIDWEST	Oklahoma	**	**	**
EMERALD CARE CENTER SOUTHWEST LLC	Oklahoma	51*	0*	0*
EMERALD CARE CENTER TULSA	Tulsa	56	1	0
ENGLISH VILLAGE SKILLED NURSING AND THERAPY	Jackson	65	0	2
ENID SENIOR CARE	Garfield	56	0	0
EPWORTH VILLA HEALTH SERVICES	Oklahoma	62	0	2
EUFAULA MANOR NURSING AND REHABILITATION CENTER	McIntosh	51	0	0
FAIRFAX MANOR	Osage	23	0	0
FAIRMONT SKILLED NURSING AND THERAPY	Oklahoma	99	0	0
FAIRVIEW FELLOWSHIP HOME FOR SENIOR CITIZENS, INC	Major	65	0	0
FAMILY CARE CENTER OF KINGSTON	Marshall	33	1	1
FIRST SHAMROCK CARE CENTER	Kingfisher	40	1	0
FOREST HILLS CARE AND REHABILITATION CENTER	Tulsa	0	4	1
FORREST MANOR NURSING CENTER	Washington	63	0	0
FORT GIBSON NURSING HOME	Muskogee	46	0	0
FOUNTAIN VIEW MANOR, INC	Okmulgee	75	0	0
FOUR SEASONS REHABILITATION & CARE	Bryan	49	2	1
FRANCISCAN VILLA	Tulsa	84	0	0
GARLAND ROAD NURSING & REHAB CENTER	Garfield	100	3	0
GLENHAVEN RETIREMENT VILLAGE	Grady	49	1	1
GLENWOOD SKILLED NURSING AND THERAPY	Tulsa	79	3	2
GOLDEN AGE NURSING HOME OF GUTHRIE, LLC	Logan	99	0	1
GOLDEN OAKS VILLAGE	Garfield	64	0	2
GRACE SKILLED AND NURSING THERAPY NORMAN	Cleveland	106	2	1
GRACE SKILLED NURSING AND THERAPY JENKS	Tulsa	116	0	0
GRACEWOOD HEALTH & REHAB	Tulsa	56	0	0
GRAN GRANS PLACE	Canadian	32	0	1
GRAND LAKE VILLA	Delaware	50	0	0
GREEN COUNTRY CARE CENTER	Tulsa	81	0	0
GREENBRIER NURSING HOME	Garfield	98	0	0
GREGSTON NURSING HOME, INC.	Stephens	58	0	1
GROVE NURSING CENTER	Delaware	52	0	0
HARRAH NURSING CENTER	Oklahoma	65	0	0

Provider Name	County	Current Census	Resident Cases	Staff Cases
HASKELL CARE CENTER	Muskogee	37	1	1
HASKELL COUNTY NURSING CENTER, INC	Haskell	48	0	2
HEARTSWORTH CENTER FOR NURSING & REHABILITATION	Craig	63	11	2
HEAVENER NURSING & REHAB	Le Flore	71	0	0
HENNESSEY NURSING & REHAB	Kingfisher	33	7	1
HENRYETTA COMMUNITY SKILLED HEALTHCARE & REHAB	Okmulgee	26	12	7
HENSLEY NURSING & REHAB	Beckham	31	0	0
HERITAGE AT BRANDON PLACE HEALTH & REHABILITATION	Oklahoma	79	0	1
HERITAGE HILLS LIVING & REHABILITATION CENTER	Pittsburg	N/A	0	0
HERITAGE MANOR	Oklahoma	53	0	0
HERITAGE PARK	Oklahoma	48	0	0
HERITAGE SKILLED NURSING AND THERAPY	Pottawatomie	65	0	0
HERITAGE VILLA NURSING CENTER	Washington	60	0	0
HERITAGE VILLAGE NURSING HOME	Hughes	60	1	0
HIGHER CALL NURSING CENTER	Ottawa	*	*	*
HIGHLAND PARK HEALTH CARE	Okmulgee	63	0	1
HILL NURSING HOME, INC.	McCurtain	42	0	0
HILLCREST MANOR NURSING CENTER	Kay	43	0	0
HOBART NURSING & REHAB	Kiowa	36	0	0
HOLIDAY HEIGHTS HEALTHCARE	Cleveland	46	0	0
HOMESTEAD OF HUGO	Choctaw	51	0	1
IGNITE MEDICAL RESORT ADAMS PARC	Washington	53	0	0
IGNITE MEDICAL RESORT NORMAN, LLC	Cleveland	39	0	0
IGNITE MEDICAL RESORT OKC, LLC	Oklahoma	64	0	0
JAN FRANCES CARE CENTER	Pontotoc	45	0	0
KINGWOOD SKILLED NURSING AND THERAPY	Oklahoma	63	0	0
LAKE COUNTRY NURSING CENTER	Love	49	3	0
LAKELAND MANOR, INC	Carter	43	0	0
LAKEVIEW NURSING & REHAB	McIntosh	47	0	0
LANDMARK OF MIDWEST CITY REHABILITATION AND NURSIN	Oklahoma	60	0	0
LANE NURSING & VENTILATOR CARE	Rogers	39	0	0
LATIMER NURSING HOME	Latimer	24	0	0
LEISURE VILLAGE HEALTH CARE CENTER	Tulsa	82	0	0
LEXINGTON NURSING HOME, INC.	Cleveland	50	0	0
LINDSAY NURSING & REHAB	Garvin	39	0	2
LINWOOD VILLAGE NURSING & RETIREMENT APTS	Payne	38	0	0
MAGNOLIA CREEK SKILLED NURSING AND THERAPY	Jackson	83	0	1
MANGUM SKILLED NURSING AND THERAPY	Greer	40	0	0

Provider Name	County	Current Census	Resident Cases	Staff Cases
MAPLE HEALTHCARE AND REHAB	Ottawa	22	0	0
MAPLE LAWN NURSING AND REHABILITATION	Blaine	38	0	0
MAPLEWOOD CARE CENTER	Tulsa	94	0	0
MARLOW NURSING & REHAB	Stephens	30	0	1
MCALESTER NURSING & REHAB	Pittsburg	42	0	1
MCLOUD NURSING CENTER	Pottawatomie	45	1	3
MCMAHON-TOMLINSON NURSING CENTER	Comanche	80	20	9
MEADOWBROOK NURSING CENTER	Mayes	29	0	0
MEADOWLAKE ESTATES	Cleveland	114	0	0
MEDICAL PARK WEST REHABILITATION & SKILLED CARE	Cleveland	87	0	0
MEDICALODGES DEWEY	Washington	40	0	0
MEEKER NURSING CENTER	Lincoln	38	0	0
MEMORIAL HEIGHTS NURSING CENTER	McCurtain	52	0	2
MEMORIAL NURSING CENTER	Tillman	19	0	0
MEMORY CARE CENTER AT EMERALD	Rogers	*	0*	0*
MERIDIAN NURSING HOME	Stephens	32	0	0
MIAMI NURSING CENTER, LLC	Ottawa	*	0*	0*
MID-DEL SKILLED NURSING AND THERAPY	Oklahoma	43	0	0
MITCHELL MANOR	Pittsburg	65	0	4
MONROE MANOR	Delaware	42	1	4
MONTEREAU, INC	Tulsa	65	0	1
MONTEVISTA REHABILITATION AND SKILLED CARE	Comanche	95	0	2
MOORELAND HERITAGE MANOR	Woodward	26	0	0
MUSCOGEE (CREEK) NATION SKILLED NURSING FACILITY	Okmulgee	*	0*	0*
MUSKOGEE NURSING CENTER	Muskogee	34	0	0
NEW HOPE RETIREMENT & CARE CENTER	Pittsburg	38	0	0
NOBLE HEALTH CARE CENTER	Cleveland	81	0	2
NORTH COUNTY CENTER FOR NURSING AND REHABILITATION	Tulsa	37	3	2
NORTH WINDS LIVING CENTER	Oklahoma	25	0	0
NORTHWEST NURSING CENTER	Oklahoma	60	0	0
NOWATA NURSING CENTER	Nowata	30	0	0
OAK HILLS LIVING CENTER	Oklahoma	93	0	2
OAKRIDGE NURSING CENTER	Bryan	51	0	0
OK VETERANS CENTER, TALIHINA	Latimer	*	*	*
OKEMAH CARE CENTER	Okfuskee	41	0	0
OKLAHOMA MEMORY CARE INSTITUTE	Tulsa	21	2	4
OSAGE NURSING HOME, LLC	Nowata	27	0	0
PARC PLACE MEDICAL RESORT	Oklahoma	22	0	0

Provider Name	County	Current Census	Resident Cases	Staff Cases
PARK PLACE HEALTHCARE AND REHAB	Oklahoma	28**	0**	2**
PARKHILL NORTH NURSING HOME	Mayes	38	0	0
PARKLAND MANOR LIVING CENTER	Lincoln	23	0	0
PAULS VALLEY CARE CENTER	Garvin	22	0	0
PERRY GREEN VALLEY NURSING CENTER, LLC	Noble	45	0	1
PLEASANT VALLEY HEALTH CARE CENTER	Muskogee	78	0	0
POCOLA HEALTH AND REHAB	Le Flore	46	0	1
PONCA CITY NURSING & REHABILITATION CENTER	Kay	72	1	1
PURCELL CARE CENTER	McClain	34	0	0
QUAIL RIDGE LIVING CENTER, INC	Delaware	77*	0*	0*
RAINBOW HEALTH CARE COMMUNITY AND RAINBOW ASSISTED	Creek	74	3	5
RAINBOW TERRACE CARE CENTER	Okfuskee	28	0	0
RANCH TERRACE NURSING HOME	Creek	*	0*	0*
RANCHWOOD NURSING CENTER	Canadian	126	7	2
RIVER OAKS SKILLED NURSING AND THERAPY	Canadian	79	0	0
RIVER VALLEY SKILLED NURSING AND THERAPY	Custer	62	0	1
RIVERSIDE HEALTH SERVICES	Le Flore	34	0	0
ROLLING HILLS CARE CENTER	Rogers	48	0	0
RUTH WILSON HURLEY MANOR	Coal	37	0	0
SAINT SIMEONS EPISCOPAL HOME	Tulsa	138	10	2
SAND SPRINGS NURSING AND REHABILITATION	Tulsa	56	0	0
SEILING NURSING CENTER	Dewey	23	0	0
SEMINOLE CARE AND REHABILITATION CENTER	Seminole	83	0	0
SEMINOLE PIONEER NURSING HOME	Seminole	36	0	0
SENIOR SUITES HEALTHCARE	Tulsa	70*	0*	0*
SENIOR VILLAGE HEALTHCARE	McClain	39	0	0
SEQUOYAH EAST NURSING CENTER, LLC	Sequoyah	49**	0**	1**
SEQUOYAH MANOR, LLC	Sequoyah	55	0	1
SEQUOYAH POINTE LIVING CENTER	Tulsa	49	0	0
SEQUOYAH POINTE SKILLED NURSING AND THERAPY	Cherokee	53	0	0
SHADY REST CARE CENTER	Mayes	42*	0*	0*
SHANOAN SPRINGS NURSING AND REHABILITATION	Grady	53	0	1
SHARE MEDICAL CENTER	Woods	32	0	0
SHATTUCK NURSING CENTER	Ellis	37	1	0
SHAWN MANOR NURSING HOME	Kay	32	0	2
SHAWNEE CARE CENTER	Pottawatomie	59	1	0
SHAWNEE COLONIAL ESTATES NURSING HOME	Pottawatomie	75	0	3
SHERWOOD MANOR NURSING HOME	Tulsa	58	0	0

Provider Name	County	Current Census	Resident Cases	Staff Cases
SIENNA EXTENDED CARE & REHAB	Oklahoma	68	0	0
SKIATOOK NURSING HOME,LLC	Osage	37	0	0
SOUTH PARK EAST	Oklahoma	26	0	0
SOUTH POINTE REHABILITATION AND CARE CENTER	Oklahoma	161	6	2
SOUTHBROOK HEALTHCARE, INC	Carter	51	0	1
SOUTHERN HILLS REHABILITATION CENTER	Tulsa	*	0*	0*
SOUTHERN OAKS CARE CENTER	Pawnee	34	0	0
SOUTHERN POINTE LIVING CENTER	Bryan	41	0	0
SPANISH COVE HOUSING AUTHORITY	Canadian	43	0	1
SPIRO NURSING HOME, INC.	Le Flore	56	0	0
ST. ANN'S SKILLED NURSING AND THERAPY	Oklahoma	105	1	1
STILLWATER CREEK SKILLED NURSING AND THERAPY	Payne	71	0	1
STILWELL NURSING AND REHAB	Adair	68	0	0
STROUD HEALTH CARE CENTER SOUTH	Lincoln	50	0	0
SUMMERS HEALTHCARE, LLC	Blaine	21	0	0
SUNSET ESTATES OF PURCELL	McClain	47	0	1
TALIHINA MANOR	Le Flore	26	0	0
TEMPLE MANOR NURSING HOME	Cotton	40	0	0
THE COMMONS	Garfield	83	0	0
THE COTTAGE EXTENDED CARE	Tulsa	73	0	0
THE FOUNTAINS AT CANTERBURY	Oklahoma	*	0*	0*
THE GARDENS	Creek	51	1	2
THE GOLDEN RULE HOME	Pottawatomie	46	0	0
THE GRAND AT BETHANY SKILLED NURSING AND THERAPY	Oklahoma	98	1	3
THE HEALTH CENTER AT CONCORDIA	Oklahoma	25	0	1
THE HIGHLANDS AT OWASSO	Tulsa	90	0	0
THE KING'S DAUGHTERS & SONS NURSING HOME	Bryan	44	0	0
THE LAKES	Oklahoma	65	0	1
THE LIVING CENTER	Garfield	18	1	0
THE LODGE AT BROOKLINE	Oklahoma	42	0	0
THE OAKS HEALTHCARE CENTER	Le Flore	91	0	1
THE REGENCY SKILLED NURSING AND THERAPY	Pottawatomie	98	9	5
THE SPRINGS SKILLED NURSING AND THERAPY	Muskogee	88	0	0
THE TIMBERS SKILLED NURSING AND THERAPY	Oklahoma	97	0	0
THE VILLAGES AT SOUTHERN HILLS	Tulsa	**	**	**
THE WILSHIRE SKILLED NURSING AND THERAPY	Oklahoma	31	0	0
THE WOLFE LIVING CENTER AT SUMMIT RIDGE	Oklahoma	40	0	0
THUNDER CARE AND REHABILITATION	Cleveland	76	0	0

Provider Name	County	Current Census	Resident Cases	Staff Cases
TIDWELL LIVING CENTER	Latimer	33*	0*	0*
TOWN OF VICI NURSING HOME	Dewey	42	0	2
TRINITY WOODS, INC.	Tulsa	58	0	2
TULSA NURSING CENTER	Tulsa	89	0	0
TUSCANY VILLAGE NURSING CENTER	Oklahoma	119	0	0
TUTTLE CARE CENTER	Grady	41	2	0
24TH PLACE	Cleveland	62	0	1
UNIVERSITY PARK SKILLED NURSING AND THERAPY MEMORY	Cherokee	66	11	3
UNIVERSITY VILLAGE RETIREMENT COMMUNITY	Tulsa	65	4	0
VIAN NURSING & REHAB, LLC	Sequoyah	50	0	0
VILLAGE HEALTH CARE CENTER	Tulsa	49	0	0
WAGONER HEALTH & REHAB	Wagoner	45	0	0
WALNUT GROVE LIVING CENTER	Pittsburg	60	0	1
WARR ACRES NURSING CENTER	Oklahoma	43	1	2
WASHITA VALLEY LIVING CENTER	Garvin	36	0	0
WESTBROOK HEALTHCARE, INC	Jefferson	31	0	1
WESTERN SKILLED NURSING AND THERAPY	Harper	26	0	0
WESTHAVEN NURSING HOME	Payne	55	0	0
WEWOKA HEALTHCARE CENTER	Seminole	46	0	0
WHISPERING OAKS	Carter	*	0*	0*
WILDEWOOD SKILLED NURSING AND THERAPY	Oklahoma	62	1	1
WILKINS HEALTH & REHABILITATION COMMUNITY	Stephens	105	0	0
WILLOW CREEK HEALTH CARE	Logan	47	0	0
WILLOW HAVEN NURSING HOME	Kay	29	0	1
WILLOW PARK HEALTH CARE CENTER	Comanche	62	5	2
WILSON NURSING CENTER	Carter	26	0	0
WINDRIDGE NURSING AND REHABILITATION CENTER	Ottawa	37	1	2
WINDSOR HILLS NURSING CENTER	Oklahoma	59	0	1
WOODLANDS SKILLED NURSING AND THERAPY	Okmulgee	47	0	1
WOODVIEW HOME, INC.	Carter	37	0	1
WOODWARD SKILLED NURSING AND THERAPY	Woodward	51	1	1
YORK MANOR NURSING HOME	Muskogee	42	0	0
ZARROW POINTE	Tulsa	59	0	0

Source: Data from COVID-19 Nursing Home Data Week ending 8/14/2022

Notes: *Facility did not report data/had missing data for 1 or more weeks.

**Facility did not pass quality assurance check.

Additional data can be found at https://data.cms.gov/covid-19/covid-19-nursing-home-data

ACKNOWLEDGEMENT

The weekly report is made by possible through the efforts of county and city public health and healthcare professionals.

.....

NOTES

Every effort is made to ensure accuracy and the data is up-to-date for the time period reported.

DISCLAIMER

The purpose of publishing aggregated statistical COVID-19 data through the OSDH Dashboard, the Executive Order Report, and the Weekly Epidemiology and Surveillance Report is to support the needs of the general public in receiving important and necessary information regarding the state of the health and safety of the citizens of Oklahoma. These resources may be used only for statistical purposes and may not be used in any way that would determine the identity of any reported cases.