OKLAHOMA COVID-19 WEEKLY REPORT

Weekly Epidemiology and Surveillance Report September 4-10, 2022



PURPOSE To provide up-to-date weekly epidemiological data on COVID-19 in Oklahoma.

WEEKLY SUMMARY FOR SEPTEMBER 4 - 10, 2022

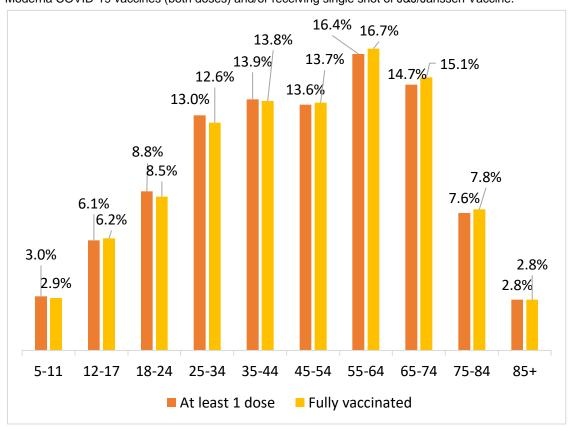
Cases ¹	
Previously Reported Cases	1,179,931
New Cases week of September 4 - 10, 2022	5,676
Total Cumulative Cases	1,186,764
Deaths	
Previously Reported Deaths	14,765
Newly Reported Deaths	19
Total Deaths	14,784

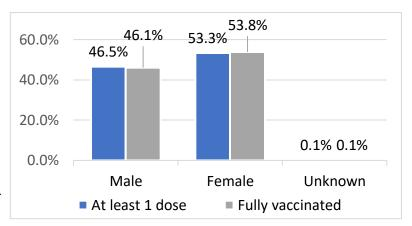
^{1.} Weekly case total is based on the number of cases with a symptom onset/specimen collection date in the given time frame. The cumulative total includes new cases as well as older cases identified as a result of delayed reported.

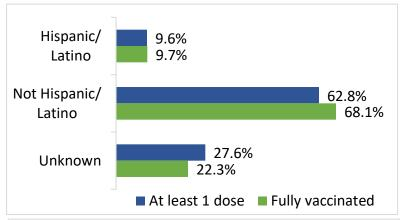
COVID- 19 VACCINE DATA BY TOTAL AND KEY METRICS¹

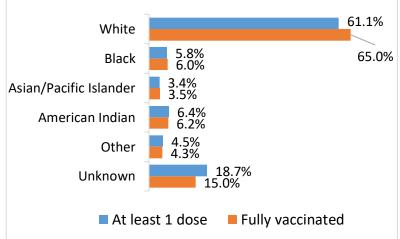
	Sep 7 – Sep 13	Total Number
Doses Administered	14,182	5,067,007
At least 1 dose ²	3,256	2,266,006
Fully vaccinated ³	2,808	1,922,974

- 1. Doses administered amount does not include doses administered by federal entities in Oklahoma.
- 2. At least one does refers to individuals (ages 5 years+) receiving Pfizer and Moderna COVID-19 vaccines and/or receiving single shot of J&J/Janssen Vaccine.
- 3. Fully vaccinated refers to individuals (ages 5 years+) fully vaccinated after receiving either Pfizer and/or Moderna COVID-19 vaccines (both doses) and/or receiving single shot of J&J/Janssen Vaccine.





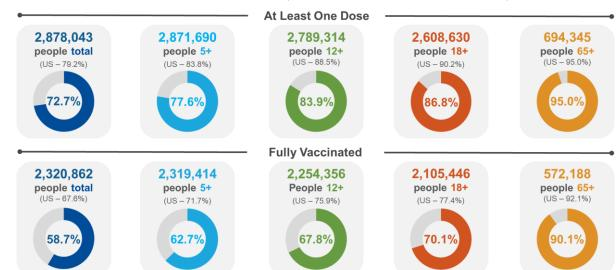




COVID-19 VACCINATIONS IN OKLAHOMA - FEDERAL AND STATE, AS OF SEPTEMBER 8, 2022

	Count*	Adult Rate per 100K
Total Doses Administered	6,204,411	189,162
Additional doses (booster/3rd) Administered	916,344	N/A

^{*}Includes state and federal administered doses.



Percent of 5+ Population with At Least 1 Dose-Oklahoma Counties

County	At Least 1 Dose (%)	County	At Least 1 Dose (%)	County	At Least 1 Dose (%)	County	At Least 1 Dose (%)	County	At Least 1 Dose (%)
Adair	60.0%	Cotton	63.5%	Jackson	68.9%	McIntosh	66.4%	Roger Mills	45.0%
Alfalfa	54.6%	Craig	72.3%	Jefferson	53.3%	Murray	56.1%	Rogers	59.9%
Atoka	44.9%	Creek	55.5%	Johnston	54.9%	Muskogee	72.2%	Seminole	68.3%
Beaver	41.4%	Custer	62.2%	Kay	55.8%	Noble	79.2%	Sequoyah	58.2%
Beckham	51.6%	Delaware	58.3%	Kingfisher	59.6%	Nowata	62.7%	Stephens	61.9%
Blaine	58.7%	Dewey	31.0%	Kiowa	64.4%	Okfuskee	57.0%	Texas	61.4%
Bryan	56.9%	Ellis	42.9%	Latimer	42.5%	Oklahoma	90.9%	Tillman	63.7%
Caddo	83.2%	Garfield	65.2%	LeFlore	50.4%	Okmulgee	53.3%	Tulsa	84.0%
Canadian	79.2%	Garvin	59.2%	Lincoln	52.2%	Osage	45.4%	Wagoner	61.6%
Carter	59.4%	Grady	50.5%	Logan	45.8%	Ottawa	52.1%	Washington	61.8%
Cherokee	72.2%	Grant	53.3%	Love	56.5%	Pawnee	63.1%	Washita	50.2%
Choctaw	45.9%	Greer	45.1%	Major	60.8%	Payne	64.1%	Woods	52.8%
Cimarron	43.9%	Harmon	62.8%	Marshall	60.1%	Pittsburg	58.5%	Woodward	47.6%
Cleveland	77.0%	Harper	54.3%	Mayes	58.4%	Pontotoc	67.7%		
Coal	51.3%	Haskell	52.2%	McClain	62.7%	Pottawatomie	67.0%		
Comanche	82.7%	Hughes	58.4%	McCurtain	47.8%	Pushmataha	44.2%		

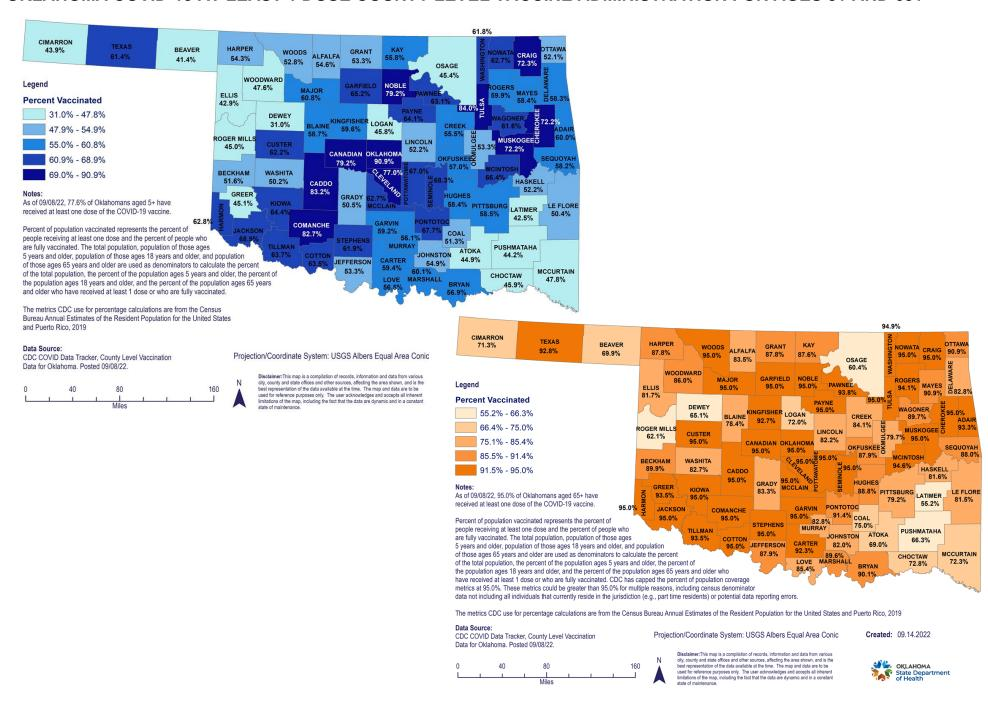
Source: CDC COVID Data Tracker – COVID-19 Vaccinations in the United States and COVID-19 Integrated County View. Posted: 9/8/2022. The CDC has moved to weekly vaccine administration update that is released on Thursdays.

STATE ADMINISTERED COVID- 19 VACCINATION DEMOGRAPHICS*

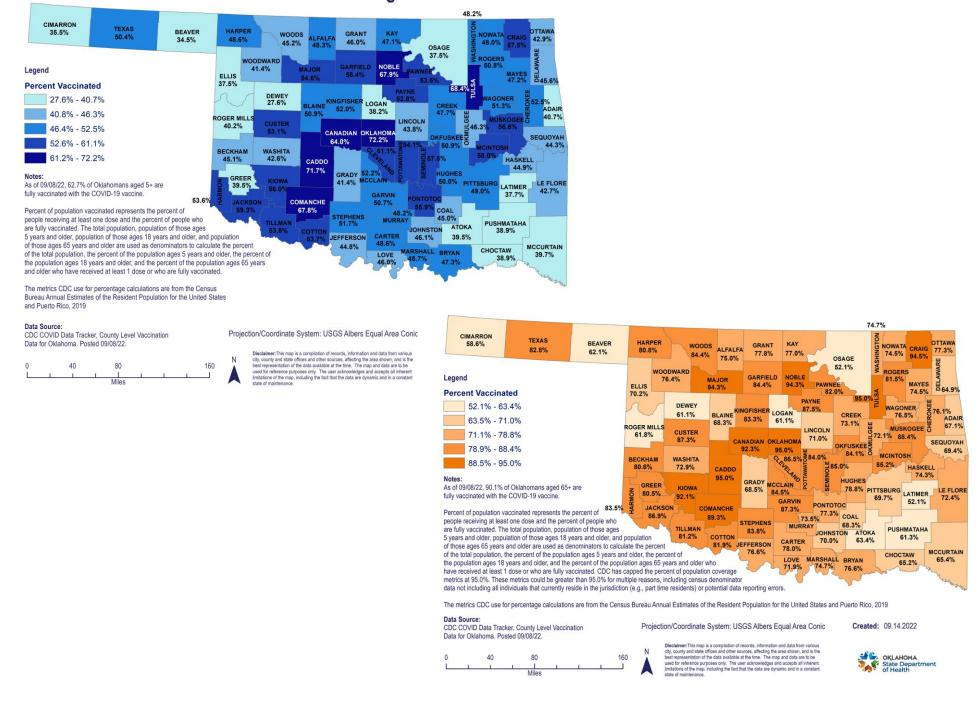
		Total Population ≥5 years of age	People who received at least 1 dose	People who are fully vaccinated
Oklahoma		3,727,267	2,266,006 (60.8%)	1,922,974 (51.6%)
Gender				
	Male	1,841,326 (49.4%)	1,054,491 (57.3%)	887,176 (48.2%)
	Female	1,885,941 (50.6%)	1,208,417 (64.1%)	1,033,844 (54.8%)
	Unknown		3,064	1,946
Age group				
	5-11	376,571 (10.1%)	69,130 (18.4%)	56,017 (14.9%)
	12-17	323,433 (8.7%)	137,497 (42.5%)	118,494 (36.6%)
	18-24	381,974 (10.2%)	199,625 (52.3%)	163,046 (42.7%)
	25-34	545,036 (14.6%)	292,922 (53.7%)	241,430 (44.3%)
	35-44	505,948 (13.6%)	314,502 (62.2%)	265,059 (52.4%)
	45-54	451,176 (12.1%)	308,015 (68.3%)	262,598 (58.2%)
	55-64	489,970 (13.1%)	371,098 (75.7%)	320,451 (65.4%)
	65-74	380,547 (10.2%)	332,983 (87.5%)	290,299 (76.3%)
	75-84	197,625 (5.3%)	171,416 (86.7%)	148,833 (75.3%)
	85+	74,987 (2.0%)	62,159 (82.9%)	52,966 (70.6%)
Race				
	White	2,889,695 (77.5%)	1,385,062 (47.9%)	1,250,333 (43.3%)
	Black	330,151 (8.9%)	131,391 (39.8%)	114,636 (34.7%)
	Asian/PI	107,435 (2.9%)	78,146 (72.7%)	68,163 (63.4%)
	American Indian	399,986 (10.7%)	145,762 (36.4%)	118,647 (29.7%)
	Other	-	101,431	82,116
	Unknown	-	424,180	289,071
Ethnicity				
-	Hispanic or Latino	403,212 (10.8%)	216,905 (53.8%)	185,797 (46.1%)
	Not Hispanic or Latino	3,324,055 (89.2%)	1,423,385 (42.8%)	1,309,360 (39.4%)
	Unknown	-	625,682	427,809

Note: Fully vaccinated refers to individuals (ages 5 years+) completing series after receiving either Pfizer and/or Moderna COVID-19 vaccines (both doses) and/or receiving single shot of J&J/Janssen Vaccine. Data Source: 1. Vintage 2020 bridged-race postcensal population estimates files contain estimates of the resident population of the United States as of April 1, 2010 - July 1, 2020 (based on the 2010 census). Released by the National Center for Health Statistics (NCHS) 2. Vaccination Reporting Specification (CVRS) Dataset - Oklahoma State Immunization Information System (OSIIS); Data reflect information entered as of 11:59PM 9/13/2022. *Data does not include doses administered by federal entities in Oklahoma.

OKLAHOMA COVID-19 AT LEAST 1 DOSE COUNTY LEVEL VACCINE ADMINISTRATION FOR AGES 5+ AND 65+

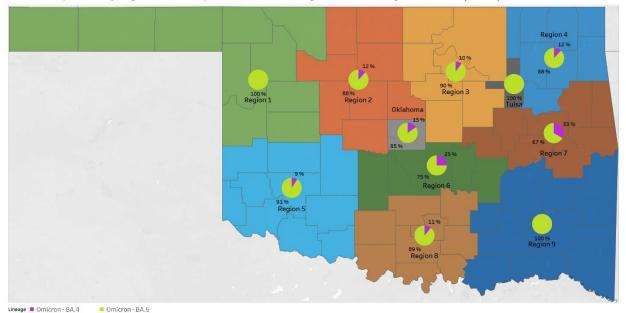


OKLAHOMA COVID-19 FULLY VACCINATED COUNTY LEVEL VACCINE ADMINISTRATION FOR AGES 5+ AND 65+

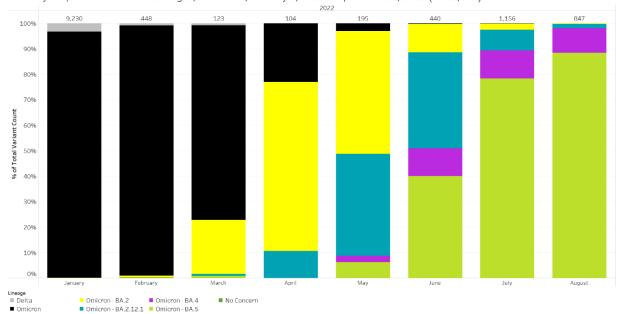


COVID-19 VARIANT STRAINS SEQUENCED*

Variant Proportions by Region, Dates of Specimen Collection: August 21, 2022 - August 30, 2022, (N=198):



Monthly Proportion of Variant Lineages, Oklahoma, January 1, 2022 - September 12, 2022 (N=12,543)

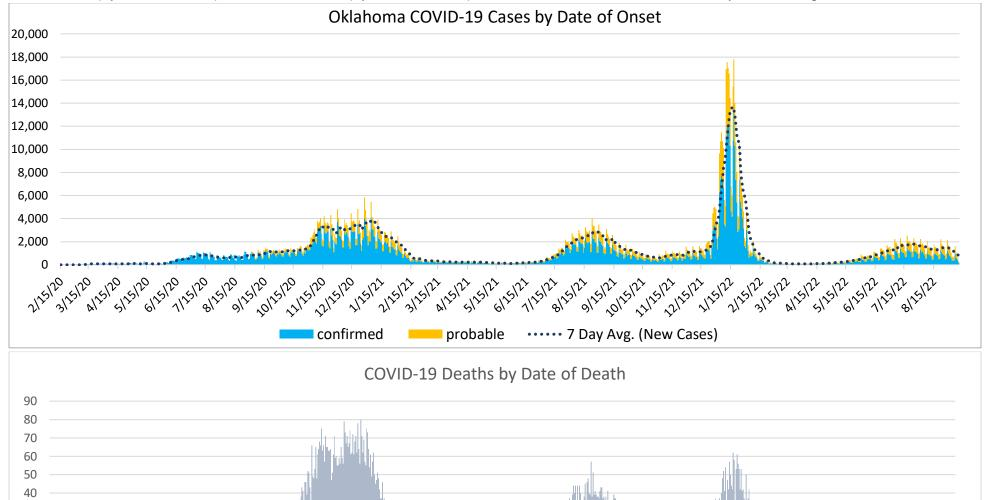


Note: Data presented represent samples sequenced by the Oklahoma Public Health Lab (PHL) or other Reference Labs that reported the results to the OSDH. The PHL sequences all samples which are received and that meet necessary sample collection and specimen quality requirements. As additional samples are sequenced, these percentages may change.

CASES AND DEATHS

30 20 10

New cases (by date of onset) and new deaths (by date of death) of COVID-19 in Oklahoma, February 2020 - August 2022



Please note the different axes for new cases (top—from 0 to 20,000 for new cases) and new deaths (bottom—from 0 to 90 for new deaths).

■ Previously Reported

■ Newly Reported

DEMOGRAPHIC INFORMATION FOR 2022 CASES AS OF SEPTEMBER 14, 2022

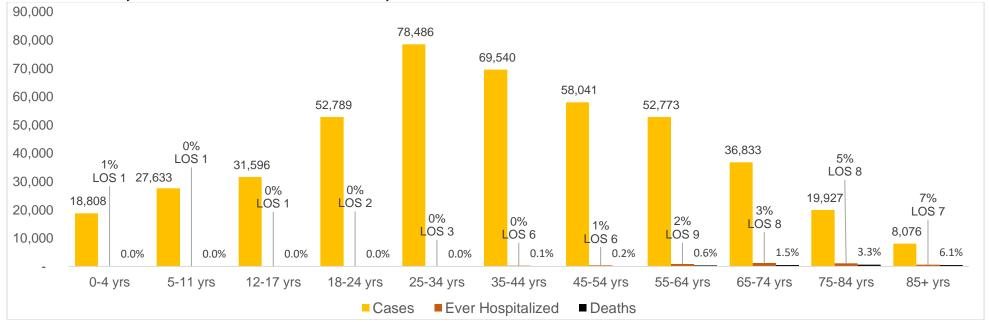
	Case			aths	2022	2022	
	count	(%) ¹	cour	nt (%) ¹	Incidence Rate ²	Mortality Rate	
Oklahoma	454,5	454,551		210	11,418.6	55.5	
Gender							
Male	198,560	(43.7)	1,236	(55.9)	10,073.1	62.7	
Female	255,991	(56.3)	974	(44.1)	12,738.4	48.5	
Unknown	0	(0.0)	0	(0.0)			
Age group							
Under 1- 4	18,808	(4.1)	3	(0.1)	7,418.9	1.2	
5-11	27,633	(6.1)	1	(0.0)	7,338.1	0.3	
12-17	31,596	(7.0)	0	(0.0)	9,768.9	0.0	
18-24	52,789	(11.6)	4	(0.2)	13,820.1	1.0	
25-34	78,486	(17.3)	16	(0.7)	14,400.1	2.9	
35-44	69,540	(15.3)	56	(2.5)	13,744.5	11.1	
45-54	58,041	(12.8)	128	(5.8)	12,864.4	28.4	
55-64	52,773	(11.6)	322	(14.6)	10,770.7	65.7	
65-74	36,833	(8.1)	535	(24.2)	9,679.0	140.6	
75-84	19,927	(4.4)	656	(29.7)	10,083.2	331.9	
85+	8,076	(1.8)	489	(22.1)	10,769.9	652.1	
Unknown	49	(0.0)	0	(0.0)			
Race							
American Indian or Alaska Native	55,432	(12.2)	110	(5.0)	14,505.1	28.8	
Asian or Pacific Islander	6,560	(1.4)	14	(0.6)	6,234.7	13.3	
Black or African American	27,049	(6.0)	107	(4.8)	8,719.6	34.5	
At Least 2 or More Races	1,019	(0.2)	1	(0.0)	395.9	0.4	
White	220,702	(48.6)	1,326	(60.0)	7,543.3	45.3	
Unknown/Other	143,789	(31.6)	652	(29.5)			
Ethnicity		-		-			
Hispanic or Latino	27,281	(6.0)	52	(2.4)	6,029.1	11.5	
Not Hispanic or Latino	243,585	(53.6)	1,167	(52.8)	6,903.8	33.1	
Unknown/Other	183,685	(40.4)	991	(44.8)			

^{1.} Percentages may not add up to 100 due to rounding. 2. Rate per 100,000 population based on 2020 Census Population data.

NEW CASES FOR WEEK OF SEPTEMBER 4-10, AND HOSPITALIZATIONS AND DEATHS OCCURRING IN THE PAST 90 DAYS

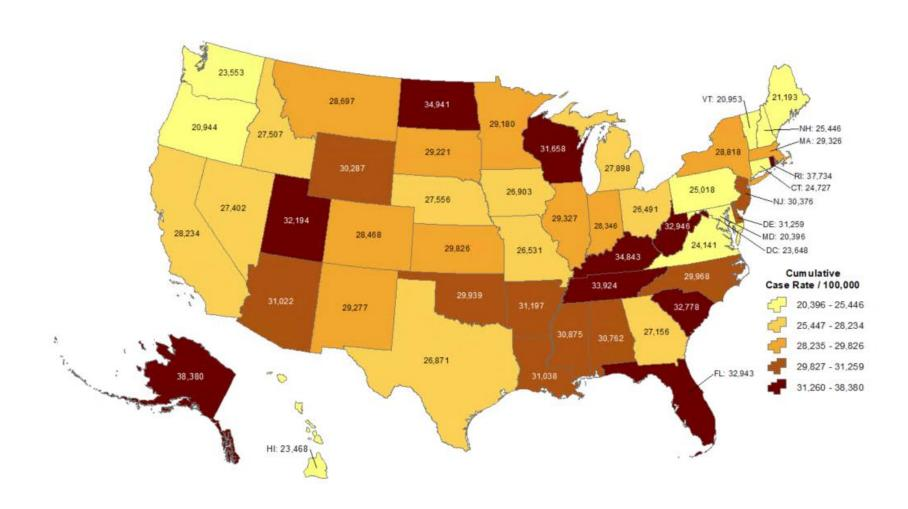
Age group	Percentage of Population Fully Vaccinated	New Cases (%)	Hospitalizations Admitted in the Past 90 Days (%)	Deaths Occurring in the Past 90 Days (%)
Under 1- 4	-	283 (5.0%)	55 (5.1%)	1 (0.4%)
5-11	14.9%	276 (4.9%)	17 (1.6%)	0 (0.0%)
12-17	36.6%	483 (8.5%)	7 (0.6%)	0 (0.0%)
18-24	42.7%	583 (10.3%)	15 (1.4%)	0 (0.0%)
25-34	44.3%	809 (14.3%)	32 (2.9%)	0 (0.0%)
35-44	52.4%	792 (14.0%)	44 (4.0%)	5 (2.2%)
45-54	58.2%	696 (12.3%)	85 (7.8%)	10 (4.4%)
55-64	65.4%	647 (11.4%)	157 (14.4%)	24 (10.7%)
65-74	76.3%	616 (10.9%)	242 (22.3%)	35 (15.6%)
75-84	75.3%	372 (6.6%)	252 (23.2%)	75 (33.3%)
85+	70.6%	118 (2.1%)	181 (16.7%)	75 (33.3%)
Unknown	-	1 (0.0%)	0 (0.0%)	0 (0.0%)

2022 CASES, PERCENT HOSPITALIZED, AVERAGE LENGTH OF STAY AND DEATHS BY AGE GROUP



OKLAHOMA IN COMPARISON Cumulative incidence of reported COVID-19 cases

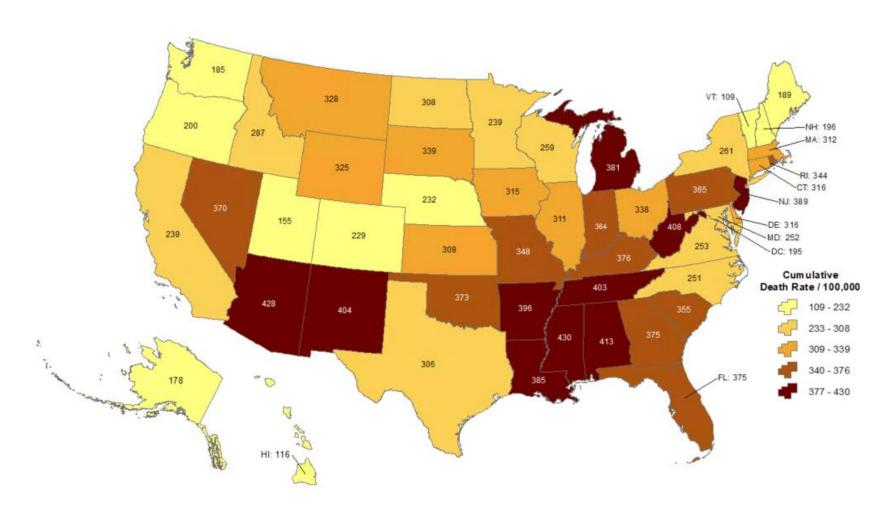
Oklahoma ranks **20** (out of all States and DC) in the cumulative incidence (per 100,000 persons) of reported COVID-19 cases in the US.



Data from CDC. Available at https://www.cdc.gov/covid-data-tracker/index.html Data as of September 12, 2022

Cumulative death rate of reported COVID-19 cases

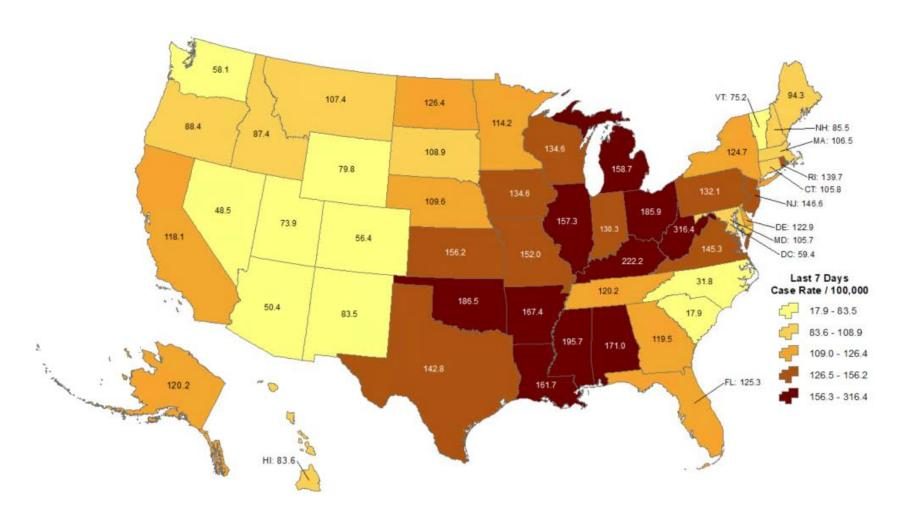
Oklahoma ranks 14 (out of all States and DC) in the cumulative death rate (per 100,000 persons) of reported COVID-19 cases in the US.



Data from CDC. Available at https://www.cdc.gov/covid-data-tracker/index.html Data as of September 12, 2022

Cumulative incidence of reported COVID-19 cases in last 7 days

Oklahoma ranks 4 (out of all States and DC) in the cumulative incidence (per 100,000 persons) of reported COVID-19 cases in the last 7 days.

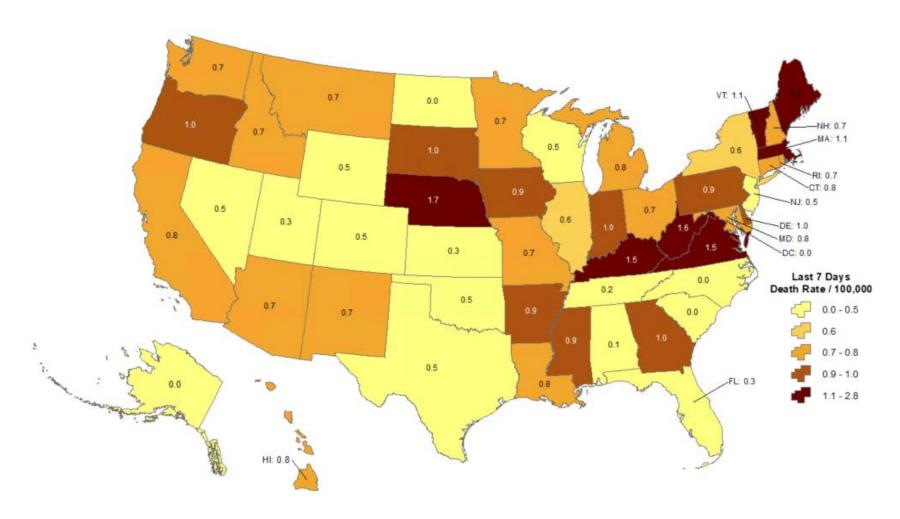


Data from CDC. Available at https://www.cdc.gov/covid-data-tracker/index.html Data as of September 12, 2022

NOTE: Totals per 100,000 people in the last 7 days are calculated as the 7-day moving average of new cases or deaths (July 19, 2022 + 6 preceding days divided by 7) per 100,000 people using the U.S. Census Bureau, 2019.

Cumulative death rate of reported COVID-19 cases in last 7 days

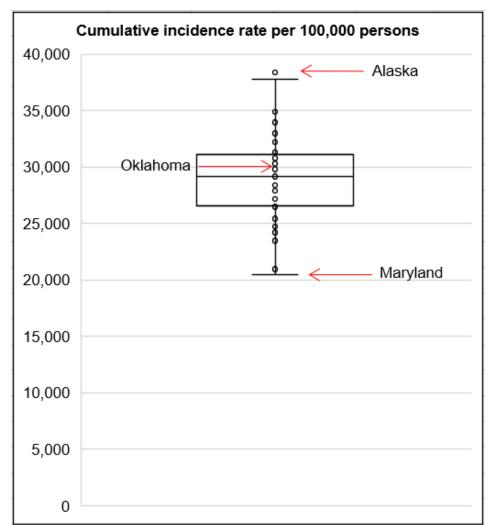
Oklahoma ranks **35** (out of all States and DC) in the cumulative death rate (per 100,000 persons) of reported COVID-19 cases in the last 7 days.

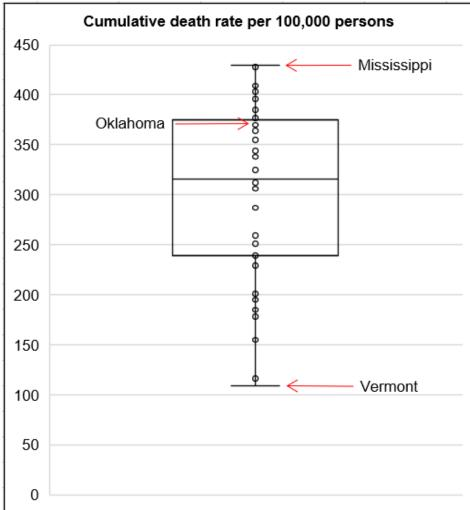


Data from CDC. Available at https://www.cdc.gov/covid-data-tracker/index.html: Data as of September 12, 2022

NOTE: Totals per 100,000 people in the last 7 days are calculated as the 7-day moving average of new cases or deaths (July 19, 2022 + 6 preceding days divided by 7) per 100,000 people using the U.S. Census Bureau, 2019.

Cumulative incidence and cumulative death rate of reported COVID-19 cases





Interpretation: Oklahoma has cumulative incidence rate that is **between the 50th and 75th percentile** of the US and cumulative death rate that is **just below the 75th percentile** for the US.

Data from CDC. Available at https://www.cdc.gov/covid-data-tracker/index.html Data as of Septemer 13, 2022

OKLAHOMA EXCESS DEATH ANALYSIS

- + indicates observed count above threshold
- Predicted number of deaths from all causes
- average expected number of deaths
- upper bound threshold for excess deaths

Weekly number of deaths (from all causes)



Figure notes: Contains data up to the week-ending date of September 3, 2022. Data in recent weeks are incomplete. Only 60% of the death records are submitted to NCHS within 10 days of the date of death, and completeness varies by jurisdiction.

Source: CDC, National Center for Health Statistics, https://www.cdc.gov/nchs/nvss/vsrr/covid19/excess deaths.htm#dashboard, accessed September 14, 2022

COVID-19 LONG TERM CARE FACILITY CASES, Week Ending 8/28/22

Provider Name	County	Current Census	Resident Cases	Staff Cases
ACCEL AT CRYSTAL PARK	Oklahoma	46	0	0
ADA CARE CENTER	Pontotoc	43	7	7
AMBASSADOR MANOR NURSING CENTER	Tulsa	105	1	0
ANADARKO NURSING & REHAB	Caddo	68	0	0
ANTLERS MANOR	Pushmataha	36	0	0
ARBOR VILLAGE	Creek	68	0	0
ARTESIAN HOME	Murray	37	0	1
ASCENSION LIVING VIA CHRISTI VILLAGE PONCA CITY	Kay	**	**	**
ASPEN HEALTH AND REHAB	Tulsa	86*	0*	0*
ATOKA MANOR	Atoka	35	0	0
AYERS NURSING HOME	Kiowa	64	0	0
BALLARD NURSING CENTER	Pontotoc	46	0	0
BAPTIST VILLAGE OF OKLAHOMA CITY	Oklahoma	83	0	0
BAPTIST VILLAGE OF OWASSO	Tulsa	56	1	1
BARNSDALL NURSING HOME	Osage	29	0	0
BARTLESVILLE HEALTH AND REHABILITATION COMMUNITY	Washington	68	0	1
BEACON RIDGE	Creek	49	0	1
BEADLES NURSING HOME	Woods	53	0	1
BEARE MANOR	Pittsburg	32	4	0
BEAVER COUNTY NURSING HOME	Beaver	41	0	1
BELL AVENUE NURSING CENTER	Beckham	38	0	0
BELLEVUE HEALTH & REHABILITATION CENTER	Oklahoma	137	2	1
BETTY ANN NURSING CENTER	Delaware	50	0	1
BINGER NURSING AND REHABILITATION	Caddo	38	0	0
BLUE RIVER HEALTHCARE, INC	Johnston	44	0	2
BOYCE MANOR NURSING HOME	Hughes	44	0	0
BRADFORD VILLAGE HEALTHCARE CENTER	Oklahoma	89	0	0
BRENTWOOD EXTENDED CARE & REHAB	Muskogee	52*	0*	0*
BROADWAY LIVING CENTER	Cleveland	82	5	0
BROADWAY MANOR NURSING HOME	Muskogee	66	0	0
BROKEN ARROW NURSING HOME, INC	Tulsa	64	0	0
BROKEN BOW NURSING HOME	McCurtain	62	0	1
BROOKSIDE NURSING CENTER	Marshall	45	0	0
BROOKWOOD SKILLED NURSING AND THERAPY	Oklahoma	113	3	1
BURFORD MANOR	Murray	51*	0*	0*
CALERA MANOR	Bryan	69	0	0
CALLAWAY NURSING HOME	Murray	43*	0*	0*

Provider Name	County	Current Census	Resident Cases	Staff Cases
CAPITOL HILL SKILLED NURSING AND THERAPY	Oklahoma	54	0	1
CARNEGIE NURSING HOME, INC.	Caddo	28	0	0
CEARU MEDICAL RESORT	Tulsa	79	0	0
CEDAR CREST MANOR	Comanche	63	1	2
CEDARCREST CARE CENTER	Tulsa	57	0	0
CHANDLER THERAPY & LIVING CENTER LLC	Lincoln	35	0	0
CHECOTAH NURSING CENTER	McIntosh	41	0	0
CHEROKEE COUNTY NURSING CENTER	Cherokee	96	3	0
CHICKASHA NURSING CENTER, INC	Grady	35	0	0
CHOCTAW NATION NURSING HOME	Pushmataha	26	2	1
CIMARRON NURSING CENTER	Kingfisher	56	0	0
CIMARRON POINTE CARE CENTER	Creek	30	0	0
CLAREMORE SKILLED NURSING AND THERAPY	Rogers	72	0	0
CLEVELAND MANOR NURSING HOME	Pawnee	49	0	0
CLINTON THERAPY & LIVING CENTER	Custer	36	0	1
COLONIAL MANOR II	Harmon	37	0	0
COLONIAL MANOR NURSING HOME	Tulsa	50	0	0
COLONIAL PARK MANOR	Okfuskee	66	0	1
COLONIAL TERRACE CARE CENTER	Mayes	50	0	0
COMMUNITY HEALTH CARE OF GORE	Sequoyah	45	0	0
COMMUNITY HEALTH CENTER	Grant	36	0	0
CORDELL CHRISTIAN HOME	Washita	45	0	0
CORN HERITAGE VILLAGE AND REHAB	Washita	78	0	4
CORN HERITAGE VILLAGE AND REHAB OF WEATHERFORD	Custer	64	0	0
COTTONWOOD CREEK SKILLED NURSING & THERAPY	Grady	70	0	0
COUNTRY CLUB CARE NURSING AND REHABILITATION	Stephens	57	7	2
COUNTRYSIDE ESTATES	Muskogee	74	0	0
COVENANT LIVING AT INVERNESS	Creek	26	0	0
COWETA MANOR NURSING HOME	Wagoner	67	15	3
CROSS TIMBERS NURSING AND REHABILITATION	Oklahoma	80	0	1
DR W F & MADA DUNAWAY MANOR	Texas	63	0	0
DRUMRIGHT NURSING HOME	Creek	42	0	0
EASTGATE VILLAGE RETIREMENT CENTER	Muskogee	75	0	0
EASTWOOD MANOR	Ottawa	35	0	0
EDMOND HEALTH CARE CENTER	Oklahoma	81	3	3
EL RENO POST-ACUTE REHABILITATION CENTER	Canadian	40	8	3
ELK CITY NURSING AND REHABILITATION CENTER	Beckham	57	0	0
ELK CROSSING	Stephens	76	0	0
ELMBROOK HOME	Carter	68	0	1

Provider Name	County	Current Census	Resident Cases	Staff Cases
ELMBROOK OF HUGO	Choctaw	49*	0*	0*
ELMWOOD MANOR NURSING HOME	Seminole	36	0	0
EMERALD CARE CENTER CLAREMORE	Rogers	102*	0*	0*
EMERALD CARE CENTER MIDWEST	Oklahoma	*	*	*
EMERALD CARE CENTER SOUTHWEST LLC	Oklahoma	59*	0*	0*
EMERALD CARE CENTER TULSA	Tulsa	50	0	0
ENGLISH VILLAGE SKILLED NURSING AND THERAPY	Jackson	65	1	0
ENID SENIOR CARE	Garfield	57*	0*	0*
EPWORTH VILLA HEALTH SERVICES	Oklahoma	69	0	0
EUFAULA MANOR NURSING AND REHABILITATION CENTER	McIntosh	53	0	1
FAIRFAX MANOR	Osage	23	0	0
FAIRMONT SKILLED NURSING AND THERAPY	Oklahoma	95	0	1
FAIRVIEW FELLOWSHIP HOME FOR SENIOR CITIZENS, INC	Major	63	0	2
FAMILY CARE CENTER OF KINGSTON	Marshall	34	0	0
FIRST SHAMROCK CARE CENTER	Kingfisher	40	0	0
FOREST HILLS CARE AND REHABILITATION CENTER	Tulsa	88	0	0
FORREST MANOR NURSING CENTER	Washington	63	0	0
FORT GIBSON NURSING HOME	Muskogee	46	0	0
FOUNTAIN VIEW MANOR, INC	Okmulgee	80	0	0
FOUR SEASONS REHABILITATION & CARE	Bryan	47	1	0
FRANCISCAN VILLA	Tulsa	91	0	1
GARLAND ROAD NURSING & REHAB CENTER	Garfield	100	0	0
GLENHAVEN RETIREMENT VILLAGE	Grady	49	1	3
GLENWOOD SKILLED NURSING AND THERAPY	Tulsa	75	0	0
GOLDEN AGE NURSING HOME OF GUTHRIE, LLC	Logan	102	0	1
GOLDEN OAKS VILLAGE	Garfield	67	1	1
GRACE SKILLED AND NURSING THERAPY NORMAN	Cleveland	108	0	0
GRACE SKILLED NURSING AND THERAPY JENKS	Tulsa	115	2	0
GRACEWOOD HEALTH & REHAB	Tulsa	56	3	0
GRAN GRANS PLACE	Canadian	32	0	0
GRAND LAKE VILLA	Delaware	54	0	0
GREEN COUNTRY CARE CENTER	Tulsa	78	0	0
GREENBRIER NURSING HOME	Garfield	91	0	0
GREGSTON NURSING HOME, INC.	Stephens	58	0	0
GROVE NURSING CENTER	Delaware	54	0	0
HARRAH NURSING CENTER	Oklahoma	65	0	0
HASKELL CARE CENTER	Muskogee	35	0	0
HASKELL COUNTY NURSING CENTER, INC	Haskell	48	1	1
HEARTSWORTH CENTER FOR NURSING & REHABILITATION	Craig	68	3	2

Provider Name	County	Current Census	Resident Cases	Staff Cases
HEAVENER NURSING & REHAB	Le Flore	73	0	0
HENNESSEY NURSING & REHAB	Kingfisher	32	1	0
HENRYETTA COMMUNITY SKILLED HEALTHCARE & REHAB	Okmulgee	23	0	1
HENSLEY NURSING & REHAB	Beckham	34	0	0
HERITAGE AT BRANDON PLACE HEALTH & REHABILITATION	Oklahoma	80	0	1
HERITAGE HILLS LIVING & REHABILITATION CENTER	Pittsburg	NA	0	0
HERITAGE MANOR	Oklahoma	54	1	0
HERITAGE PARK	Oklahoma	49	0	0
HERITAGE SKILLED NURSING AND THERAPY	Pottawatomie	61	0	0
HERITAGE VILLA NURSING CENTER	Washington	65	2	1
HERITAGE VILLAGE NURSING HOME	Hughes	58	0	0
HIGHER CALL NURSING CENTER	Ottawa	*	*	*
HIGHLAND PARK HEALTH CARE	Okmulgee	62	9	3
HILL NURSING HOME, INC.	McCurtain	42	0	0
HILLCREST MANOR NURSING CENTER	Kay	44	0	0
HOBART NURSING & REHAB	Kiowa	38	0	0
HOLIDAY HEIGHTS HEALTHCARE	Cleveland	43	0	1
HOMESTEAD OF HUGO	Choctaw	50	0	0
IGNITE MEDICAL RESORT ADAMS PARC	Washington	51	0	1
IGNITE MEDICAL RESORT NORMAN, LLC	Cleveland	32	2	1
IGNITE MEDICAL RESORT OKC, LLC	Oklahoma	72	0	0
JAN FRANCES CARE CENTER	Pontotoc	58	3	0
KINGWOOD SKILLED NURSING AND THERAPY	Oklahoma	62	0	0
LAKE COUNTRY NURSING CENTER	Love	47	0	0
LAKELAND MANOR, INC	Carter	35	1	0
LAKEVIEW NURSING & REHAB	McIntosh	48	0	0
LANDMARK OF MIDWEST CITY REHABILITATION AND NURSIN	Oklahoma	59	0	0
LANE NURSING & VENTILATOR CARE	Rogers	39	0	0
LATIMER NURSING HOME	Latimer	25	0	0
LEISURE VILLAGE HEALTH CARE CENTER	Tulsa	80	0	0
LEXINGTON NURSING HOME, INC.	Cleveland	49	13	1
LINDSAY NURSING & REHAB	Garvin	38	0	0
LINWOOD VILLAGE NURSING & RETIREMENT APTS	Payne	40	0	0
MAGNOLIA CREEK SKILLED NURSING AND THERAPY	Jackson	78	0	4
MANGUM SKILLED NURSING AND THERAPY	Greer	37	0	2
MAPLE HEALTHCARE AND REHAB	Ottawa	25	0	0
MAPLE LAWN NURSING AND REHABILITATION	Blaine	39	0	0
MAPLEWOOD CARE CENTER	Tulsa	95	0	1
MARLOW NURSING & REHAB	Stephens	30	0	0

Provider Name	County	Current Census	Resident Cases	Staff Cases
MCALESTER NURSING & REHAB	Pittsburg	42	0	0
MCLOUD NURSING CENTER	Pottawatomie	44	0	0
MCMAHON-TOMLINSON NURSING CENTER	Comanche	78	8	2
MEADOWBROOK NURSING CENTER	Mayes	29	0	0
MEADOWLAKE ESTATES	Cleveland	111	0	0
MEDICAL PARK WEST REHABILITATION & SKILLED CARE	Cleveland	89	3	2
MEDICALODGES DEWEY	Washington	40	0	0
MEEKER NURSING CENTER	Lincoln	40	0	0
MEMORIAL HEIGHTS NURSING CENTER	McCurtain	53	0	0
MEMORIAL NURSING CENTER	Tillman	18	0	0
MEMORY CARE CENTER AT EMERALD	Rogers	57*	0*	0*
MERIDIAN NURSING HOME	Stephens	37	0	0
MIAMI NURSING CENTER, LLC	Ottawa	60	0	0
MID-DEL SKILLED NURSING AND THERAPY	Oklahoma	40	0	0
MITCHELL MANOR	Pittsburg	68	0	0
MONROE MANOR	Delaware	39	0	0
MONTEREAU, INC	Tulsa	71	0	0
MONTEVISTA REHABILITATION AND SKILLED CARE	Comanche	89	0	0
MOORELAND HERITAGE MANOR	Woodward	26	0	0
MUSCOGEE (CREEK) NATION SKILLED NURSING FACILITY	Okmulgee	0	0	0
MUSKOGEE NURSING CENTER	Muskogee	32	0	0
NEW HOPE RETIREMENT & CARE CENTER	Pittsburg	48	1	1
NOBLE HEALTH CARE CENTER	Cleveland	88	1	2
NORTH COUNTY CENTER FOR NURSING AND REHABILITATION	Tulsa	40	0	0
NORTH WINDS LIVING CENTER	Oklahoma	26	0	0
NORTHWEST NURSING CENTER	Oklahoma	56	0	0
NOWATA NURSING CENTER	Nowata	30	0	0
OAK HILLS LIVING CENTER	Oklahoma	93	0	5
OAKRIDGE NURSING CENTER	Bryan	50	0	0
OK VETERANS CENTER, TALIHINA	Latimer	*	*	*
OKEMAH CARE CENTER	Okfuskee	39	0	3
OKLAHOMA MEMORY CARE INSTITUTE	Tulsa	23	0	0
OSAGE NURSING HOME, LLC	Nowata	27	1	3
PARC PLACE MEDICAL RESORT	Oklahoma	23	1	0
PARK PLACE HEALTHCARE AND REHAB	Oklahoma	34**	0**	0**
PARKHILL NORTH NURSING HOME	Mayes	40	0	0
PARKLAND MANOR LIVING CENTER	Lincoln	23	0	0
PAULS VALLEY CARE CENTER	Garvin	21	0	0
PERRY GREEN VALLEY NURSING CENTER, LLC	Noble	46	0	0

Provider Name	County	Current Census	Resident Cases	Staff Cases
PLEASANT VALLEY HEALTH CARE CENTER	Muskogee	77	0	1
POCOLA HEALTH AND REHAB	Le Flore	46	0	5
PONCA CITY NURSING & REHABILITATION CENTER	Kay	71	2	1
PURCELL CARE CENTER	McClain	33	0	0
QUAIL RIDGE LIVING CENTER, INC	Delaware	70	1	4
RAINBOW HEALTH CARE COMMUNITY AND RAINBOW ASSISTED	Creek	73	0	0
RAINBOW TERRACE CARE CENTER	Okfuskee	28	0	0
RANCH TERRACE NURSING HOME	Creek	*	0*	0*
RANCHWOOD NURSING CENTER	Canadian	118	13	1
RIVER OAKS SKILLED NURSING AND THERAPY	Canadian	79	0	0
RIVER VALLEY SKILLED NURSING AND THERAPY	Custer	60	0	3
RIVERSIDE HEALTH SERVICES	Le Flore	36	0	0
ROLLING HILLS CARE CENTER	Rogers	49	0	0
RUTH WILSON HURLEY MANOR	Coal	37	0	1
SAINT SIMEONS EPISCOPAL HOME	Tulsa	136	2	2
SAND SPRINGS NURSING AND REHABILITATION	Tulsa	56	0	1
SEILING NURSING CENTER	Dewey	24	0	0
SEMINOLE CARE AND REHABILITATION CENTER	Seminole	84	0	1
SEMINOLE PIONEER NURSING HOME	Seminole	37	0	0
SENIOR SUITES HEALTHCARE	Tulsa	70*	0*	0*
SENIOR VILLAGE HEALTHCARE	McClain	40	0	0
SEQUOYAH EAST NURSING CENTER, LLC	Sequoyah	50	0	0
SEQUOYAH MANOR, LLC	Sequoyah	57	0	0
SEQUOYAH POINTE LIVING CENTER	Tulsa	49	0	0
SEQUOYAH POINTE SKILLED NURSING AND THERAPY	Cherokee	50	0	1
SHADY REST CARE CENTER	Mayes	42	0	0
SHANOAN SPRINGS NURSING AND REHABILITATION	Grady	52	11	6
SHARE MEDICAL CENTER	Woods	32*	0*	0*
SHATTUCK NURSING CENTER	Ellis	37	1	0
SHAWN MANOR NURSING HOME	Kay	34	7	2
SHAWNEE CARE CENTER	Pottawatomie	59	0	1
SHAWNEE COLONIAL ESTATES NURSING HOME	Pottawatomie	74	0	0
SHERWOOD MANOR NURSING HOME	Tulsa	61	2	1
SIENNA EXTENDED CARE & REHAB	Oklahoma	68	0	0
SKIATOOK NURSING HOME,LLC	Osage	37	2	0
SOUTH PARK EAST	Oklahoma	26	0	0
SOUTH POINTE REHABILITATION AND CARE CENTER	Oklahoma	164	0	0
SOUTHBROOK HEALTHCARE, INC	Carter	49	0	0
SOUTHERN HILLS REHABILITATION CENTER	Tulsa	*	0*	0*

Provider Name	County	Current Census	Resident Cases	Staff Cases
SOUTHERN OAKS CARE CENTER	Pawnee	34	0	0
SOUTHERN POINTE LIVING CENTER	Bryan	41	0	0
SPANISH COVE HOUSING AUTHORITY	Canadian	44	0	3
SPIRO NURSING HOME, INC.	Le Flore	56	0	1
ST. ANN'S SKILLED NURSING AND THERAPY	Oklahoma	100	0	1
STILLWATER CREEK SKILLED NURSING AND THERAPY	Payne	69	0	0
STILWELL NURSING AND REHAB	Adair	69	0	3
STROUD HEALTH CARE CENTER SOUTH	Lincoln	51	0	0
SUMMERS HEALTHCARE, LLC	Blaine	21	0	0
SUNSET ESTATES OF PURCELL	McClain	45	6	4
TALIHINA MANOR	Le Flore	28	0	0
TEMPLE MANOR NURSING HOME	Cotton	41	0	0
THE COMMONS	Garfield	83	0	0
THE COTTAGE EXTENDED CARE	Tulsa	81	0	0
THE FOUNTAINS AT CANTERBURY	Oklahoma	*	0*	0*
THE GARDENS	Creek	50	0	1
THE GOLDEN RULE HOME	Pottawatomie	48	0	0
THE GRAND AT BETHANY SKILLED NURSING AND THERAPY	Oklahoma	106	0	1
THE HEALTH CENTER AT CONCORDIA	Oklahoma	26	0	0
THE HIGHLANDS AT OWASSO	Tulsa	89	0	0
THE KING'S DAUGHTERS & SONS NURSING HOME	Bryan	43	0	0
THE LAKES	Oklahoma	63	0	2
THE LIVING CENTER	Garfield	18	0	0
THE LODGE AT BROOKLINE	Oklahoma	43	3	2
THE OAKS HEALTHCARE CENTER	Le Flore	83	0	0
THE REGENCY SKILLED NURSING AND THERAPY	Pottawatomie	93	2	0
THE SPRINGS SKILLED NURSING AND THERAPY	Muskogee	95	0	1
THE TIMBERS SKILLED NURSING AND THERAPY	Oklahoma	98	0	1
THE VILLAGES AT SOUTHERN HILLS	Tulsa	101	0	1
THE WILSHIRE SKILLED NURSING AND THERAPY	Oklahoma	32	0	0
THE WOLFE LIVING CENTER AT SUMMIT RIDGE	Oklahoma	39*	0*	0*
THUNDER CARE AND REHABILITATION	Cleveland	75	0	3
TIDWELL LIVING CENTER	Latimer	33*	0*	0*
TOWN OF VICI NURSING HOME	Dewey	41	0	1
TRINITY WOODS, INC.	Tulsa	57*	0*	0*
TULSA NURSING CENTER	Tulsa	98	1	1
TUSCANY VILLAGE NURSING CENTER	Oklahoma	119	0	0
TUTTLE CARE CENTER	Grady	43	0	2
24TH PLACE	Cleveland	58	0	0

Provider Name	County	Current Census	Resident Cases	Staff Cases
UNIVERSITY PARK SKILLED NURSING AND THERAPY MEMORY	Cherokee	67	0	2
UNIVERSITY VILLAGE RETIREMENT COMMUNITY	Tulsa	62	0	0
VIAN NURSING & REHAB, LLC	Sequoyah	52*	0*	0*
VILLAGE HEALTH CARE CENTER	Tulsa	49	0	0
WAGONER HEALTH & REHAB	Wagoner	46	0	0
WALNUT GROVE LIVING CENTER	Pittsburg	66	0	0
WARR ACRES NURSING CENTER	Oklahoma	40	0	0
WASHITA VALLEY LIVING CENTER	Garvin	33	0	0
WESTBROOK HEALTHCARE, INC	Jefferson	28	0	0
WESTERN SKILLED NURSING AND THERAPY	Harper	26	0	0
WESTHAVEN NURSING HOME	Payne	57	1	1
WEWOKA HEALTHCARE CENTER	Seminole	44	0	0
WHISPERING OAKS	Carter	*	0*	0*
WILDEWOOD SKILLED NURSING AND THERAPY	Oklahoma	61	0	0
WILKINS HEALTH & REHABILITATION COMMUNITY	Stephens	110	0	0
WILLOW CREEK HEALTH CARE	Logan	46	0	0
WILLOW HAVEN NURSING HOME	Kay	29*	0*	0*
WILLOW PARK HEALTH CARE CENTER	Comanche	64	1	0
WILSON NURSING CENTER	Carter	26	0	0
WINDRIDGE NURSING AND REHABILITATION CENTER	Ottawa	34*	0*	0*
WINDSOR HILLS NURSING CENTER	Oklahoma	59	0	0
WOODLANDS SKILLED NURSING AND THERAPY	Okmulgee	53	0	0
WOODVIEW HOME, INC.	Carter	40	0	0
WOODWARD SKILLED NURSING AND THERAPY	Woodward	55	3	1
YORK MANOR NURSING HOME	Muskogee	42	0	0
ZARROW POINTE	Tulsa	60	0	0

Source: Data from COVID-19 Nursing Home Data Week ending 8/28/2022

Notes: *Facility did not report data/had missing data for 1 or more weeks.

Additional data can be found at https://data.cms.gov/covid-19/covid-19-nursing-home-data

^{**}Facility did not pass quality assurance check.

ACKNOWLEDGEMENT

The weekly report is made by possible through the efforts of county and city public health and healthcare professionals.

.....

NOTES

Every effort is made to ensure accuracy and the data is up-to-date for the time period reported.

DISCLAIMER

The purpose of publishing aggregated statistical COVID-19 data through the OSDH Dashboard, the Executive Order Report, and the Weekly Epidemiology and Surveillance Report is to support the needs of the general public in receiving important and necessary information regarding the state of the health and safety of the citizens of Oklahoma. These resources may be used only for statistical purposes and may not be used in any way that would determine the identity of any reported cases.