### OKLAHOMA COVID-19 WEEKLY REPORT

Weekly Epidemiology and Surveillance Report September 11-17, 2022



**PURPOSE** To provide up-to-date weekly epidemiological data on COVID-19 in Oklahoma.

## WEEKLY SUMMARY FOR SEPTEMBER 11 - 17, 2022

Cases <sup>1</sup>	
Previously Reported Cases	1,186,764
New Cases week of September 11 - 17, 2022	4,346
Total Cumulative Cases	1,192,429
Deaths	
Previously Reported Deaths	14,784
Newly Reported Deaths	2
Total Deaths	14,786

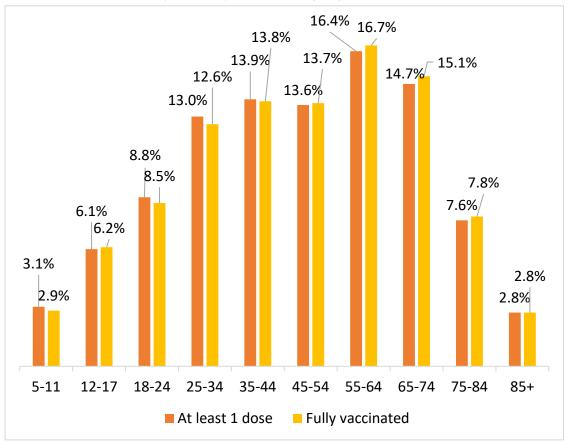
<sup>1.</sup> Weekly case total is based on the number of cases with a symptom onset/specimen collection date in the given time frame. The cumulative total includes new cases as well as older cases identified as a result of delayed reported.

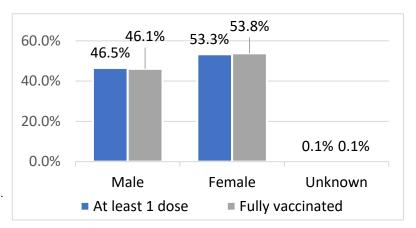
### COVID- 19 VACCINE DATA BY TOTAL AND KEY METRICS<sup>1</sup>

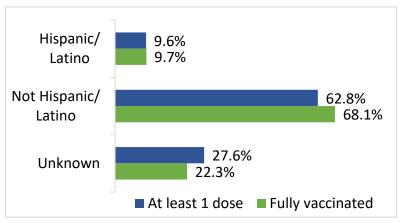
	Sep 14 – Sep 20	Total Number
Doses Administered	12,166	5,079,173
At least 1 dose <sup>2</sup>	1,618	2,267,624
Fully vaccinated <sup>3</sup>	2,077	1,925,051

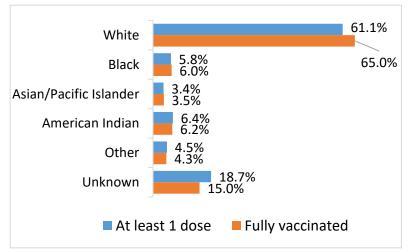
#### 1. Doses administered amount does not include doses administered by federal entities in Oklahoma.

- 2. At least one does refers to individuals (ages 5 years+) receiving Pfizer and Moderna COVID-19 vaccines and/or receiving single shot of J&J/Janssen Vaccine.
- 3. Fully vaccinated refers to individuals (ages 5 years+) fully vaccinated after receiving either Pfizer and/or Moderna COVID-19 vaccines (both doses) and/or receiving single shot of J&J/Janssen Vaccine.





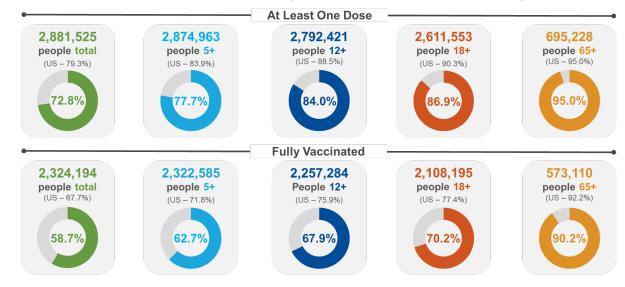




## COVID-19 VACCINATIONS IN OKLAHOMA - FEDERAL AND STATE, AS OF SEPTEMBER 15, 2022

	Count*	Adult Rate per 100K
Total Doses Administered	6,222,156	189,700
Additional doses (booster/3rd) Administered	919,233	N/A

<sup>\*</sup>Includes state and federal administered doses.



Percent of 5+ Population with At Least 1 Dose-Oklahoma Counties

County	At Least 1 Dose (%)	County	At Least 1 Dose (%)	County	At Least 1 Dose (%)	County	At Least 1 Dose (%)	County	At Least 1 Dose (%)
Adair	37.7%	Cotton	50.7%	Jackson	55.1%	McIntosh	55.1%	Roger Mills	37.7%
Alfalfa	46.1%	Craig	54.5%	Jefferson	42.3%	Murray	45.5%	Rogers	47.9%
Atoka	37.2%	Creek	44.9%	Johnston	43.4%	Muskogee	53.0%	Seminole	53.9%
Beaver	32.6%	Custer	49.5%	Kay	44.1%	Noble	63.9%	Sequoyah	41.6%
Beckham	42.1%	Delaware	43.3%	Kingfisher	48.7%	Nowata	44.9%	Stephens	48.7%
Blaine	47.5%	Dewey	25.7%	Kiowa	52.0%	Okfuskee	47.9%	Texas	46.2%
Bryan	44.3%	Ellis	35.6%	Latimer	35.4%	Oklahoma	67.2%	Tillman	50.9%
Caddo	66.9%	Garfield	51.5%	LeFlore	40.1%	Okmulgee	43.6%	Tulsa	63.7%
Canadian	59.9%	Garvin	47.4%	Lincoln	41.3%	Osage	35.7%	Wagoner	48.4%
Carter	45.2%	Grady	39.1%	Logan	36.1%	Ottawa	40.1%	Washington	45.2%
Cherokee	49.6%	Grant	43.2%	Love	43.1%	Pawnee	50.4%	Washita	40.0%
Choctaw	36.2%	Greer	37.5%	Major	51.0%	Payne	50.2%	Woods	42.8%
Cimarron	33.5%	Harmon	50.3%	Marshall	45.9%	Pittsburg	46.2%	Woodward	38.8%
Cleveland	58.1%	Harper	45.7%	Mayes	44.5%	Pontotoc	52.2%		
Coal	42.0%	Haskell	42.3%	McClain	49.3%	Pottawatomie	50.9%		
Comanche	63.2%	Hughes	47.1%	McCurtain	37.1%	Pushmataha	36.8%		

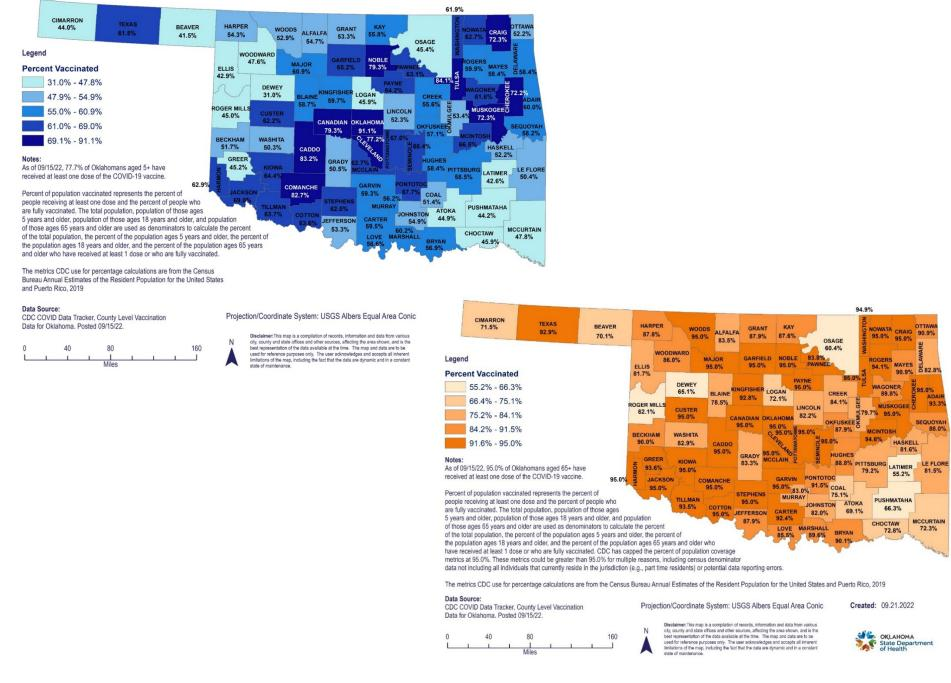
Source: CDC COVID Data Tracker – COVID-19 Vaccinations in the United States and COVID-19 Integrated County View. Posted: 9/15/2022. The CDC has moved to weekly vaccine administration update that is released on Thursdays.

## STATE ADMINISTERED COVID- 19 VACCINATION DEMOGRAPHICS\*

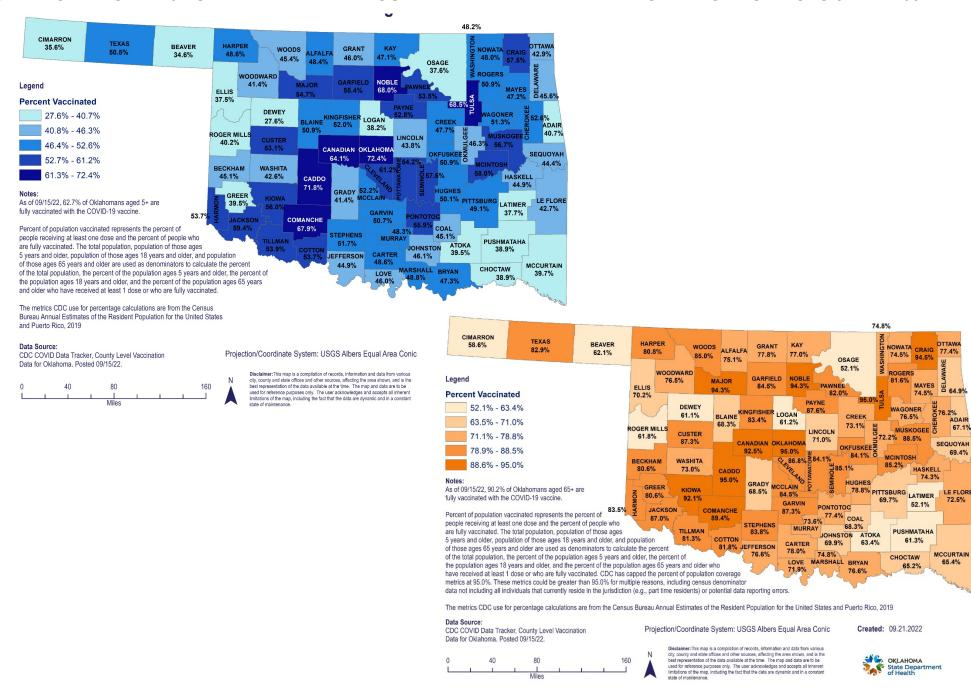
		Total Population ≥5 years of age	People who received at least 1 dose	People who are fully vaccinated
Oklahoma		3,727,267	2,267,624 (60.8%)	1,925,051 (51.6%)
Gender				
	Male	1,841,326 (49.4%)	1,055,214 (57.3%)	888,162 (48.2%)
	Female	1,885,941 (50.6%)	1,209,329 (64.1%)	1,034,933 (54.9%)
	Unknown		3,081	1,956
Age group				
	5-11	376,571 (10.1%)	69,009 (18.3%)	56,033 (14.9%)
	12-17	323,433 (8.7%)	137,497 (42.5%)	118,519 (36.6%)
	18-24	381,974 (10.2%)	199,699 (52.3%)	163,108 (42.7%)
	25-34	545,036 (14.6%)	293,190 (53.8%)	241,659 (44.3%)
	35-44	505,948 (13.6%)	314,772 (62.2%)	265,392 (52.5%)
	45-54	451,176 (12.1%)	308,298 (68.3%)	262,834 (58.3%)
	55-64	489,970 (13.1%)	371,427 (75.8%)	320,832 (65.5%)
	65-74	380,547 (10.2%)	333,410 (87.6%)	290,761 (76.4%)
	75-84	197,625 (5.3%)	171,673 (86.9%)	149,080 (75.4%)
	85+	74,987 (2.0%)	62,231 (83.0%)	53,061 (70.8%)
Race				
	White	2,889,695 (77.5%)	1,386,208 (48.0%)	1,251,850 (43.3%)
	Black	330,151 (8.9%)	131,473 (39.8%)	114,742 (34.8%)
	Asian/PI	107,435 (2.9%)	78,237 (72.8%)	68,251 (63.5%)
	American Indian	399,986 (10.7%)	145,906 (36.5%)	118,819 (29.7%)
	Other	-	101,509	82,226
	Unknown	-	424,291	289,163
Ethnicity				
-	Hispanic or Latino	403,212 (10.8%)	216,904 (53.8%)	185,866 (46.1%)
	Not Hispanic or Latino	3,324,055 (89.2%)	1,424,637 (42.9%)	1,311,107 (39.4%)
	Unknown	-	626,083	428,078

Note: Fully vaccinated refers to individuals (ages 5 years+) completing series after receiving either Pfizer and/or Moderna COVID-19 vaccines (both doses) and/or receiving single shot of J&J/Janssen Vaccine. Data Source: 1. Vintage 2020 bridged-race postcensal population estimates files contain estimates of the resident population of the United States as of April 1, 2010 - July 1, 2020 (based on the 2010 census). Released by the National Center for Health Statistics (NCHS) 2. Vaccination Reporting Specification (CVRS) Dataset - Oklahoma State Immunization Information System (OSIIS); Data reflect information entered as of 11:59PM 9/20/2022. \*Data does not include doses administered by federal entities in Oklahoma.

#### OKLAHOMA COVID-19 AT LEAST 1 DOSE COUNTY LEVEL VACCINE ADMINISTRATION FOR AGES 5+ AND 65+

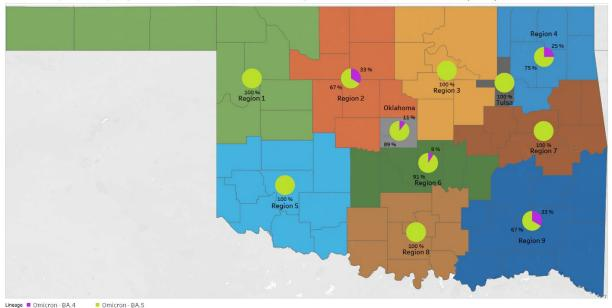


### OKLAHOMA COVID-19 FULLY VACCINATED COUNTY LEVEL VACCINE ADMINISTRATION FOR AGES 5+ AND 65+

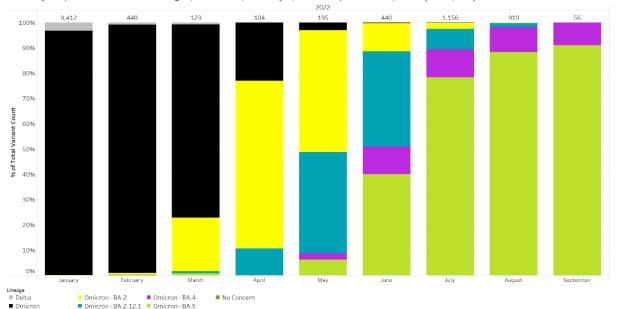


## **COVID-19 VARIANT STRAINS SEQUENCED\***

Variant Proportions by Region, Dates of Specimen Collection: August 31, 2022 - September 9, 2022, (N=70):



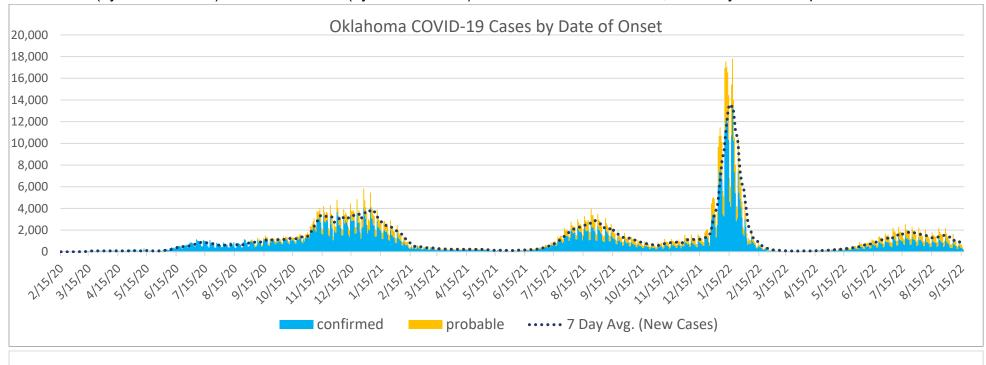
Monthly Proportion of Variant Lineages, Oklahoma, January 1, 2022 - September 20, 2022 (N=12,853)

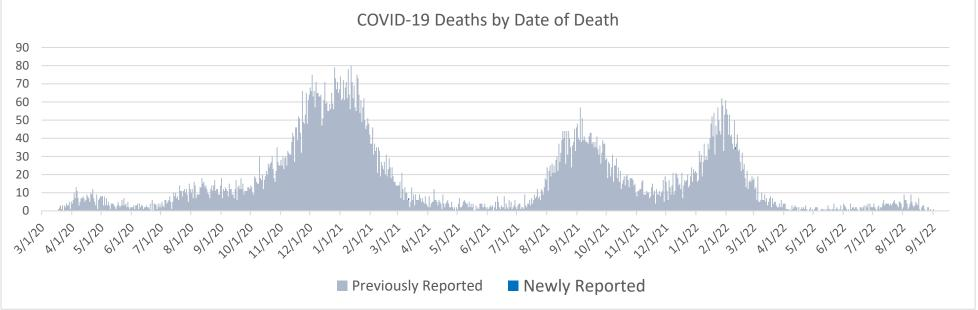


Note: Data presented represent samples sequenced by the Oklahoma Public Health Lab (PHL) or other Reference Labs that reported the results to the OSDH. The PHL sequences all samples which are received and that meet necessary sample collection and specimen quality requirements. As additional samples are sequenced, these percentages may change.

### **CASES AND DEATHS**

New cases (by date of onset) and new deaths (by date of death) of COVID-19 in Oklahoma, February 2020 - September 2022





Please note the different axes for new cases (top—from 0 to 20,000 for new cases) and new deaths (bottom—from 0 to 90 for new deaths). COVID-19 Weekly Epidemiology Report / September 11-17, 2022 / Updated September 21, 2022

## **DEMOGRAPHIC INFORMATION FOR 2022 CASES AS OF SEPTEMBER 21, 2022**

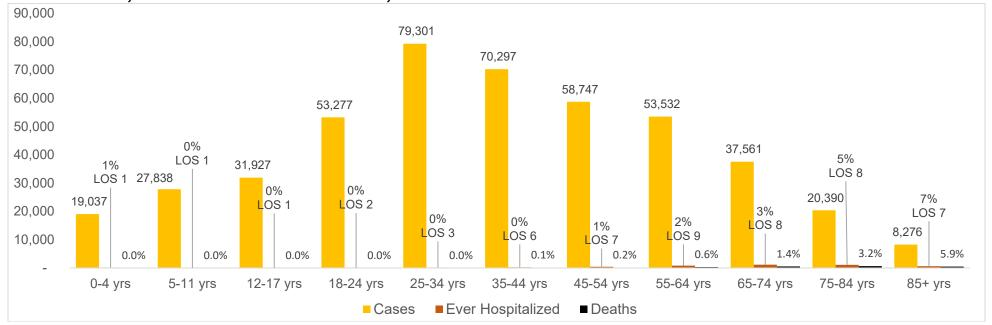
	Case			aths	2022 Incidence Rate <sup>2</sup>	2022	
	count (%)¹		count (%) <sup>1</sup>			Mortality Rate	
Oklahoma	460,2	32	2,211		11,561.3	55.5	
Gender							
Male	200,927	(43.7)	1,227	(55.5)	10,193.2	62.2	
Female	259,305	(56.3)	984	(44.5)	12,903.3	49.0	
Unknown	0	(0.0)	0	(0.0)			
Age group							
Under 1- 4	19,037	(4.1)	3	(0.1)	7,509.2	1.2	
5-11	27,838	(6.0)	1	(0.0)	7,392.5	0.3	
12-17	31,927	(6.9)	0	(0.0)	9,871.3	0.0	
18-24	53,277	(11.6)	4	(0.2)	13,947.8	1.0	
25-34	79,301	(17.2)	16	(0.7)	14,549.7	2.9	
35-44	70,297	(15.3)	56	(2.5)	13,894.1	11.1	
45-54	58,747	(12.8)	128	(5.8)	13,020.9	28.4	
55-64	53,532	(11.6)	322	(14.6)	10,925.6	65.7	
65-74	37,561	(8.2)	535	(24.2)	9,870.3	140.6	
75-84	20,390	(4.4)	655	(29.6)	10,317.5	331.4	
85+	8,276	(1.8)	491	(22.2)	11,036.6	654.8	
Unknown	49	(0.0)	0	(0.0)			
Race							
American Indian or Alaska Native	56,180	(12.2)	110	(5.0)	14,700.9	28.8	
Asian or Pacific Islander	6,639	(1.4)	14	(0.6)	6,309.8	13.3	
Black or African American	27,392	(6.0)	107	(4.8)	8,830.2	34.5	
At Least 2 or More Races	1,012	(0.2)	1	(0.0)	393.1	0.4	
White	224,012	(48.7)	1,329	(60.1)	7,656.5	45.4	
Unknown/Other	144,997	(31.5)	650	(29.4)	·		
Ethnicity		•		• •			
Hispanic or Latino	27,604	(6.0)	52	(2.4)	6,100.5	11.5	
Not Hispanic or Latino	246,884	(53.6)	1,170	(52.9)	6,997.3	33.2	
Unknown/Other	185,744	(40.4)	989	(44.7)	·		

<sup>1.</sup> Percentages may not add up to 100 due to rounding. 2. Rate per 100,000 population based on 2020 Census Population data.

# NEW CASES FOR WEEK OF SEPTEMBER 11-17, AND HOSPITALIZATIONS AND DEATHS OCCURRING IN THE PAST 90 DAYS

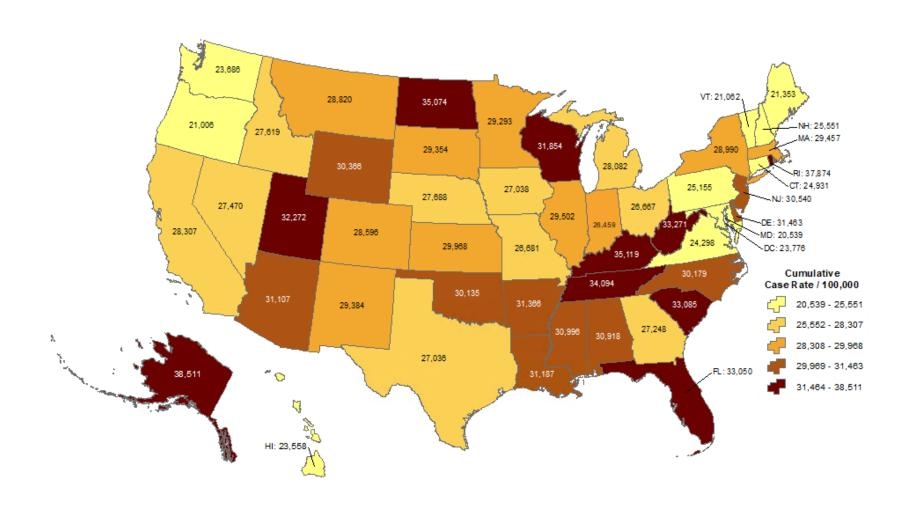
Age group	Percentage of Population Fully Vaccinated	New Cases (%)	Hospitalizations Admitted in the Past 90 Days (%)	Deaths Occurring in the Past 90 Days (%)
Under 1-4	-	223 (5.1%)	55 (5.0%)	1 (0.5%)
5-11	14.9%	156 (3.6%)	17 (1.5%)	0 (0.0%)
12-17	36.6%	257 (5.9%)	7 (0.6%)	0 (0.0%)
18-24	42.7%	449 (10.3%)	14 (1.3%)	0 (0.0%)
25-34	44.3%	594 (13.7%)	30 (2.7%)	0 (0.0%)
35-44	52.5%	562 (12.9%)	44 (4.0%)	4 (1.8%)
45-54	58.3%	520 (12.0%)	82 (7.4%)	10 (4.6%)
55-64	65.5%	580 (13.3%)	165 (14.9%)	24 (11.1%)
65-74	76.4%	526 (12.1%)	252 (22.7%)	34 (15.7%)
75-84	75.4%	353 (8.1%)	259 (23.3%)	72 (33.2%)
85+	70.8%	126 (2.9%)	185 (16.7%)	72 (33.2%)
Unknown	-	0 (0.0%)	0 (0.0%)	0 (0.0%)

## 2022 CASES, PERCENT HOSPITALIZED, AVERAGE LENGTH OF STAY AND DEATHS BY AGE GROUP



# OKLAHOMA IN COMPARISON Cumulative incidence of reported COVID-19 cases

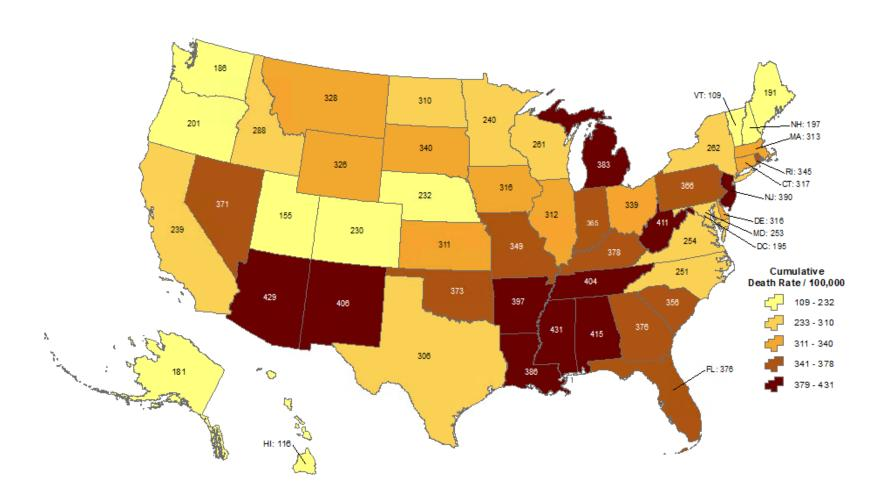
Oklahoma ranks **20** (out of all States and DC) in the cumulative incidence (per 100,000 persons) of reported COVID-19 cases in the US.



Data from CDC. Available at <a href="https://www.cdc.gov/covid-data-tracker/index.html">https://www.cdc.gov/covid-data-tracker/index.html</a> Data as of September 20, 2022

## **Cumulative death rate of reported COVID-19 cases**

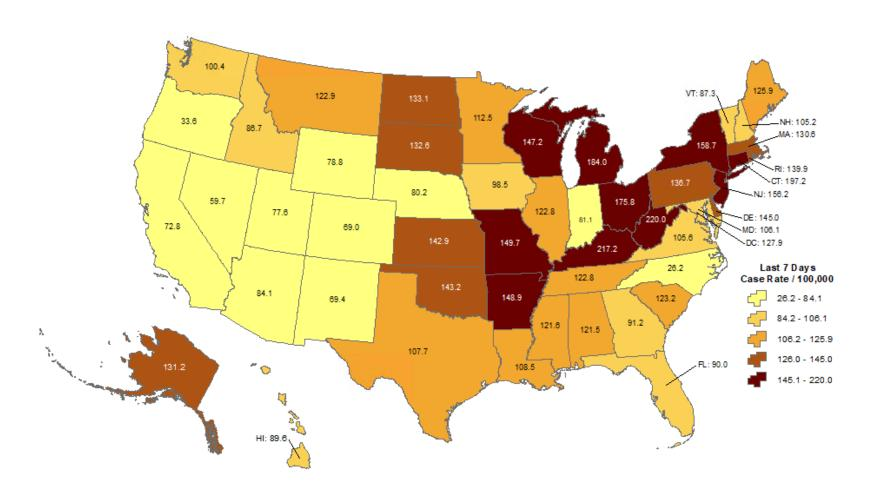
Oklahoma ranks 14 (out of all States and DC) in the cumulative death rate (per 100,000 persons) of reported COVID-19 cases in the US.



Data from CDC. Available at <a href="https://www.cdc.gov/covid-data-tracker/index.html">https://www.cdc.gov/covid-data-tracker/index.html</a> Data as of September 20, 2022

## **Cumulative incidence of reported COVID-19 cases in last 7 days**

Oklahoma ranks 12 (out of all States and DC) in the cumulative incidence (per 100,000 persons) of reported COVID-19 cases in the last 7 days.

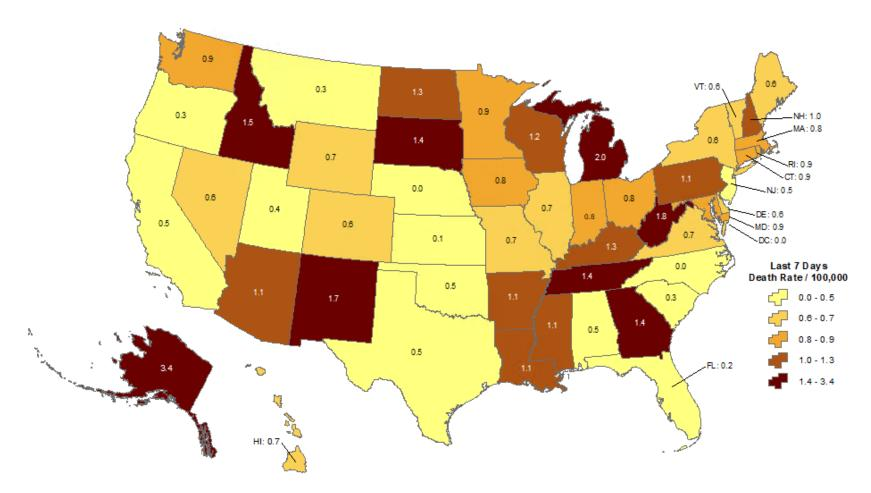


Data from CDC. Available at <a href="https://www.cdc.gov/covid-data-tracker/index.html">https://www.cdc.gov/covid-data-tracker/index.html</a> Data as of September 20, 2022

NOTE: Totals per 100,000 people in the last 7 days are calculated as the 7-day moving average of new cases or deaths (July 19, 2022 + 6 preceding days divided by 7) per 100,000 people using the U.S. Census Bureau, 2019.

## Cumulative death rate of reported COVID-19 cases in last 7 days

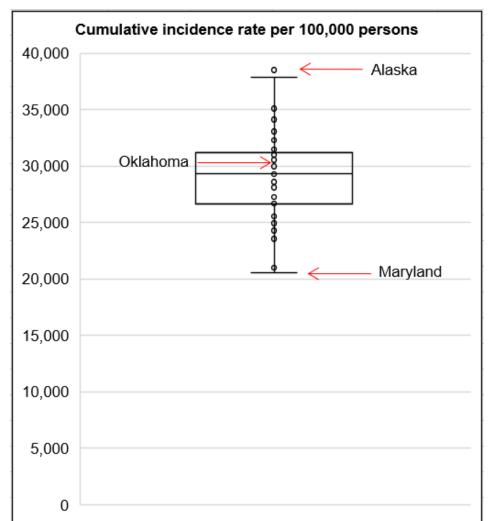
Oklahoma ranks 40 (out of all States and DC) in the cumulative death rate (per 100,000 persons) of reported COVID-19 cases in the last 7 days.

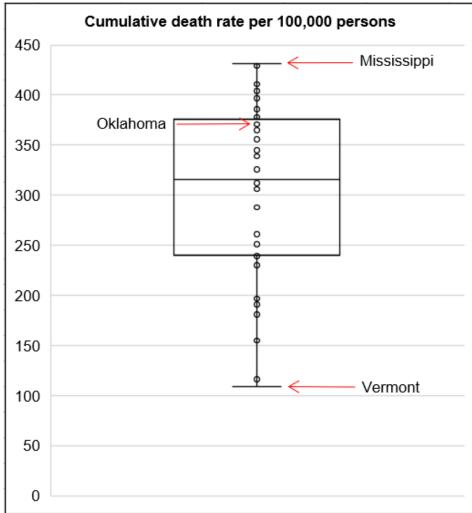


Data from CDC. Available at <a href="https://www.cdc.gov/covid-data-tracker/index.html">https://www.cdc.gov/covid-data-tracker/index.html</a>: Data as of September 20, 2022

NOTE: Totals per 100,000 people in the last 7 days are calculated as the 7-day moving average of new cases or deaths (July 19, 2022 + 6 preceding days divided by 7) per 100,000 people using the U.S. Census Bureau, 2019.

## Cumulative incidence and cumulative death rate of reported COVID-19 cases





Interpretation: Oklahoma has cumulative incidence rate that is **between the 50**<sup>th</sup> **and 75**<sup>th</sup> **percentile** of the US and cumulative death rate that is **just below the 75**<sup>th</sup> **percentile** for the US.

Data from CDC. Available at <a href="https://www.cdc.gov/covid-data-tracker/index.html">https://www.cdc.gov/covid-data-tracker/index.html</a> Data as of Septemer 20, 2022

## **OKLAHOMA EXCESS DEATH ANALYSIS**

- + indicates observed count above threshold
- Predicted number of deaths from all causes
- average expected number of deaths
- upper bound threshold for excess deaths

### Weekly number of deaths (from all causes)

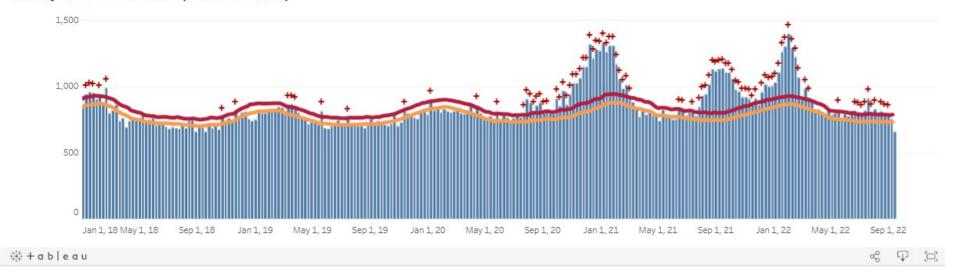


Figure notes: Contains data up to the week-ending date of September 10, 2022. Data in recent weeks are incomplete. Only 60% of the death records are submitted to NCHS within 10 days of the date of death, and completeness varies by jurisdiction.

Source: CDC, National Center for Health Statistics, <a href="https://www.cdc.gov/nchs/nvss/vsrr/covid19/excess">https://www.cdc.gov/nchs/nvss/vsrr/covid19/excess</a> deaths.htm#dashboard, accessed September 21, 2022

## COVID-19 LONG TERM CARE FACILITY CASES, Week Ending 9/4/22

Provider Name	County	Current Census	Resident Cases	Staff Cases
ACCEL AT CRYSTAL PARK	Oklahoma	53	0	0
ADA CARE CENTER	Pontotoc	45	7	0
AMBASSADOR MANOR NURSING CENTER	Tulsa	102	0	1
ANADARKO NURSING & REHAB	Caddo	68	0	0
ANTLERS MANOR	Pushmataha	37	0	2
ARBOR VILLAGE	Creek	68	0	0
ARTESIAN HOME	Murray	36	1	0
ASCENSION LIVING VIA CHRISTI VILLAGE PONCA CITY	Kay	50	1	1
ASPEN HEALTH AND REHAB	Tulsa	83*	0*	0*
ATOKA MANOR	Atoka	35	0	0
AYERS NURSING HOME	Kiowa	64	0	0
BALLARD NURSING CENTER	Pontotoc	48	0	0
BAPTIST VILLAGE OF OKLAHOMA CITY	Oklahoma	83	0	0
BAPTIST VILLAGE OF OWASSO	Tulsa	56	0	0
BARNSDALL NURSING HOME	Osage	29*	0*	0*
BARTLESVILLE HEALTH AND REHABILITATION COMMUNITY	Washington	69	0	1
BEACON RIDGE	Creek	49	0	1
BEADLES NURSING HOME	Woods	52	0	0
BEARE MANOR	Pittsburg	31	0	0
BEAVER COUNTY NURSING HOME	Beaver	41	0	0
BELL AVENUE NURSING CENTER	Beckham	39	0	1
BELLEVUE HEALTH & REHABILITATION CENTER	Oklahoma	141	2	2
BETTY ANN NURSING CENTER	Delaware	49	0	0
BINGER NURSING AND REHABILITATION	Caddo	36	0	1
BLUE RIVER HEALTHCARE, INC	Johnston	42	0	0
BOYCE MANOR NURSING HOME	Hughes	44	0	0
BRADFORD VILLAGE HEALTHCARE CENTER	Oklahoma	87	0	2
BRENTWOOD EXTENDED CARE & REHAB	Muskogee	51	1	0
BROADWAY LIVING CENTER	Cleveland	82	0	0
BROADWAY MANOR NURSING HOME	Muskogee	63	0	0
BROKEN ARROW NURSING HOME, INC	Tulsa	64	0	0
BROKEN BOW NURSING HOME	McCurtain	61	1	1
BROOKSIDE NURSING CENTER	Marshall	46	0	0
BROOKWOOD SKILLED NURSING AND THERAPY	Oklahoma	112	2	1
BURFORD MANOR	Murray	46	0	0
CALERA MANOR	Bryan	72	0	0
CALLAWAY NURSING HOME	Murray	43	0	0

Provider Name	County	<b>Current Census</b>	Resident Cases	Staff Cases
CAPITOL HILL SKILLED NURSING AND THERAPY	Oklahoma	54	0	0
CARNEGIE NURSING HOME, INC.	Caddo	29	0	1
CEARU MEDICAL RESORT	Tulsa	78	0	2
CEDAR CREST MANOR	Comanche	62	0	2
CEDARCREST CARE CENTER	Tulsa	57	0	1
CHANDLER THERAPY & LIVING CENTER LLC	Lincoln	35*	0*	0*
CHECOTAH NURSING CENTER	McIntosh	40	0	0
CHEROKEE COUNTY NURSING CENTER	Cherokee	99	0	0
CHICKASHA NURSING CENTER, INC	Grady	34	0	0
CHOCTAW NATION NURSING HOME	Pushmataha	27	0	1
CIMARRON NURSING CENTER	Kingfisher	55	0	0
CIMARRON POINTE CARE CENTER	Creek	31	0	0
CLAREMORE SKILLED NURSING AND THERAPY	Rogers	70	0	0
CLEVELAND MANOR NURSING HOME	Pawnee	51	0	0
CLINTON THERAPY & LIVING CENTER	Custer	36	0	0
COLONIAL MANOR II	Harmon	35	0	0
COLONIAL MANOR NURSING HOME	Tulsa	49	0	0
COLONIAL PARK MANOR	Okfuskee	67	0	0
COLONIAL TERRACE CARE CENTER	Mayes	51	2	2
COMMUNITY HEALTH CARE OF GORE	Sequoyah	46	0	0
COMMUNITY HEALTH CENTER	Grant	36	0	0
CORDELL CHRISTIAN HOME	Washita	46	0	1
CORN HERITAGE VILLAGE AND REHAB	Washita	80	0	2
CORN HERITAGE VILLAGE AND REHAB OF WEATHERFORD	Custer	67	0	0
COTTONWOOD CREEK SKILLED NURSING & THERAPY	Grady	78	0	0
COUNTRY CLUB CARE NURSING AND REHABILITATION	Stephens	58	1	1
COUNTRYSIDE ESTATES	Muskogee	74	0	0
COVENANT LIVING AT INVERNESS	Creek	26	0	0
COWETA MANOR NURSING HOME	Wagoner	67	9	6
CROSS TIMBERS NURSING AND REHABILITATION	Oklahoma	78	1	1
DR W F & MADA DUNAWAY MANOR	Texas	64	0	0
DRUMRIGHT NURSING HOME	Creek	43	0	0
EASTGATE VILLAGE RETIREMENT CENTER	Muskogee	73	0	0
EASTWOOD MANOR	Ottawa	35	4	2
EDMOND HEALTH CARE CENTER	Oklahoma	78	13	7
EL RENO POST-ACUTE REHABILITATION CENTER	Canadian	41	11	1
ELK CITY NURSING AND REHABILITATION CENTER	Beckham	58	0	0
ELK CROSSING	Stephens	74	0	0
ELMBROOK HOME	Carter	71	0	1

Provider Name	County	<b>Current Census</b>	Resident Cases	Staff Cases
ELMBROOK OF HUGO	Choctaw	46	0	0
ELMWOOD MANOR NURSING HOME	Seminole	36	0	1
EMERALD CARE CENTER CLAREMORE	Rogers	102*	0*	0*
EMERALD CARE CENTER MIDWEST	Oklahoma	*	0*	0*
EMERALD CARE CENTER SOUTHWEST LLC	Oklahoma	59*	0*	0*
EMERALD CARE CENTER TULSA	Tulsa	53	0	1
ENGLISH VILLAGE SKILLED NURSING AND THERAPY	Jackson	64	0	0
ENID SENIOR CARE	Garfield	57	0	1
EPWORTH VILLA HEALTH SERVICES	Oklahoma	67	0	1
EUFAULA MANOR NURSING AND REHABILITATION CENTER	McIntosh	53	0	1
FAIRFAX MANOR	Osage	25	0	1
FAIRMONT SKILLED NURSING AND THERAPY	Oklahoma	99	0	1
FAIRVIEW FELLOWSHIP HOME FOR SENIOR CITIZENS, INC	Major	63	0	0
FAMILY CARE CENTER OF KINGSTON	Marshall	33	0	0
FIRST SHAMROCK CARE CENTER	Kingfisher	42	0	0
FOREST HILLS CARE AND REHABILITATION CENTER	Tulsa	88	0	2
FORREST MANOR NURSING CENTER	Washington	65	0	0
FORT GIBSON NURSING HOME	Muskogee	43	0	0
FOUNTAIN VIEW MANOR, INC	Okmulgee	77	0	0
FOUR SEASONS REHABILITATION & CARE	Bryan	46	0	0
FRANCISCAN VILLA	Tulsa	88	0	0
GARLAND ROAD NURSING & REHAB CENTER	Garfield	100	0	0
GLENHAVEN RETIREMENT VILLAGE	Grady	49	0	1
GLENWOOD SKILLED NURSING AND THERAPY	Tulsa	78	0	2
GOLDEN AGE NURSING HOME OF GUTHRIE, LLC	Logan	103	0	1
GOLDEN OAKS VILLAGE	Garfield	68	0	2
GRACE SKILLED AND NURSING THERAPY NORMAN	Cleveland	114	2	0
GRACE SKILLED NURSING AND THERAPY JENKS	Tulsa	114	1	4
GRACEWOOD HEALTH & REHAB	Tulsa	54	1	0
GRAN GRANS PLACE	Canadian	32	0	0
GRAND LAKE VILLA	Delaware	54	0	0
GREEN COUNTRY CARE CENTER	Tulsa	78	0	0
GREENBRIER NURSING HOME	Garfield	91	0	0
GREGSTON NURSING HOME, INC.	Stephens	55	0	0
GROVE NURSING CENTER	Delaware	48	0	0
HARRAH NURSING CENTER	Oklahoma	66	0	0
HASKELL CARE CENTER	Muskogee	35	0	0
HASKELL COUNTY NURSING CENTER, INC	Haskell	48	1	1
HEARTSWORTH CENTER FOR NURSING & REHABILITATION	Craig	70	2	2

Provider Name	County	<b>Current Census</b>	Resident Cases	Staff Cases
HEAVENER NURSING & REHAB	Le Flore	72	0	0
HENNESSEY NURSING & REHAB	Kingfisher	30	0	0
HENRYETTA COMMUNITY SKILLED HEALTHCARE & REHAB	Okmulgee	24	0	0
HENSLEY NURSING & REHAB	Beckham	34	0	0
HERITAGE AT BRANDON PLACE HEALTH & REHABILITATION	Oklahoma	80	0	0
HERITAGE HILLS LIVING & REHABILITATION CENTER	Pittsburg	NA	0	0
HERITAGE MANOR	Oklahoma	54	0	0
HERITAGE PARK	Oklahoma	49	0	0
HERITAGE SKILLED NURSING AND THERAPY	Pottawatomie	61	0	0
HERITAGE VILLA NURSING CENTER	Washington	62	0	2
HERITAGE VILLAGE NURSING HOME	Hughes	59	0	1
HIGHER CALL NURSING CENTER	Ottawa	*	*	*
HIGHLAND PARK HEALTH CARE	Okmulgee	63	0	2
HILL NURSING HOME, INC.	McCurtain	43	0	1
HILLCREST MANOR NURSING CENTER	Kay	47	0	0
HOBART NURSING & REHAB	Kiowa	37	0	1
HOLIDAY HEIGHTS HEALTHCARE	Cleveland	46	0	1
HOMESTEAD OF HUGO	Choctaw	53	0	0
IGNITE MEDICAL RESORT ADAMS PARC	Washington	48	0	3
IGNITE MEDICAL RESORT NORMAN, LLC	Cleveland	37	0	1
IGNITE MEDICAL RESORT OKC, LLC	Oklahoma	72	0	2
JAN FRANCES CARE CENTER	Pontotoc	58	4	3
KINGWOOD SKILLED NURSING AND THERAPY	Oklahoma	62	0	0
LAKE COUNTRY NURSING CENTER	Love	48	0	0
LAKELAND MANOR, INC	Carter	35	0	0
LAKEVIEW NURSING & REHAB	McIntosh	46	0	0
LANDMARK OF MIDWEST CITY REHABILITATION AND NURSIN	Oklahoma	59	0	0
LANE NURSING & VENTILATOR CARE	Rogers	46	0	0
LATIMER NURSING HOME	Latimer	25	0	0
LEISURE VILLAGE HEALTH CARE CENTER	Tulsa	86	0	0
LEXINGTON NURSING HOME, INC.	Cleveland	47	9	0
LINDSAY NURSING & REHAB	Garvin	38	0	2
LINWOOD VILLAGE NURSING & RETIREMENT APTS	Payne	39	0	0
MAGNOLIA CREEK SKILLED NURSING AND THERAPY	Jackson	87	0	0
MANGUM SKILLED NURSING AND THERAPY	Greer	37	0	2
MAPLE HEALTHCARE AND REHAB	Ottawa	25*	0*	0*
MAPLE LAWN NURSING AND REHABILITATION	Blaine	37	0	0
MAPLEWOOD CARE CENTER	Tulsa	97	0	0
MARLOW NURSING & REHAB	Stephens	31	0	0

Provider Name	County	<b>Current Census</b>	Resident Cases	Staff Cases
MCALESTER NURSING & REHAB	Pittsburg	41	0	0
MCLOUD NURSING CENTER	Pottawatomie	42	0	0
MCMAHON-TOMLINSON NURSING CENTER	Comanche	78*	0*	0*
MEADOWBROOK NURSING CENTER	Mayes	29	0	0
MEADOWLAKE ESTATES	Cleveland	108	0	0
MEDICAL PARK WEST REHABILITATION & SKILLED CARE	Cleveland	94	0	3
MEDICALODGES DEWEY	Washington	37	0	2
MEEKER NURSING CENTER	Lincoln	40*	0*	0*
MEMORIAL HEIGHTS NURSING CENTER	McCurtain	53	0	1
MEMORIAL NURSING CENTER	Tillman	17	0	1
MEMORY CARE CENTER AT EMERALD	Rogers	57	1	0
MERIDIAN NURSING HOME	Stephens	36	0	0
MIAMI NURSING CENTER, LLC	Ottawa	59	0	0
MID-DEL SKILLED NURSING AND THERAPY	Oklahoma	41	0	1
MITCHELL MANOR	Pittsburg	68	0	1
MONROE MANOR	Delaware	37	0	0
MONTEREAU, INC	Tulsa	71	0	0
MONTEVISTA REHABILITATION AND SKILLED CARE	Comanche	92	0	1
MOORELAND HERITAGE MANOR	Woodward	25	0	0
MUSCOGEE (CREEK) NATION SKILLED NURSING FACILITY	Okmulgee	0*	0*	0*
MUSKOGEE NURSING CENTER	Muskogee	34	0	0
NEW HOPE RETIREMENT & CARE CENTER	Pittsburg	48	0	1
NOBLE HEALTH CARE CENTER	Cleveland	90	0	0
NORTH COUNTY CENTER FOR NURSING AND REHABILITATION	Tulsa	43	0	0
NORTH WINDS LIVING CENTER	Oklahoma	27	0	1
NORTHWEST NURSING CENTER	Oklahoma	52	0	2
NOWATA NURSING CENTER	Nowata	30	0	0
OAK HILLS LIVING CENTER	Oklahoma	93	0	2
OAKRIDGE NURSING CENTER	Bryan	52	0	0
OK VETERANS CENTER, TALIHINA	Latimer	*	*	*
OKEMAH CARE CENTER	Okfuskee	39	0	0
OKLAHOMA MEMORY CARE INSTITUTE	Tulsa	23	0	0
OSAGE NURSING HOME, LLC	Nowata	27	0	0
PARC PLACE MEDICAL RESORT	Oklahoma	21	0	0
PARK PLACE HEALTHCARE AND REHAB	Oklahoma	34**	0**	0**
PARKHILL NORTH NURSING HOME	Mayes	40	0	0
PARKLAND MANOR LIVING CENTER	Lincoln	24	0	0
PAULS VALLEY CARE CENTER	Garvin	21	0	0
PERRY GREEN VALLEY NURSING CENTER, LLC	Noble	45	0	2

Provider Name	County	Current Census	Resident Cases	Staff Cases
PLEASANT VALLEY HEALTH CARE CENTER	Muskogee	78	0	0
POCOLA HEALTH AND REHAB	Le Flore	45	8	10
PONCA CITY NURSING & REHABILITATION CENTER	Kay	74	0	3
PURCELL CARE CENTER	McClain	32	1	1
QUAIL RIDGE LIVING CENTER, INC	Delaware	68	0	0
RAINBOW HEALTH CARE COMMUNITY AND RAINBOW ASSISTED	Creek	70	7	5
RAINBOW TERRACE CARE CENTER	Okfuskee	28*	0*	0*
RANCH TERRACE NURSING HOME	Creek	*	0*	0*
RANCHWOOD NURSING CENTER	Canadian	113	0	0
RIVER OAKS SKILLED NURSING AND THERAPY	Canadian	75	0	0
RIVER VALLEY SKILLED NURSING AND THERAPY	Custer	63	0	2
RIVERSIDE HEALTH SERVICES	Le Flore	36	0	0
ROLLING HILLS CARE CENTER	Rogers	47	0	0
RUTH WILSON HURLEY MANOR	Coal	37	0	0
SAINT SIMEONS EPISCOPAL HOME	Tulsa	141	4	0
SAND SPRINGS NURSING AND REHABILITATION	Tulsa	56	0	1
SEILING NURSING CENTER	Dewey	24	0	0
SEMINOLE CARE AND REHABILITATION CENTER	Seminole	84	0	1
SEMINOLE PIONEER NURSING HOME	Seminole	37*	0*	0*
SENIOR SUITES HEALTHCARE	Tulsa	70*	0*	0*
SENIOR VILLAGE HEALTHCARE	McClain	41	0	0
SEQUOYAH EAST NURSING CENTER, LLC	Sequoyah	50	0	0
SEQUOYAH MANOR, LLC	Sequoyah	57	0	0
SEQUOYAH POINTE LIVING CENTER	Tulsa	49	0	0
SEQUOYAH POINTE SKILLED NURSING AND THERAPY	Cherokee	48	0	0
SHADY REST CARE CENTER	Mayes	40	0	0
SHANOAN SPRINGS NURSING AND REHABILITATION	Grady	49	3	3
SHARE MEDICAL CENTER	Woods	29	0	0
SHATTUCK NURSING CENTER	Ellis	39	0	2
SHAWN MANOR NURSING HOME	Kay	34	4	4
SHAWNEE CARE CENTER	Pottawatomie	58	0	0
SHAWNEE COLONIAL ESTATES NURSING HOME	Pottawatomie	75	0	1
SHERWOOD MANOR NURSING HOME	Tulsa	58	0	0
SIENNA EXTENDED CARE & REHAB	Oklahoma	66	0	0
SKIATOOK NURSING HOME,LLC	Osage	37	0	0
SOUTH PARK EAST	Oklahoma	25	0	3
SOUTH POINTE REHABILITATION AND CARE CENTER	Oklahoma	161	1	1
SOUTHBROOK HEALTHCARE, INC	Carter	48	0	0
SOUTHERN HILLS REHABILITATION CENTER	Tulsa	*	0*	0*

Provider Name	County	<b>Current Census</b>	Resident Cases	Staff Cases
SOUTHERN OAKS CARE CENTER	Pawnee	34	0	1
SOUTHERN POINTE LIVING CENTER	Bryan	45	0	0
SPANISH COVE HOUSING AUTHORITY	Canadian	48	0	1
SPIRO NURSING HOME, INC.	Le Flore	58	0	0
ST. ANN'S SKILLED NURSING AND THERAPY	Oklahoma	105	0	4
STILLWATER CREEK SKILLED NURSING AND THERAPY	Payne	71	0	0
STILWELL NURSING AND REHAB	Adair	70	0	1
STROUD HEALTH CARE CENTER SOUTH	Lincoln	53	0	1
SUMMERS HEALTHCARE, LLC	Blaine	21	0	0
SUNSET ESTATES OF PURCELL	McClain	47	0	1
TALIHINA MANOR	Le Flore	28	0	0
TEMPLE MANOR NURSING HOME	Cotton	39	0	0
THE COMMONS	Garfield	82	0	0
THE COTTAGE EXTENDED CARE	Tulsa	81	0	1
THE FOUNTAINS AT CANTERBURY	Oklahoma	*	0*	0*
THE GARDENS	Creek	48	0	1
THE GOLDEN RULE HOME	Pottawatomie	47	0	0
THE GRAND AT BETHANY SKILLED NURSING AND THERAPY	Oklahoma	102	0	1
THE HEALTH CENTER AT CONCORDIA	Oklahoma	28	0	0
THE HIGHLANDS AT OWASSO	Tulsa	88	0	0
THE KING'S DAUGHTERS & SONS NURSING HOME	Bryan	40	0	2
THE LAKES	Oklahoma	63	0	0
THE LIVING CENTER	Garfield	18*	0*	0*
THE LODGE AT BROOKLINE	Oklahoma	42	1	0
THE OAKS HEALTHCARE CENTER	Le Flore	85	0	0
THE REGENCY SKILLED NURSING AND THERAPY	Pottawatomie	96	0	3
THE SPRINGS SKILLED NURSING AND THERAPY	Muskogee	93	1	3
THE TIMBERS SKILLED NURSING AND THERAPY	Oklahoma	96	0	0
THE VILLAGES AT SOUTHERN HILLS	Tulsa	98	0	1
THE WILSHIRE SKILLED NURSING AND THERAPY	Oklahoma	31	0	0
THE WOLFE LIVING CENTER AT SUMMIT RIDGE	Oklahoma	39*	0*	0*
THUNDER CARE AND REHABILITATION	Cleveland	77	1	1
TIDWELL LIVING CENTER	Latimer	*	0*	0*
TOWN OF VICI NURSING HOME	Dewey	41	0	1
TRINITY WOODS, INC.	Tulsa	56	1	3
TULSA NURSING CENTER	Tulsa	94	0	1
TUSCANY VILLAGE NURSING CENTER	Oklahoma	125	0	1
TUTTLE CARE CENTER	Grady	44	0	1
24TH PLACE	Cleveland	60	0	1

Provider Name	County	<b>Current Census</b>	Resident Cases	Staff Cases
UNIVERSITY PARK SKILLED NURSING AND THERAPY MEMORY	Cherokee	68	0	1
UNIVERSITY VILLAGE RETIREMENT COMMUNITY	Tulsa	60	0	0
VIAN NURSING & REHAB, LLC	Sequoyah	50	0	0
VILLAGE HEALTH CARE CENTER	Tulsa	45	0	0
WAGONER HEALTH & REHAB	Wagoner	49	0	0
WALNUT GROVE LIVING CENTER	Pittsburg	67	1	2
WARR ACRES NURSING CENTER	Oklahoma	40	0	0
WASHITA VALLEY LIVING CENTER	Garvin	33	0	2
WESTBROOK HEALTHCARE, INC	Jefferson	30	0	0
WESTERN SKILLED NURSING AND THERAPY	Harper	26	0	0
WESTHAVEN NURSING HOME	Payne	57	0	1
WEWOKA HEALTHCARE CENTER	Seminole	43	0	0
WHISPERING OAKS	Carter	*	0*	0*
WILDEWOOD SKILLED NURSING AND THERAPY	Oklahoma	59	0	2
WILKINS HEALTH & REHABILITATION COMMUNITY	Stephens	105	0	0
WILLOW CREEK HEALTH CARE	Logan	47	0	0
WILLOW HAVEN NURSING HOME	Kay	30	0	0
WILLOW PARK HEALTH CARE CENTER	Comanche	64	0	0
WILSON NURSING CENTER	Carter	25	4	2
WINDRIDGE NURSING AND REHABILITATION CENTER	Ottawa	36	0	1
WINDSOR HILLS NURSING CENTER	Oklahoma	59	0	0
WOODLANDS SKILLED NURSING AND THERAPY	Okmulgee	51	0	1
WOODVIEW HOME, INC.	Carter	41	0	0
WOODWARD SKILLED NURSING AND THERAPY	Woodward	55	3	3
YORK MANOR NURSING HOME	Muskogee	43	0	0
ZARROW POINTE	Tulsa	58	0	0

Source: Data from COVID-19 Nursing Home Data Week ending 9/4/2022

Notes: \*Facility did not report data/had missing data for 1 or more weeks.

Additional data can be found at https://data.cms.gov/covid-19/covid-19-nursing-home-data

<sup>\*\*</sup>Facility did not pass quality assurance check.

### **ACKNOWLEDGEMENT**

The weekly report is made by possible through the efforts of county and city public health and healthcare professionals.

.....

## **NOTES**

Every effort is made to ensure accuracy and the data is up-to-date for the time period reported.

### **DISCLAIMER**

The purpose of publishing aggregated statistical COVID-19 data through the OSDH Dashboard, the Executive Order Report, and the Weekly Epidemiology and Surveillance Report is to support the needs of the general public in receiving important and necessary information regarding the state of the health and safety of the citizens of Oklahoma. These resources may be used only for statistical purposes and may not be used in any way that would determine the identity of any reported cases.