### OKLAHOMA COVID-19 WEEKLY REPORT

Weekly Epidemiology and Surveillance Report October 16-22, 2022



**PURPOSE** To provide up-to-date weekly epidemiological data on COVID-19 in Oklahoma.

## WEEKLY SUMMARY FOR OCTOBER 16-22, 2022

Cases <sup>1</sup>	
Previously Reported Cases	1,205,511
New Cases week of October 16-22, 2022	2,013
Total Cumulative Cases	1,208,316
Deaths	
Previously Reported Deaths	14,943
Newly Reported Deaths	18
Total Deaths	14,961

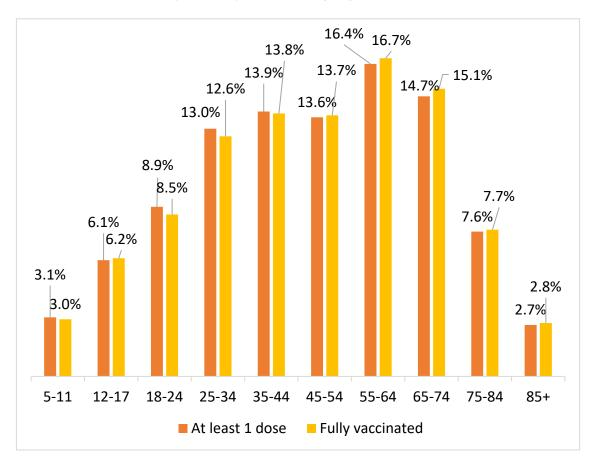
<sup>1.</sup> Weekly case total is based on the number of cases with a symptom onset/specimen collection date in the given time frame. The cumulative total includes new cases as well as older cases identified as a result of delayed reported.

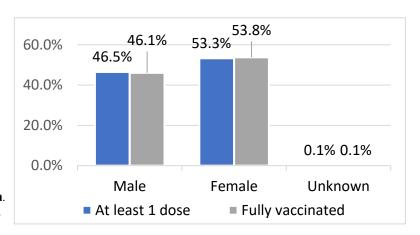
## COVID- 19 VACCINE DATA BY TOTAL AND KEY METRICS<sup>1</sup>

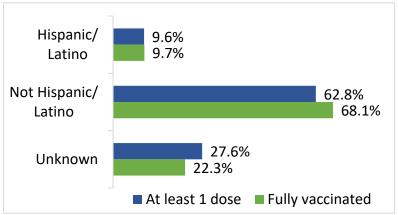
	Oct 16 – Oct 22	Total Number
Doses Administered	36,790	5,270,465
At least 1 dose <sup>2</sup>	1,131	2,271,750
Fully vaccinated <sup>3</sup>	994	1,929,021

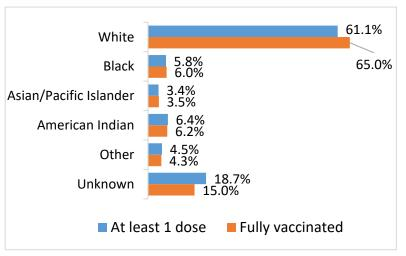
#### 1. Doses administered amount does not include doses administered by federal entities in Oklahoma.

- 2. At least one does refers to individuals (ages 5 years+) receiving Pfizer and Moderna COVID-19 vaccines and/or receiving single shot of J&J/Janssen Vaccine.
- 3. Fully vaccinated refers to individuals (ages 5 years+) fully vaccinated after receiving either Pfizer and/or Moderna COVID-19 vaccines (both doses) and/or receiving single shot of J&J/Janssen Vaccine.





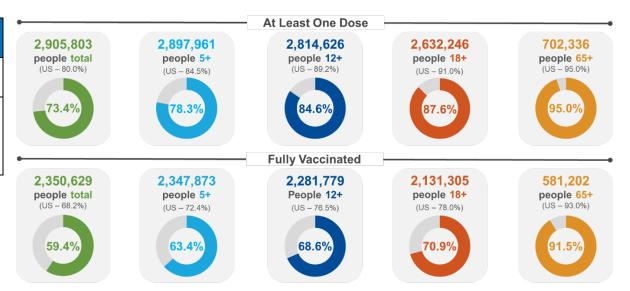




## COVID-19 VACCINATIONS IN OKLAHOMA - FEDERAL AND STATE, AS OF OCTOBER 20, 2022

	Count*	Adult Rate per 100K
Total Doses Administered	6,402,950	195,369
Additional doses (booster/3rd) Administered	945,977	N/A

<sup>\*</sup>Includes state and federal administered doses.



Percent of 5+ Population with At Least 1 Dose- Oklahoma Counties

County	At Least 1 Dose (%)	County	At Least 1 Dose (%)	County	At Least 1 Dose (%)	County	At Least 1 Dose (%)	County	At Least 1 Dose (%)
Adair	60.3%	Cotton	63.8%	Jackson	69.2%	McIntosh	66.8%	Roger Mills	45.1%
Alfalfa	54.9%	Craig	72.5%	Jefferson	53.6%	Murray	56.6%	Rogers	60.2%
Atoka	45.1%	Creek	55.8%	Johnston	55.4%	Muskogee	72.7%	Seminole	68.8%
Beaver	41.8%	Custer	62.5%	Kay	56.2%	Noble	79.6%	Sequoyah	58.7%
Beckham	51.9%	Delaware	58.7%	Kingfisher	59.9%	Nowata	63.0%	Stephens	62.3%
Blaine	59.1%	Dewey	31.1%	Kiowa	64.5%	Okfuskee	57.5%	Texas	62.2%
Bryan	57.2%	Ellis	43.2%	Latimer	42.8%	Oklahoma	91.9%	Tillman	64.2%
Caddo	83.5%	Garfield	65.7%	LeFlore	50.8%	Okmulgee	53.6%	Tulsa	84.7%
Canadian	79.9%	Garvin	59.6%	Lincoln	52.6%	Osage	45.6%	Wagoner	62.0%
Carter	60.0%	Grady	50.9%	Logan	46.2%	Ottawa	52.5%	Washington	62.4%
Cherokee	72.7%	Grant	53.4%	Love	56.9%	Pawnee	63.5%	Washita	50.5%
Choctaw	46.0%	Greer	45.4%	Major	61.1%	Payne	64.8%	Woods	53.4%
Cimarron	44.3%	Harmon	63.0%	Marshall	60.6%	Pittsburg	58.9%	Woodward	47.8%
Cleveland	78.0%	Harper	54.6%	Mayes	58.7%	Pontotoc	68.3%		
Coal	51.6%	Haskell	52.5%	McClain	63.2%	Pottawatomie	67.6%		
Comanche	83.3%	Hughes	58.6%	McCurtain	48.1%	Pushmataha	44.4%		

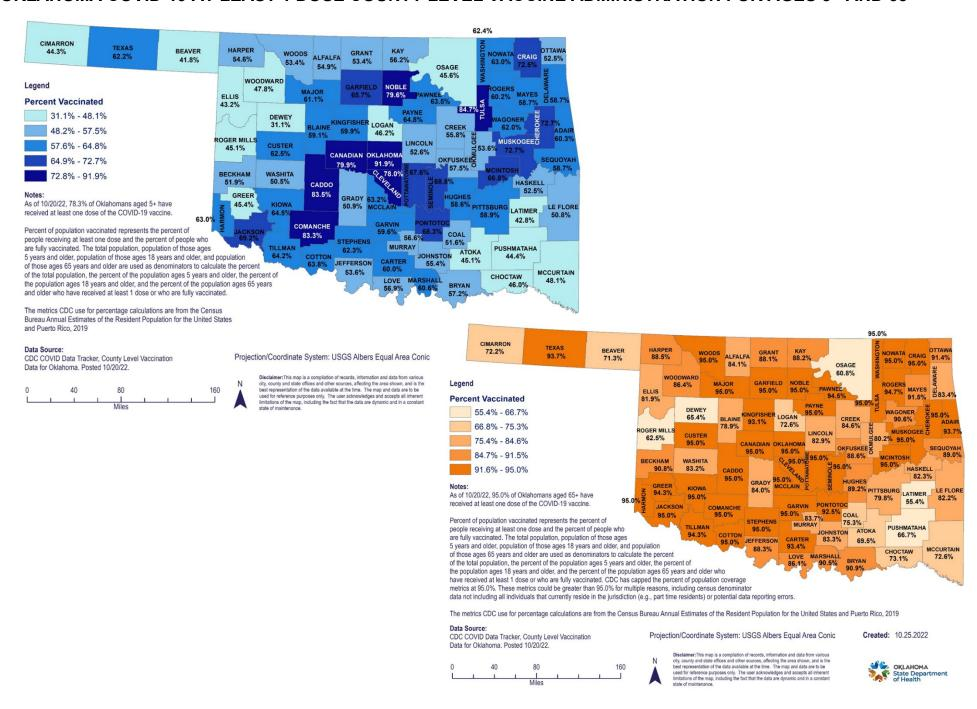
Source: CDC COVID Data Tracker - COVID-19 Vaccinations in the United States and COVID-19 Integrated County View. Posted: 10/20/2022.

## STATE ADMINISTERED COVID- 19 VACCINATION DEMOGRAPHICS\*

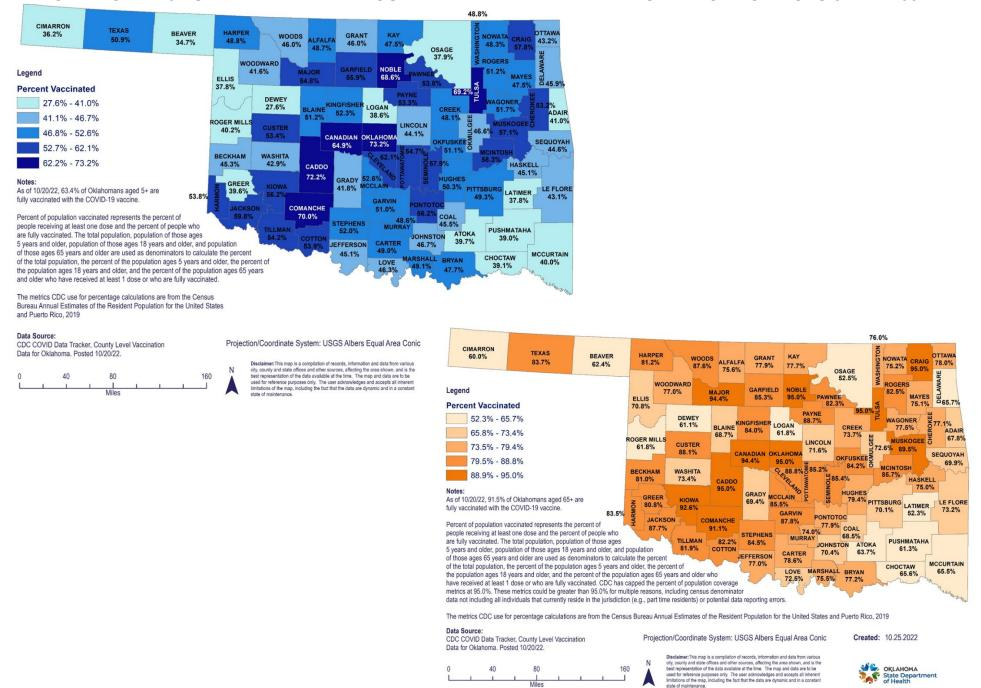
		Total Population ≥5 years of age	People who received at least 1 dose	People who are fully vaccinated
Oklahoma		3,727,267	2,271,750 (60.9%)	1,929,021 (51.8%)
Gender				
	Male	1,841,326 (49.4%)	1,056,955 (57.4%)	889,772 (48.3%)
	Female	1,885,941 (50.6%)	1,211,719 (64.3%)	1,037,298 (55.0%)
	Unknown		3,076	1,951
Age group				
	5-11	376,571 (10.1%)	69,878 (18.6%)	56,824 (15.1%)
	12-17	323,433 (8.7%)	137,953 (42.7%)	119,034 (36.8%)
	18-24	381,974 (10.2%)	200,488 (52.5%)	163,946 (42.9%)
	25-34	545,036 (14.6%)	293,805 (53.9%)	242,299 (44.5%)
	35-44	505,948 (13.6%)	315,039 (62.3%)	265,660 (52.5%)
	45-54	451,176 (12.1%)	308,384 (68.4%)	263,020 (58.3%)
	55-64	489,970 (13.1%)	371,442 (75.8%)	320,812 (65.5%)
	65-74	380,547 (10.2%)	333,175 (87.6%)	290,536 (76.3%)
	75-84	197,625 (5.3%)	171,552 (86.8%)	148,987 (75.4%)
	85+	74,987 (2.0%)	62,202 (83.0%)	52,998 (70.7%)
Race				
	White	2,889,695 (77.5%)	1,387,775 (48.0%)	1,253,264 (43.4%)
	Black	330,151 (8.9%)	131,960 (40.0%)	115,211 (34.9%)
	Asian/PI	107,435 (2.9%)	78,395 (73.0%)	68,390 (63.7%)
	American Indian	399,986 (10.7%)	146,487 (36.6%)	119,419 (29.9%)
	Other	-	101,722	82,445
	Unknown	-	425,411	290,292
Ethnicity				
	Hispanic or Latino	403,212 (10.8%)	217,673 (54.0%)	186,605 (46.3%)
	Not Hispanic or Latino	3,324,055 (89.2%)	1,426,836 (42.9%)	1,312,980 (39.5%)
	Unknown	-	627,241	429,436

Note: Fully vaccinated refers to individuals (ages 5 years+) completing series after receiving either Pfizer and/or Moderna COVID-19 vaccines (both doses) and/or receiving single shot of J&J/Janssen Vaccine. Data Source: 1. Vintage 2020 bridged-race postcensal population estimates files contain estimates of the resident population of the United States as of April 1, 2010 - July 1, 2020 (based on the 2010 census). Released by the National Center for Health Statistics (NCHS) 2. Vaccination Reporting Specification (CVRS) Dataset - Oklahoma State Immunization Information System (OSIIS); Data reflect information entered as of 11:59PM 10/22/2022. \*Data does not include doses administered by federal entities in Oklahoma.

#### OKLAHOMA COVID-19 AT LEAST 1 DOSE COUNTY LEVEL VACCINE ADMINISTRATION FOR AGES 5+ AND 65+

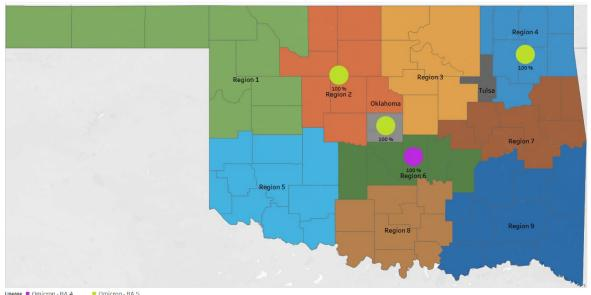


### OKLAHOMA COVID-19 FULLY VACCINATED COUNTY LEVEL VACCINE ADMINISTRATION FOR AGES 5+ AND 65+



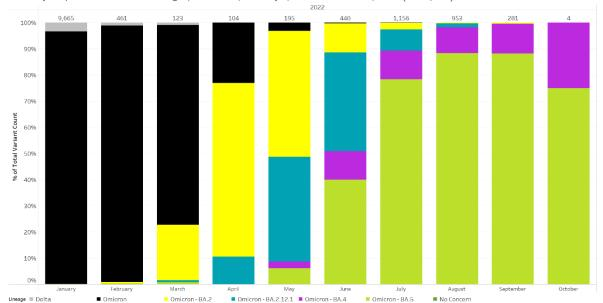
## **COVID-19 VARIANT STRAINS SEQUENCED\***

Variant Proportions by Region, Dates of Specimen Collection: October 2, 2022 - October 11, 2022, (N=4):



\*No results for sequenced specimens collected between 10/2-10/11 were available at the time of this report for Region 1, 5, 7, 8, 9 and Tulsa.

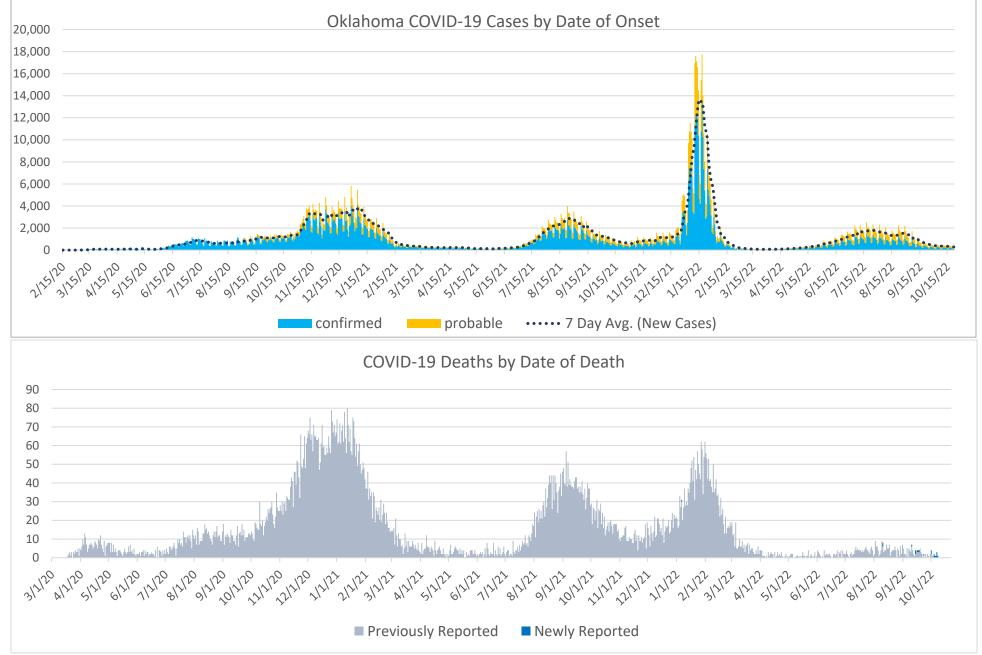




Note: Data presented represent samples sequenced by the Oklahoma Public Health Lab (PHL) or other Reference Labs that reported the results to the OSDH. The PHL sequences all samples which are received and that meet necessary sample collection and specimen quality requirements. As additional samples are sequenced, these percentages may change.

### **CASES AND DEATHS**

New cases (by date of onset) and new deaths (by date of death) of COVID-19 in Oklahoma, February 2020 - October 2022



Please note the different axes for new cases (top—from 0 to 20,000 for new cases) and new deaths (bottom—from 0 to 90 for new deaths).

## **DEMOGRAPHIC INFORMATION FOR 2022 CASES AS OF OCTOBER 26, 2022**

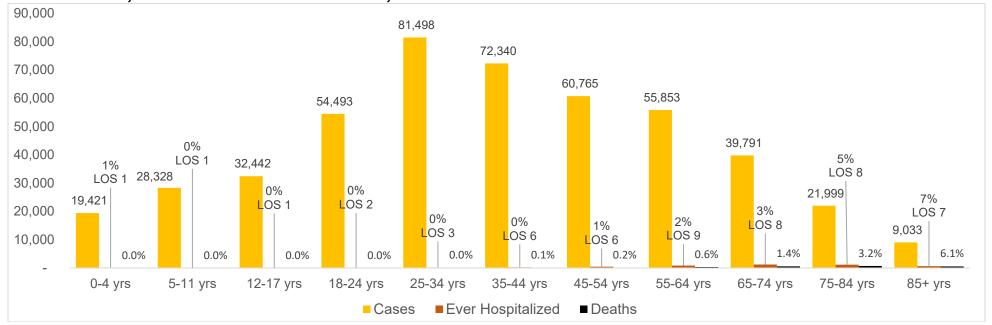
	Case			aths	2022	2022	
	count (%)¹		count (%) <sup>1</sup>		Incidence Rate <sup>2</sup>	Mortality Rate	
Oklahoma	476,012		2,362		11,957.7	59.3	
Gender							
Male	207,527	(43.6)	1,327	(56.2)	10,528.1	67.3	
Female	268,485	(56.4)	1,035	(43.8)	13,360.1	51.5	
Unknown	0	(0.0)	0	(0.0)			
Age group							
Under 1- 4	19,421	(4.1)	3	(0.1)	7,660.7	1.2	
5-11	28,328	(6.0)	1	(0.0)	7,522.6	0.3	
12-17	32,442	(6.8)	0	(0.0)	10,030.5	0.0	
18-24	54,493	(11.4)	4	(0.2)	14,266.2	1.0	
25-34	81,498	(17.1)	18	(8.0)	14,952.8	3.3	
35-44	72,340	(15.2)	57	(2.4)	14,297.9	11.3	
45-54	60,765	(12.8)	136	(5.8)	13,468.1	30.1	
55-64	55,853	(11.7)	333	(14.1)	11,399.3	68.0	
65-74	39,791	(8.4)	559	(23.7)	10,456.3	146.9	
75-84	21,999	(4.6)	700	(29.6)	11,131.7	354.2	
85+	9,033	(1.9)	551	(23.3)	12,046.1	734.8	
Unknown	49	(0.0)	0	(0.0)			
Race							
American Indian or Alaska Native	58,396	(12.3)	114	(4.8)	15,280.8	29.8	
Asian or Pacific Islander	6,830	(1.4)	14	(0.6)	6,491.3	13.3	
Black or African American	28,324	(6.0)	113	(4.8)	9,130.6	36.4	
At Least 2 or More Races	988	(0.2)	3	(0.1)	383.8	1.2	
White	233,856	(49.1)	1,447	(61.3)	7,992.9	49.5	
Unknown/Other	147,618	(31.0)	671	(28.4)			
Ethnicity		•		•			
Hispanic or Latino	28,431	(6.0)	55	(2.3)	6,283.3	12.2	
Not Hispanic or Latino	257,234	(54.0)	1,278	(54.1)	7,290.6	36.2	
Unknown/Other	190,347	(40.0)	1,029	(43.6)	•		

<sup>1.</sup> Percentages may not add up to 100 due to rounding. 2. Rate per 100,000 population based on 2020 Census Population data.

# NEW CASES FOR WEEK OF OCTOBER 16-22, AND HOSPITALIZATIONS AND DEATHS OCCURRING IN THE PAST 90 DAYS

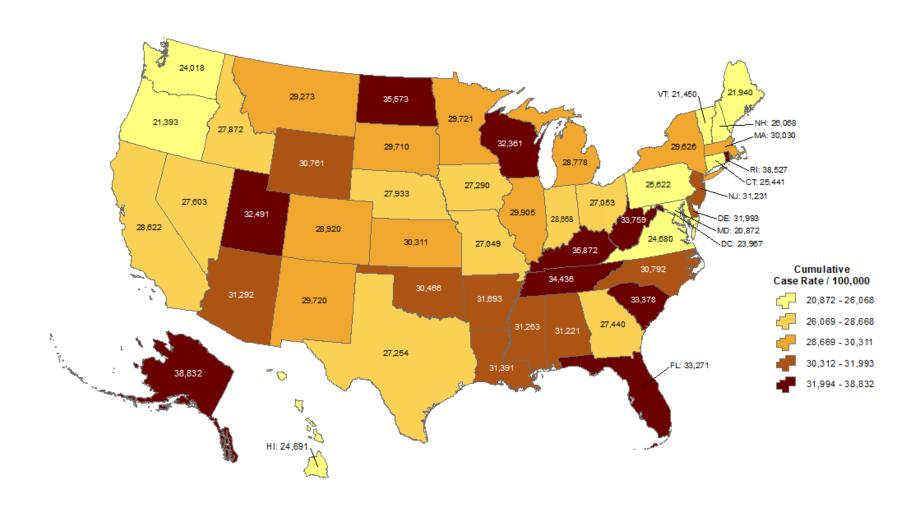
Age group	Percentage of Population Fully Vaccinated	New Cases (%)	Hospitalizations Admitted in the Past 90 Days (%)	Deaths Occurring in the Past 90 Days (%)
Under 1- 4	-	87 (4.3%)	43 (4.8%)	0 (0.0%)
5-11	15.1%	79 (3.9%)	13 (1.4%)	0 (0.0%)
12-17	36.8%	60 (3.0%)	6 (0.7%)	0 (0.0%)
18-24	42.9%	170 (8.4%)	11 (1.2%)	0 (0.0%)
25-34	44.5%	245 (12.2%)	24 (2.7%)	0 (0.0%)
35-44	52.5%	231 (11.5%)	35 (3.9%)	5 (1.9%)
45-54	58.3%	233 (11.6%)	71 (7.9%)	15 (5.8%)
55-64	65.5%	315 (15.6%)	125 (13.9%)	24 (9.2%)
65-74	76.3%	279 (13.9%)	218 (24.2%)	44 (16.9%)
75-84	75.4%	209 (10.4%)	206 (22.9%)	89 (34.2%)
85+	70.7%	105 (5.2%)	149 (16.5%)	83 (31.9%)
Unknown	-	0 (0.0%)	0 (0.0%)	0 (0.0%)

## 2022 CASES, PERCENT HOSPITALIZED, AVERAGE LENGTH OF STAY AND DEATHS BY AGE GROUP



# OKLAHOMA IN COMPARISON Cumulative incidence of reported COVID-19 cases

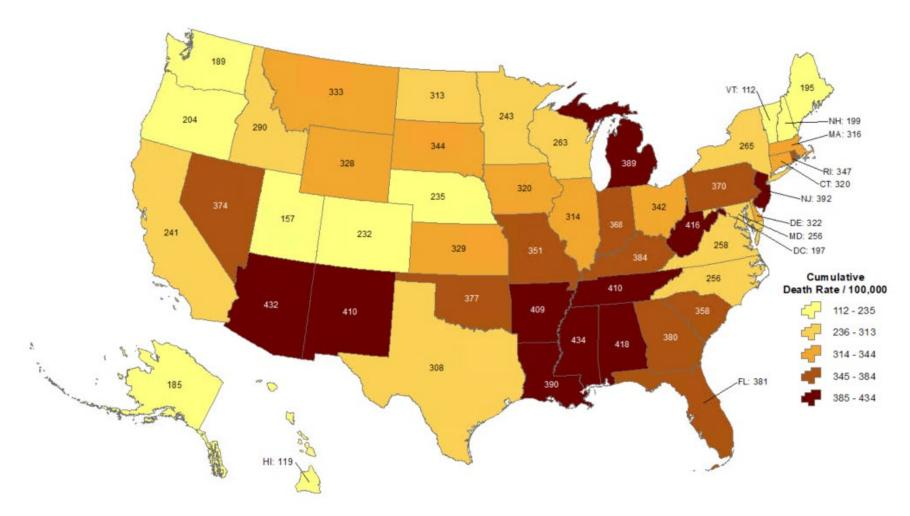
Oklahoma ranks **20** (out of all States and DC) in the cumulative incidence (per 100,000 persons) of reported COVID-19 cases in the US.



Data from CDC. Available at <a href="https://www.cdc.gov/covid-data-tracker/index.html">https://www.cdc.gov/covid-data-tracker/index.html</a>
Data as of October 26, 2022

## **Cumulative death rate of reported COVID-19 cases\***

Oklahoma ranks 14 (out of all States and DC) in the cumulative death rate (per 100,000 persons) of reported COVID-19 cases in the US.

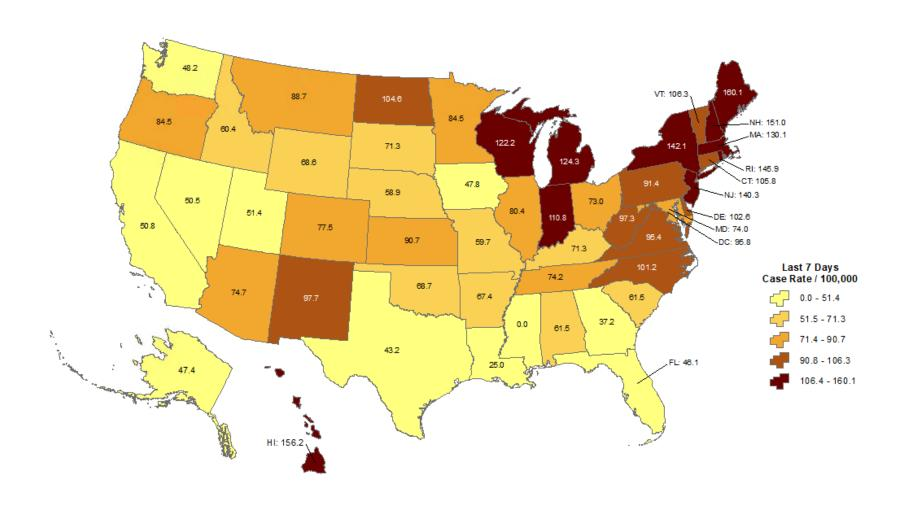


\*Due to discrepancies between CDC death counts and OSDH data, this map has not been updated in this week's report and instead reflects rates from data as of October 18, 2022. OSDH is following up with CDC to resolve the discrepancy.

Data from CDC. Available at <a href="https://www.cdc.gov/covid-data-tracker/index.html">https://www.cdc.gov/covid-data-tracker/index.html</a> Data as of October 18, 2022

## Cumulative incidence of reported COVID-19 cases in last 7 days

Oklahoma ranks 33 (out of all States and DC) in the cumulative incidence (per 100,000 persons) of reported COVID-19 cases in the last 7 days.

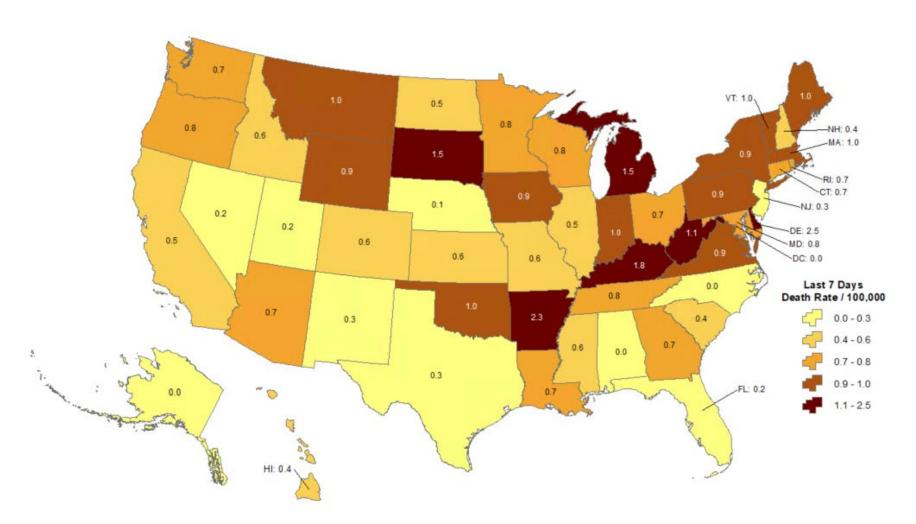


Data from CDC. Available at <a href="https://www.cdc.gov/covid-data-tracker/index.html">https://www.cdc.gov/covid-data-tracker/index.html</a> Data as of October 26, 2022

NOTE: Totals per 100,000 people in the last 7 days are calculated as the 7-day moving average of new cases or deaths (October 4, 2022 + 6 preceding days divided by 7) per 100,000 people using the U.S. Census Bureau, 2019.

## Cumulative death rate of reported COVID-19 cases in last 7 days\*

Oklahoma ranks 11 (out of all States and DC) in the cumulative death rate (per 100,000 persons) of reported COVID-19 cases in the last 7 days.

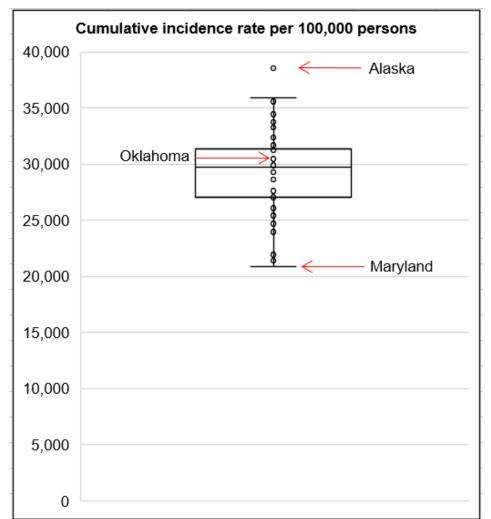


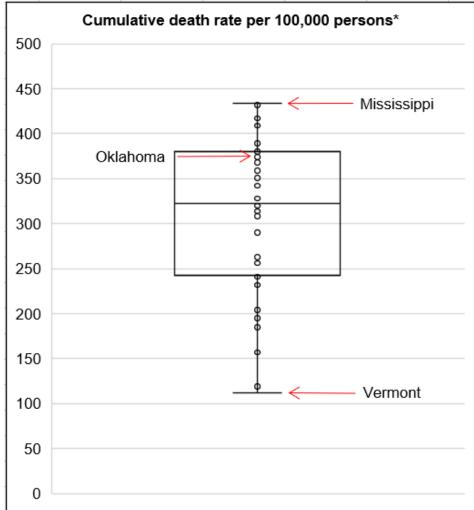
\*Due to discrepancies between CDC death counts and OSDH data, this map has not been updated in this week's report and instead reflects rates from data as of October 18, 2022. OSDH is following up with CDC to resolve the discrepancy.

Data from CDC. Available at <a href="https://www.cdc.gov/covid-data-tracker/index.html">https://www.cdc.gov/covid-data-tracker/index.html</a>: Data as of October 18, 2022

NOTE: Totals per 100,000 people in the last 7 days are calculated as the 7-day moving average of new cases or deaths (October 4, 2022 + 6 preceding days divided by 7) per 100,000 people using the U.S. Census Bureau, 2019.

## Cumulative incidence and cumulative death rate\* of reported COVID-19 cases





**Interpretation**: Oklahoma has cumulative incidence rate that is **between the 50**<sup>th</sup> **and 75**<sup>th</sup> **percentile** of the US and cumulative death rate that is **just below the 75**<sup>th</sup> **percentile** for the US.

\*Due to discrepancies between CDC death counts and OSDH data, the cumulative death rate plot has not been updated in this week's report and instead reflects rates from data as of October 18, 2022. OSDH is following up with CDC to resolve the discrepancy.

Data from CDC. Available at <a href="https://www.cdc.gov/covid-data-tracker/index.html">https://www.cdc.gov/covid-data-tracker/index.html</a> Data as of October 25, 2022

### **OKLAHOMA EXCESS DEATH ANALYSIS**

- + indicates observed count above threshold
- Predicted number of deaths from all causes
- average expected number of deaths
- upper bound threshold for excess deaths

## Weekly number of deaths (from all causes)

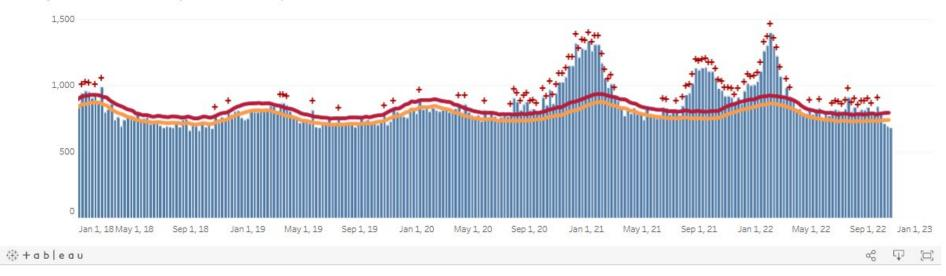


Figure notes: Contains data up to the week-ending date of October 15, 2022. Data in recent weeks are incomplete. Only 60% of the death records are submitted to NCHS within 10 days of the date of death, and completeness varies by jurisdiction.

Source: CDC, National Center for Health Statistics, <a href="https://www.cdc.gov/nchs/nvss/vsrr/covid19/excess">https://www.cdc.gov/nchs/nvss/vsrr/covid19/excess</a> deaths.htm#dashboard, accessed October 26, 2022

## COVID-19 LONG TERM CARE FACILITY CASES, Week Ending 10/9/22

Provider Name	County	Current Census	Resident Cases	Staff Cases
ACCEL AT CRYSTAL PARK	Oklahoma	54	1	0
ADA CARE CENTER	Pontotoc	41	0	0
AMBASSADOR MANOR NURSING CENTER	Tulsa	113	0	0
ANADARKO NURSING & REHAB	Caddo	66	0	0
ANTLERS MANOR	Pushmataha	35	0	0
ARBOR VILLAGE	Creek	69	0	0
ARTESIAN HOME	Murray	37	0	0
ASCENSION LIVING VIA CHRISTI VILLAGE PONCA CITY	Kay	41	0	0
ASPEN HEALTH AND REHAB	Tulsa	100	1	3
ATOKA MANOR	Atoka	37	0	0
AYERS NURSING HOME	Kiowa	67	0	0
BALLARD NURSING CENTER	Pontotoc	50	0	0
BAPTIST VILLAGE OF OKLAHOMA CITY	Oklahoma	84	0	0
BAPTIST VILLAGE OF OWASSO	Tulsa	58	5	2
BARNSDALL NURSING HOME	Osage	29*	0*	0*
BARTLESVILLE HEALTH AND REHABILITATION COMMUNITY	Washington	59	0	0
BEACON RIDGE	Creek	51	0	1
BEADLES NURSING HOME	Woods	52	0	0
BEARE MANOR	Pittsburg	35	0	0
BEAVER COUNTY NURSING HOME	Beaver	38	0	0
BELL AVENUE NURSING CENTER	Beckham	39	0	0
BELLEVUE HEALTH & REHABILITATION CENTER	Oklahoma	145	3	12
BETTY ANN NURSING CENTER	Delaware	49	0	0
BINGER NURSING AND REHABILITATION	Caddo	36	0	0
BLUE RIVER HEALTHCARE, INC	Johnston	42	0	0
BOYCE MANOR NURSING HOME	Hughes	43	0	0
BRADFORD VILLAGE HEALTHCARE CENTER	Oklahoma	85	0	0
BRENTWOOD EXTENDED CARE & REHAB	Muskogee	48*	0*	0*
BROADWAY LIVING CENTER	Cleveland	82	0	0
BROADWAY MANOR NURSING HOME	Muskogee	67	0	1
BROKEN ARROW NURSING HOME, INC	Tulsa	62	0	0
BROKEN BOW NURSING HOME	McCurtain	58	0	0
BROOKSIDE NURSING CENTER	Marshall	42	0	0
BROOKWOOD SKILLED NURSING AND THERAPY	Oklahoma	109	0	0
BURFORD MANOR	Murray	45	0	0
CALERA MANOR	Bryan	66	0	0
CALLAWAY NURSING HOME	Murray	44	0	0

Provider Name	County	<b>Current Census</b>	Resident Cases	Staff Cases
CAPITOL HILL SKILLED NURSING AND THERAPY	Oklahoma	53	0	0
CARNEGIE NURSING HOME, INC.	Caddo	28	0	0
CEARU MEDICAL RESORT	Tulsa	76	1	0
CEDAR CREST MANOR	Comanche	61	1	0
CEDARCREST CARE CENTER	Tulsa	59	0	0
CHANDLER THERAPY & LIVING CENTER LLC	Lincoln	33	0	0
CHECOTAH NURSING CENTER	McIntosh	38*	0*	0*
CHEROKEE COUNTY NURSING CENTER	Cherokee	90	0	0
CHICKASHA NURSING CENTER, INC	Grady	33	0	1
CHOCTAW NATION NURSING HOME	Pushmataha	23	0	0
CIMARRON NURSING CENTER	Kingfisher	58	0	0
CIMARRON POINTE CARE CENTER	Creek	33	0	0
CLAREMORE SKILLED NURSING AND THERAPY	Rogers	71	0	0
CLEVELAND MANOR NURSING HOME	Pawnee	50	0	0
CLINTON THERAPY & LIVING CENTER	Custer	36	0	0
COLONIAL MANOR II	Harmon	31	0	0
COLONIAL MANOR NURSING HOME	Tulsa	51	0	0
COLONIAL PARK MANOR	Okfuskee	68	0	0
COLONIAL TERRACE CARE CENTER	Mayes	46	0	0
COMMUNITY HEALTH CARE OF GORE	Sequoyah	48	0	0
COMMUNITY HEALTH CENTER	Grant	30	0	0
CORDELL CHRISTIAN HOME	Washita	50	1	1
CORN HERITAGE VILLAGE AND REHAB	Washita	78	6	0
CORN HERITAGE VILLAGE AND REHAB OF WEATHERFORD	Custer	63	0	3
COTTONWOOD CREEK SKILLED NURSING & THERAPY	Grady	65	0	0
COUNTRY CLUB CARE NURSING AND REHABILITATION	Stephens	59	0	0
COUNTRYSIDE ESTATES	Muskogee	70	0	0
COVENANT LIVING AT INVERNESS	Creek	29	0	0
COWETA MANOR NURSING HOME	Wagoner	67	0	0
CROSS TIMBERS NURSING AND REHABILITATION	Oklahoma	81	0	0
DR W F & MADA DUNAWAY MANOR	Texas	63	0	0
DRUMRIGHT NURSING HOME	Creek	40	0	0
EASTGATE VILLAGE RETIREMENT CENTER	Muskogee	78	0	0
EASTWOOD MANOR	Ottawa	42	0	0
EDMOND HEALTH CARE CENTER	Oklahoma	79	0	0
EL RENO POST-ACUTE REHABILITATION CENTER	Canadian	42	0	0
ELK CITY NURSING AND REHABILITATION CENTER	Beckham	54	0	0
ELK CROSSING	Stephens	78	0	0
ELMBROOK HOME	Carter	67	0	0

Provider Name	County	<b>Current Census</b>	Resident Cases	Staff Cases
ELMBROOK OF HUGO	Choctaw	51	1	0
ELMWOOD MANOR NURSING HOME	Seminole	39	0	1
EMERALD CARE CENTER CLAREMORE	Rogers	100	3	0
EMERALD CARE CENTER MIDWEST	Oklahoma	63	1	2
EMERALD CARE CENTER SOUTHWEST LLC	Oklahoma	62	0	0
EMERALD CARE CENTER TULSA	Tulsa	56	0	0
ENGLISH VILLAGE SKILLED NURSING AND THERAPY	Jackson	62	0	0
ENID SENIOR CARE	Garfield	56	0	0
EPWORTH VILLA HEALTH SERVICES	Oklahoma	64	0	0
EUFAULA MANOR NURSING AND REHABILITATION CENTER	McIntosh	53	1	0
FAIRFAX MANOR	Osage	24	0	0
FAIRMONT SKILLED NURSING AND THERAPY	Oklahoma	95	0	0
FAIRVIEW FELLOWSHIP HOME FOR SENIOR CITIZENS, INC	Major	63	0	0
FAMILY CARE CENTER OF KINGSTON	Marshall	33	0	0
FIRST SHAMROCK CARE CENTER	Kingfisher	42	0	0
FOREST HILLS CARE AND REHABILITATION CENTER	Tulsa	123	0	0
FORREST MANOR NURSING CENTER	Washington	65	0	0
FORT GIBSON NURSING HOME	Muskogee	45	0	0
FOUNTAIN VIEW MANOR, INC	Okmulgee	77	0	0
FOUR SEASONS REHABILITATION & CARE	Bryan	45	1	0
FRANCISCAN VILLA	Tulsa	89	0	0
GARLAND ROAD NURSING & REHAB CENTER	Garfield	99	0	0
GLENHAVEN RETIREMENT VILLAGE	Grady	42	0	0
GLENWOOD SKILLED NURSING AND THERAPY	Tulsa	77	0	0
GOLDEN AGE NURSING HOME OF GUTHRIE, LLC	Logan	105	0	0
GOLDEN OAKS VILLAGE	Garfield	64	0	0
GRACE SKILLED AND NURSING THERAPY NORMAN	Cleveland	109	9	2
GRACE SKILLED NURSING AND THERAPY JENKS	Tulsa	117	0	0
GRACEWOOD HEALTH & REHAB	Tulsa	54	3	1
GRAN GRANS PLACE	Canadian	30	0	0
GRAND LAKE VILLA	Delaware	59	0	0
GREEN COUNTRY CARE CENTER	Tulsa	76	3	4
GREENBRIER NURSING HOME	Garfield	90	0	0
GREGSTON NURSING HOME, INC.	Stephens	57	0	0
GROVE NURSING CENTER	Delaware	42	0	0
HARRAH NURSING CENTER	Oklahoma	67	0	0
HASKELL CARE CENTER	Muskogee	36	0	0
HASKELL COUNTY NURSING CENTER, INC	Haskell	55	0	0
HEARTSWORTH CENTER FOR NURSING & REHABILITATION	Craig	72	0	1

Provider Name	County	Current Census	Resident Cases	Staff Cases
HEAVENER NURSING & REHAB	Le Flore	68	0	0
HENNESSEY NURSING & REHAB	Kingfisher	35	0	0
HENRYETTA COMMUNITY SKILLED HEALTHCARE & REHAB	Okmulgee	25	0	0
HENSLEY NURSING & REHAB	Beckham	34	0	0
HERITAGE AT BRANDON PLACE HEALTH & REHABILITATION	Oklahoma	79	2	0
HERITAGE HILLS LIVING & REHABILITATION CENTER	Pittsburg	NA	0	0
HERITAGE MANOR	Oklahoma	54*	0*	0*
HERITAGE PARK	Oklahoma	51	0	0
HERITAGE SKILLED NURSING AND THERAPY	Pottawatomie	60	0	0
HERITAGE VILLA NURSING CENTER	Washington	59	0	0
HERITAGE VILLAGE NURSING HOME	Hughes	62	0	0
HIGHER CALL NURSING CENTER	Ottawa	*	*	*
HIGHLAND PARK HEALTH CARE	Okmulgee	63	0	0
HILL NURSING HOME, INC.	McCurtain	39	0	0
HILLCREST MANOR NURSING CENTER	Kay	52	0	0
HOBART NURSING & REHABILITATION	Kiowa	36	0	0
HOLIDAY HEIGHTS HEALTHCARE	Cleveland	43	0	0
HOMESTEAD OF HUGO	Choctaw	52	0	0
IGNITE MEDICAL RESORT ADAMS PARC	Washington	51	2	1
IGNITE MEDICAL RESORT NORMAN, LLC	Cleveland	41	0	0
IGNITE MEDICAL RESORT OKC, LLC	Oklahoma	70	0	0
JAN FRANCES CARE CENTER	Pontotoc	48	0	0
KINGWOOD SKILLED NURSING AND THERAPY	Oklahoma	60	0	0
LAKE COUNTRY NURSING CENTER	Love	47	0	0
LAKELAND MANOR, INC	Carter	39	0	0
LAKEVIEW NURSING & REHAB	McIntosh	51	0	0
LANDMARK OF MIDWEST CITY REHABILITATION AND NURSIN	Oklahoma	60	0	0
LANE NURSING & VENTILATOR CARE	Rogers	47	0	0
LATIMER NURSING HOME	Latimer	21	0	0
LEISURE VILLAGE HEALTH CARE CENTER	Tulsa	79	0	0
LEXINGTON NURSING HOME, INC.	Cleveland	40*	0*	0*
LINDSAY NURSING & REHAB	Garvin	39	0	0
LINWOOD VILLAGE NURSING & RETIREMENT APTS	Payne	41	0	0
MAGNOLIA CREEK SKILLED NURSING AND THERAPY	Jackson	82	0	0
MANGUM SKILLED NURSING AND THERAPY	Greer	42	0	0
MAPLE HEALTHCARE AND REHAB	Ottawa	27	0	0
MAPLE LAWN NURSING AND REHABILITATION	Blaine	37	0	0
MAPLEWOOD CARE CENTER	Tulsa	92	0	0
MARLOW NURSING & REHAB	Stephens	29	0	0

Provider Name	County	<b>Current Census</b>	Resident Cases	Staff Cases
MCALESTER NURSING & REHAB	Pittsburg	44	0	0
MCLOUD NURSING CENTER	Pottawatomie	8	6	1
MCMAHON-TOMLINSON NURSING CENTER	Comanche	82	0	0
MEADOWBROOK NURSING CENTER	Mayes	30	0	0
MEADOWLAKE ESTATES	Cleveland	96	0	0
MEDICAL PARK WEST REHABILITATION & SKILLED CARE	Cleveland	92	0	0
MEDICALODGES DEWEY	Washington	36	2	1
MEEKER NURSING CENTER	Lincoln	38	0	0
MEMORIAL HEIGHTS NURSING CENTER	McCurtain	55	0	0
MEMORIAL NURSING CENTER	Tillman	16	0	0
MEMORY CARE CENTER AT EMERALD	Rogers	59	0	0
MERIDIAN NURSING HOME	Stephens	37	0	0
MIAMI NURSING CENTER, LLC	Ottawa	61*	0*	0*
MID-DEL SKILLED NURSING AND THERAPY	Oklahoma	52	0	0
MITCHELL MANOR	Pittsburg	62	0	0
MONROE MANOR	Delaware	40	0	0
MONTEREAU, INC	Tulsa	71	1	0
MONTEVISTA REHABILITATION AND SKILLED CARE	Comanche	92	0	0
MOORELAND HERITAGE MANOR	Woodward	26	0	0
MUSCOGEE (CREEK) NATION SKILLED NURSING FACILITY	Okmulgee	**	0**	0**
MUSKOGEE NURSING CENTER	Muskogee	34	0	0
NEW HOPE RETIREMENT & CARE CENTER	Pittsburg	48	0	0
NOBLE HEALTH CARE CENTER	Cleveland	85	0	0
NORTH COUNTY CENTER FOR NURSING AND REHABILITATION	Tulsa	43	0	0
NORTH WINDS LIVING CENTER	Oklahoma	26	0	0
NORTHWEST NURSING CENTER	Oklahoma	55	0	0
NOWATA NURSING CENTER	Nowata	28	0	1
OAK HILLS LIVING CENTER	Oklahoma	98	0	0
OAKRIDGE NURSING CENTER	Bryan	55	0	0
OK VETERANS CENTER, TALIHINA	Latimer	*	*	*
OKEMAH CARE CENTER	Okfuskee	39	0	2
OKLAHOMA MEMORY CARE INSTITUTE	Tulsa	23	0	1
OSAGE NURSING HOME, LLC	Nowata	26	0	0
PARC PLACE MEDICAL RESORT	Oklahoma	25	0	0
PARK PLACE HEALTHCARE AND REHAB	Oklahoma	42	0	0
PARKHILL NORTH NURSING HOME	Mayes	38	0	0
PARKLAND MANOR LIVING CENTER	Lincoln	25	0	0
PAULS VALLEY CARE CENTER	Garvin	20	0	0
PERRY GREEN VALLEY NURSING CENTER, LLC	Noble	41	0	1

Provider Name	County	<b>Current Census</b>	Resident Cases	Staff Cases
PLEASANT VALLEY HEALTH CARE CENTER	Muskogee	80	0	0
POCOLA HEALTH AND REHAB	Le Flore	43	0	0
PONCA CITY NURSING & REHABILITATION CENTER	Kay	72	0	0
PURCELL CARE CENTER	McClain	35	0	0
QUAIL RIDGE LIVING CENTER, INC	Delaware	71	0	0
RAINBOW HEALTH CARE COMMUNITY AND RAINBOW ASSISTED	Creek	70	0	0
RAINBOW TERRACE CARE CENTER	Okfuskee	28	0	0
RANCH TERRACE NURSING HOME	Creek	*	0*	0*
RANCHWOOD NURSING CENTER	Canadian	111	0	0
RIVER OAKS SKILLED NURSING AND THERAPY	Canadian	75	0	0
RIVER VALLEY SKILLED NURSING AND THERAPY	Custer	66	0	0
RIVERSIDE HEALTH SERVICES	Le Flore	36	1	0
ROLLING HILLS CARE CENTER	Rogers	46	0	0
RUTH WILSON HURLEY MANOR	Coal	36	0	0
SAINT SIMEONS EPISCOPAL HOME	Tulsa	146	0	1
SAND SPRINGS NURSING AND REHABILITATION	Tulsa	59	0	0
SEILING NURSING CENTER	Dewey	24	0	0
SEMINOLE CARE AND REHABILITATION CENTER	Seminole	84	4	3
SEMINOLE PIONEER NURSING HOME	Seminole	39*	0*	0*
SENIOR SUITES HEALTHCARE	Tulsa	80*	0*	0*
SENIOR VILLAGE HEALTHCARE	McClain	42	0	0
SEQUOYAH EAST NURSING CENTER, LLC	Sequoyah	56	0	0
SEQUOYAH MANOR, LLC	Sequoyah	58	0	0
SEQUOYAH POINTE LIVING CENTER	Tulsa	41	0	0
SEQUOYAH POINTE SKILLED NURSING AND THERAPY	Cherokee	50	0	0
SHADY REST CARE CENTER	Mayes	42*	0*	0*
SHANOAN SPRINGS NURSING AND REHABILITATION	Grady	51	0	0
SHARE MEDICAL CENTER	Woods	29	0	0
SHATTUCK NURSING CENTER	Ellis	40	0	0
SHAWN MANOR NURSING HOME	Kay	30	0	0
SHAWNEE CARE CENTER	Pottawatomie	61	0	0
SHAWNEE COLONIAL ESTATES NURSING HOME	Pottawatomie	70	1	0
SHERWOOD MANOR NURSING HOME	Tulsa	59	0	0
SIENNA EXTENDED CARE & REHAB	Oklahoma	69	0	0
SKIATOOK NURSING HOME,LLC	Osage	36	0	0
SOUTH PARK EAST	Oklahoma	*	0*	0*
SOUTH POINTE REHABILITATION AND CARE CENTER	Oklahoma	172	0	0
SOUTHBROOK HEALTHCARE, INC	Carter	47	0	0
SOUTHERN HILLS REHABILITATION CENTER	Tulsa	77	2	1

Provider Name	County	<b>Current Census</b>	Resident Cases	Staff Cases
SOUTHERN OAKS CARE CENTER	Pawnee	36	0	1
SOUTHERN POINTE LIVING CENTER	Bryan	37	0	0
SPANISH COVE HOUSING AUTHORITY	Canadian	48	0	0
SPIRO NURSING HOME, INC.	Le Flore	56	0	0
ST. ANN'S SKILLED NURSING AND THERAPY	Oklahoma	101	0	0
STILLWATER CREEK SKILLED NURSING AND THERAPY	Payne	75	0	1
STILWELL NURSING AND REHAB	Adair	67	0	0
STROUD HEALTH CARE CENTER SOUTH	Lincoln	48	0	0
SUMMERS HEALTHCARE, LLC	Blaine	20	0	0
SUNSET ESTATES OF PURCELL	McClain	44	0	0
TALIHINA MANOR	Le Flore	28	0	0
TEMPLE MANOR NURSING HOME	Cotton	42	0	0
THE COMMONS	Garfield	89	0	0
THE COTTAGE EXTENDED CARE	Tulsa	80	0	0
THE FOUNTAINS AT CANTERBURY	Oklahoma	*	0*	0*
THE GARDENS	Creek	51	0	0
THE GOLDEN RULE HOME	Pottawatomie	44	0	0
THE GRAND AT BETHANY SKILLED NURSING AND THERAPY	Oklahoma	91	0	0
THE HEALTH CENTER AT CONCORDIA	Oklahoma	24	0	0
THE HIGHLANDS AT OWASSO	Tulsa	91	0	0
THE KING'S DAUGHTERS & SONS NURSING HOME	Bryan	46	0	0
THE LAKES	Oklahoma	59	0	0
THE LIVING CENTER	Garfield	18	0	0
THE LODGE AT BROOKLINE	Oklahoma	45	0	0
THE OAKS HEALTHCARE CENTER	Le Flore	82	0	0
THE REGENCY SKILLED NURSING AND THERAPY	Pottawatomie	84	0	0
THE SPRINGS SKILLED NURSING AND THERAPY	Muskogee	86	0	0
THE TIMBERS SKILLED NURSING AND THERAPY	Oklahoma	90	0	1
THE VILLAGES AT SOUTHERN HILLS	Tulsa	104	25	3
THE WILSHIRE SKILLED NURSING AND THERAPY	Oklahoma	30	0	0
THE WOLFE LIVING CENTER AT SUMMIT RIDGE	Oklahoma	40*	0*	0*
THUNDER CARE AND REHABILITATION	Cleveland	76	0	0
TIDWELL LIVING CENTER	Latimer	33	0	0
TOWN OF VICI NURSING HOME	Dewey	40	0	0
TRINITY WOODS, INC.	Tulsa	59	0	1
TULSA NURSING CENTER	Tulsa	88	0	0
TUSCANY VILLAGE NURSING CENTER	Oklahoma	118	0	0
TUTTLE CARE CENTER	Grady	42	0	0
24TH PLACE	Cleveland	64	0	0

Provider Name	County	<b>Current Census</b>	Resident Cases	Staff Cases
UNIVERSITY PARK SKILLED NURSING AND THERAPY MEMORY	Cherokee	64	0	0
UNIVERSITY VILLAGE RETIREMENT COMMUNITY	Tulsa	62	0	1
VIAN NURSING & REHAB, LLC	Sequoyah	52	0	1
VILLAGE HEALTH CARE CENTER	Tulsa	43	0	0
WAGONER HEALTH & REHAB	Wagoner	51	0	0
WALNUT GROVE LIVING CENTER	Pittsburg	63	1	2
WARR ACRES NURSING CENTER	Oklahoma	39	0	0
WASHITA VALLEY LIVING CENTER	Garvin	38	0	0
WESTBROOK HEALTHCARE, INC	Jefferson	27	0	0
WESTERN SKILLED NURSING AND THERAPY	Harper	29	0	0
WESTHAVEN NURSING HOME	Payne	59	0	0
WEWOKA HEALTHCARE CENTER	Seminole	39	1	1
WHISPERING OAKS	Carter	*	0*	0*
WILDEWOOD SKILLED NURSING AND THERAPY	Oklahoma	63	0	2
WILKINS HEALTH & REHABILITATION COMMUNITY	Stephens	106	0	0
WILLOW CREEK HEALTH CARE	Logan	46	0	0
WILLOW HAVEN NURSING HOME	Kay	32	0	0
WILLOW PARK HEALTH CARE CENTER	Comanche	65	0	0
WILSON NURSING CENTER	Carter	23	0	0
WINDRIDGE NURSING AND REHABILITATION CENTER	Ottawa	35*	0*	0*
WINDSOR HILLS NURSING CENTER	Oklahoma	61	0	0
WOODLANDS SKILLED NURSING AND THERAPY	Okmulgee	55	0	0
WOODVIEW HOME, INC.	Carter	41	0	0
WOODWARD SKILLED NURSING AND THERAPY	Woodward	52	0	0
YORK MANOR NURSING HOME	Muskogee	43**	0**	37**
ZARROW POINTE	Tulsa	58	0	0

Source: Data from COVID-19 Nursing Home Data Week ending 10/9/2022 Notes: \*Facility did not report data/had missing data for 1 or more weeks.

Additional data can be found at <a href="https://data.cms.gov/covid-19/covid-19-nursing-home-data">https://data.cms.gov/covid-19/covid-19-nursing-home-data</a>

<sup>\*\*</sup>Facility did not pass quality assurance check.

### **ACKNOWLEDGEMENT**

The weekly report is made by possible through the efforts of county and city public health and healthcare professionals.

.....

### **NOTES**

Every effort is made to ensure accuracy and the data is up-to-date for the time period reported.

## **DISCLAIMER**

The purpose of publishing aggregated statistical COVID-19 data through the OSDH Dashboard, the Executive Order Report, and the Weekly Epidemiology and Surveillance Report is to support the needs of the general public in receiving important and necessary information regarding the state of the health and safety of the citizens of Oklahoma. These resources may be used only for statistical purposes and may not be used in any way that would determine the identity of any reported cases.