OKLAHOMA COVID-19 WEEKLY REPORT

Weekly Epidemiology and Surveillance Report November 13 - 19, 2022



PURPOSE To provide up-to-date weekly epidemiological data on COVID-19 in Oklahoma.

WEEKLY SUMMARY FOR NOVEMBER 13 - 19, 2022

Cases ¹	
Previously Reported Cases	1,217,825
New Cases week of November 13-19, 2022	2,390
Total Cumulative Cases	1,220,720
Deaths	
Previously Reported Deaths	15,017
Newly Reported Deaths	32
Total Deaths	15,049

^{1.} Weekly case total is based on the number of cases with a symptom onset/specimen collection date in the given time frame. The cumulative total includes new cases as well as older cases identified as a result of delayed reported.

Note on New Cases

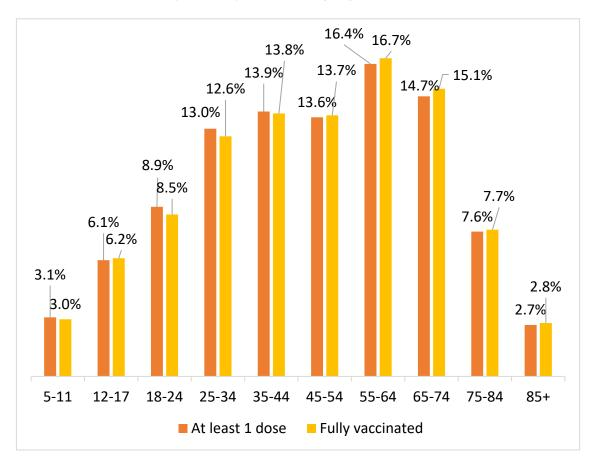
Due to data migration work that occurred over this past week, not all sources and/or tables will show the complete case count for new cases week of 11/13-11/19 or the total cumulative cases reflected on Page 1. All sources are expected to be updated in the following week.

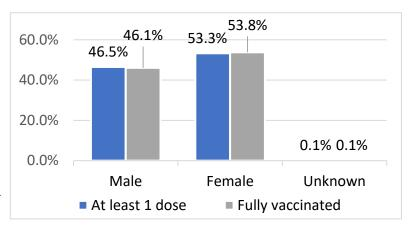
COVID- 19 VACCINE DATA BY TOTAL AND KEY METRICS¹

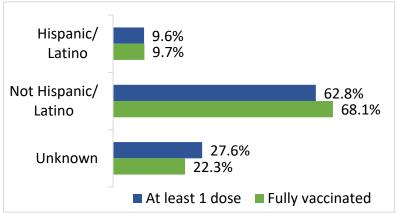
	Nov 13 – Nov 19	Total Number
Doses Administered	20,526	5,378,739
At least 1 dose ²	1,005	2,275,962
Fully vaccinated ³	836	1,932,527

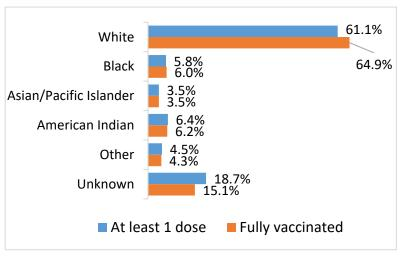
1. Doses administered amount does not include doses administered by federal entities in Oklahoma.

- 2. At least one does refers to individuals (ages 5 years+) receiving Pfizer and Moderna COVID-19 vaccines and/or receiving single shot of J&J/Janssen Vaccine.
- 3. Fully vaccinated refers to individuals (ages 5 years+) fully vaccinated after receiving either Pfizer and/or Moderna COVID-19 vaccines (both doses) and/or receiving single shot of J&J/Janssen Vaccine.







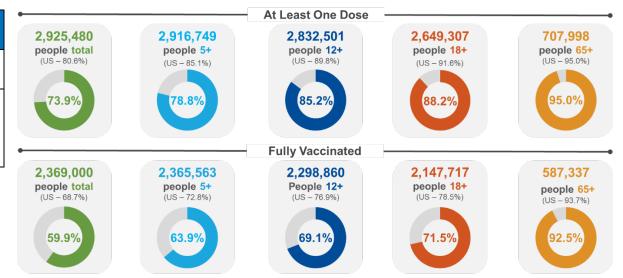


COVID-19 VACCINATIONS IN OKLAHOMA - FEDERAL AND STATE, AS OF NOVEMBER 17, 2022

	Count*	Adult Rate per 100K
Total Doses	6,555,673	200,127
Administered	0,555,673	200,127
Additional		
doses		N/A
(booster/3 rd)		IN/A
Administered**		

^{*}Includes state and federal administered doses.

^{**} Data as of October 20, 2022. CDC COVID Data Tracker is no longer updating this information.



Percent of 5+ Population with At Least 1 Dose-Oklahoma Counties

County	At Least 1 Dose (%)	County	At Least 1 Dose (%)	County	At Least 1 Dose (%)	County	At Least 1 Dose (%)	County	At Least 1 Dose (%)
Adair	60.5%	Cotton	64.1%	Jackson	69.7%	McIntosh	67.1%	Roger Mills	45.3%
Alfalfa	55.2%	Craig	72.7%	Jefferson	54.0%	Murray	57.0%	Rogers	60.6%
Atoka	45.4%	Creek	56.1%	Johnston	55.9%	Muskogee	73.0%	Seminole	69.2%
Beaver	42.2%	Custer	62.7%	Kay	56.6%	Noble	80.2%	Sequoyah	59.0%
Beckham	52.2%	Delaware	59.0%	Kingfisher	60.1%	Nowata	63.3%	Stephens	62.7%
Blaine	59.4%	Dewey	31.3%	Kiowa	64.9%	Okfuskee	57.8%	Texas	62.6%
Bryan	57.6%	Ellis	43.3%	Latimer	43.0%	Oklahoma	92.6%	Tillman	64.4%
Caddo	84.0%	Garfield	66.1%	LeFlore	51.1%	Okmulgee	53.9%	Tulsa	85.3%
Canadian	80.4%	Garvin	59.9%	Lincoln	52.9%	Osage	45.9%	Wagoner	62.3%
Carter	60.4%	Grady	51.2%	Logan	46.4%	Ottawa	52.9%	Washington	62.9%
Cherokee	72.9%	Grant	53.6%	Love	57.5%	Pawnee	63.8%	Washita	50.6%
Choctaw	46.3%	Greer	45.5%	Major	61.2%	Payne	65.2%	Woods	53.5%
Cimarron	44.9%	Harmon	63.3%	Marshall	61.1%	Pittsburg	59.1%	Woodward	48.0%
Cleveland	78.6%	Harper	54.9%	Mayes	59.0%	Pontotoc	69.1%		
Coal	52.0%	Haskell	52.7%	McClain	63.5%	Pottawatomie	68.1%		
Comanche	84.0%	Hughes	59.1%	McCurtain	48.3%	Pushmataha	44.6%		

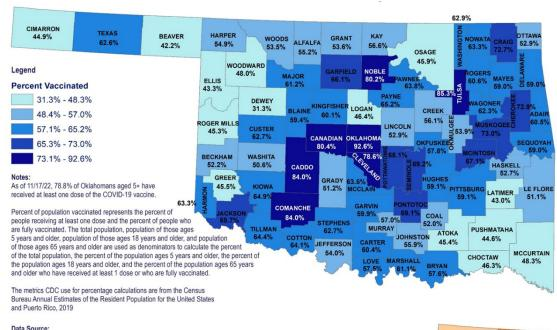
Source: CDC COVID Data Tracker - COVID-19 Vaccinations in the United States and COVID-19 Integrated County View. Posted: 11/17/2022.


STATE ADMINISTERED COVID- 19 VACCINATION DEMOGRAPHICS*

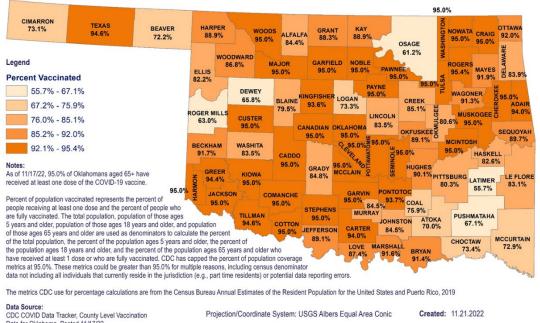
		Total Population ≥5 years of age	People who received at least 1 dose	People who are fully vaccinated
Oklahoma		3,727,267	2,275,962 (61.1%)	1,932,527 (51.8%)
Gender				
	Male	1,841,326 (49.4%)	1,058,767 (57.5%)	891,281 (48.4%)
	Female	1,885,941 (50.6%)	1,214,117 (64.4%)	1,039,293 (55.1%)
	Unknown		3,078	1,953
Age group				
	5-11	376,571 (10.1%)	70,401 (18.7%)	57,209 (15.2%)
	12-17	323,433 (8.7%)	138,264 (42.7%)	119,329 (36.9%)
	18-24	381,974 (10.2%)	201,070 (52.6%)	164,360 (43.0%)
	25-34	545,036 (14.6%)	294,351 (54.0%)	242,710 (44.5%)
	35-44	505,948 (13.6%)	315,433 (62.3%)	265,993 (52.6%)
	45-54	451,176 (12.1%)	308,673 (68.4%)	263,273 (58.4%)
	55-64	489,970 (13.1%)	371,750 (75.9%)	321,124 (65.5%)
	65-74	380,547 (10.2%)	333,431 (87.6%)	290,806 (76.4%)
	75-84	197,625 (5.3%)	171,717 (86.9%)	149,136 (75.5%)
	85+	74,987 (2.0%)	62,258 (83.0%)	53,067 (70.8%)
Race				
	White	2,889,695 (77.5%)	1,389,717 (48.1%)	1,254,903 (43.4%)
	Black	330,151 (8.9%)	132,333 (40.1%)	115,528 (35.0%)
	Asian/PI	107,435 (2.9%)	78,574 (73.1%)	68,531 (63.8%)
	American Indian	399,986 (10.7%)	147,036 (36.8%)	119,960 (30.0%)
	Other	-	101,944	82,619
	Unknown		426,358	290,986
Ethnicity				
	Hispanic or Latino	403,212 (10.8%)	218,255 (54.1%)	187,048 (46.4%)
	Not Hispanic or Latino	3,324,055 (89.2%)	1,429,296 (43.0%)	1,315,179 (39.6%)
	Unknown	-	628,411	430,300

Note: Fully vaccinated refers to individuals (ages 5 years+) completing series after receiving either Pfizer and/or Moderna COVID-19 vaccines (both doses) and/or receiving single shot of J&J/Janssen Vaccine. Data Source: 1. Vintage 2020 bridged-race postcensal population estimates files contain estimates of the resident population of the United States as of April 1, 2010 - July 1, 2020 (based on the 2010 census). Released by the National Center for Health Statistics (NCHS) 2. Vaccination Reporting Specification (CVRS) Dataset - Oklahoma State Immunization Information System (OSIIS); Data reflect information entered as of 11:59PM 11/19/2022. *Data does not include doses administered by federal entities in Oklahoma.

OKLAHOMA COVID-19 AT LEAST 1 DOSE COUNTY LEVEL VACCINE ADMINISTRATION FOR AGES 5+ AND 65+

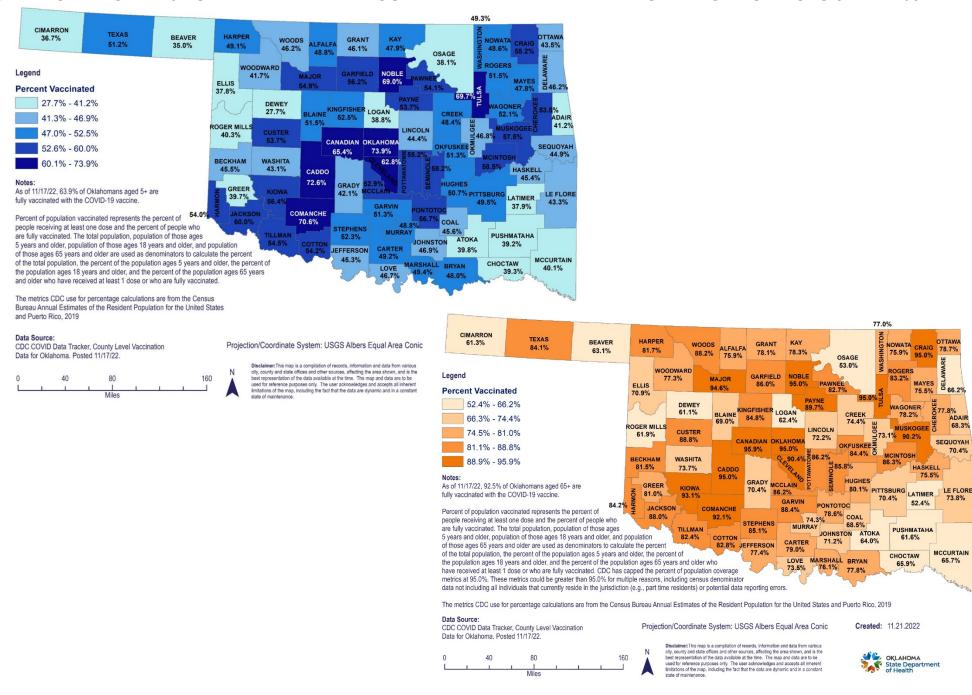






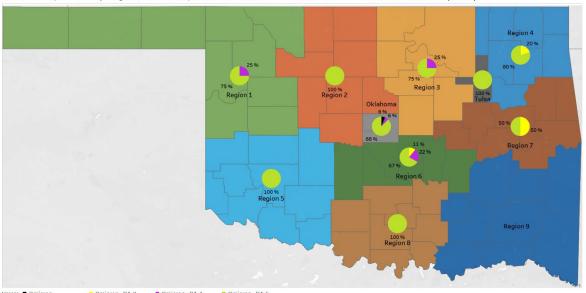


OKLAHOMA COVID-19 FULLY VACCINATED COUNTY LEVEL VACCINE ADMINISTRATION FOR AGES 5+ AND 65+



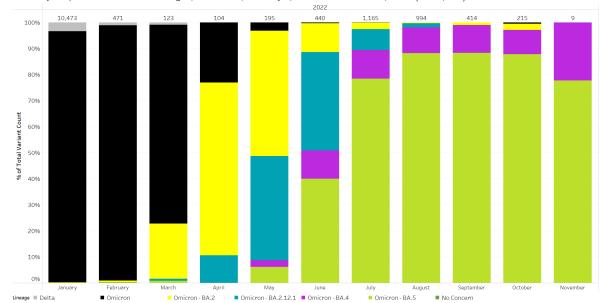
COVID-19 VARIANT STRAINS SEQUENCED*

Variant Proportions by Region, Dates of Specimen Collection: October 24, 2022 - November 2, 2022, (N=60):



*No results for sequenced specimens collected between 10/24-11/2 were available at the time of this report for Region 9.

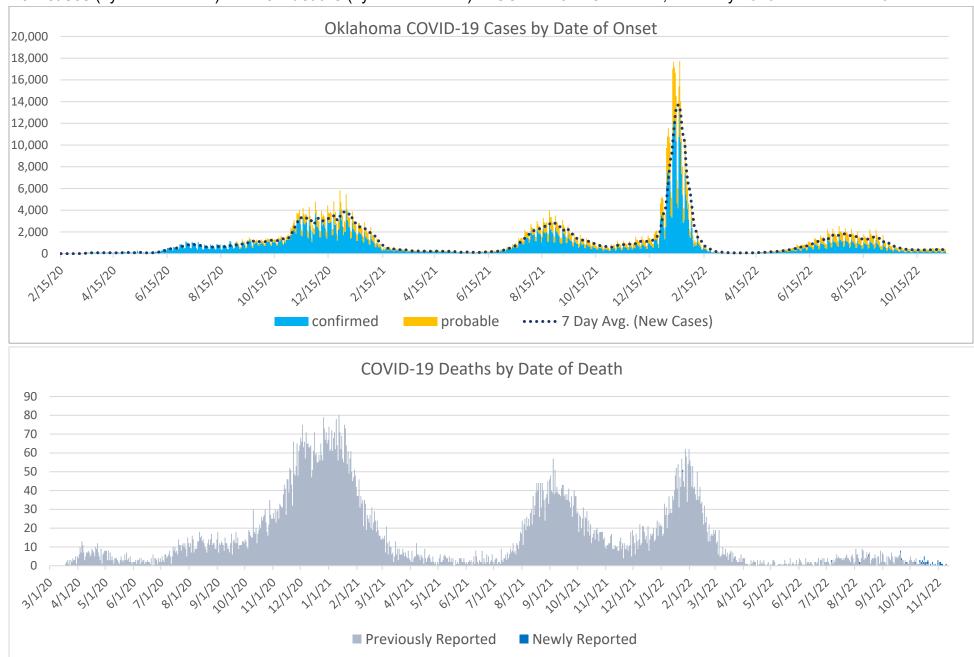
Monthly Proportion of Variant Lineages, Oklahoma, January 1, 2022 - November 21, 2022 (N=14,603)



Note: Data presented represent samples sequenced by the Oklahoma Public Health Lab (PHL) or other Reference Labs that reported the results to the OSDH. The PHL sequences all samples which are received and that meet necessary sample collection and specimen quality requirements. As additional samples are sequenced, these percentages may change.

CASES AND DEATHS

New cases (by date of onset) and new deaths (by date of death) of COVID-19 in Oklahoma, February 2020 – November 2022



Please note the different axes for new cases (top—from 0 to 20,000 for new cases) and new deaths (bottom—from 0 to 90 for new deaths).

DEMOGRAPHIC INFORMATION FOR 2022 CASES AS OF NOVEMBER 23, 2022

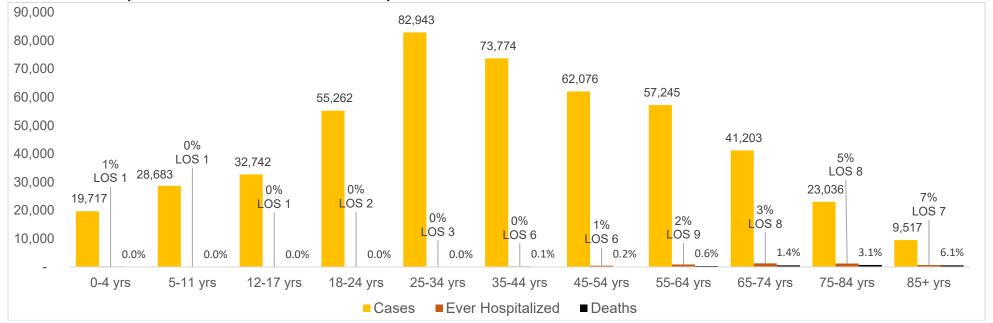
	Case			aths	2022 Incidence Rate ²	2022 Mortality Rate ²
	count	, ,	(70)			
Oklahoma	486,248		2,448		12,214.9	61.5
Gender						
Male	211,727	(43.5)	1,375	(56.2)	10,741.1	69.8
Female	274,521	(56.5)	1,073	(43.8)	13,660.5	53.4
Unknown	0	(0.0)	0	(0.0)		
Age group						
Under 1- 4	19,717	(4.1)	3	(0.1)	7,777.4	1.2
5-11	28,683	(5.9)	1	(0.0)	7,616.9	0.3
12-17	32,742	(6.7)	0	(0.0)	10,123.3	0.0
18-24	55,262	(11.4)	4	(0.2)	14,467.5	1.0
25-34	82,943	(17.1)	18	(0.7)	15,217.9	3.3
35-44	73,774	(15.2)	58	(2.4)	14,581.3	11.5
45-54	62,076	(12.8)	144	(5.9)	13,758.7	31.9
55-64	57,245	(11.8)	346	(14.1)	11,683.4	70.6
65-74	41,203	(8.5)	576	(23.5)	10,827.3	151.4
75-84	23,036	(4.7)	720	(29.4)	11,656.4	364.3
85+	9,517	(2.0)	578	(23.6)	12,691.5	770.8
Unknown	50	(0.0)	0	(0.0)		
Race						
American Indian or Alaska Native	59,879	(12.3)	122	(5.0)	15,668.8	31.9
Asian or Pacific Islander	6,970	(1.4)	14	(0.6)	6,624.3	13.3
Black or African American	28,966	(6.0)	120	(4.9)	9,337.6	38.7
At Least 2 or More Races	963	(0.2)	4	(0.2)	374.1	1.6
White	240,178	(49.4)	1,513	(61.8)	8,209.0	51.7
Unknown/Other	149,292	(30.7)	675	(27.6)		
Ethnicity	•	•		•		
Hispanic or Latino	29,079	(6.0)	59	(2.4)	6,426.5	13.0
Not Hispanic or Latino	263,706	(54.2)	1,343	(54.9)	7,474.0	38.1
Unknown/Other	193,463	(39.8)	1,046	(42.7)	•	

^{1.} Percentages may not add up to 100 due to rounding. 2. Rate per 100,000 population based on 2020 Census Population data.

NEW CASES FOR WEEK OF NOVEMBER 13-19, AND HOSPITALIZATIONS AND DEATHS OCCURRING IN THE PAST 90 DAYS

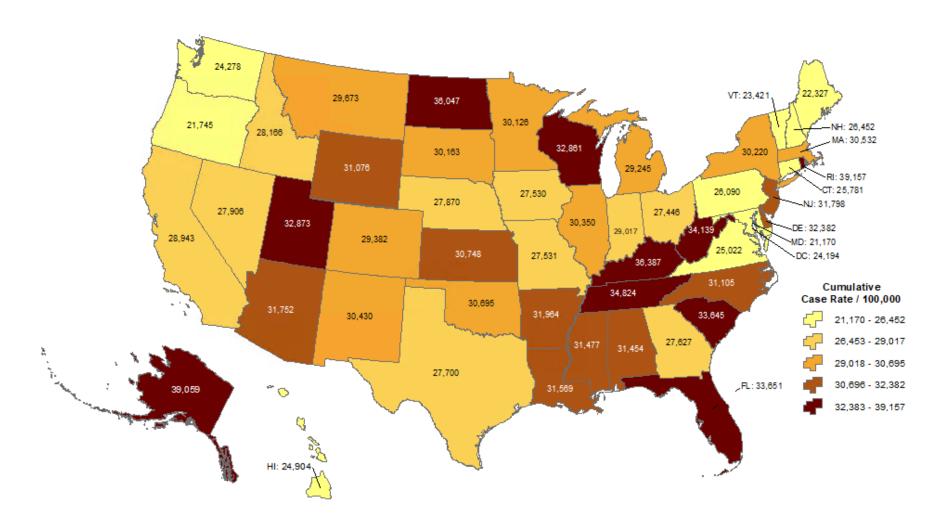
Age group	Percentage of Population Fully Vaccinated	New Cases (%)	Hospitalizations Admitted in the Past 90 Days (%)	Deaths Occurring in the Past 90 Days (%)
Under 1- 4	<u>-</u>	85 (5.7%)	30 (4.4%)	0 (0.0%)
5-11	15.2%	90 (6.0%)	6 (0.9%)	0 (0.0%)
12-17	36.9%	74 (5.0%)	5 (0.7%)	0 (0.0%)
18-24	43.0%	128 (8.6%)	5 (0.7%)	0 (0.0%)
25-34	44.5%	181 (12.1%)	13 (1.9%)	0 (0.0%)
35-44	52.6%	180 (12.1%)	28 (4.1%)	5 (2.3%)
45-54	58.4%	180 (12.1%)	51 (7.5%)	11 (5.0%)
55-64	65.5%	225 (15.1%)	90 (13.3%)	27 (12.4%)
65-74	76.4%	166 (11.1%)	161 (23.7%)	43 (19.7%)
75-84	75.5%	142 (9.5%)	177 (26.1%)	64 (29.4%)
85+	70.8%	39 (2.6%)	113 (16.6%)	68 (31.2%)
Unknown	-	0 (0.0%)	0 (0.0%)	0 (0.0%)

2022 CASES, PERCENT HOSPITALIZED, AVERAGE LENGTH OF STAY AND DEATHS BY AGE GROUP



OKLAHOMA IN COMPARISON Cumulative incidence of reported COVID-19 cases

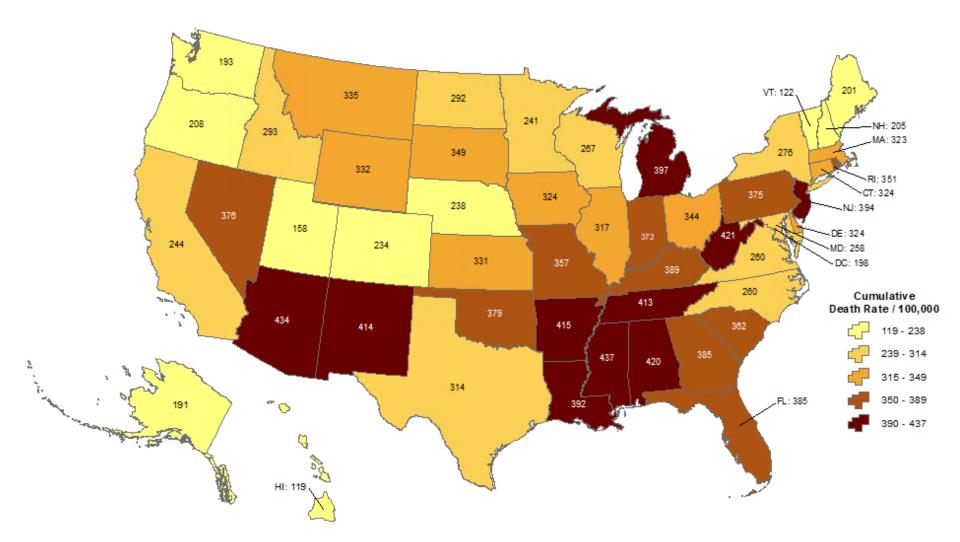
Oklahoma ranks **21** (out of all States and DC) in the cumulative incidence (per 100,000 persons) of reported COVID-19 cases in the US.



Data from CDC. Available at https://www.cdc.gov/covid-data-tracker/index.html Data as of November 22, 2022.

Cumulative death rate of reported COVID-19 cases

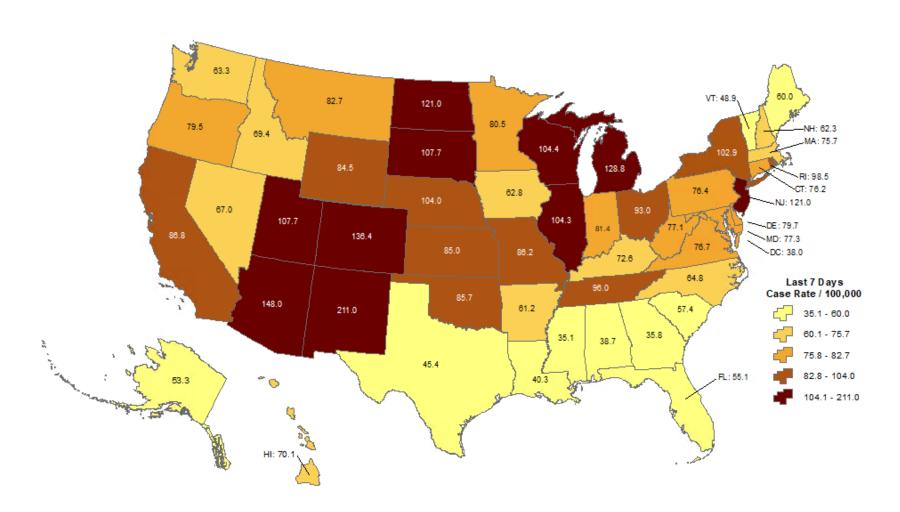
Oklahoma ranks 14 (out of all States and DC) in the cumulative death rate (per 100,000 persons) of reported COVID-19 cases in the US.



Data from CDC. Available at https://www.cdc.gov/covid-data-tracker/index.html Data as of November 22, 2022.

Cumulative incidence of reported COVID-19 cases in last 7 days

Oklahoma ranks 18 (out of all States and DC) in the cumulative incidence (per 100,000 persons) of reported COVID-19 cases in the last 7 days.

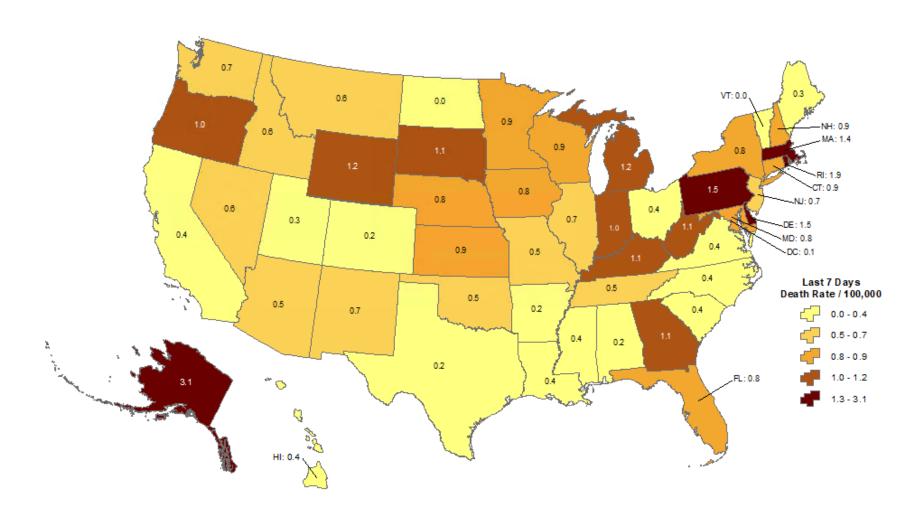


Data from CDC. Available at https://www.cdc.gov/covid-data-tracker/index.html Data as of November 22, 2022.

NOTE: Totals per 100,000 people in the last 7 days are calculated as the 7-day moving average of new cases or deaths (October 4, 2022 + 6 preceding days divided by 7) per 100,000 people using the U.S. Census Bureau, 2019.

Cumulative death rate of reported COVID-19 cases in last 7 days

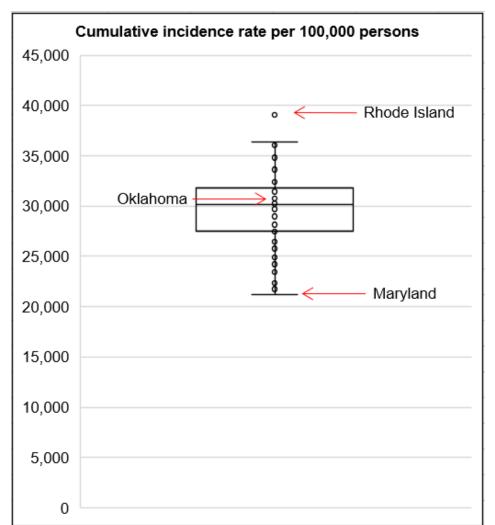
Oklahoma ranks **34** (out of all States and DC) in the cumulative death rate (per 100,000 persons) of reported COVID-19 cases in the last 7 days.

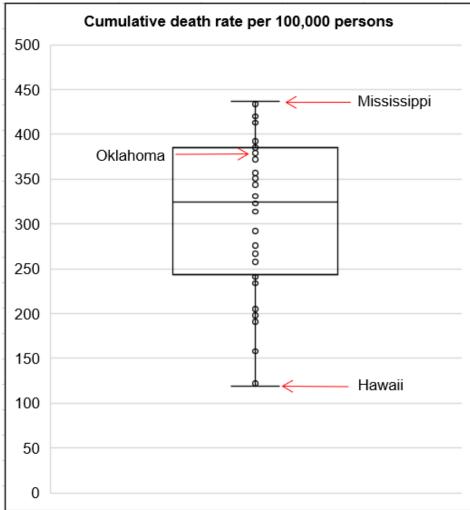


Data from CDC. Available at https://www.cdc.gov/covid-data-tracker/index.html: Data as of November 22, 2022.

NOTE: Totals per 100,000 people in the last 7 days are calculated as the 7-day moving average of new cases or deaths (October 4, 2022 + 6 preceding days divided by 7) per 100,000 people using the U.S. Census Bureau, 2019.

Cumulative incidence and cumulative death rate of reported COVID-19 cases





Interpretation: Oklahoma's cumulative incidence rate and death rate is between the 50th and 75th percentile of the US.

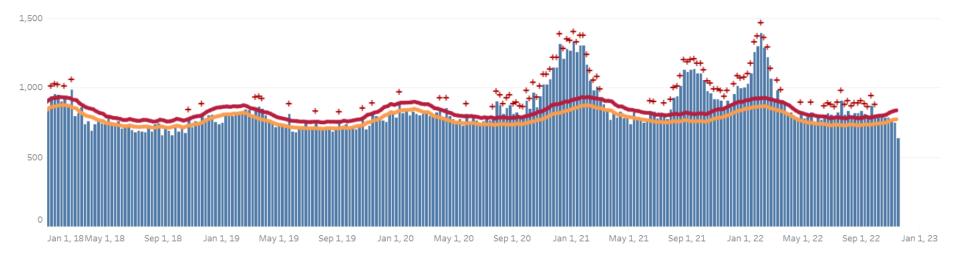
Data from CDC. Available at https://www.cdc.gov/covid-data-tracker/index.html Data as of November 22, 2022

.....

OKLAHOMA EXCESS DEATH ANALYSIS*

- + indicates observed count above threshold
- Predicted number of deaths from all causes
- average expected number of deaths
- upper bound threshold for excess deaths

Weekly number of deaths (from all causes)



^{*}An updated version of this graph was unavailable at the time of this report.

Figure notes: Contains data up to the week-ending date of November 12, 2022. Data in recent weeks are incomplete. Only 60% of the death records are submitted to NCHS within 10 days of the date of death, and completeness varies by jurisdiction.

Source: CDC, National Center for Health Statistics, https://www.cdc.gov/nchs/nvss/vsrr/covid19/excess deaths.htm#dashboard, accessed November 23, 2022.

COVID-19 LONG TERM CARE FACILITY CASES, Week Ending 11/6/22

Provider Name	County	Current Census	Resident Cases	Staff Cases
ACCEL AT CRYSTAL PARK	Oklahoma	39	1	0
ADA CARE CENTER	Pontotoc	38	0	0
AMBASSADOR MANOR NURSING CENTER	Tulsa	111	0	0
ANADARKO NURSING & REHAB	Caddo	69	0	0
ANTLERS MANOR	Pushmataha	29	0	0
ARBOR VILLAGE	Creek	70	6	7
ARTESIAN HOME	Murray	37	0	0
ASCENSION LIVING VIA CHRISTI VILLAGE PONCA CITY	Kay	39	0	0
ASPEN HEALTH AND REHAB	Tulsa	92	4	5
ATOKA MANOR	Atoka	35	0	0
AYERS NURSING HOME	Kiowa	68	0	0
BALLARD NURSING CENTER	Pontotoc	27	0	0
BAPTIST VILLAGE OF OKLAHOMA CITY	Oklahoma	81	0	2
BAPTIST VILLAGE OF OWASSO	Tulsa	63	0	1
BARNSDALL NURSING HOME	Osage	26*	0*	0*
BARTLESVILLE HEALTH AND REHABILITATION COMMUNITY	Washington	65	0	0
BEACON RIDGE	Creek	49	0	0
BEADLES NURSING HOME	Woods	51	0	0
BEARE MANOR	Pittsburg	36	0	0
BEAVER COUNTY NURSING HOME	Beaver	41	0	0
BELL AVENUE NURSING CENTER	Beckham	40	4	1
BELLEVUE HEALTH & REHABILITATION CENTER	Oklahoma	153	3	0
BETTY ANN NURSING CENTER	Delaware	49	0	0
BINGER NURSING AND REHABILITATION	Caddo	34	0	1
BLUE RIVER HEALTHCARE, INC	Johnston	43	0	0
BOYCE MANOR NURSING HOME	Hughes	44	0	0
BRADFORD VILLAGE HEALTHCARE CENTER	Oklahoma	85	0	0
BRENTWOOD EXTENDED CARE & REHAB	Muskogee	49	0	0
BROADWAY LIVING CENTER	Cleveland	80	0	0
BROADWAY MANOR NURSING HOME	Muskogee	69	0	0
BROKEN ARROW NURSING HOME, INC	Tulsa	65	1	0
BROKEN BOW NURSING HOME	McCurtain	56	0	0
BROOKSIDE NURSING CENTER	Marshall	44	0	0
BROOKWOOD SKILLED NURSING AND THERAPY	Oklahoma	110	0	0
BURFORD MANOR	Murray	41	0	0
CALERA MANOR	Bryan	63	0	0

Provider Name	County	Current Census	Resident Cases	Staff Cases
CALLAWAY NURSING HOME	Murray	41	0	0
CAPITOL HILL SKILLED NURSING AND THERAPY	Oklahoma	43	0	0
CARNEGIE NURSING HOME, INC.	Caddo	30	0	0
CEARU MEDICAL RESORT	Tulsa	68	0	1
CEDAR CREST MANOR	Comanche	60	0	0
CEDARCREST CARE CENTER	Tulsa	61	0	0
CHANDLER THERAPY & LIVING CENTER LLC	Lincoln	38	0	0
CHECOTAH NURSING CENTER	McIntosh	41	0	0
CHEROKEE COUNTY NURSING CENTER	Cherokee	96	0	0
CHICKASHA NURSING CENTER, INC	Grady	30	0	0
CHOCTAW NATION NURSING HOME	Pushmataha	20	0	0
CIMARRON NURSING CENTER	Kingfisher	60	0	0
CIMARRON POINTE CARE CENTER	Creek	35	0	1
CLAREMORE SKILLED NURSING AND THERAPY	Rogers	68	0	1
CLEVELAND MANOR NURSING HOME	Pawnee	50	0	0
CLINTON THERAPY & LIVING CENTER	Custer	38	0	0
COLONIAL MANOR II	Harmon	34	0	0
COLONIAL MANOR NURSING HOME	Tulsa	50	0	0
COLONIAL PARK MANOR	Okfuskee	64	0	0
COLONIAL TERRACE CARE CENTER	Mayes	48	0	0
COMMUNITY HEALTH CARE OF GORE	Sequoyah	49	0	0
COMMUNITY HEALTH CENTER	Grant	29	0	0
CORDELL CHRISTIAN HOME	Washita	52	0	0
CORN HERITAGE VILLAGE AND REHAB	Washita	75	0	0
CORN HERITAGE VILLAGE AND REHAB OF WEATHERFORD	Custer	67	0	0
COTTONWOOD CREEK SKILLED NURSING & THERAPY	Grady	75	0	0
COUNTRY CLUB CARE NURSING AND REHABILITATION	Stephens	56	0	0
COUNTRYSIDE ESTATES	Muskogee	74*	0*	0*
COVENANT LIVING AT INVERNESS	Creek	25	0	0
COWETA MANOR NURSING HOME	Wagoner	70	0	0
CROSS TIMBERS NURSING AND REHABILITATION	Oklahoma	*	0*	0*
DR W F & MADA DUNAWAY MANOR	Texas	59	0	0
DRUMRIGHT NURSING HOME	Creek	40	0	0
EASTGATE VILLAGE RETIREMENT CENTER	Muskogee	75	0	0
EASTWOOD MANOR	Ottawa	36*	0*	0*
EDMOND HEALTH CARE CENTER	Oklahoma	74	2	0
EL RENO POST-ACUTE REHABILITATION CENTER	Canadian	42	0	0
ELK CITY NURSING AND REHABILITATION CENTER	Beckham	48	0	0

Provider Name	County	Current Census	Resident Cases	Staff Cases
ELK CROSSING	Stephens	71	0	0
ELMBROOK HOME	Carter	68	0	0
ELMBROOK OF HUGO	Choctaw	48	0	0
ELMWOOD MANOR NURSING HOME	Seminole	38	0	0
EMERALD CARE CENTER CLAREMORE	Rogers	115	2	3
EMERALD CARE CENTER MIDWEST	Oklahoma	65	0	0
EMERALD CARE CENTER SOUTHWEST LLC	Oklahoma	60*	0*	0*
EMERALD CARE CENTER TULSA	Tulsa	57	0	0
ENGLISH VILLAGE SKILLED NURSING AND THERAPY	Jackson	63	0	0
ENID SENIOR CARE	Garfield	58	0	0
EPWORTH VILLA HEALTH SERVICES	Oklahoma	65	1	0
EUFAULA MANOR NURSING AND REHABILITATION CENTER	McIntosh	56	0	1
FAIRFAX MANOR	Osage	22	0	0
FAIRMONT SKILLED NURSING AND THERAPY	Oklahoma	90	0	0
FAIRVIEW FELLOWSHIP HOME FOR SENIOR CITIZENS, INC	Major	62	0	0
FAMILY CARE CENTER OF KINGSTON	Marshall	29	0	0
FIRST SHAMROCK CARE CENTER	Kingfisher	39	0	0
FOREST HILLS CARE AND REHABILITATION CENTER	Tulsa	130	0	0
FORREST MANOR NURSING CENTER	Washington	65*	0*	0*
FORT GIBSON NURSING HOME	Muskogee	43	0	0
FOUNTAIN VIEW MANOR, INC	Okmulgee	75	0	0
FOUR SEASONS REHABILITATION & CARE	Bryan	49	2	0
FRANCISCAN VILLA	Tulsa	90	0	0
GARLAND ROAD NURSING & REHAB CENTER	Garfield	98	0	0
GLENHAVEN RETIREMENT VILLAGE	Grady	42	0	0
GLENWOOD SKILLED NURSING AND THERAPY	Tulsa	78	4	1
GOLDEN AGE NURSING HOME OF GUTHRIE, LLC	Logan	103	0	0
GOLDEN OAKS VILLAGE	Garfield	67	0	0
GRACE SKILLED AND NURSING THERAPY NORMAN	Cleveland	111	1	0
GRACE SKILLED NURSING AND THERAPY JENKS	Tulsa	111	0	1
GRACEWOOD HEALTH & REHAB	Tulsa	0	0	0
GRAN GRANS PLACE	Canadian	29	0	0
GRAND LAKE VILLA	Delaware	57	0	0
GREEN COUNTRY CARE CENTER	Tulsa	76	0	0
GREENBRIER NURSING HOME	Garfield	90*	0*	0*
GREGSTON NURSING HOME, INC.	Stephens	57	0	1
GROVE NURSING CENTER	Delaware	46	0	0
HARRAH NURSING CENTER	Oklahoma	67	0	0

Provider Name	County	Current Census	Resident Cases	Staff Cases
HASKELL CARE CENTER	Muskogee	33	0	0
HASKELL COUNTY NURSING CENTER, INC	Haskell	54	0	0
HEARTSWORTH CENTER FOR NURSING & REHABILITATION	Craig	73	0	0
HEAVENER NURSING & REHAB	Le Flore	68	0	0
HENNESSEY NURSING & REHAB	Kingfisher	36	0	0
HENRYETTA COMMUNITY SKILLED HEALTHCARE & REHAB	Okmulgee	26	0	0
HENSLEY NURSING & REHAB	Beckham	35	0	0
HERITAGE AT BRANDON PLACE HEALTH & REHABILITATION	Oklahoma	81	4	0
HERITAGE HILLS LIVING & REHABILITATION CENTER	Pittsburg	NA	0	0
HERITAGE MANOR	Oklahoma	55	0	0
HERITAGE PARK	Oklahoma	51	0	0
HERITAGE SKILLED NURSING AND THERAPY	Pottawatomie	57	0	0
HERITAGE VILLA NURSING CENTER	Washington	59	0	0
HERITAGE VILLAGE NURSING HOME	Hughes	65	0	0
HIGHER CALL NURSING CENTER	Ottawa	*	*	*
HIGHLAND PARK HEALTH CARE	Okmulgee	68	0	0
HILL NURSING HOME, INC.	McCurtain	*	0*	0*
HILLCREST MANOR NURSING CENTER	Kay	45	0	0
HOBART NURSING & REHABILITATION	Kiowa	37	0	0
HOLIDAY HEIGHTS HEALTHCARE	Cleveland	45	0	4
HOMESTEAD OF HUGO	Choctaw	52	0	1
IGNITE MEDICAL RESORT ADAMS PARC	Washington	44	6	4
IGNITE MEDICAL RESORT NORMAN, LLC	Cleveland	37	0	0
IGNITE MEDICAL RESORT OKC, LLC	Oklahoma	63	0	0
JAN FRANCES CARE CENTER	Pontotoc	44	0	0
KINGWOOD SKILLED NURSING AND THERAPY	Oklahoma	60	0	0
LAKE COUNTRY NURSING CENTER	Love	51	0	0
LAKELAND MANOR, INC	Carter	43	0	0
LAKEVIEW NURSING & REHAB	McIntosh	52	0	0
LANDMARK OF MIDWEST CITY REHABILITATION AND NURSIN	Oklahoma	58	0	0
LANE NURSING & VENTILATOR CARE	Rogers	48	0	0
LATIMER NURSING HOME	Latimer	22	0	0
LEISURE VILLAGE HEALTH CARE CENTER	Tulsa	85	0	0
LEXINGTON NURSING HOME, INC.	Cleveland	38	0	0
LINDSAY NURSING & REHAB	Garvin	NA	0	0
LINWOOD VILLAGE NURSING & RETIREMENT APTS	Payne	41	0	0
MAGNOLIA CREEK SKILLED NURSING AND THERAPY	Jackson	91	0	0
MANGUM SKILLED NURSING AND THERAPY	Greer	43	0	0

Provider Name	County	Current Census	Resident Cases	Staff Cases
MAPLE HEALTHCARE AND REHAB	Ottawa	23	12	8
MAPLE LAWN NURSING AND REHABILITATION	Blaine	38	0	0
MAPLEWOOD CARE CENTER	Tulsa	81	13	0
MARLOW NURSING & REHAB	Stephens	30	0	0
MCALESTER NURSING & REHAB	Pittsburg	44	0	0
MCLOUD NURSING CENTER	Pottawatomie	34	0	0
MCMAHON-TOMLINSON NURSING CENTER	Comanche	82	0	0
MEADOWBROOK NURSING CENTER	Mayes	30	0	0
MEADOWLAKE ESTATES	Cleveland	119	0	0
MEDICAL PARK WEST REHABILITATION & SKILLED CARE	Cleveland	92	0	0
MEDICALODGES DEWEY	Washington	36	0	0
MEEKER NURSING CENTER	Lincoln	36*	0*	0*
MEMORIAL HEIGHTS NURSING CENTER	McCurtain	56	0	0
MEMORIAL NURSING CENTER	Tillman	17	0	0
MEMORY CARE CENTER AT EMERALD	Rogers	59	0	1
MERIDIAN NURSING HOME	Stephens	31	2	4
MIAMI NURSING CENTER, LLC	Ottawa	62*	0*	0*
MID-DEL SKILLED NURSING AND THERAPY	Oklahoma	47	0	0
MITCHELL MANOR	Pittsburg	63	0	0
MONROE MANOR	Delaware	41	0	0
MONTEREAU, INC	Tulsa	67	2	1
MONTEVISTA REHABILITATION AND SKILLED CARE	Comanche	86	0	0
MOORELAND HERITAGE MANOR	Woodward	28	0	0
MUSCOGEE (CREEK) NATION SKILLED NURSING FACILITY	Okmulgee	**	0**	0**
MUSKOGEE NURSING CENTER	Muskogee	33	0	0
NEW HOPE RETIREMENT & CARE CENTER	Pittsburg	40	0	0
NOBLE HEALTH CARE CENTER	Cleveland	87	0	0
NORTH COUNTY CENTER FOR NURSING AND REHABILITATION	Tulsa	38	0	0
NORTH WINDS LIVING CENTER	Oklahoma	28	0	0
NORTHWEST NURSING CENTER	Oklahoma	55	0	0
NOWATA NURSING CENTER	Nowata	28	0	0
OAK HILLS LIVING CENTER	Oklahoma	99	0	0
OAKRIDGE NURSING CENTER	Bryan	54	0	0
OK VETERANS CENTER, TALIHINA	Latimer	46	0	0
OKEMAH CARE CENTER	Okfuskee	40	0	0
OKLAHOMA MEMORY CARE INSTITUTE	Tulsa	28	0	0
OSAGE NURSING HOME, LLC	Nowata	26	0	0
PARC PLACE MEDICAL RESORT	Oklahoma	32	0	0

Provider Name	County	Current Census	Resident Cases	Staff Cases
PARK PLACE HEALTHCARE AND REHAB	Oklahoma	49	0	0
PARKHILL NORTH NURSING HOME	Mayes	37	0	0
PARKLAND MANOR LIVING CENTER	Lincoln	24*	0*	0*
PAULS VALLEY CARE CENTER	Garvin	23	0	0
PERRY GREEN VALLEY NURSING CENTER, LLC	Noble	43	0	0
PLEASANT VALLEY HEALTH CARE CENTER	Muskogee	80	0	0
POCOLA HEALTH AND REHAB	Le Flore	47	0	0
PONCA CITY NURSING & REHABILITATION CENTER	Kay	79	0	0
PURCELL CARE CENTER	McClain	38	0	1
QUAIL RIDGE LIVING CENTER, INC	Delaware	73	0	0
RAINBOW HEALTH CARE COMMUNITY AND RAINBOW ASSISTED	Creek	71*	0*	0*
RAINBOW TERRACE CARE CENTER	Okfuskee	30	0	0
RANCH TERRACE NURSING HOME	Creek	*	0*	0*
RANCHWOOD NURSING CENTER	Canadian	118	0	0
RIVER OAKS SKILLED NURSING AND THERAPY	Canadian	79	0	0
RIVER VALLEY SKILLED NURSING AND THERAPY	Custer	65	0	0
RIVERSIDE HEALTH SERVICES	Le Flore	38	0	0
ROLLING HILLS CARE CENTER	Rogers	44	0	0
RUTH WILSON HURLEY MANOR	Coal	35	0	0
SAINT SIMEONS EPISCOPAL HOME	Tulsa	145	0	0
SAND SPRINGS NURSING AND REHABILITATION	Tulsa	59	11	2
SEILING NURSING CENTER	Dewey	24	0	0
SEMINOLE CARE AND REHABILITATION CENTER	Seminole	82	0	0
SEMINOLE PIONEER NURSING HOME	Seminole	39	0	0
SENIOR SUITES HEALTHCARE	Tulsa	80*	0*	0*
SENIOR VILLAGE HEALTHCARE	McClain	39	2	1
SEQUOYAH EAST NURSING CENTER, LLC	Sequoyah	54	0	0
SEQUOYAH MANOR, LLC	Sequoyah	57	17	18
SEQUOYAH POINTE LIVING CENTER	Tulsa	48	0	1
SEQUOYAH POINTE SKILLED NURSING AND THERAPY	Cherokee	55	0	1
SHADY REST CARE CENTER	Mayes	44	0	0
SHANOAN SPRINGS NURSING AND REHABILITATION	Grady	51	0	0
SHARE MEDICAL CENTER	Woods	30*	0*	0*
SHATTUCK NURSING CENTER	Ellis	*	0*	0*
SHAWN MANOR NURSING HOME	Kay	28	0	0
SHAWNEE CARE CENTER	Pottawatomie	61	0	0
SHAWNEE COLONIAL ESTATES NURSING HOME	Pottawatomie	71	1	0
SHERWOOD MANOR NURSING HOME	Tulsa	63	0	0

Provider Name	County	Current Census	Resident Cases	Staff Cases
SIENNA EXTENDED CARE & REHAB	Oklahoma	79	0	0
SKIATOOK NURSING HOME LLC	Osage	37	0	0
SOUTH PARK EAST	Oklahoma	24	0	0
SOUTH POINTE REHABILITATION AND CARE CENTER	Oklahoma	170	0	0
SOUTHBROOK HEALTHCARE, INC	Carter	47	0	0
SOUTHERN HILLS REHABILITATION CENTER	Tulsa	72	0	0
SOUTHERN OAKS CARE CENTER	Pawnee	35	0	0
SOUTHERN POINTE LIVING CENTER	Bryan	37	0	0
SPANISH COVE HOUSING AUTHORITY	Canadian	49	0	3
SPIRO NURSING HOME, INC.	Le Flore	56	0	0
ST. ANN'S SKILLED NURSING AND THERAPY	Oklahoma	97	0	0
STILLWATER CREEK SKILLED NURSING AND THERAPY	Payne	81	2	0
STILWELL NURSING AND REHAB	Adair	69	0	0
STROUD HEALTH CARE CENTER SOUTH	Lincoln	51	9	3
SUMMERS HEALTHCARE, LLC	Blaine	21	0	0
SUNSET ESTATES OF PURCELL	McClain	44	0	0
TALIHINA MANOR	Le Flore	28	0	0
TEMPLE MANOR NURSING HOME	Cotton	44	0	0
THE COMMONS	Garfield	87	0	0
THE COTTAGE EXTENDED CARE	Tulsa	84	0	0
THE FOUNTAINS AT CANTERBURY	Oklahoma	*	0*	0*
THE GARDENS	Creek	49	0	0
THE GOLDEN RULE HOME	Pottawatomie	43	0	0
THE GRAND AT BETHANY SKILLED NURSING AND THERAPY	Oklahoma	93	0	0
THE HEALTH CENTER AT CONCORDIA	Oklahoma	27	0	0
THE HIGHLANDS AT OWASSO	Tulsa	90	0	1
THE KING'S DAUGHTERS & SONS NURSING HOME	Bryan	46	0	0
THE LAKES	Oklahoma	55	0	0
THE LIVING CENTER	Garfield	18*	0*	0*
THE LODGE AT BROOKLINE	Oklahoma	50	0	0
THE OAKS HEALTHCARE CENTER	Le Flore	86	0	0
THE REGENCY SKILLED NURSING AND THERAPY	Pottawatomie	97	0	0
THE SPRINGS SKILLED NURSING AND THERAPY	Muskogee	82	0	0
THE TIMBERS SKILLED NURSING AND THERAPY	Oklahoma	91	1	1
THE VILLAGES AT SOUTHERN HILLS	Tulsa	87*	0*	0*
THE WILSHIRE SKILLED NURSING AND THERAPY	Oklahoma	24	0	0
THE WOLFE LIVING CENTER AT SUMMIT RIDGE	Oklahoma	*	0*	0*
THUNDER CARE AND REHABILITATION	Cleveland	73	0	1

Provider Name	County	Current Census	Resident Cases	Staff Cases
TIDWELL LIVING CENTER	Latimer	33*	0*	0*
TOWN OF VICI NURSING HOME	Dewey	41	1	0
TRINITY WOODS, INC.	Tulsa	63	0	0
TULSA NURSING CENTER	Tulsa	82	0	0
TUSCANY VILLAGE NURSING CENTER	Oklahoma	113*	0*	0*
TUTTLE CARE CENTER	Grady	37	15	3
24TH PLACE	Cleveland	62	0	0
UNIVERSITY PARK SKILLED NURSING AND THERAPY MEMORY	Cherokee	62	0	0
UNIVERSITY VILLAGE RETIREMENT COMMUNITY	Tulsa	67	0	0
VIAN NURSING & REHAB, LLC	Sequoyah	53	0	0
VILLAGE HEALTH CARE CENTER	Tulsa	43	0	0
WAGONER HEALTH & REHAB	Wagoner	49	6	11
WALNUT GROVE LIVING CENTER	Pittsburg	62	0	1
WARR ACRES NURSING CENTER	Oklahoma	39	0	0
WASHITA VALLEY LIVING CENTER	Garvin	40	0	0
WESTBROOK HEALTHCARE, INC	Jefferson	25	0	0
WESTERN SKILLED NURSING AND THERAPY	Harper	27	0	0
WESTHAVEN NURSING HOME	Payne	62	0	0
WEWOKA HEALTHCARE CENTER	Seminole	36	0	1
WHISPERING OAKS	Carter	*	0*	0*
WILDEWOOD SKILLED NURSING AND THERAPY	Oklahoma	66	0	0
WILKINS HEALTH & REHABILITATION COMMUNITY	Stephens	105	0	0
WILLOW CREEK HEALTH CARE	Logan	50	0	0
WILLOW HAVEN NURSING HOME	Kay	33	0	0
WILLOW PARK HEALTH CARE CENTER	Comanche	74	0	0
WILSON NURSING CENTER	Carter	25	0	0
WINDRIDGE NURSING AND REHABILITATION CENTER	Ottawa	35	0	0
WINDSOR HILLS NURSING CENTER	Oklahoma	60	0	0
WOODLANDS SKILLED NURSING AND THERAPY	Okmulgee	48	0	1
WOODVIEW HOME, INC.	Carter	41	0	0
WOODWARD SKILLED NURSING AND THERAPY	Woodward	51	15	5
YORK MANOR NURSING HOME	Muskogee	42	0	0
ZARROW POINTE	Tulsa	54	0	0

Source: Data from COVID-19 Nursing Home Data Week ending 11/6/2022

Notes: *Facility did not report data/had missing data for 1 or more weeks.

**Facility did not pass quality assurance check.

ACKNOWLEDGEMENT

The weekly report is made by possible through the efforts of county and city public health and healthcare professionals.

.....

NOTES

Every effort is made to ensure accuracy and the data is up-to-date for the time period reported.

DISCLAIMER

The purpose of publishing aggregated statistical COVID-19 data through the OSDH Dashboard, the Executive Order Report, and the Weekly Epidemiology and Surveillance Report is to support the needs of the general public in receiving important and necessary information regarding the state of the health and safety of the citizens of Oklahoma. These resources may be used only for statistical purposes and may not be used in any way that would determine the identity of any reported cases.