OKLAHOMA COVID-19 WEEKLY REPORT

Weekly Epidemiology and Surveillance Report November 27 – December 3, 2022



PURPOSE To provide up-to-date weekly epidemiological data on COVID-19 in Oklahoma.

WEEKLY SUMMARY FOR NOVEMBER 27 – DECEMBER 3, 2022

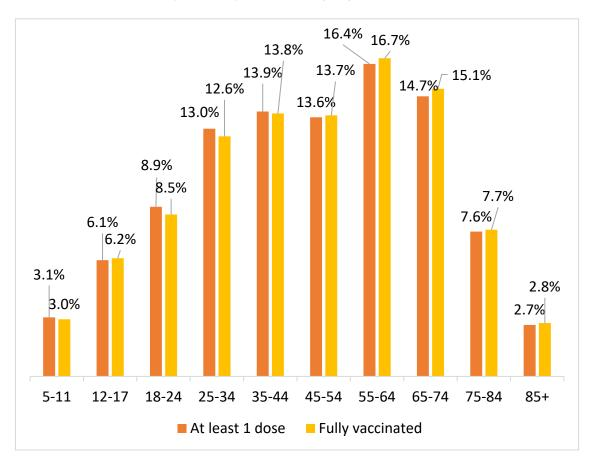
Cases ¹	
Previously Reported Cases	1,225,997
New Cases week of November 27 – December 3, 2022	4,620
Total Cumulative Cases	1,232,202
Deaths	
Previously Reported Deaths	15,327
Newly Reported Deaths	6
Total Deaths	15,333

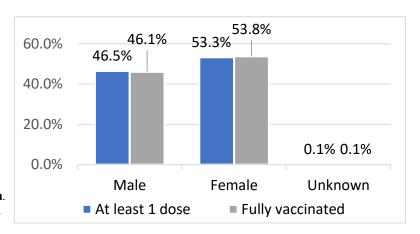
^{1.} Weekly case total is based on the number of cases with a symptom onset/specimen collection date in the given time frame. The cumulative total includes new cases as well as older cases identified as a result of delayed reported.

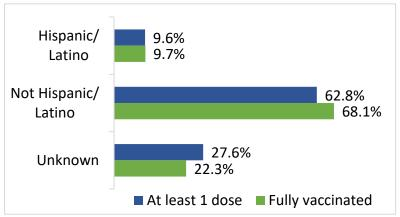
COVID- 19 VACCINE DATA BY TOTAL AND KEY METRICS¹

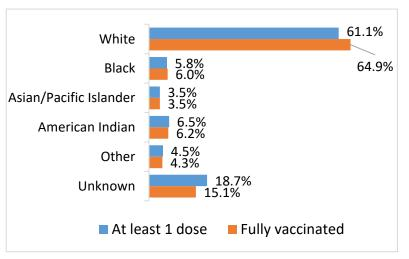
	Nov 27 – Dec 3	Total Number
Doses Administered	8,974	5,394,678
At least 1 dose ²	768	2,277,228
Fully vaccinated ³	777	1,933,838

- 1. Doses administered amount does not include doses administered by federal entities in Oklahoma.
- 2. At least one does refers to individuals (ages 5 years+) receiving Pfizer and Moderna COVID-19 vaccines and/or receiving single shot of J&J/Janssen Vaccine.
- 3. Fully vaccinated refers to individuals (ages 5 years+) fully vaccinated after receiving either Pfizer and/or Moderna COVID-19 vaccines (both doses) and/or receiving single shot of J&J/Janssen Vaccine.







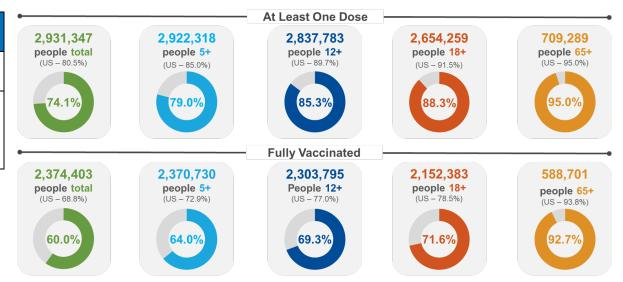


COVID-19 VACCINATIONS IN OKLAHOMA - FEDERAL AND STATE, AS OF DECEMBER 1, 2022

	Count*	Adult Rate per 100K
Total Doses Administered	6,597,527	201,391
Additional doses		N/A
(booster/3 rd) Administered**		N/A

^{*}Includes state and federal administered doses.

^{**} Data as of October 20, 2022. CDC COVID Data Tracker is no longer updating this information.



Percent of 5+ Population with At Least 1 Dose- Oklahoma Counties

County	At Least 1 Dose (%)	County	At Least 1 Dose (%)	County	At Least 1 Dose (%)	County	At Least 1 Dose (%)	County	At Least 1 Dose (%)
Adair	60.6%	Cotton	64.1%	Jackson	69.8%	McIntosh	67.2%	Roger Mills	45.3%
Alfalfa	55.3%	Craig	72.8%	Jefferson	54.1%	Murray	57.1%	Rogers	60.7%
Atoka	45.4%	Creek	56.1%	Johnston	56.1%	Muskogee	73.1%	Seminole	69.3%
Beaver	42.4%	Custer	62.8%	Kay	56.7%	Noble	80.2%	Sequoyah	59.1%
Beckham	52.3%	Delaware	59.1%	Kingfisher	60.2%	Nowata	63.4%	Stephens	62.8%
Blaine	59.4%	Dewey	31.4%	Kiowa	65.0%	Okfuskee	57.8%	Texas	62.8%
Bryan	57.7%	Ellis	43.3%	Latimer	43.1%	Oklahoma	92.8%	Tillman	64.5%
Caddo	84.1%	Garfield	66.2%	LeFlore	51.2%	Okmulgee	54.0%	Tulsa	85.4%
Canadian	80.6%	Garvin	60.0%	Lincoln	53.0%	Osage	45.9%	Wagoner	62.3%
Carter	60.5%	Grady	51.3%	Logan	46.5%	Ottawa	53.0%	Washington	63.0%
Cherokee	72.9%	Grant	53.6%	Love	57.6%	Pawnee	64.0%	Washita	50.7%
Choctaw	46.3%	Greer	45.6%	Major	61.3%	Payne	65.3%	Woods	53.5%
Cimarron	44.9%	Harmon	63.3%	Marshall	61.2%	Pittsburg	59.2%	Woodward	48.0%
Cleveland	78.8%	Harper	55.0%	Mayes	59.1%	Pontotoc	69.3%		
Coal	52.0%	Haskell	52.8%	McClain	63.6%	Pottawatomie	68.2%		
Comanche	84.2%	Hughes	59.1%	McCurtain	48.4%	Pushmataha	44.6%		

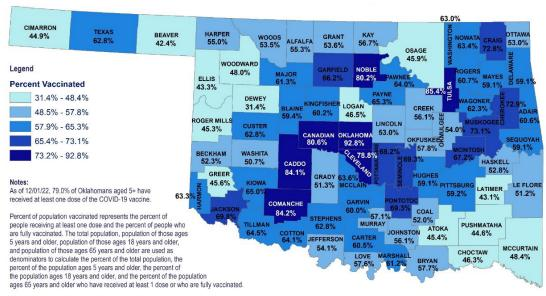
Source: CDC COVID Data Tracker - COVID-19 Vaccinations in the United States and COVID-19 Integrated County View. Posted: 12/1/2022.

STATE ADMINISTERED COVID- 19 VACCINATION DEMOGRAPHICS*


		Total Population ≥5 years of age	People who received at least 1 dose	People who are fully vaccinated
Oklahoma		3,727,267	2,277,228 (61.1%)	1,933,838 (51.9%)
Gender				
	Male	1,841,326 (49.4%)	1,059,288 (57.5%)	891,830 (48.4%)
	Female	1,885,941 (50.6%)	1,214,862 (64.4%)	1,040,055 (55.1%)
	Unknown	,	3,078	1,953
Age group				
	5-11	376,571 (10.1%)	70,576 (18.7%)	57,382 (15.2%)
	12-17	323,433 (8.7%)	138,376 (42.8%)	119,448 (36.9%)
	18-24	381,974 (10.2%)	201,227 (52.7%)	164,512 (43.1%)
	25-34	545,036 (14.6%)	294,515 (54.0%)	242,879 (44.6%)
	35-44	505,948 (13.6%)	315,556 (62.4%)	266,108 (52.6%)
	45-54	451,176 (12.1%)	308,754 (68.4%)	263,365 (58.4%)
	55-64	489,970 (13.1%)	371,841 (75.9%)	321,218 (65.6%)
	65-74	380,547 (10.2%)	333,495 (87.6%)	290,885 (76.4%)
	75-84	197,625 (5.3%)	171,753 (86.9%)	149,170 (75.5%)
	85+	74,987 (2.0%)	62,271 (83.0%)	53,086 (70.8%)
Race				
	White	2,889,695 (77.5%)	1,390,298 (48.1%)	1,255,524 (43.4%)
	Black	330,151 (8.9%)	132,435 (40.1%)	115,641 (35.0%)
	Asian/PI	107,435 (2.9%)	78,608 (73.2%)	68,578 (63.8%)
	American Indian	399,986 (10.7%)	147,247 (36.8%)	120,185 (30.0%)
	Other	-	102,014	82,699
	Unknown	-	426,626	291,211
Ethnicity				
	Hispanic or Latino	403,212 (10.8%)	218,456 (54.2%)	187,239 (46.4%)
	Not Hispanic or Latino	3,324,055 (89.2%)	1,430,026 (43.0%)	1,316,001 (39.6%)
	Unknown	-	628,746	430,598

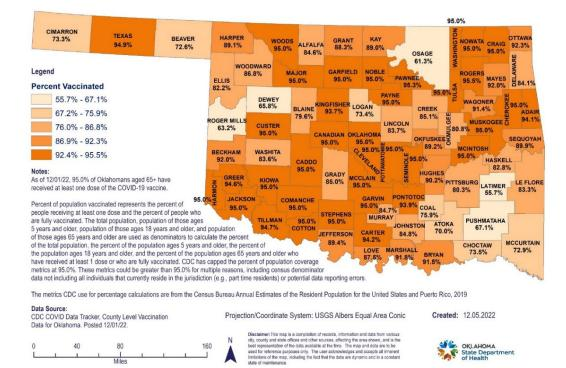
Note: Fully vaccinated refers to individuals (ages 5 years+) completing series after receiving either Pfizer and/or Moderna COVID-19 vaccines (both doses) and/or receiving single shot of J&J/Janssen Vaccine. Data Source: 1. Vintage 2020 bridged-race postcensal population estimates files contain estimates of the resident population of the United States as of April 1, 2010 - July 1, 2020 (based on the 2010 census). Released by the National Center for Health Statistics (NCHS) 2. Vaccination Reporting Specification (CVRS) Dataset - Oklahoma State Immunization Information System (OSIIS); Data reflect information entered as of 11:59PM 12/3/2022. *Data does not include doses administered by federal entities in Oklahoma.

OKLAHOMA COVID-19 AT LEAST 1 DOSE COUNTY LEVEL VACCINE ADMINISTRATION FOR AGES 5+ AND 65+

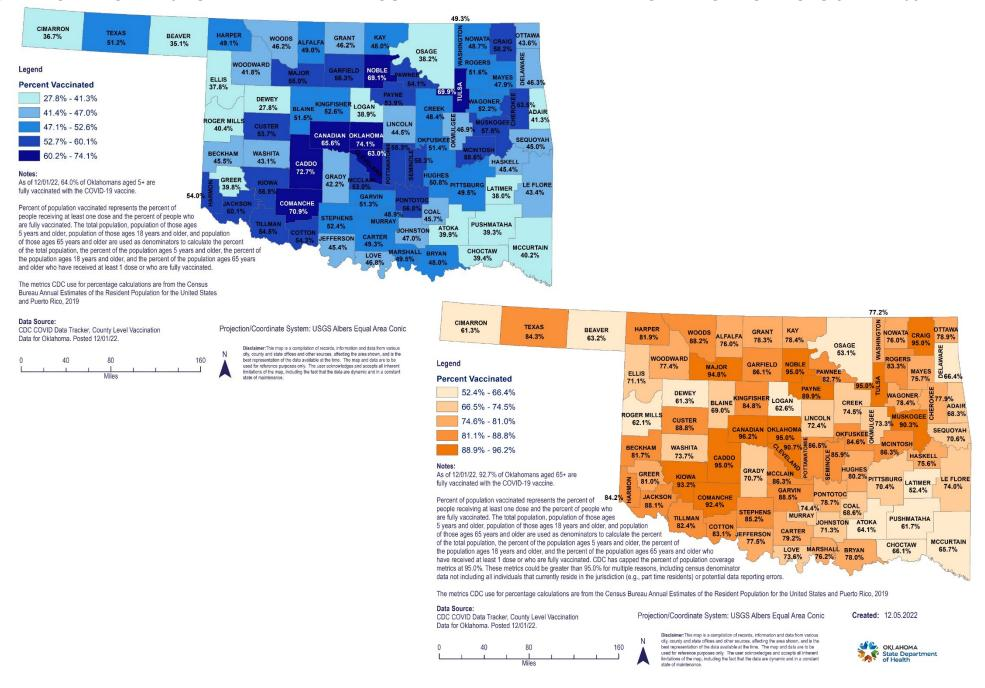


The metrics CDC use for percentage calculations are from the Census Bureau Annual Estimates of the Resident Population for the United States and Puerto Rico, 2019



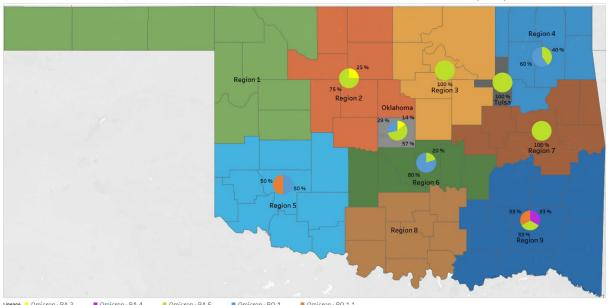


OKLAHOMA COVID-19 FULLY VACCINATED COUNTY LEVEL VACCINE ADMINISTRATION FOR AGES 5+ AND 65+



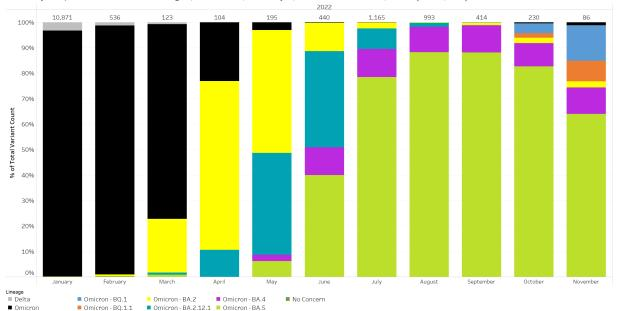
COVID-19 VARIANT STRAINS SEQUENCED*

Variant Proportions by Region, Dates of Specimen Collection: November 9, 2022 - November 18, 2022, (N=31):



*No results for sequenced specimens collected between 11/9-11/18 were available at the time of this report for Region 1 and 8.

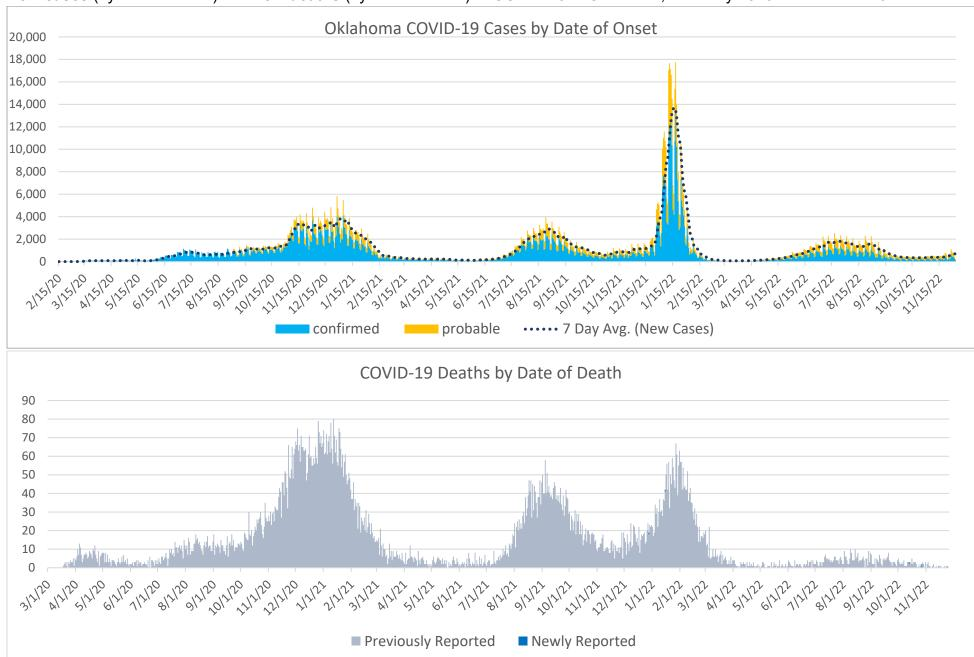




Note: Data presented represent samples sequenced by the Oklahoma Public Health Lab (PHL) or other Reference Labs that reported the results to the OSDH. The PHL sequences all samples which are received and that meet necessary sample collection and specimen quality requirements. As additional samples are sequenced, these percentages may change.

CASES AND DEATHS

New cases (by date of onset) and new deaths (by date of death) of COVID-19 in Oklahoma, February 2020 – November 2022



Please note the different axes for new cases (top—from 0 to 20,000 for new cases) and new deaths (bottom—from 0 to 90 for new deaths).

DEMOGRAPHIC INFORMATION FOR 2022 CASES AS OF DECEMBER 7, 2022

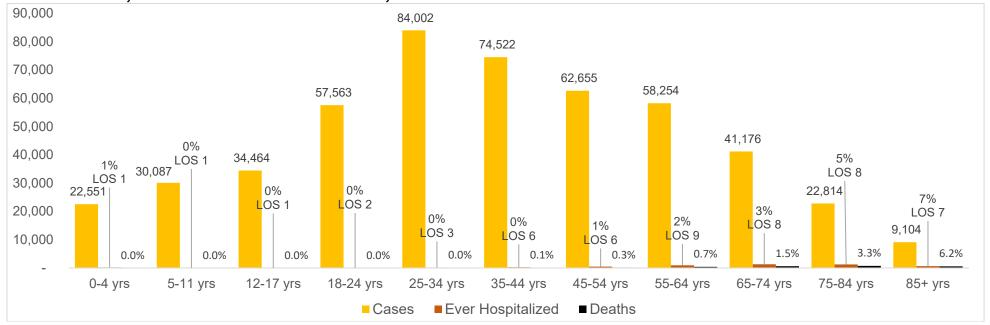
	Case			aths	2022 Incidence Rate ²	2022 Mortality Rate ²
	count	, ,	count (%) ¹			-
Oklahoma	497,2	497,280		604	12,492.0	65.4
Gender						
Male	216,014	(43.4)	1,442	(55.4)	10,958.6	73.2
Female	281,067	(56.5)	1,154	(44.3)	13,986.2	57.4
Unknown	199	(0.0)	8	(0.3)		
Age group						
Under 1- 4	22,551	(4.5)	4	(0.2)	8,895.3	1.6
5-11	30,087	(6.1)	1	(0.0)	7,989.7	0.3
12-17	34,464	(6.9)	0	(0.0)	10,655.7	0.0
18-24	57,563	(11.6)	5	(0.2)	15,069.9	1.3
25-34	84,002	(16.9)	23	(0.9)	15,412.2	4.2
35-44	74,522	(15.0)	70	(2.7)	14,729.2	13.8
45-54	62,655	(12.6)	163	(6.3)	13,887.0	36.1
55-64	58,254	(11.7)	395	(15.2)	11,889.3	80.6
65-74	41,176	(8.3)	634	(24.3)	10,820.2	166.6
75-84	22,814	(4.6)	746	(28.6)	11,544.1	377.5
85+	9,104	(1.8)	563	(21.6)	12,140.8	750.8
Unknown	88	(0.0)	0	(0.0)		
Race		•				
American Indian or Alaska Native	61,302	(12.3)	128	(4.9)	16,041.2	33.5
Asian or Pacific Islander	8,127	(1.6)	19	(0.7)	7,724.0	18.1
Black or African American	29,527	(5.9)	132	(5.1)	9,518.5	42.6
At Least 2 or More Races	22,522	(4.5)	87	(3.3)	8,749.5	33.8
White	247,282	(49.7)	1,636	(62.8)	8,451.8	55.9
Unknown/Other	128,520	(25.8)	602	(23.1)	•	
Ethnicity	•	. ,				
Hispanic or Latino	29,673	(6.0)	67	(2.6)	6,557.8	14.8
Not Hispanic or Latino	270,477	(54.4)	1,440	(55.3)	7,665.9	40.8
Unknown/Other/Missing	197,130	(39.6)	1,097	(42.1)	,	

^{1.} Percentages may not add up to 100 due to rounding. 2. Rate per 100,000 population based on 2020 Census Population data.

NEW CASES FOR WEEK OF NOVEMBER 27-DECEMBER 3, AND HOSPITALIZATIONS AND DEATHS OCCURRING IN THE PAST 90 DAYS

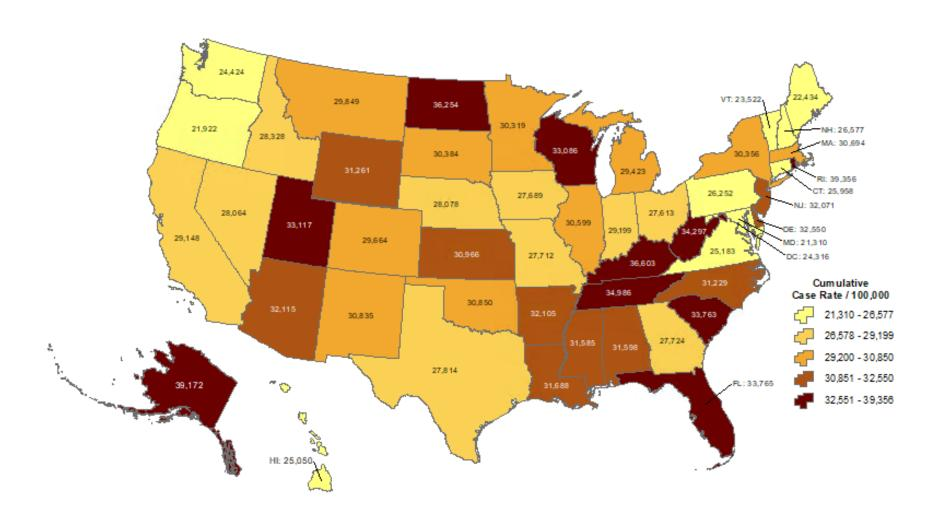
Age group	Percentage of Population Fully Vaccinated	New Cases (%)	Hospitalizations Admitted in the Past 90 Days (%)	Deaths Occurring in the Past 90 Days (%)
Under 1-4	-	204 (4.4%)	24 (3.7%)	0 (0.0%)
5-11	15.2%	109 (2.4%)	2 (0.3%)	0 (0.0%)
12-17	36.9%	135 (2.9%)	3 (0.5%)	0 (0.0%)
18-24	43.1%	434 (9.4%)	6 (0.9%)	0 (0.0%)
25-34	44.6%	690 (14.9%)	13 (2.0%)	2 (1.1%)
35-44	52.6%	667 (14.4%)	28 (4.4%)	3 (1.6%)
45-54	58.4%	558 (12.1%)	46 (7.2%)	11 (6.0%)
55-64	65.6%	673 (14.6%)	84 (13.1%)	23 (12.6%)
65-74	76.4%	571 (12.4%)	157 (24.5%)	37 (20.2%)
75-84	75.5%	393 (8.5%)	179 (27.9%)	53 (29.0%)
85+	70.8%	185 (4.0%)	99 (15.4%)	54 (29.5%)
Unknown	<u>-</u>	1 (0.0%)	0 (0.0%)	0 (0.0%)

2022 CASES, PERCENT HOSPITALIZED, AVERAGE LENGTH OF STAY AND DEATHS BY AGE GROUP



OKLAHOMA IN COMPARISON Cumulative incidence of reported COVID-19 cases

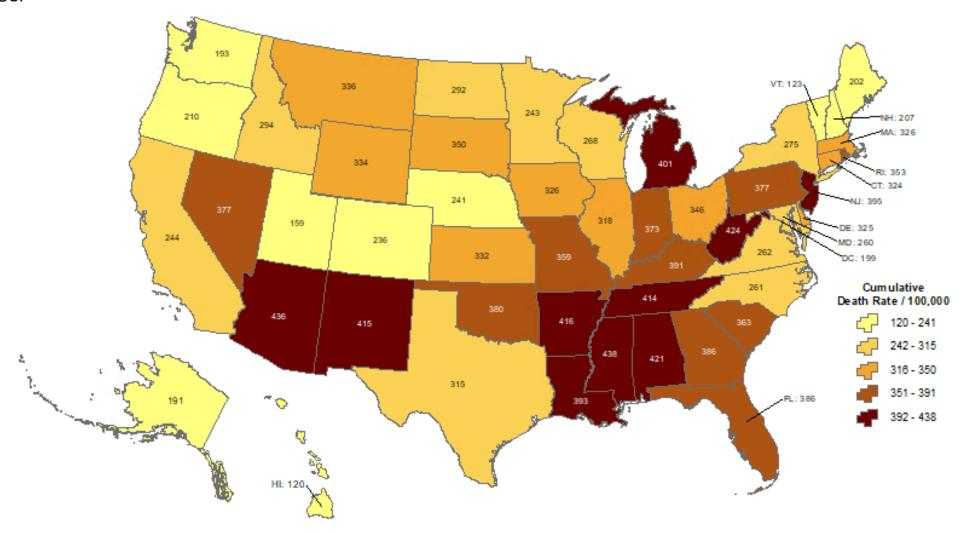
Oklahoma ranks **21** (out of all States and DC) in the cumulative incidence (per 100,000 persons) of reported COVID-19 cases in the US.



Data from CDC. Available at https://www.cdc.gov/covid-data-tracker/index.html Data as of December 6, 2022.

Cumulative death rate of reported COVID-19 cases

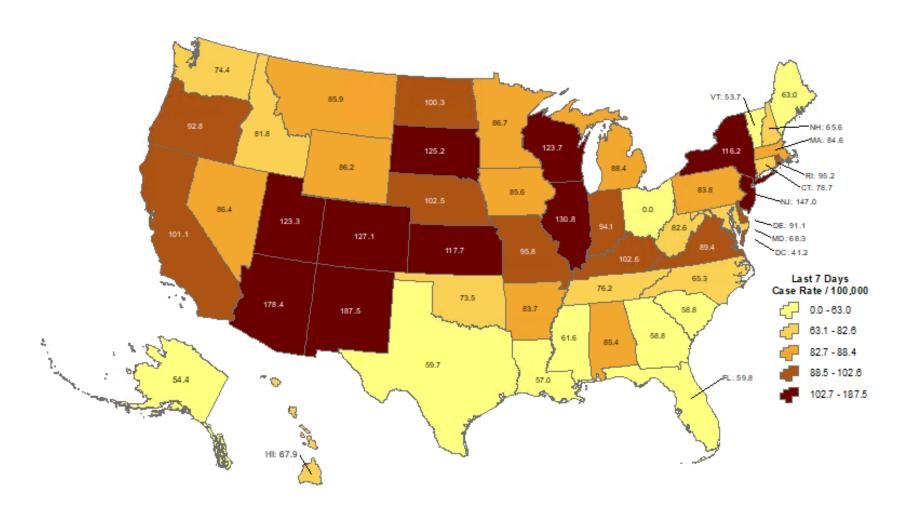
Oklahoma ranks 14 (out of all States and DC) in the cumulative death rate (per 100,000 persons) of reported COVID-19 cases in the US.



Data from CDC. Available at https://www.cdc.gov/covid-data-tracker/index.html Data as of December 6, 2022.

Cumulative incidence of reported COVID-19 cases in last 7 days

Oklahoma ranks **36** (out of all States and DC) in the cumulative incidence (per 100,000 persons) of reported COVID-19 cases in the last 7 days.

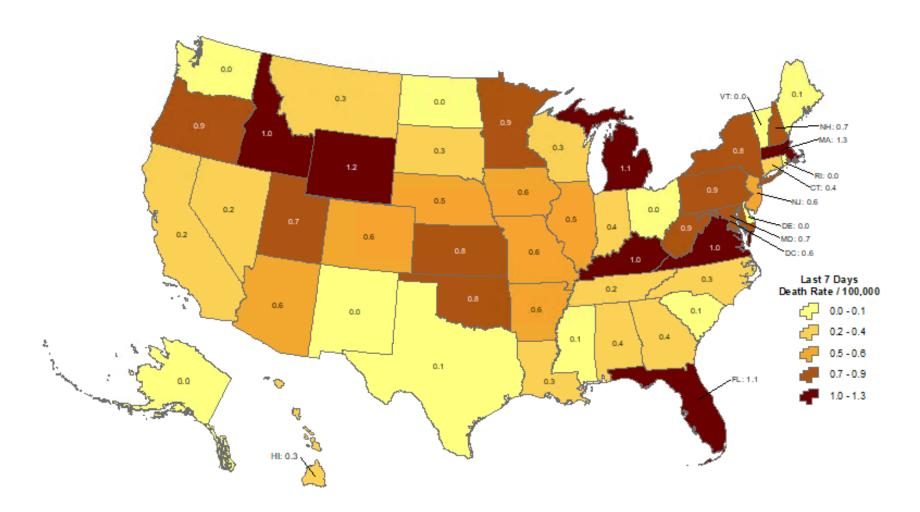


Data from CDC. Available at https://www.cdc.gov/covid-data-tracker/index.html Data as of December 6, 2022.

NOTE: Totals per 100,000 people in the last 7 days are calculated as the 7-day moving average of new cases or deaths (December 6, 2022 + 6 preceding days divided by 7) per 100,000 people using the U.S. Census Bureau, 2019.

Cumulative death rate of reported COVID-19 cases in last 7 days

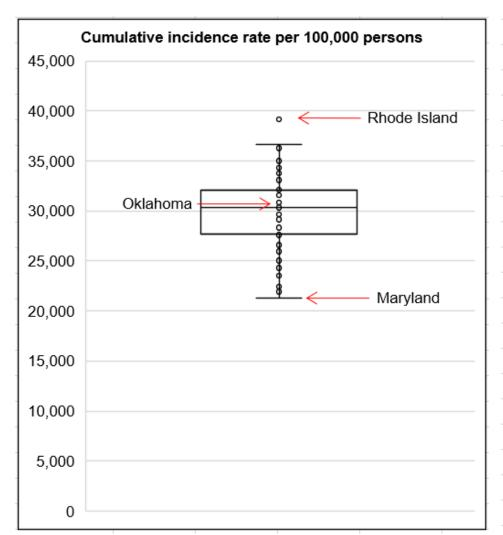
Oklahoma ranks 14 (out of all States and DC) in the cumulative death rate (per 100,000 persons) of reported COVID-19 cases in the last 7 days.

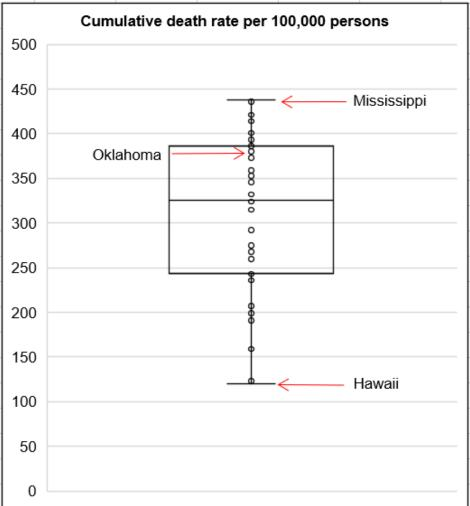


Data from CDC. Available at https://www.cdc.gov/covid-data-tracker/index.html: Data as of December 6, 2022.

NOTE: Totals per 100,000 people in the last 7 days are calculated as the 7-day moving average of new cases or deaths (December 6, 2022 + 6 preceding days divided by 7) per 100,000 people using the U.S. Census Bureau, 2019.

Cumulative incidence and cumulative death rate of reported COVID-19 cases





Interpretation: Oklahoma's cumulative incidence rate and death rate is between the 50th and 75th percentile of the US.

Data from CDC. Available at https://www.cdc.gov/covid-data-tracker/index.html Data as of December 6, 2022

.....

OKLAHOMA EXCESS DEATH ANALYSIS

- + indicates observed count above threshold
- Predicted number of deaths from all causes
- average expected number of deaths
- upper bound threshold for excess deaths

Weekly number of deaths (from all causes)

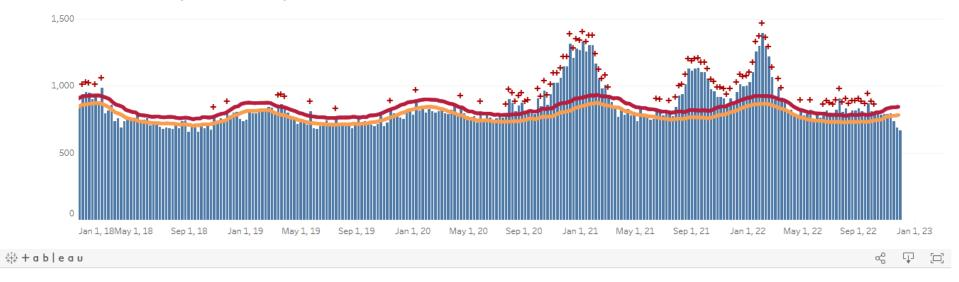


Figure notes: Contains data up to the week-ending date of November 26, 2022. Data in recent weeks are incomplete. Only 60% of the death records are submitted to NCHS within 10 days of the date of death, and completeness varies by jurisdiction.

Source: CDC, National Center for Health Statistics, https://www.cdc.gov/nchs/nvss/vsrr/covid19/excess deaths.htm#dashboard, accessed December 7, 2022.

COVID-19 LONG TERM CARE FACILITY CASES, Week Ending 11/20/22

Provider Name	County	Current Census	Resident Cases	Staff Cases
ACCEL AT CRYSTAL PARK	Oklahoma	38	0	0
ADA CARE CENTER	Pontotoc	39	0	0
AMBASSADOR MANOR NURSING CENTER	Tulsa	114	0	0
ANADARKO NURSING & REHAB	Caddo	70	2	9
ANTLERS MANOR	Pushmataha	29	0	0
ARBOR VILLAGE	Creek	67	9	2
ARTESIAN HOME	Murray	37	0	0
ASCENSION LIVING VIA CHRISTI VILLAGE PONCA CITY	Kay	37	0	1
ASPEN HEALTH AND REHAB	Tulsa	91	0	5
ATOKA MANOR	Atoka	33	0	0
AYERS NURSING HOME	Kiowa	69	0	0
BALLARD NURSING CENTER	Pontotoc	52	0	0
BAPTIST VILLAGE OF OKLAHOMA CITY	Oklahoma	89	0	0
BAPTIST VILLAGE OF OWASSO	Tulsa	68	0	0
BARNSDALL NURSING HOME	Osage	26*	0*	0*
BARTLESVILLE HEALTH AND REHABILITATION COMMUNITY	Washington	69	0	0
BEACON RIDGE	Creek	49	0	0
BEADLES NURSING HOME	Woods	54	0	1
BEARE MANOR	Pittsburg	37	0	0
BEAVER COUNTY NURSING HOME	Beaver	41	1	0
BELL AVENUE NURSING CENTER	Beckham	40	4	4
BELLEVUE HEALTH & REHABILITATION CENTER	Oklahoma	149	0	0
BETTY ANN NURSING CENTER	Delaware	46	0	0
BINGER NURSING AND REHABILITATION	Caddo	33	0	0
BLUE RIVER HEALTHCARE, INC	Johnston	44	0	0
BOYCE MANOR NURSING HOME	Hughes	42	0	0
BRADFORD VILLAGE HEALTHCARE CENTER	Oklahoma	82	0	0
BRENTWOOD EXTENDED CARE & REHAB	Muskogee	48	2	0
BROADWAY LIVING CENTER	Cleveland	81	0	0
BROADWAY MANOR NURSING HOME	Muskogee	66	0	0
BROKEN ARROW NURSING HOME, INC	Tulsa	61	0	0
BROKEN BOW NURSING HOME	McCurtain	58	0	0
BROOKSIDE NURSING CENTER	Marshall	41	0	0
BROOKWOOD SKILLED NURSING AND THERAPY	Oklahoma	123	0	0
BURFORD MANOR	Murray	43	0	0
CALERA MANOR	Bryan	63	0	0
CALLAWAY NURSING HOME	Murray	44	0	0

Provider Name	County	Current Census	Resident Cases	Staff Cases
CAPITOL HILL SKILLED NURSING AND THERAPY	Oklahoma	46	1	0
CARNEGIE NURSING HOME, INC.	Caddo	28	0	0
CEARU MEDICAL RESORT	Tulsa	78	0	1
CEDAR CREST MANOR	Comanche	63	0	0
CEDARCREST CARE CENTER	Tulsa	60	9	0
CHANDLER THERAPY & LIVING CENTER LLC	Lincoln	38	0	0
CHECOTAH NURSING CENTER	McIntosh	38	0	0
CHEROKEE COUNTY NURSING CENTER	Cherokee	99	0	0
CHICKASHA NURSING CENTER, INC	Grady	28	0	0
CHOCTAW NATION NURSING HOME	Pushmataha	20	0	0
CIMARRON NURSING CENTER	Kingfisher	61	0	0
CIMARRON POINTE CARE CENTER	Creek	*	0*	0*
CLAREMORE SKILLED NURSING AND THERAPY	Rogers	71	1	1
CLEVELAND MANOR NURSING HOME	Pawnee	52	0	0
CLINTON THERAPY & LIVING CENTER	Custer	39	0	0
COLONIAL MANOR II	Harmon	34	1	3
COLONIAL MANOR NURSING HOME	Tulsa	57	0	0
COLONIAL PARK MANOR	Okfuskee	64	0	0
COLONIAL TERRACE CARE CENTER	Mayes	52	0	0
COMMUNITY HEALTH CARE OF GORE	Sequoyah	50	0	1
COMMUNITY HEALTH CENTER	Grant	30	0	0
CORDELL CHRISTIAN HOME	Washita	52	0	0
CORN HERITAGE VILLAGE AND REHAB	Washita	77	0	0
CORN HERITAGE VILLAGE AND REHAB OF WEATHERFORD	Custer	68	0	0
COTTONWOOD CREEK SKILLED NURSING & THERAPY	Grady	69	0	0
COUNTRY CLUB CARE NURSING AND REHABILITATION	Stephens	58	0	0
COUNTRYSIDE ESTATES	Muskogee	70	0	0
COVENANT LIVING AT INVERNESS	Creek	26	0	0
COWETA MANOR NURSING HOME	Wagoner	74	0	0
CROSS TIMBERS NURSING AND REHABILITATION	Oklahoma	84	0	0
DR W F & MADA DUNAWAY MANOR	Texas	58	0	0
DRUMRIGHT NURSING HOME	Creek	41	0	0
EASTGATE VILLAGE RETIREMENT CENTER	Muskogee	79	0	0
EASTWOOD MANOR	Ottawa	*	0*	0*
EDMOND HEALTH CARE CENTER	Oklahoma	75	0	1
EL RENO POST-ACUTE REHABILITATION CENTER	Canadian	37	0	0
ELK CITY NURSING AND REHABILITATION CENTER	Beckham	50	0	0
ELK CROSSING	Stephens	71	0	0
ELMBROOK HOME	Carter	66	0	0

Provider Name	County	Current Census	Resident Cases	Staff Cases
ELMBROOK OF HUGO	Choctaw	47	0	0
ELMWOOD MANOR NURSING HOME	Seminole	38	0	0
EMERALD CARE CENTER CLAREMORE	Rogers	111	7	1
EMERALD CARE CENTER MIDWEST	Oklahoma	61	0	0
EMERALD CARE CENTER SOUTHWEST LLC	Oklahoma	63*	0*	0*
EMERALD CARE CENTER TULSA	Tulsa	61	0	0
ENGLISH VILLAGE SKILLED NURSING AND THERAPY	Jackson	62	10	7
ENID SENIOR CARE	Garfield	56	0	0
EPWORTH VILLA HEALTH SERVICES	Oklahoma	70	0	0
EUFAULA MANOR NURSING AND REHABILITATION CENTER	McIntosh	59	3	0
FAIRFAX MANOR	Osage	24	0	0
FAIRMONT SKILLED NURSING AND THERAPY	Oklahoma	84	0	0
FAIRVIEW FELLOWSHIP HOME FOR SENIOR CITIZENS, INC	Major	62*	0*	0*
FAMILY CARE CENTER OF KINGSTON	Marshall	30	0	0
FIRST SHAMROCK CARE CENTER	Kingfisher	40	0	0
FOREST HILLS CARE AND REHABILITATION CENTER	Tulsa	115	0	0
FORREST MANOR NURSING CENTER	Washington	*	0*	0*
FORT GIBSON NURSING HOME	Muskogee	47	0	0
FOUNTAIN VIEW MANOR, INC	Okmulgee	79	0	0
FOUR SEASONS REHABILITATION & CARE	Bryan	48	0	0
FRANCISCAN VILLA	Tulsa	92	7	0
GARLAND ROAD NURSING & REHAB CENTER	Garfield	95	0	0
GLENHAVEN RETIREMENT VILLAGE	Grady	42	0	0
GLENWOOD SKILLED NURSING AND THERAPY	Tulsa	78	0	1
GOLDEN AGE NURSING HOME OF GUTHRIE, LLC	Logan	103	0	0
GOLDEN OAKS VILLAGE	Garfield	71	0	0
GRACE SKILLED AND NURSING THERAPY NORMAN	Cleveland	107	0	0
GRACE SKILLED NURSING AND THERAPY JENKS	Tulsa	114	0	0
GRACEWOOD HEALTH & REHAB	Tulsa	62*	0*	0*
GRAN GRANS PLACE	Canadian	30	0	0
GRAND LAKE VILLA	Delaware	60	0	2
GREEN COUNTRY CARE CENTER	Tulsa	75	0	0
GREENBRIER NURSING HOME	Garfield	98*	0*	0*
GREGSTON NURSING HOME, INC.	Stephens	54	0	2
GROVE NURSING CENTER	Delaware	46	0	0
HARRAH NURSING CENTER	Oklahoma	66	0	0
HASKELL CARE CENTER	Muskogee	33	0	0
HASKELL COUNTY NURSING CENTER, INC	Haskell	55	0	0
HEARTSWORTH CENTER FOR NURSING & REHABILITATION	Craig	72	0	0

Provider Name	County	Current Census	Resident Cases	Staff Cases
HEAVENER NURSING & REHAB	Le Flore	65	0	0
HENNESSEY NURSING & REHAB	Kingfisher	37	0	0
HENRYETTA COMMUNITY SKILLED HEALTHCARE & REHAB	Okmulgee	24	0	0
HENSLEY NURSING & REHAB	Beckham	36	0	0
HERITAGE AT BRANDON PLACE HEALTH & REHABILITATION	Oklahoma	84	0	0
HERITAGE HILLS LIVING & REHABILITATION CENTER	Pittsburg	54	0	1
HERITAGE MANOR	Oklahoma	55	0	0
HERITAGE PARK	Oklahoma	51	0	0
HERITAGE SKILLED NURSING AND THERAPY	Pottawatomie	58	0	0
HERITAGE VILLA NURSING CENTER	Washington	62	1	0
HERITAGE VILLAGE NURSING HOME	Hughes	65	0	0
HIGHER CALL NURSING CENTER	Ottawa	*	*	*
HIGHLAND PARK HEALTH CARE	Okmulgee	73	0	0
HILL NURSING HOME, INC.	McCurtain	40	0	0
HILLCREST MANOR NURSING CENTER	Kay	48	0	0
HOBART NURSING & REHABILITATION	Kiowa	36	0	0
HOLIDAY HEIGHTS HEALTHCARE	Cleveland	46	0	0
HOMESTEAD OF HUGO	Choctaw	52	0	0
IGNITE MEDICAL RESORT ADAMS PARC	Washington	49	3	0
IGNITE MEDICAL RESORT NORMAN, LLC	Cleveland	38	0	0
IGNITE MEDICAL RESORT OKC, LLC	Oklahoma	73	0	0
JAN FRANCES CARE CENTER	Pontotoc	43	0	0
KINGWOOD SKILLED NURSING AND THERAPY	Oklahoma	59	0	0
LAKE COUNTRY NURSING CENTER	Love	58	0	0
LAKELAND MANOR, INC	Carter	45	0	0
LAKEVIEW NURSING & REHAB	McIntosh	52	0	1
LANDMARK OF MIDWEST CITY REHABILITATION AND NURSIN	Oklahoma	58	0	0
LANE NURSING & VENTILATOR CARE	Rogers	44	0	0
LATIMER NURSING HOME	Latimer	22	0	0
LEISURE VILLAGE HEALTH CARE CENTER	Tulsa	83	0	2
LEXINGTON NURSING HOME, INC.	Cleveland	40	0	0
LINDSAY NURSING & REHAB	Garvin	NA	0	0
LINWOOD VILLAGE NURSING & RETIREMENT APTS	Payne	41	0	0
MAGNOLIA CREEK SKILLED NURSING AND THERAPY	Jackson	82	0	1
MANGUM SKILLED NURSING AND THERAPY	Greer	41	0	0
MAPLE HEALTHCARE AND REHAB	Ottawa	26	0	0
MAPLE LAWN NURSING AND REHABILITATION	Blaine	33	0	0
MAPLEWOOD CARE CENTER	Tulsa	75	3	0
MARLOW NURSING & REHAB	Stephens	32	0	0

Provider Name	County	Current Census	Resident Cases	Staff Cases
MCALESTER NURSING & REHAB	Pittsburg	43	0	0
MCLOUD NURSING CENTER	Pottawatomie	36	0	0
MCMAHON-TOMLINSON NURSING CENTER	Comanche	81	0	0
MEADOWBROOK NURSING CENTER	Mayes	27	0	0
MEADOWLAKE ESTATES	Cleveland	118	0	0
MEDICAL PARK WEST REHABILITATION & SKILLED CARE	Cleveland	96	0	0
MEDICALODGES DEWEY	Washington	38	0	0
MEEKER NURSING CENTER	Lincoln	35*	0*	0*
MEMORIAL HEIGHTS NURSING CENTER	McCurtain	56	0	0
MEMORIAL NURSING CENTER	Tillman	18	0	0
MEMORY CARE CENTER AT EMERALD	Rogers	58	0	0
MERIDIAN NURSING HOME	Stephens	32	0	0
MIAMI NURSING CENTER, LLC	Ottawa	62*	0*	0*
MID-DEL SKILLED NURSING AND THERAPY	Oklahoma	52	0	0
MITCHELL MANOR	Pittsburg	64	0	0
MONROE MANOR	Delaware	39**	0**	0**
MONTEREAU, INC	Tulsa	66	0	0
MONTEVISTA REHABILITATION AND SKILLED CARE	Comanche	90	0	0
MOORELAND HERITAGE MANOR	Woodward	28	0	0
MUSCOGEE (CREEK) NATION SKILLED NURSING FACILITY	Okmulgee	**	0**	0**
MUSKOGEE NURSING CENTER	Muskogee	34	0	0
NEW HOPE RETIREMENT & CARE CENTER	Pittsburg	37	4	4
NOBLE HEALTH CARE CENTER	Cleveland	86	0	0
NORTH COUNTY CENTER FOR NURSING AND REHABILITATION	Tulsa	41	0	0
NORTH WINDS LIVING CENTER	Oklahoma	26	0	0
NORTHWEST NURSING CENTER	Oklahoma	55	0	0
NOWATA NURSING CENTER	Nowata	29	0	0
OAK HILLS LIVING CENTER	Oklahoma	99	0	0
OAKRIDGE NURSING CENTER	Bryan	54	0	0
OK VETERANS CENTER, TALIHINA	Latimer	46	0	0
OKEMAH CARE CENTER	Okfuskee	40	0	0
OKLAHOMA MEMORY CARE INSTITUTE	Tulsa	31	0	0
OSAGE NURSING HOME, LLC	Nowata	26	0	0
PARC PLACE MEDICAL RESORT	Oklahoma	44	0	0
PARK PLACE HEALTHCARE AND REHAB	Oklahoma	49	0	0
PARKHILL NORTH NURSING HOME	Mayes	36	0	0
PARKLAND MANOR LIVING CENTER	Lincoln	25*	0*	0*
PAULS VALLEY CARE CENTER	Garvin	21*	0*	0*
PERRY GREEN VALLEY NURSING CENTER, LLC	Noble	42	0	0

Provider Name	County	Current Census	Resident Cases	Staff Cases
PLEASANT VALLEY HEALTH CARE CENTER	Muskogee	80	1	1
POCOLA HEALTH AND REHAB	Le Flore	45	0	1
PONCA CITY NURSING & REHABILITATION CENTER	Kay	77	0	0
PURCELL CARE CENTER	McClain	35	0	0
QUAIL RIDGE LIVING CENTER, INC	Delaware	74	0	0
RAINBOW HEALTH CARE COMMUNITY AND RAINBOW ASSISTED	Creek	70*	0*	0*
RAINBOW TERRACE CARE CENTER	Okfuskee	30	0	0
RANCHWOOD NURSING CENTER	Canadian	117	0	0
RIVER OAKS SKILLED NURSING AND THERAPY	Canadian	79	0	0
RIVER VALLEY SKILLED NURSING AND THERAPY	Custer	63	0	0
RIVERSIDE HEALTH SERVICES	Le Flore	35	0	0
ROLLING HILLS CARE CENTER	Rogers	42	0	0
RUTH WILSON HURLEY MANOR	Coal	35	1	0
SAINT SIMEONS EPISCOPAL HOME	Tulsa	148	0	0
SAND SPRINGS NURSING AND REHABILITATION	Tulsa	61	3	1
SEILING NURSING CENTER	Dewey	23	0	2
SEMINOLE CARE AND REHABILITATION CENTER	Seminole	85	0	0
SEMINOLE PIONEER NURSING HOME	Seminole	40	0	0
SENIOR SUITES HEALTHCARE	Tulsa	80*	0*	0*
SENIOR VILLAGE HEALTHCARE	McClain	37	0	0
SEQUOYAH EAST NURSING CENTER, LLC	Sequoyah	58	0	0
SEQUOYAH MANOR, LLC	Sequoyah	57	0	0
SEQUOYAH POINTE LIVING CENTER	Tulsa	45	0	2
SEQUOYAH POINTE SKILLED NURSING AND THERAPY	Cherokee	52	0	0
SHADY REST CARE CENTER	Mayes	*	0*	0*
SHANOAN SPRINGS NURSING AND REHABILITATION	Grady	55	0	0
SHARE MEDICAL CENTER	Woods	31	0	0
SHATTUCK NURSING CENTER	Ellis	37	0	0
SHAWN MANOR NURSING HOME	Kay	30	0	0
SHAWNEE CARE CENTER	Pottawatomie	61	0	0
SHAWNEE COLONIAL ESTATES NURSING HOME	Pottawatomie	76	0	1
SHERWOOD MANOR NURSING HOME	Tulsa	62	0	0
SIENNA EXTENDED CARE & REHAB	Oklahoma	80	0	0
SKIATOOK NURSING HOME,LLC	Osage	37	0	0
SOUTH PARK EAST	Oklahoma	27	0	2
SOUTH POINTE REHABILITATION AND CARE CENTER	Oklahoma	174	0	0
SOUTHBROOK HEALTHCARE, INC	Carter	48	0	0
SOUTHERN HILLS REHABILITATION CENTER	Tulsa	71	0	0
SOUTHERN OAKS CARE CENTER	Pawnee	33	0	0

Provider Name	County	Current Census	Resident Cases	Staff Cases
SOUTHERN POINTE LIVING CENTER	Bryan	36	0	0
SPANISH COVE HOUSING AUTHORITY	Canadian	55	0	2
SPIRO NURSING HOME, INC.	Le Flore	56	0	0
ST. ANN'S SKILLED NURSING AND THERAPY	Oklahoma	104	0	0
STILLWATER CREEK SKILLED NURSING AND THERAPY	Payne	82	0	0
STILWELL NURSING AND REHAB	Adair	64	0	0
STROUD HEALTH CARE CENTER SOUTH	Lincoln	52	2	3
SUMMERS HEALTHCARE, LLC	Blaine	21	0	0
SUNSET ESTATES OF PURCELL	McClain	42	9	1
TALIHINA MANOR	Le Flore	29	0	0
TEMPLE MANOR NURSING HOME	Cotton	43	0	0
THE COMMONS	Garfield	86	0	0
THE COTTAGE EXTENDED CARE	Tulsa	80*	0*	0*
THE FOUNTAINS AT CANTERBURY	Oklahoma	*	0*	0*
THE GARDENS	Creek	50	0	0
THE GOLDEN RULE HOME	Pottawatomie	41	0	0
THE GRAND AT BETHANY SKILLED NURSING AND THERAPY	Oklahoma	86	0	0
THE HEALTH CENTER AT CONCORDIA	Oklahoma	29	0	0
THE HIGHLANDS AT OWASSO	Tulsa	87	1	0
THE KING'S DAUGHTERS & SONS NURSING HOME	Bryan	42	0	0
THE LAKES	Oklahoma	53	0	0
THE LIVING CENTER	Garfield	18*	0*	0*
THE LODGE AT BROOKLINE	Oklahoma	53	0	0
THE OAKS HEALTHCARE CENTER	Le Flore	83	0	0
THE REGENCY SKILLED NURSING AND THERAPY	Pottawatomie	98	5	0
THE SPRINGS SKILLED NURSING AND THERAPY	Muskogee	84	0	0
THE TIMBERS SKILLED NURSING AND THERAPY	Oklahoma	85	0	0
THE VILLAGES AT SOUTHERN HILLS	Tulsa	92	0	0
THE WILSHIRE SKILLED NURSING AND THERAPY	Oklahoma	25	0	0
THE WOLFE LIVING CENTER AT SUMMIT RIDGE	Oklahoma	*	0*	0*
THUNDER CARE AND REHABILITATION	Cleveland	72	0	0
TIDWELL LIVING CENTER	Latimer	33	0	0
TOWN OF VICI NURSING HOME	Dewey	39	1	1
TRINITY WOODS, INC.	Tulsa	56	0	5
TULSA NURSING CENTER	Tulsa	82	0	1
TUSCANY VILLAGE NURSING CENTER	Oklahoma	121	0	1
TUTTLE CARE CENTER	Grady	36	1	1
24TH PLACE	Cleveland	58	0	0
UNIVERSITY PARK SKILLED NURSING AND THERAPY MEMORY	Cherokee	64	0	0

Provider Name	County	Current Census	Resident Cases	Staff Cases
UNIVERSITY VILLAGE RETIREMENT COMMUNITY	Tulsa	58	0	0
VIAN NURSING & REHAB, LLC	Sequoyah	50	0	0
VILLAGE HEALTH CARE CENTER	Tulsa	41	0	0
WAGONER HEALTH & REHAB	Wagoner	47*	0*	0*
WALNUT GROVE LIVING CENTER	Pittsburg	61	13	6
WARR ACRES NURSING CENTER	Oklahoma	42	0	0
WASHITA VALLEY LIVING CENTER	Garvin	42	0	0
WESTBROOK HEALTHCARE, INC	Jefferson	27	0	0
WESTERN SKILLED NURSING AND THERAPY	Harper	27	0	0
WESTHAVEN NURSING HOME	Payne	63	0	0
WEWOKA HEALTHCARE CENTER	Seminole	35	0	0
WHISPERING OAKS	Carter	*	0*	0*
WILDEWOOD SKILLED NURSING AND THERAPY	Oklahoma	71	0	0
WILKINS HEALTH & REHABILITATION COMMUNITY	Stephens	107	0	0
WILLOW CREEK HEALTH CARE	Logan	49	0	0
WILLOW HAVEN NURSING HOME	Kay	31	0	2
WILLOW PARK HEALTH CARE CENTER	Comanche	77	0	0
WILSON NURSING CENTER	Carter	25	0	1
WINDRIDGE NURSING AND REHABILITATION CENTER	Ottawa	39	0	0
WINDSOR HILLS NURSING CENTER	Oklahoma	61	0	0
WOODLANDS SKILLED NURSING AND THERAPY	Okmulgee	48	0	1
WOODVIEW HOME, INC.	Carter	39	0	0
WOODWARD SKILLED NURSING AND THERAPY	Woodward	50	1	1
YORK MANOR NURSING HOME	Muskogee	42	0	0
ZARROW POINTE	Tulsa	55	0	0

Source: Data from COVID-19 Nursing Home Data Week ending 11/20/2022 Notes: *Facility did not report data/had missing data for 1 or more weeks.

Additional data can be found at https://data.cms.gov/covid-19/covid-19-nursing-home-data

^{**}Facility did not pass quality assurance check.

ACKNOWLEDGEMENT

The weekly report is made by possible through the efforts of county and city public health and healthcare professionals.

.....

NOTES

Every effort is made to ensure accuracy and the data is up-to-date for the time period reported.

DISCLAIMER

The purpose of publishing aggregated statistical COVID-19 data through the OSDH Dashboard, the Executive Order Report, and the Weekly Epidemiology and Surveillance Report is to support the needs of the general public in receiving important and necessary information regarding the state of the health and safety of the citizens of Oklahoma. These resources may be used only for statistical purposes and may not be used in any way that would determine the identity of any reported cases.