### OKLAHOMA COVID-19 WEEKLY REPORT

Weekly Epidemiology and Surveillance Report December 11 - 17, 2022



**PURPOSE** To provide up-to-date weekly epidemiological data on COVID-19 in Oklahoma.

## WEEKLY SUMMARY FOR DECEMBER 11-17, 2022

Cases <sup>1</sup>	
Previously Reported Cases	1,237,781
New Cases week of December 11 - 17, 2022	4,821
Total Cumulative Cases	1,244,121
Deaths	
Previously Reported Deaths	15,362
Newly Reported Deaths	12
Total Deaths	15,374

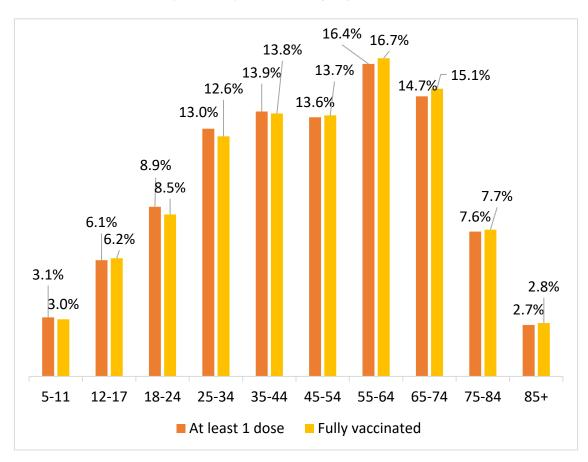
<sup>1.</sup> Weekly case total is based on the number of cases with a symptom onset/specimen collection date in the given time frame. The cumulative total includes new cases as well as older cases identified as a result of delayed reported.

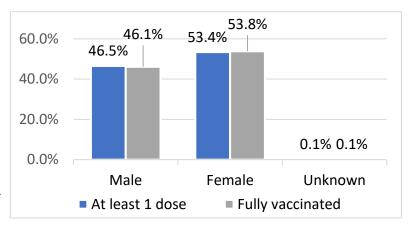
## COVID- 19 VACCINE DATA BY TOTAL AND KEY METRICS<sup>1</sup>

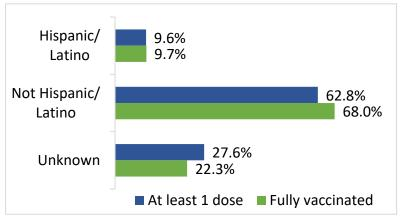
	Dec 11 – Dec 17	Total Number
Doses Administered	10,596	5,418,320
At least 1 dose <sup>2</sup>	801	2,278,872
Fully vaccinated <sup>3</sup>	659	1,935,279

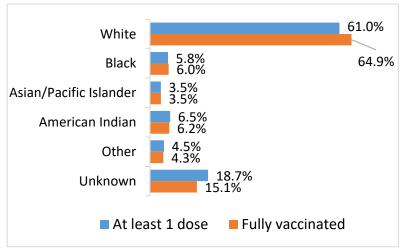
#### 1. Doses administered amount does not include doses administered by federal entities in Oklahoma.

- 2. At least one does refers to individuals (ages 5 years+) receiving Pfizer and Moderna COVID-19 vaccines and/or receiving single shot of J&J/Janssen Vaccine.
- 3. Fully vaccinated refers to individuals (ages 5 years+) fully vaccinated after receiving either Pfizer and/or Moderna COVID-19 vaccines (both doses) and/or receiving single shot of J&J/Janssen Vaccine.





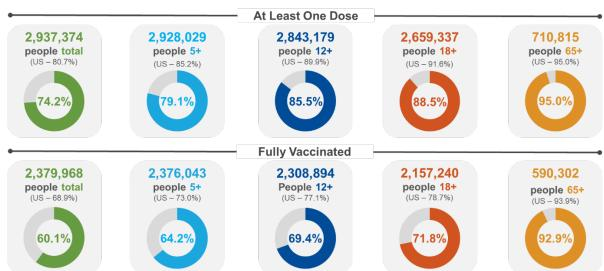




## COVID-19 VACCINATIONS IN OKLAHOMA - FEDERAL AND STATE, AS OF DECEMBER 15, 2022

	Count*	Adult Rate per 100K
Total Doses Administered	6,639,046	202,660

<sup>\*</sup>Includes state and federal administered doses.



Percent of 5+ Population with At Least 1 Dose-Oklahoma Counties

County	At Least 1 Dose (%)	County	At Least 1 Dose (%)	County	At Least 1 Dose (%)	County	At Least 1 Dose (%)	County	At Least 1 Dose (%)
Adair	60.7%	Cotton	64.2%	Jackson	70.0%	McIntosh	67.3%	Roger Mills	45.4%
Alfalfa	55.4%	Craig	72.9%	Jefferson	54.2%	Murray	57.2%	Rogers	60.8%
Atoka	45.5%	Creek	56.2%	Johnston	56.2%	Muskogee	73.2%	Seminole	69.4%
Beaver	42.5%	Custer	62.9%	Kay	56.8%	Noble	80.3%	Sequoyah	59.2%
Beckham	52.4%	Delaware	59.3%	Kingfisher	60.2%	Nowata	63.5%	Stephens	62.9%
Blaine	59.6%	Dewey	31.4%	Kiowa	65.1%	Okfuskee	57.9%	Texas	62.9%
Bryan	57.8%	Ellis	43.4%	Latimer	43.2%	Oklahoma	92.9%	Tillman	64.5%
Caddo	84.4%	Garfield	66.3%	LeFlore	51.3%	Okmulgee	54.0%	Tulsa	85.6%
Canadian	80.7%	Garvin	60.1%	Lincoln	53.0%	Osage	46.0%	Wagoner	62.5%
Carter	60.6%	Grady	51.4%	Logan	46.6%	Ottawa	53.1%	Washington	63.1%
Cherokee	73.0%	Grant	53.6%	Love	57.7%	Pawnee	64.1%	Washita	50.7%
Choctaw	46.4%	Greer	45.6%	Major	61.3%	Payne	65.5%	Woods	53.6%
Cimarron	45.0%	Harmon	63.5%	Marshall	61.4%	Pittsburg	59.3%	Woodward	48.1%
Cleveland	79.0%	Harper	55.0%	Mayes	59.1%	Pontotoc	69.4%		
Coal	52.0%	Haskell	52.9%	McClain	63.7%	Pottawatomie	68.3%		
Comanche	84.4%	Hughes	59.3%	McCurtain	48.4%	Pushmataha	44.7%		

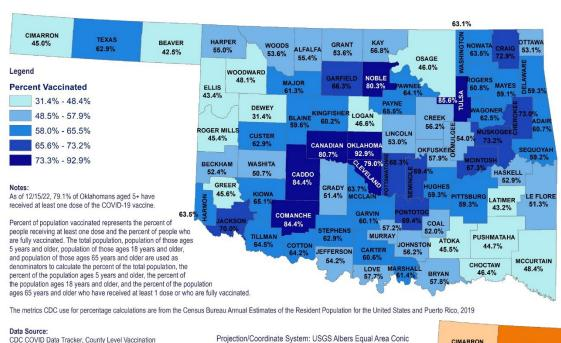
Source: CDC COVID Data Tracker - COVID-19 Vaccinations in the United States and COVID-19 Integrated County View. Posted: 12/15/2022.

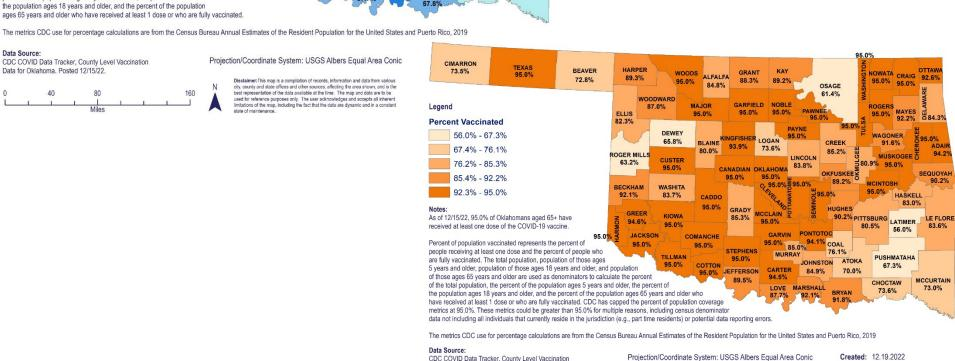
## STATE ADMINISTERED COVID- 19 VACCINATION DEMOGRAPHICS\*

		Total Population ≥5 years of age	People who received at least 1 dose	People who are fully vaccinated
Oklahoma		3,727,267	2,278,872 (61.1%)	1,935,279 (51.9%)
Gender				
	Male	1,841,326 (49.4%)	1,059,991 (57.6%)	892,413 (48.5%)
	Female	1,885,941 (50.6%)	1,215,803 (64.5%)	1,040,913 (55.2%)
	Unknown	,	3,078	1,953
Age group				
	5-11	376,571 (10.1%)	70,747 (18.8%)	57,512 (15.3%)
	12-17	323,433 (8.7%)	138,515 (42.8%)	119,563 (37.0%)
	18-24	381,974 (10.2%)	201,462 (52.7%)	164,706 (43.1%)
	25-34	545,036 (14.6%)	294,738 (54.1%)	243,052 (44.6%)
	35-44	505,948 (13.6%)	315,734 (62.4%)	266,255 (52.6%)
	45-54	451,176 (12.1%)	308,882 (68.5%)	263,481 (58.4%)
	55-64	489,970 (13.1%)	371,981 (75.9%)	321,346 (65.6%)
	65-74	380,547 (10.2%)	333,560 (87.7%)	290,971 (76.5%)
	75-84	197,625 (5.3%)	171,806 (86.9%)	149,233 (75.5%)
	85+	74,987 (2.0%)	62,294 (83.1%)	53,108 (70.8%)
Race				
	White	2,889,695 (77.5%)	1,391,015 (48.1%)	1,256,186 (43.5%)
	Black	330,151 (8.9%)	132,566 (40.2%)	115,764 (35.1%)
	Asian/PI	107,435 (2.9%)	78,669 (73.2%)	68,629 (63.9%)
	American Indian	399,986 (10.7%)	147,477 (36.9%)	120,426 (30.1%)
	Other	-	102,111	82,787
	Unknown	-	427,034	291,487
Ethnicity				
	Hispanic or Latino	403,212 (10.8%)	218,710 (54.2%)	187,435 (46.5%)
	Not Hispanic or Latino	3,324,055 (89.2%)	1,430,890 (43.0%)	1,316,891 (39.6%)
	Unknown	-	629,272	430,953

Note: Fully vaccinated refers to individuals (ages 5 years+) completing series after receiving either Pfizer and/or Moderna COVID-19 vaccines (both doses) and/or receiving single shot of J&J/Janssen Vaccine. Data Source: 1. Vintage 2020 bridged-race postcensal population estimates files contain estimates of the resident population of the United States as of April 1, 2010 - July 1, 2020 (based on the 2010 census). Released by the National Center for Health Statistics (NCHS) 2. Vaccination Reporting Specification (CVRS) Dataset - Oklahoma State Immunization Information System (OSIIS); Data reflect information entered as of 11:59PM 12/17/2022. \*Data does not include doses administered by federal entities in Oklahoma.

#### OKLAHOMA COVID-19 AT LEAST 1 DOSE COUNTY LEVEL VACCINE ADMINISTRATION FOR AGES 5+ AND 65+





Data for Oklahoma, Posted 12/15/22.

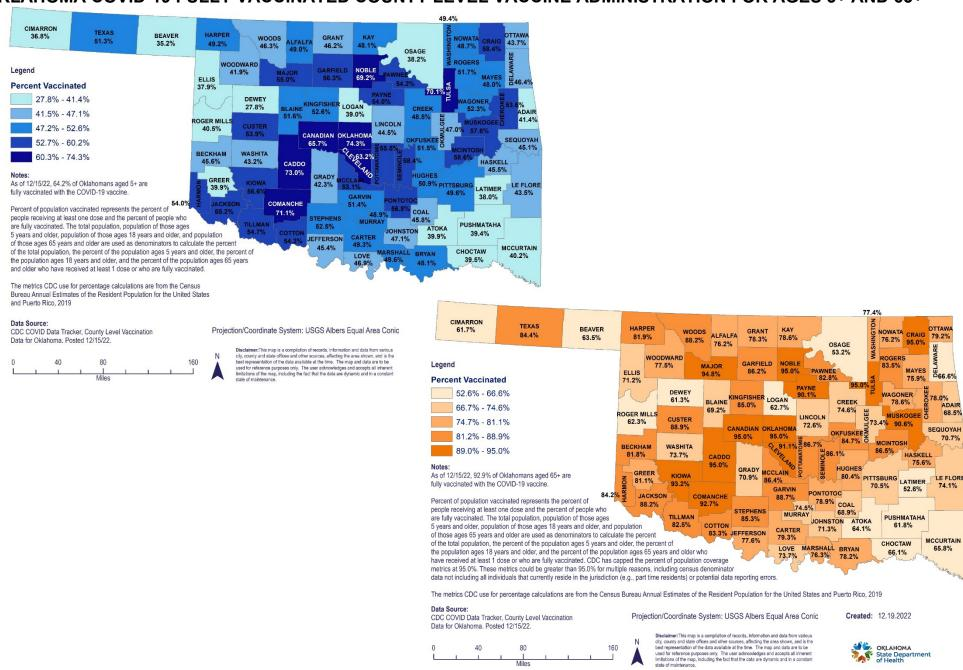
OKI AHOMA

Disclaimer: This map is a compliation of records, information and data from various city, county and state offices and other sources, affecting the area shown, and is the best representation of the data available at the time. The map and data are to be

used for reference purposes only. The user acknowledges and accepts all inherent limitations of the map, including the fact that the data are dynamic and in a constant

160

### OKLAHOMA COVID-19 FULLY VACCINATED COUNTY LEVEL VACCINE ADMINISTRATION FOR AGES 5+ AND 65+



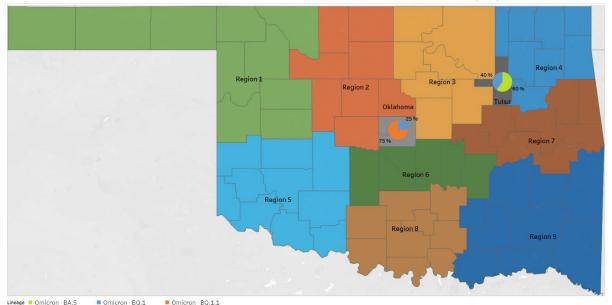
160

State Department of Health

OKLAHOMA

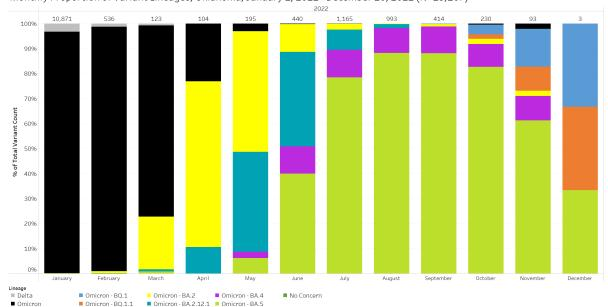
## **COVID-19 VARIANT STRAINS SEQUENCED\***

Variant Proportions by Region, Dates of Specimen Collection: November 23, 2022 - December 2, 2022, (N=9):



\*No results for sequenced specimens collected between 11/23-12/2 were available at the time of this report for Region 1-9.

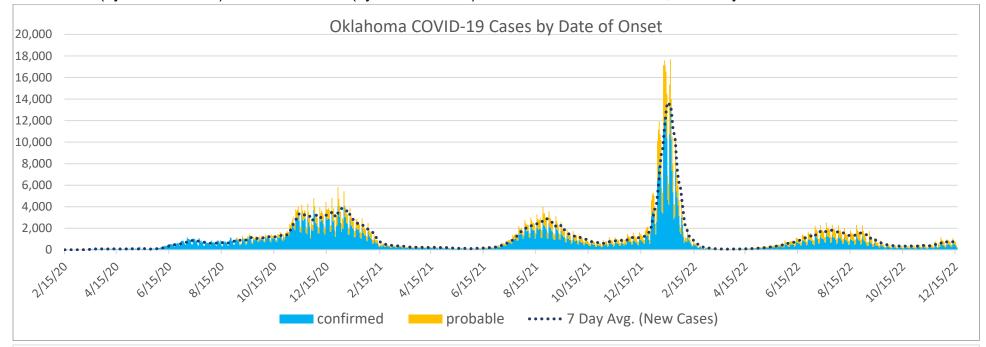
Monthly Proportion of Variant Lineages, Oklahoma, January 1, 2022 - December 20, 2022 (N=15,167)

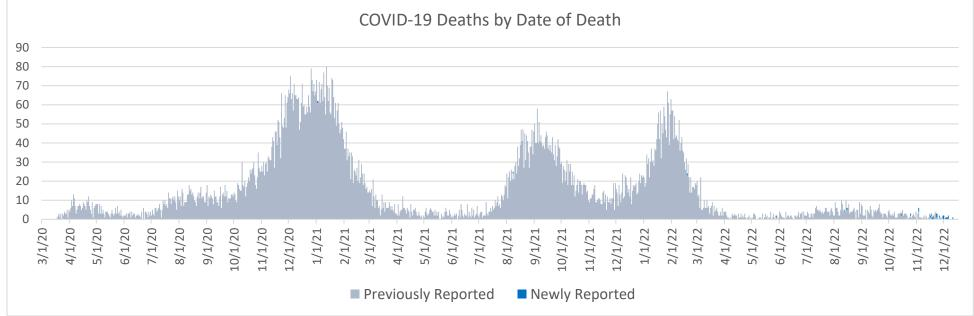


Note: Data presented represent samples sequenced by the Oklahoma Public Health Lab (PHL) or other Reference Labs that reported the results to the OSDH. The PHL sequences all samples which are received and that meet necessary sample collection and specimen quality requirements. As additional samples are sequenced, these percentages may change.

### **CASES AND DEATHS**

New cases (by date of onset) and new deaths (by date of death) of COVID-19 in Oklahoma, February 2020 – December 2022





Please note the different axes for new cases (top—from 0 to 20,000 for new cases) and new deaths (bottom—from 0 to 90 for new deaths). COVID-19 Weekly Epidemiology Report / December 11 - 17, 2022 / Updated December 21, 2022

## **DEMOGRAPHIC INFORMATION FOR 2022 CASES AS OF DECEMBER 21, 2022**

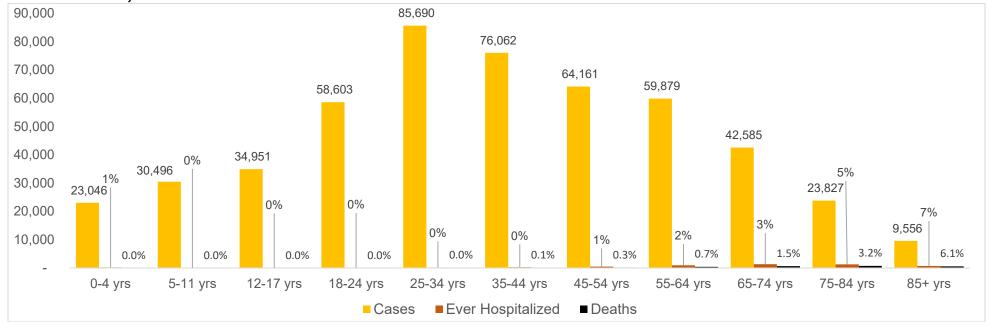
	Case			aths	2022 Incidence Rate <sup>2</sup>	2022 Mortality Rate <sup>2</sup>	
	count (%) <sup>1</sup>		count (%) <sup>1</sup>				
Oklahoma	508,9	46	2,	643	12,785.1	66.4	
Gender							
Male	220,655	(43.4)	1,466	(55.5)	11,194.1	74.4	
Female	288,079	(56.6)	1,169	(44.2)	14,335.1	58.2	
Unknown	212	(0.0)	8	(0.3)			
Age group							
Under 1- 4	23,046	(4.5)	4	(0.2)	9,090.6	1.6	
5-11	30,496	(6.0)	1	(0.0)	8,098.3	0.3	
12-17	34,951	(6.9)	0	(0.0)	10,806.3	0.0	
18-24	58,603	(11.5)	5	(0.2)	15,342.1	1.3	
25-34	85,690	(16.8)	23	(0.9)	15,721.9	4.2	
35-44	76,062	(14.9)	68	(2.6)	15,033.6	13.4	
45-54	64,161	(12.6)	165	(6.2)	14,220.8	36.6	
55-64	59,879	(11.8)	401	(15.2)	12,221.0	81.8	
65-74	42,585	(8.4)	642	(24.3)	11,190.5	168.7	
75-84	23,827	(4.7)	754	(28.5)	12,056.7	381.5	
85+	9,556	(1.9)	580	(21.9)	12,743.5	773.5	
Unknown	90	(0.0)	0	(0.0)			
Race							
American Indian or Alaska Native	63,285	(12.4)	132	(5.0)	16,560.1	34.5	
Asian or Pacific Islander	8,306	(1.6)	19	(0.7)	7,894.1	18.1	
Black or African American	30,210	(5.9)	133	(5.0)	9,738.6	42.9	
At Least 2 or More Races	23,015	(4.5)	88	(3.3)	8,941.0	34.2	
White	254,413	(50.0)	1,662	(62.9)	8,695.5	56.8	
Unknown/Other	129,717	(25.5)	609	(23.0)	,		
Ethnicity	•	. ,		, ,			
Hispanic or Latino	30,324	(6.0)	71	(2.7)	6,701.6	15.7	
Not Hispanic or Latino	278,092	(54.6)	1,476	(55.8)	7,881.8	41.8	
Unknown/Other/Missing	200,530	(39.4)	1,096	(41.5)	,	-	

<sup>1.</sup> Percentages may not add up to 100 due to rounding. 2. Rate per 100,000 population based on 2020 Census Population data.

# NEW CASES FOR WEEK OF DECEMBER 11-17, AND HOSPITALIZATIONS AND DEATHS OCCURRING IN THE PAST 90 DAYS

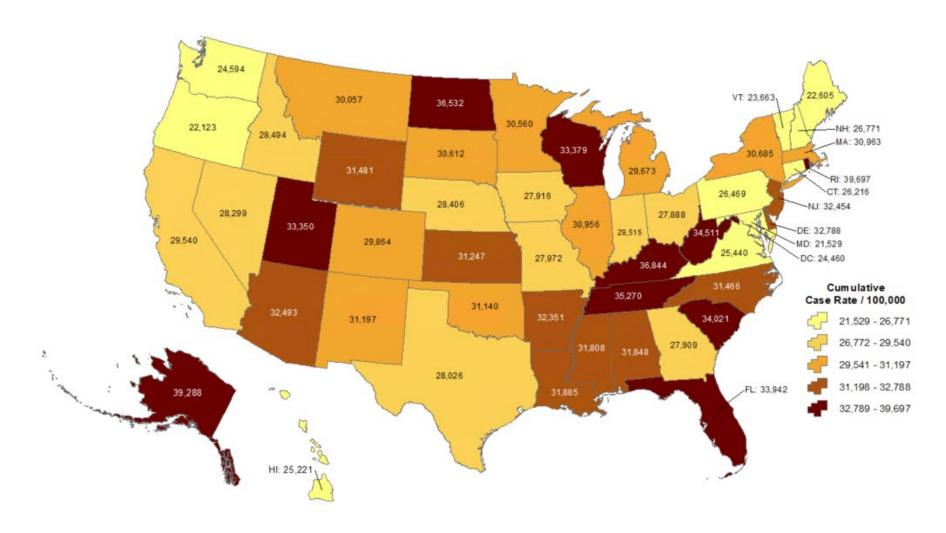
Age group	Percentage of Population Fully Vaccinated	New Cases (%)	Hospitalizations Admitted in the Past 90 Days (%)	Deaths Occurring in the Past 90 Days (%)
Under 1- 4	-	202 (4.2%)	20 (3.0%)	0 (0.0%)
5-11	15.3%	208 (4.3%)	2 (0.3%)	0 (0.0%)
12-17	37.0%	208 (4.3%)	3 (0.5%)	0 (0.0%)
18-24	43.1%	405 (8.4%)	6 (0.9%)	0 (0.0%)
25-34	44.6%	659 (13.7%)	10 (1.5%)	2 (1.1%)
35-44	52.6%	648 (13.4%)	29 (4.4%)	4 (2.2%)
45-54	58.4%	604 (12.5%)	45 (6.8%)	9 (5.0%)
55-64	65.6%	710 (14.7%)	80 (12.2%)	29 (16.1%)
65-74	76.5%	582 (12.1%)	164 (24.9%)	36 (20.0%)
75-84	75.5%	422 (8.8%)	183 (27.8%)	46 (25.6%)
85+	70.8%	173 (3.6%)	116 (17.6%)	54 (30.0%)
Unknown	-	0 (0.0%)	0 (0.0%)	0 (0.0%)

## 2022 CASES, PERCENT HOSPITALIZED AND DEATHS BY AGE GROUP



# OKLAHOMA IN COMPARISON Cumulative incidence of reported COVID-19 cases

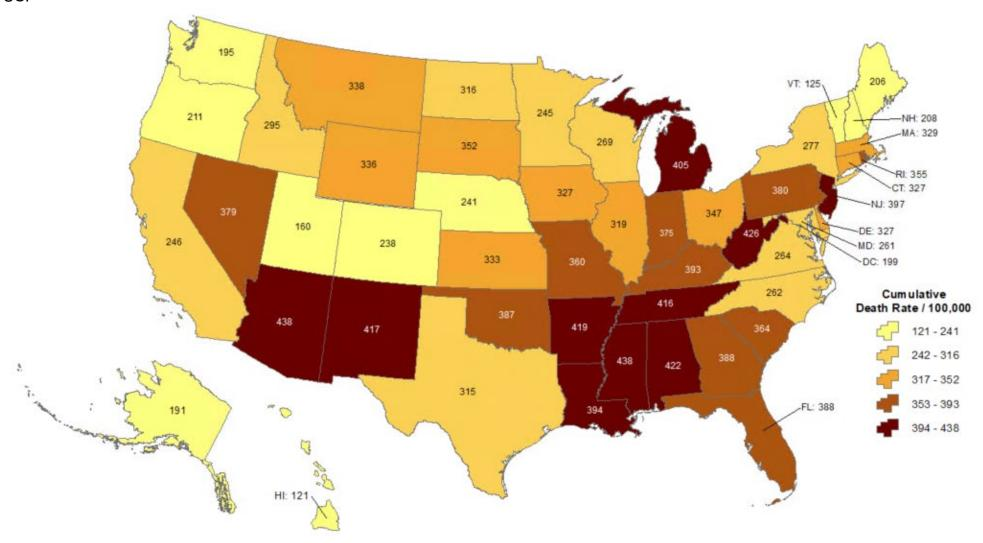
Oklahoma ranks **22** (out of all States and DC) in the cumulative incidence (per 100,000 persons) of reported COVID-19 cases in the US.



Data from CDC. Available at <a href="https://www.cdc.gov/covid-data-tracker/index.html">https://www.cdc.gov/covid-data-tracker/index.html</a> Data as of December 20, 2022.

## **Cumulative death rate of reported COVID-19 cases**

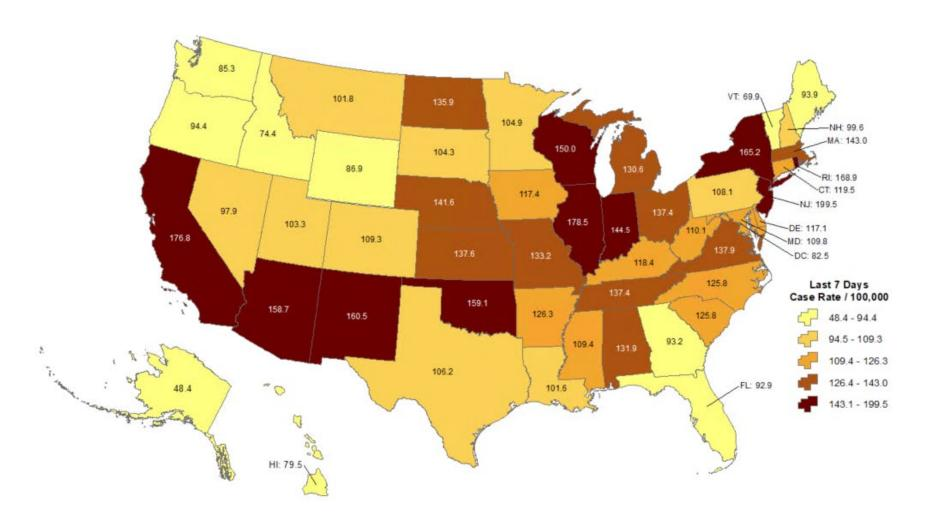
Oklahoma ranks 14 (out of all States and DC) in the cumulative death rate (per 100,000 persons) of reported COVID-19 cases in the US.



Data from CDC. Available at <a href="https://www.cdc.gov/covid-data-tracker/index.html">https://www.cdc.gov/covid-data-tracker/index.html</a> Data as of December 20, 2022.

## **Cumulative incidence of reported COVID-19 cases in last 7 days**

Oklahoma ranks 7 (out of all States and DC) in the cumulative incidence (per 100,000 persons) of reported COVID-19 cases in the last 7 days.

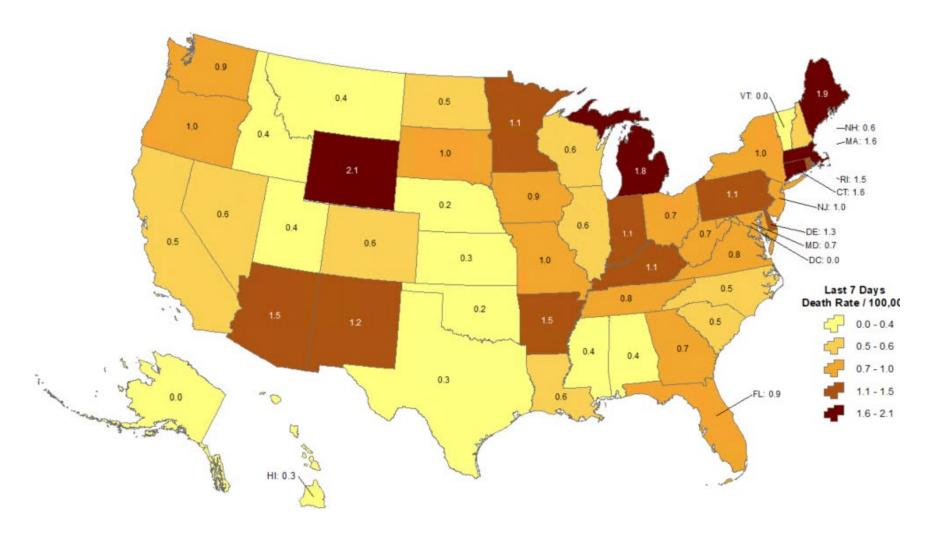


Data from CDC. Available at <a href="https://www.cdc.gov/covid-data-tracker/index.html">https://www.cdc.gov/covid-data-tracker/index.html</a> Data as of December 20, 2022.

NOTE: Totals per 100,000 people in the last 7 days are calculated as the 7-day moving average of new cases or deaths (December 20, 2022 + 6 preceding days divided by 7) per 100,000 people using the U.S. Census Bureau, 2019.

## Cumulative death rate of reported COVID-19 cases in last 7 days

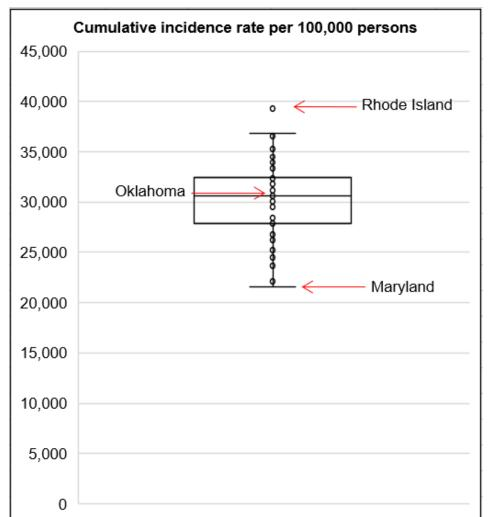
Oklahoma ranks 47 (out of all States and DC) in the cumulative death rate (per 100,000 persons) of reported COVID-19 cases in the last 7 days.

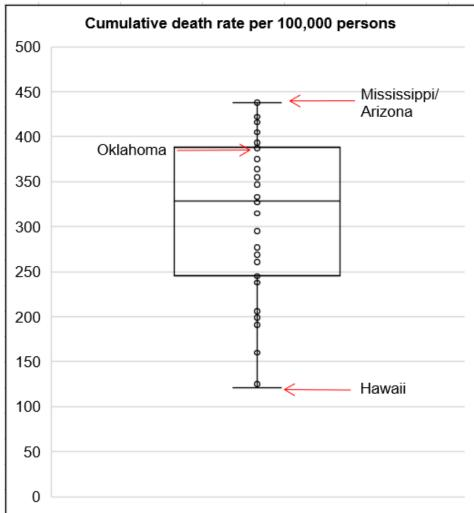


Data from CDC. Available at <a href="https://www.cdc.gov/covid-data-tracker/index.html">https://www.cdc.gov/covid-data-tracker/index.html</a>: Data as of December 20, 2022.

NOTE: Totals per 100,000 people in the last 7 days are calculated as the 7-day moving average of new cases or deaths (December 20, 2022 + 6 preceding days divided by 7) per 100,000 people using the U.S. Census Bureau, 2019.

## Cumulative incidence and cumulative death rate of reported COVID-19 cases





**Interpretation**: Oklahoma's cumulative incidence rate that is **between the 50<sup>th</sup> and 75<sup>th</sup> percentile** and a death rate that is just below the **75<sup>th</sup> percentile** of the US.

Data from CDC. Available at <a href="https://www.cdc.gov/covid-data-tracker/index.html">https://www.cdc.gov/covid-data-tracker/index.html</a> Data as of December 20, 2022

......

## **OKLAHOMA EXCESS DEATH ANALYSIS**

- + indicates observed count above threshold
- Predicted number of deaths from all causes
- average expected number of deaths
- upper bound threshold for excess deaths

### Weekly number of deaths (from all causes)

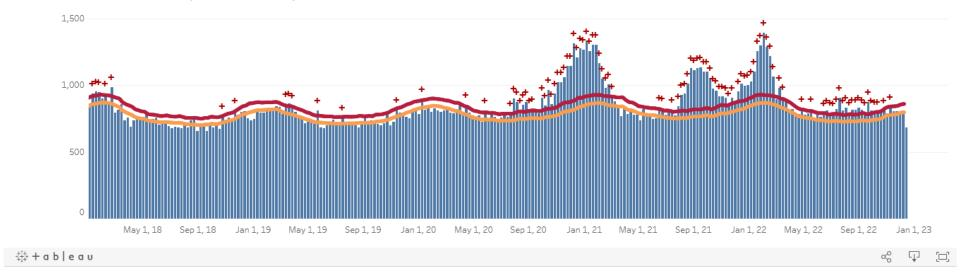


Figure notes: Contains data up to the week-ending date of December 10, 2022. Data in recent weeks are incomplete. Only 60% of the death records are submitted to NCHS within 10 days of the date of death, and completeness varies by jurisdiction.

Source: CDC, National Center for Health Statistics, <a href="https://www.cdc.gov/nchs/nvss/vsrr/covid19/excess">https://www.cdc.gov/nchs/nvss/vsrr/covid19/excess</a> deaths.htm#dashboard, accessed December 21, 2022.

# COVID-19 LONG TERM CARE FACILITY CASES, Week Ending 12/4/22

Provider Name	County	<b>Current Census</b>	Resident Cases	Staff Cases
ACCEL AT CRYSTAL PARK	Oklahoma	40	0	0
ADA CARE CENTER	Pontotoc	43	0	0
AMBASSADOR MANOR NURSING CENTER	Tulsa	113	0	0
ANADARKO NURSING & REHAB	Caddo	66	0	5
ANTLERS MANOR	Pushmataha	27	0	0
ARBOR VILLAGE	Creek	67	5	9
ARTESIAN HOME	Murray	37	0	0
ASCENSION LIVING VIA CHRISTI VILLAGE PONCA CITY	Kay	39	0	1
ASPEN HEALTH AND REHAB	Tulsa	87	2	0
ATOKA MANOR	Atoka	39	0	0
AYERS NURSING HOME	Kiowa	70	0	0
BALLARD NURSING CENTER	Pontotoc	49	0	0
BAPTIST VILLAGE OF OKLAHOMA CITY	Oklahoma	94	0	0
BAPTIST VILLAGE OF OWASSO	Tulsa	63	1	0
BARNSDALL NURSING HOME	Osage	25*	0*	0*
BARTLESVILLE HEALTH AND REHABILITATION COMMUNITY	Washington	65	0	0
BEACON RIDGE	Creek	51	0	0
BEADLES NURSING HOME	Woods	52	5	2
BEARE MANOR	Pittsburg	37	0	0
BEAVER COUNTY NURSING HOME	Beaver	40	0	0
BELL AVENUE NURSING CENTER	Beckham	38	1	2
BELLEVUE HEALTH & REHABILITATION CENTER	Oklahoma	145	4	0
BETTY ANN NURSING CENTER	Delaware	47	0	0
BINGER NURSING AND REHABILITATION	Caddo	33	0	0
BLUE RIVER HEALTHCARE, INC	Johnston	43	0	0
BOYCE MANOR NURSING HOME	Hughes	44	0	0
BRADFORD VILLAGE HEALTHCARE CENTER	Oklahoma	84	0	0
BRENTWOOD EXTENDED CARE & REHAB	Muskogee	48	0	0
BROADWAY LIVING CENTER	Cleveland	82	0	0
BROADWAY MANOR NURSING HOME	Muskogee	66	10	13
BROKEN ARROW NURSING HOME, INC	Tulsa	60	0	0
BROKEN BOW NURSING HOME	McCurtain	57	0	0
BROOKSIDE NURSING CENTER	Marshall	40	0	0
BROOKWOOD SKILLED NURSING AND THERAPY	Oklahoma	111	0	0
BURFORD MANOR	Murray	22	0	1
CALERA MANOR	Bryan	60	0	0

Provider Name	County	Current Census	Resident Cases	Staff Cases
CALLAWAY NURSING HOME	Murray	44	0	1
CAPITOL HILL SKILLED NURSING AND THERAPY	Oklahoma	44	0	0
CARNEGIE NURSING HOME, INC.	Caddo	30	0	0
CEARU MEDICAL RESORT	Tulsa	86	4	3
CEDAR CREST MANOR	Comanche	64	2	2
CEDARCREST CARE CENTER	Tulsa	59	3	0
CHANDLER THERAPY & LIVING CENTER LLC	Lincoln	38	0	1
CHECOTAH NURSING CENTER	McIntosh	39	0	0
CHEROKEE COUNTY NURSING CENTER	Cherokee	95	0	0
CHICKASHA NURSING CENTER, INC	Grady	26	0	0
CHOCTAW NATION NURSING HOME	Pushmataha	20	0	0
CIMARRON NURSING CENTER	Kingfisher	60	4	0
CIMARRON POINTE CARE CENTER	Creek	33	0	0
CLAREMORE SKILLED NURSING AND THERAPY	Rogers	75	0	0
CLEVELAND MANOR NURSING HOME	Pawnee	51	0	0
CLINTON THERAPY & LIVING CENTER	Custer	40	0	1
COLONIAL MANOR II	Harmon	35	0	3
COLONIAL MANOR NURSING HOME	Tulsa	57	0	0
COLONIAL PARK MANOR	Okfuskee	60	0	0
COLONIAL TERRACE CARE CENTER	Mayes	53	0	0
COMMUNITY HEALTH CARE OF GORE	Sequoyah	51	0	0
COMMUNITY HEALTH CENTER	Grant	31	0	0
CORDELL CHRISTIAN HOME	Washita	50	0	0
CORN HERITAGE VILLAGE AND REHAB	Washita	80	0	0
CORN HERITAGE VILLAGE AND REHAB OF WEATHERFORD	Custer	69	0	1
COTTONWOOD CREEK SKILLED NURSING & THERAPY	Grady	71	5	7
COUNTRY CLUB CARE NURSING AND REHABILITATION	Stephens	58	0	0
COUNTRYSIDE ESTATES	Muskogee	73	0	0
COVENANT LIVING AT INVERNESS	Creek	27	0	0
COWETA MANOR NURSING HOME	Wagoner	73	0	0
CROSS TIMBERS NURSING AND REHABILITATION	Oklahoma	85**	0**	1**
DR W F & MADA DUNAWAY MANOR	Texas	60	0	0
DRUMRIGHT NURSING HOME	Creek	46	0	1
EASTGATE VILLAGE RETIREMENT CENTER	Muskogee	82	0	5
EASTWOOD MANOR	Ottawa	35	0	0
EDMOND HEALTH CARE CENTER	Oklahoma	75	0	0
EL RENO POST-ACUTE REHABILITATION CENTER	Canadian	34	1	0
ELK CITY NURSING AND REHABILITATION CENTER	Beckham	51	6	5

Provider Name	County	<b>Current Census</b>	Resident Cases	Staff Cases
ELK CROSSING	Stephens	69	0	0
ELMBROOK HOME	Carter	67	0	1
ELMBROOK OF HUGO	Choctaw	49	0	0
ELMWOOD MANOR NURSING HOME	Seminole	38	0	0
EMERALD CARE CENTER CLAREMORE	Rogers	107	0	0
EMERALD CARE CENTER MIDWEST	Oklahoma	54	0	0
EMERALD CARE CENTER SOUTHWEST LLC	Oklahoma	64*	0*	0*
EMERALD CARE CENTER TULSA	Tulsa	68	8	1
ENGLISH VILLAGE SKILLED NURSING AND THERAPY	Jackson	59	0	1
ENID SENIOR CARE	Garfield	56	0	0
EPWORTH VILLA HEALTH SERVICES	Oklahoma	72	12	8
EUFAULA MANOR NURSING AND REHABILITATION CENTER	McIntosh	59	2	2
FAIRFAX MANOR	Osage	23	6	0
FAIRMONT SKILLED NURSING AND THERAPY	Oklahoma	86	0	0
FAIRVIEW FELLOWSHIP HOME FOR SENIOR CITIZENS, INC	Major	60	7	5
FAMILY CARE CENTER OF KINGSTON	Marshall	31	0	0
FIRST SHAMROCK CARE CENTER	Kingfisher	42	0	0
FOREST HILLS CARE AND REHABILITATION CENTER	Tulsa	117	5	7
FORREST MANOR NURSING CENTER	Washington	65	0	0
FORT GIBSON NURSING HOME	Muskogee	40	10	5
FOUNTAIN VIEW MANOR, INC	Okmulgee	78	0	0
FOUR SEASONS REHABILITATION & CARE	Bryan	50	0	0
FRANCISCAN VILLA	Tulsa	86	4	1
GARLAND ROAD NURSING & REHAB CENTER	Garfield	98	0	0
GLENHAVEN RETIREMENT VILLAGE	Grady	44	0	0
GLENWOOD SKILLED NURSING AND THERAPY	Tulsa	72	0	1
GOLDEN AGE NURSING HOME OF GUTHRIE, LLC	Logan	105	0	0
GOLDEN OAKS VILLAGE	Garfield	70	0	0
GRACE SKILLED AND NURSING THERAPY NORMAN	Cleveland	111	7	1
GRACE SKILLED NURSING AND THERAPY JENKS	Tulsa	116	0	0
GRACEWOOD HEALTH & REHAB	Tulsa	64	0	0
GRAN GRANS PLACE	Canadian	30	1	0
GRAND LAKE VILLA	Delaware	63	0	0
GREEN COUNTRY CARE CENTER	Tulsa	75	0	0
GREENBRIER NURSING HOME	Garfield	98	0	0
GREGSTON NURSING HOME, INC.	Stephens	52	1	2
GROVE NURSING CENTER	Delaware	45	0	0
HARRAH NURSING CENTER	Oklahoma	66	0	0

Provider Name	County	Current Census	Resident Cases	Staff Cases
HASKELL CARE CENTER	Muskogee	33	0	0
HASKELL COUNTY NURSING CENTER, INC	Haskell	56	0	0
HEARTSWORTH CENTER FOR NURSING & REHABILITATION	Craig	66	0	0
HEAVENER NURSING & REHAB	Le Flore	66	0	0
HENNESSEY NURSING & REHAB	Kingfisher	37	0	0
HENRYETTA COMMUNITY SKILLED HEALTHCARE & REHAB	Okmulgee	22	0	0
HENSLEY NURSING & REHAB	Beckham	37	0	1
HERITAGE AT BRANDON PLACE HEALTH & REHABILITATION	Oklahoma	83	0	1
HERITAGE HILLS LIVING & REHABILITATION CENTER	Pittsburg	59	0	0
HERITAGE MANOR	Oklahoma	54	0	1
HERITAGE PARK	Oklahoma	50	0	0
HERITAGE SKILLED NURSING AND THERAPY	Pottawatomie	58	0	0
HERITAGE VILLA NURSING CENTER	Washington	62	0	1
HERITAGE VILLAGE NURSING HOME	Hughes	62	0	0
HIGHER CALL NURSING CENTER	Ottawa	*	*	*
HIGHLAND PARK HEALTH CARE	Okmulgee	74	0	0
HILL NURSING HOME, INC.	McCurtain	41	0	1
HILLCREST MANOR NURSING CENTER	Kay	49*	0*	0*
HOBART NURSING & REHABILITATION	Kiowa	38	15	7
HOLIDAY HEIGHTS HEALTHCARE	Cleveland	45	0	0
HOMESTEAD OF HUGO	Choctaw	48	3	1
IGNITE MEDICAL RESORT ADAMS PARC	Washington	48	1	1
IGNITE MEDICAL RESORT NORMAN, LLC	Cleveland	36	0	0
IGNITE MEDICAL RESORT OKC, LLC	Oklahoma	72	0	0
JAN FRANCES CARE CENTER	Pontotoc	42	0	0
KINGWOOD SKILLED NURSING AND THERAPY	Oklahoma	59	0	0
LAKE COUNTRY NURSING CENTER	Love	54	0	0
LAKELAND MANOR, INC	Carter	46*	0*	0*
LAKEVIEW NURSING & REHAB	McIntosh	47	0	0
LANDMARK OF MIDWEST CITY REHABILITATION AND NURSIN	Oklahoma	58	1	2
LANE NURSING & VENTILATOR CARE	Rogers	46	0	0
LATIMER NURSING HOME	Latimer	22	0	0
LEISURE VILLAGE HEALTH CARE CENTER	Tulsa	82	22	6
LEXINGTON NURSING HOME, INC.	Cleveland	39	1	1
LINDSAY NURSING & REHAB	Garvin	43	0	0
LINWOOD VILLAGE NURSING & RETIREMENT APTS	Payne	42	0	0
MAGNOLIA CREEK SKILLED NURSING AND THERAPY	Jackson	76	0	0
MANGUM SKILLED NURSING AND THERAPY	Greer	41	0	1

Provider Name	County	Current Census	Resident Cases	Staff Cases
MAPLE HEALTHCARE AND REHAB	Ottawa	24	0	0
MAPLE LAWN NURSING AND REHABILITATION	Blaine	33	0	0
MAPLEWOOD CARE CENTER	Tulsa	78	0	0
MARLOW NURSING & REHAB	Stephens	27	0	0
MCALESTER NURSING & REHAB	Pittsburg	47	0	0
MCLOUD NURSING CENTER	Pottawatomie	34	0	0
MCMAHON-TOMLINSON NURSING CENTER	Comanche	86	8	1
MEADOWBROOK NURSING CENTER	Mayes	30	0	0
MEADOWLAKE ESTATES	Cleveland	117	0	0
MEDICAL PARK WEST REHABILITATION & SKILLED CARE	Cleveland	88	0	0
MEDICALODGES DEWEY	Washington	35	0	0
MEEKER NURSING CENTER	Lincoln	35	0	0
MEMORIAL HEIGHTS NURSING CENTER	McCurtain	54	1	5
MEMORIAL NURSING CENTER	Tillman	16	0	0
MEMORY CARE CENTER AT EMERALD	Rogers	58	0	1
MERIDIAN NURSING HOME	Stephens	31	0	0
MIAMI NURSING CENTER, LLC	Ottawa	61	3	2
MID-DEL SKILLED NURSING AND THERAPY	Oklahoma	47	1	0
MITCHELL MANOR	Pittsburg	63	0	0
MONROE MANOR	Delaware	41	0	1
MONTEREAU, INC	Tulsa	53	0	0
MONTEVISTA REHABILITATION AND SKILLED CARE	Comanche	87	23	6
MOORELAND HERITAGE MANOR	Woodward	28	0	0
MUSKOGEE NURSING CENTER	Muskogee	30	0	1
NEW HOPE RETIREMENT & CARE CENTER	Pittsburg	37	5	3
NOBLE HEALTH CARE CENTER	Cleveland	90	0	0
NORTH COUNTY CENTER FOR NURSING AND REHABILITATION	Tulsa	44	0	0
NORTH WINDS LIVING CENTER	Oklahoma	26	0	0
NORTHWEST NURSING CENTER	Oklahoma	57	0	0
NOWATA NURSING CENTER	Nowata	30	7	7
OAK HILLS LIVING CENTER	Oklahoma	103	0	0
OAKRIDGE NURSING CENTER	Bryan	54	0	1
OK VETERANS CENTER, TALIHINA	Latimer	44	0	0
OKEMAH CARE CENTER	Okfuskee	38	0	0
OKLAHOMA MEMORY CARE INSTITUTE	Tulsa	33	0	0
OSAGE NURSING HOME, LLC	Nowata	27	0	0
PARC PLACE MEDICAL RESORT	Oklahoma	42*	0*	0*
PARK PLACE HEALTHCARE AND REHAB	Oklahoma	50	0	0

Provider Name	County	Current Census	Resident Cases	Staff Cases
PARKHILL NORTH NURSING HOME	Mayes	34	0	0
PARKLAND MANOR LIVING CENTER	Lincoln	26	0	0
PAULS VALLEY CARE CENTER	Garvin	26	0	0
PERRY GREEN VALLEY NURSING CENTER, LLC	Noble	46	0	0
PLEASANT VALLEY HEALTH CARE CENTER	Muskogee	83	0	1
POCOLA HEALTH AND REHAB	Le Flore	48	0	0
PONCA CITY NURSING & REHABILITATION CENTER	Kay	79	0	0
PURCELL CARE CENTER	McClain	35	0	0
QUAIL RIDGE LIVING CENTER, INC	Delaware	71*	0*	0*
RAINBOW HEALTH CARE COMMUNITY AND RAINBOW ASSISTED	Creek	*	0*	0*
RAINBOW TERRACE CARE CENTER	Okfuskee	30*	0*	0*
RANCHWOOD NURSING CENTER	Canadian	117	0	0
RIVER OAKS SKILLED NURSING AND THERAPY	Canadian	78	0	0
RIVER VALLEY SKILLED NURSING AND THERAPY	Custer	62	0	0
RIVERSIDE HEALTH SERVICES	Le Flore	38	0	0
ROLLING HILLS CARE CENTER	Rogers	44	0	0
RUTH WILSON HURLEY MANOR	Coal	33	0	0
SAINT SIMEONS EPISCOPAL HOME	Tulsa	147	2	0
SAND SPRINGS NURSING AND REHABILITATION	Tulsa	62	4	1
SEILING NURSING CENTER	Dewey	23	0	0
SEMINOLE CARE AND REHABILITATION CENTER	Seminole	83	0	0
SEMINOLE PIONEER NURSING HOME	Seminole	40	0	0
SENIOR SUITES HEALTHCARE	Tulsa	80*	0*	0*
SENIOR VILLAGE HEALTHCARE	McClain	37	0	0
SEQUOYAH EAST NURSING CENTER, LLC	Sequoyah	57	0	0
SEQUOYAH MANOR, LLC	Sequoyah	53	0	0
SEQUOYAH POINTE LIVING CENTER	Tulsa	46	0	0
SEQUOYAH POINTE SKILLED NURSING AND THERAPY	Cherokee	49	0	1
SHADY REST CARE CENTER	Mayes	*	0*	0*
SHANOAN SPRINGS NURSING AND REHABILITATION	Grady	50	1	0
SHARE MEDICAL CENTER	Woods	30	0	1
SHATTUCK NURSING CENTER	Ellis	35	0	0
SHAWN MANOR NURSING HOME	Kay	31	0	0
SHAWNEE CARE CENTER	Pottawatomie	58	0	1
SHAWNEE COLONIAL ESTATES NURSING HOME	Pottawatomie	71	0	0
SHERWOOD MANOR NURSING HOME	Tulsa	61	0	0
SIENNA EXTENDED CARE & REHAB	Oklahoma	76	0	0
SKIATOOK NURSING HOME, LLC	Osage	37*	0*	0*

Provider Name	County	Current Census	Resident Cases	Staff Cases
SOUTH PARK EAST	Oklahoma	27*	0*	0*
SOUTH POINTE REHABILITATION AND CARE CENTER	Oklahoma	174	0	0
SOUTHBROOK HEALTHCARE, INC	Carter	43	0	0
SOUTHERN HILLS REHABILITATION CENTER	Tulsa	70	0	0
SOUTHERN OAKS CARE CENTER	Pawnee	35	1	1
SOUTHERN POINTE LIVING CENTER	Bryan	36	0	0
SPANISH COVE HOUSING AUTHORITY	Canadian	55	0	1
SPIRO NURSING HOME, INC.	Le Flore	55	0	0
ST. ANN'S SKILLED NURSING AND THERAPY	Oklahoma	96	1	0
STILLWATER CREEK SKILLED NURSING AND THERAPY	Payne	74	0	0
STILWELL NURSING AND REHAB	Adair	64	0	0
STROUD HEALTH CARE CENTER SOUTH	Lincoln	50	0	1
SUMMERS HEALTHCARE, LLC	Blaine	22	0	0
SUNSET ESTATES OF PURCELL	McClain	41	1	0
TALIHINA MANOR	Le Flore	28	0	0
TEMPLE MANOR NURSING HOME	Cotton	42	0	0
THE COMMONS	Garfield	79	0	0
THE COTTAGE EXTENDED CARE	Tulsa	80*	0*	0*
THE GARDENS	Creek	49	0	0
THE GOLDEN RULE HOME	Pottawatomie	40	16	2
THE GRAND AT BETHANY SKILLED NURSING AND THERAPY	Oklahoma	86	0	0
THE HEALTH CENTER AT CONCORDIA	Oklahoma	28	0	0
THE HIGHLANDS AT OWASSO	Tulsa	86	0	0
THE KING'S DAUGHTERS & SONS NURSING HOME	Bryan	42	0	0
THE LAKES	Oklahoma	52	0	0
THE LIVING CENTER	Garfield	19	0	0
THE LODGE AT BROOKLINE	Oklahoma	49	0	0
THE OAKS HEALTHCARE CENTER	Le Flore	84	0	0
THE REGENCY SKILLED NURSING AND THERAPY	Pottawatomie	93	3	3
THE SPRINGS SKILLED NURSING AND THERAPY	Muskogee	85	0	0
THE TIMBERS SKILLED NURSING AND THERAPY	Oklahoma	87	2	1
THE VILLAGES AT SOUTHERN HILLS	Tulsa	107	0	0
THE WILSHIRE SKILLED NURSING AND THERAPY	Oklahoma	26	0	0
THE WOLFE LIVING CENTER AT SUMMIT RIDGE	Oklahoma	*	0*	0*
THUNDER CARE AND REHABILITATION	Cleveland	71	0	0
TIDWELL LIVING CENTER	Latimer	33	0	0
TOWN OF VICI NURSING HOME	Dewey	39	0	0
TRINITY WOODS, INC.	Tulsa	57	0	1

Provider Name	County	<b>Current Census</b>	Resident Cases	Staff Cases
TULSA NURSING CENTER	Tulsa	76	0	1
TUSCANY VILLAGE NURSING CENTER	Oklahoma	123	3	3
TUTTLE CARE CENTER	Grady	37	0	0
24TH PLACE	Cleveland	59	0	0
UNIVERSITY PARK SKILLED NURSING AND THERAPY MEMORY	Cherokee	66	0	0
UNIVERSITY VILLAGE RETIREMENT COMMUNITY	Tulsa	58	0	0
VIAN NURSING & REHAB, LLC	Sequoyah	50**	0**	0**
VILLAGE HEALTH CARE CENTER	Tulsa	41	0	0
WAGONER HEALTH & REHAB	Wagoner	46	0	0
WALNUT GROVE LIVING CENTER	Pittsburg	59	1	1
WARR ACRES NURSING CENTER	Oklahoma	43	0	0
WASHITA VALLEY LIVING CENTER	Garvin	40	0	0
WESTBROOK HEALTHCARE, INC	Jefferson	27	0	0
WESTERN SKILLED NURSING AND THERAPY	Harper	30	0	1
WESTHAVEN NURSING HOME	Payne	67	3	3
WEWOKA HEALTHCARE CENTER	Seminole	31	0	1
WILDEWOOD SKILLED NURSING AND THERAPY	Oklahoma	69	0	0
WILKINS HEALTH & REHABILITATION COMMUNITY	Stephens	103	0	0
WILLOW CREEK HEALTH CARE	Logan	49	0	0
WILLOW HAVEN NURSING HOME	Kay	32	0	0
WILLOW PARK HEALTH CARE CENTER	Comanche	83	3	1
WILSON NURSING CENTER	Carter	24	0	0
WINDRIDGE NURSING AND REHABILITATION CENTER	Ottawa	34	1	0
WINDSOR HILLS NURSING CENTER	Oklahoma	59	0	1
WOODLANDS SKILLED NURSING AND THERAPY	Okmulgee	47	0	0
WOODVIEW HOME, INC.	Carter	41	0	0
WOODWARD SKILLED NURSING AND THERAPY	Woodward	54	0	1
YORK MANOR NURSING HOME	Muskogee	42	0	0
ZARROW POINTE	Tulsa	54	0	0

Source: Data from COVID-19 Nursing Home Data Week ending 12/4/2022

Notes: \*Facility did not report data/had missing data for 1 or more weeks.

Additional data can be found at <a href="https://data.cms.gov/covid-19/covid-19-nursing-home-data">https://data.cms.gov/covid-19/covid-19-nursing-home-data</a>

<sup>\*\*</sup>Facility did not pass quality assurance check.

## **ACKNOWLEDGEMENT**

The weekly report is made by possible through the efforts of county and city public health and healthcare professionals.

.....

### **NOTES**

Every effort is made to ensure accuracy and the data is up-to-date for the time period reported.

## **DISCLAIMER**

The purpose of publishing aggregated statistical COVID-19 data through the OSDH Dashboard, the Executive Order Report, and the Weekly Epidemiology and Surveillance Report is to support the needs of the general public in receiving important and necessary information regarding the state of the health and safety of the citizens of Oklahoma. These resources may be used only for statistical purposes and may not be used in any way that would determine the identity of any reported cases.