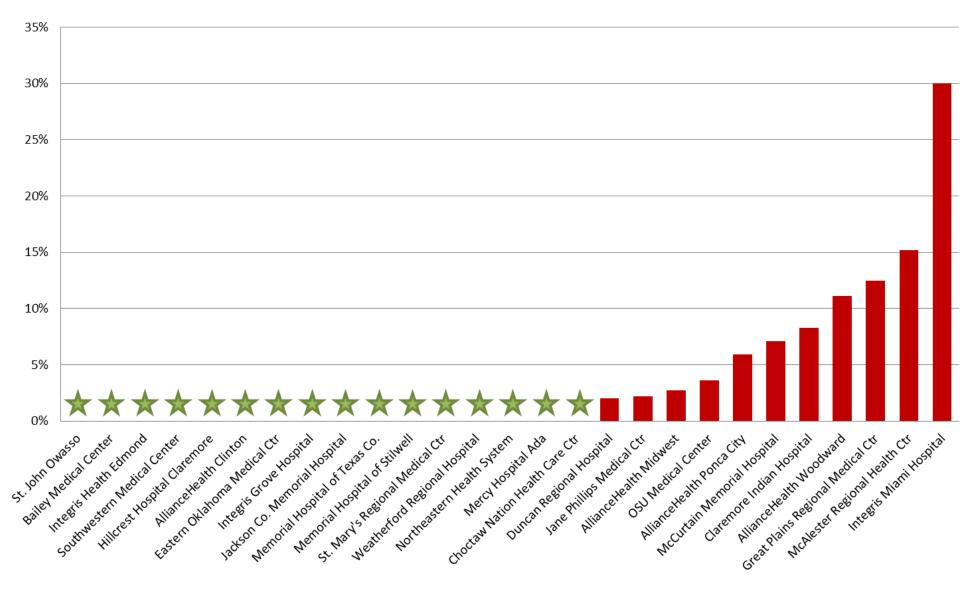
# APRIL 2018: Unsatisfactory Specimen Report Low Volume Hospitals (Less than 731 Specimens per Year)

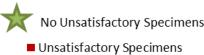
		N	%
AllianceHealth Clinton	<b>Satisfactory Specimens</b>	10	100.0%
AllianceHealth Midwest	<b>Satisfactory Specimens</b>	36	97.3%
	<b>Unsatisfactory Specimens</b>	1	2.7%
AllianceHealth Ponca City	Satisfactory Specimens	32	94.1%
	<b>Unsatisfactory Specimens</b>	2	5.9%
AllianceHealth Woodward	Satisfactory Specimens	24	88.9%
	<b>Unsatisfactory Specimens</b>	3	11.1%
<b>Bailey Medical Center</b>	Satisfactory Specimens	23	100.0%
<b>Choctaw Nation Health Care Ctr</b>	Satisfactory Specimens	33	100.0%
Claremore Indian Hospital	Satisfactory Specimens	22	91.7%
	<b>Unsatisfactory Specimens</b>	2	8.3%
Duncan Regional Hospital	Satisfactory Specimens	48	98.0%
	<b>Unsatisfactory Specimens</b>	1	2.0%
Eastern Oklahoma Medical Ctr	Satisfactory Specimens	11	100.0%
<b>Great Plains Regional Medical Ctr</b>	Satisfactory Specimens	21	87.5%
	<b>Unsatisfactory Specimens</b>	3	12.5%
Hillcrest Hospital Claremore	Satisfactory Specimens	57	100.0%
Integris Grove Hospital	Satisfactory Specimens	19	100.0%
Integris Health Edmond	Satisfactory Specimens	43	100.0%
Integris Miami Hospital	Satisfactory Specimens	7	70.0%
	<b>Unsatisfactory Specimens</b>	3	30.0%
Jackson Co. Memorial Hospital	Satisfactory Specimens	15	100.0%
Jane Phillips Medical Ctr	Satisfactory Specimens	45	97.8%
	<b>Unsatisfactory Specimens</b>	1	2.2%
McAlester Regional Health Ctr	Satisfactory Specimens	28	84.8%
	<b>Unsatisfactory Specimens</b>	5	15.2%
McCurtain Memorial Hospital	Satisfactory Specimens	13	92.9%
	<b>Unsatisfactory Specimens</b>	1	7.1%
Memorial Hospital of Stilwell	Satisfactory Specimens	3	100.0%
Memorial Hospital of Texas Co.	Satisfactory Specimens	13	100.0%
Mercy Hospital Ada	Satisfactory Specimens	38	100.0%
Northeastern Health System	<b>Satisfactory Specimens</b>	12	100.0%

# APRIL 2018: Unsatisfactory Specimen Report Low Volume Hospitals (Less than 731 Specimens per Year)

		N	%
OSU Medical Center	Satisfactory Specimens	27	96.4%
	<b>Unsatisfactory Specimens</b>	1	3.6%
<b>Southwestern Medical Center</b>	Satisfactory Specimens	51	100.0%
St. John Owasso	Satisfactory Specimens	42	100.0%
St. Mary's Regional Medical Ctr	<b>Satisfactory Specimens</b>	28	100.0%
Weatherford Regional Hospital	Satisfactory Specimens	13	100.0%

## APRIL 2018: Unsatisfactory Specimen Report Low Volume Hospitals (Less than 731 Specimens per Year)

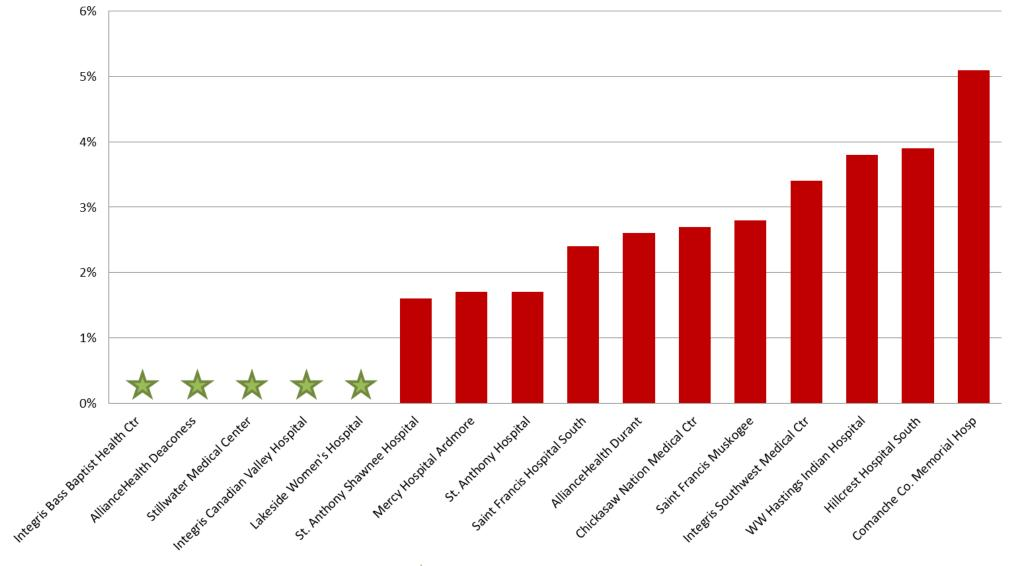




## APRIL 2018: Unsatisfactory Specimen Report Medium Volume Hospitals (731-2499 Specimens per Year)

		N	%
AllianceHealth Deaconess	Satisfactory Specimens	49	100.0%
AllianceHealth Durant	Satisfactory Specimens	75	97.4%
	<b>Unsatisfactory Specimens</b>	2	2.6%
<b>Chickasaw Nation Medical Ctr</b>	Satisfactory Specimens	73	97.3%
	<b>Unsatisfactory Specimens</b>	2	2.7%
Comanche Co. Memorial Hosp	Satisfactory Specimens	112	94.9%
	<b>Unsatisfactory Specimens</b>	6	5.1%
Hillcrest Hospital South	Satisfactory Specimens	122	96.1%
	<b>Unsatisfactory Specimens</b>	5	3.9%
Integris Bass Baptist Health Ctr	Satisfactory Specimens	87	100.0%
Integris Canadian Valley Hospital	Satisfactory Specimens	63	100.0%
Integris Southwest Medical Ctr	Satisfactory Specimens	86	96.6%
	<b>Unsatisfactory Specimens</b>	3	3.4%
Lakeside Women's Hospital	Satisfactory Specimens	111	100.0%
Mercy Hospital Ardmore	Satisfactory Specimens	59	98.3%
	<b>Unsatisfactory Specimens</b>	1	1.7%
Saint Francis Hospital South	Satisfactory Specimens	82	97.6%
	<b>Unsatisfactory Specimens</b>	2	2.4%
Saint Francis Muskogee	Satisfactory Specimens	35	97.2%
	<b>Unsatisfactory Specimens</b>	1	2.8%
St. Anthony Hospital	Satisfactory Specimens	115	98.3%
	<b>Unsatisfactory Specimens</b>	2	1.7%
St. Anthony Shawnee Hospital	Satisfactory Specimens	63	98.4%
	<b>Unsatisfactory Specimens</b>	1	1.6%
Stillwater Medical Center	Satisfactory Specimens	63	100.0%
WW Hastings Indian Hospital	Satisfactory Specimens	75	96.2%
	<b>Unsatisfactory Specimens</b>	3	3.8%

#### APRIL 2018: Unsatisfactory Specimen Report Medium Volume Hospitals (731-2499 Specimens per Year)



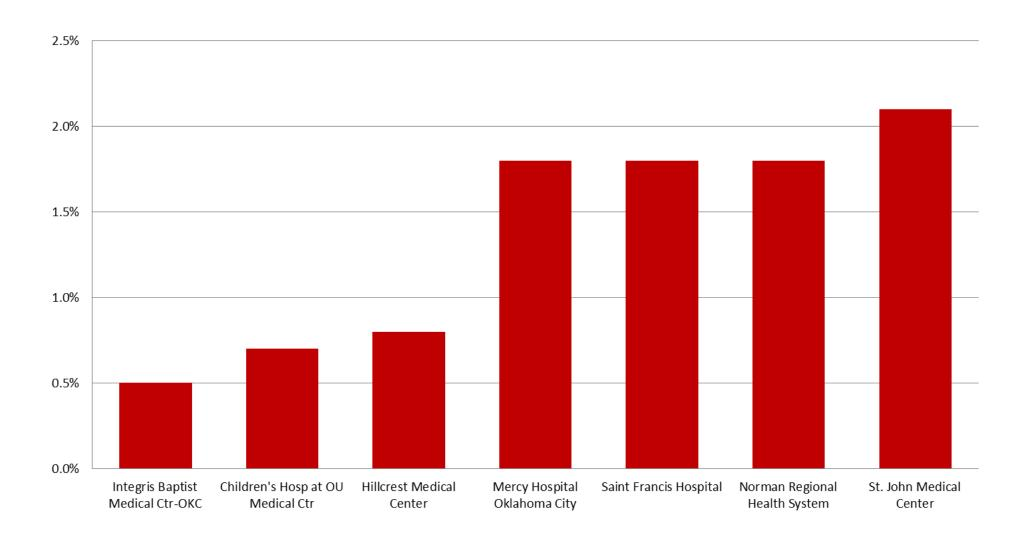
No Unsatisfactory Specimens

Unsatisfactory Specimens

# APRIL 2018: Unsatisfactory Specimen Report High Volume Hospitals (2500 or More Specimens per Year)

		N	%
Children's Hosp at OU Medical Ctr	Satisfactory Specimens	444	99.3%
	<b>Unsatisfactory Specimens</b>	3	0.7%
Hillcrest Medical Center	Satisfactory Specimens	257	99.2%
	<b>Unsatisfactory Specimens</b>	2	0.8%
Integris Baptist Medical Ctr-OKC	Satisfactory Specimens	206	99.5%
	<b>Unsatisfactory Specimens</b>	1	0.5%
Mercy Hospital Oklahoma City	Satisfactory Specimens	378	98.2%
	<b>Unsatisfactory Specimens</b>	7	1.8%
Norman Regional Health System	Satisfactory Specimens	216	98.2%
	<b>Unsatisfactory Specimens</b>	4	1.8%
Saint Francis Hospital	Satisfactory Specimens	434	98.2%
	<b>Unsatisfactory Specimens</b>	8	1.8%
St. John Medical Center	Satisfactory Specimens	230	97.9%
	<b>Unsatisfactory Specimens</b>	5	2.1%

## APRIL 2018: Unsatisfactory Specimen Report High Volume Hospitals (2500 or More Specimens per Year)



■ Unsatisfactory Specimens