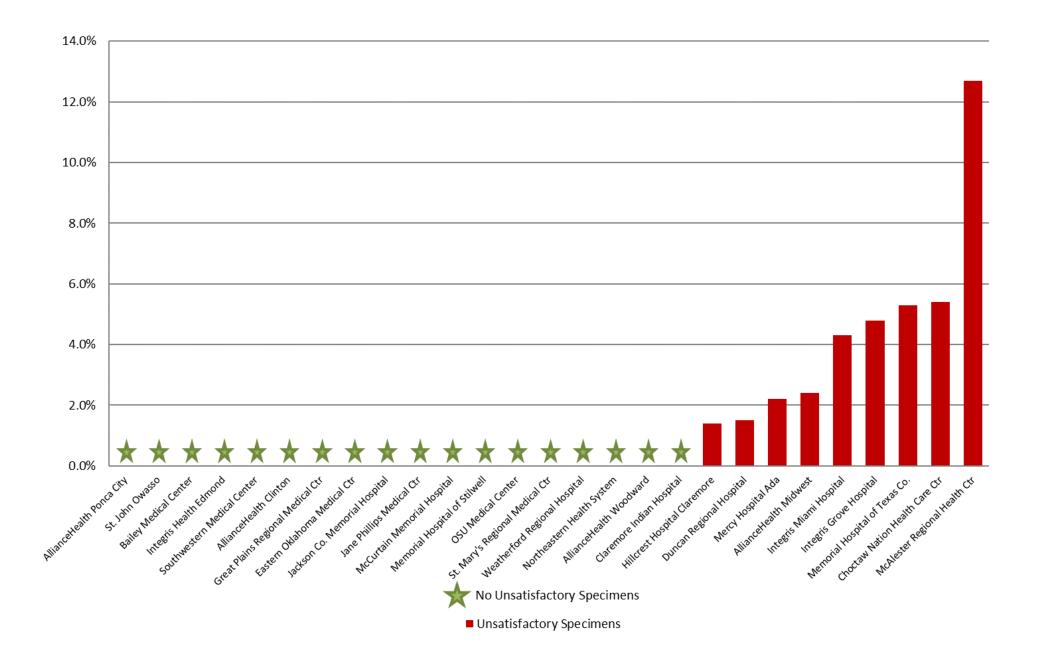
SEPTEMBER 2018: Unsatisfactory Specimen Report Low Volume Hospitals (Less than 731 Specimens per Year)

| | | Ν | % |
|-----------------------------------|--------------------------|----|--------|
| AllianceHealth Clinton | Satisfactory Specimens | 30 | 100.0% |
| AllianceHealth Midwest | Satisfactory Specimens | 40 | 97.6% |
| | Unsatisfactory Specimens | 1 | 2.4% |
| AllianceHealth Ponca City | Satisfactory Specimens | 40 | 100.0% |
| AllianceHealth Woodward | Satisfactory Specimens | 21 | 100.0% |
| Bailey Medical Center | Satisfactory Specimens | 30 | 100.0% |
| Choctaw Nation Health Care Ctr | Satisfactory Specimens | 35 | 94.6% |
| | Unsatisfactory Specimens | 2 | 5.4% |
| Claremore Indian Hospital | Satisfactory Specimens | 34 | 100.0% |
| Duncan Regional Hospital | Satisfactory Specimens | 65 | 98.5% |
| | Unsatisfactory Specimens | 1 | 1.5% |
| Eastern Oklahoma Medical Ctr | Satisfactory Specimens | 19 | 100.0% |
| Great Plains Regional Medical Ctr | Satisfactory Specimens | 29 | 100.0% |
| Hillcrest Hospital Claremore | Satisfactory Specimens | 72 | 98.6% |
| | Unsatisfactory Specimens | 1 | 1.4% |
| Integris Grove Hospital | Satisfactory Specimens | 20 | 95.2% |
| | Unsatisfactory Specimens | 1 | 4.8% |
| Integris Health Edmond | Satisfactory Specimens | 53 | 100.0% |
| Integris Miami Hospital | Satisfactory Specimens | 22 | 95.7% |
| | Unsatisfactory Specimens | 1 | 4.3% |
| Jackson Co. Memorial Hospital | Satisfactory Specimens | 26 | 100.0% |
| Jane Phillips Medical Ctr | Satisfactory Specimens | 55 | 100.0% |
| McAlester Regional Health Ctr | Satisfactory Specimens | 48 | 87.3% |
| | Unsatisfactory Specimens | 7 | 12.7% |
| McCurtain Memorial Hospital | Satisfactory Specimens | 8 | 100.0% |
| Memorial Hospital of Stilwell | Satisfactory Specimens | 2 | 100.0% |
| Memorial Hospital of Texas Co. | Satisfactory Specimens | 18 | 94.7% |
| | Unsatisfactory Specimens | 1 | 5.3% |
| Mercy Hospital Ada | Satisfactory Specimens | 45 | 97.8% |
| | Unsatisfactory Specimens | 1 | 2.2% |
| Northeastern Health System | Satisfactory Specimens | 29 | 100.0% |
| OSU Medical Center | Satisfactory Specimens | 31 | 100.0% |
| Southwestern Medical Center | Satisfactory Specimens | 61 | 100.0% |

SEPTEMBER 2018: Unsatisfactory Specimen Report Low Volume Hospitals (Less than 731 Specimens per Year)

| | | Ν | % |
|---------------------------------|------------------------|----|--------|
| St. John Owasso | Satisfactory Specimens | 41 | 100.0% |
| St. Mary's Regional Medical Ctr | Satisfactory Specimens | 17 | 100.0% |
| Weatherford Regional Hospital | Satisfactory Specimens | 10 | 100.0% |

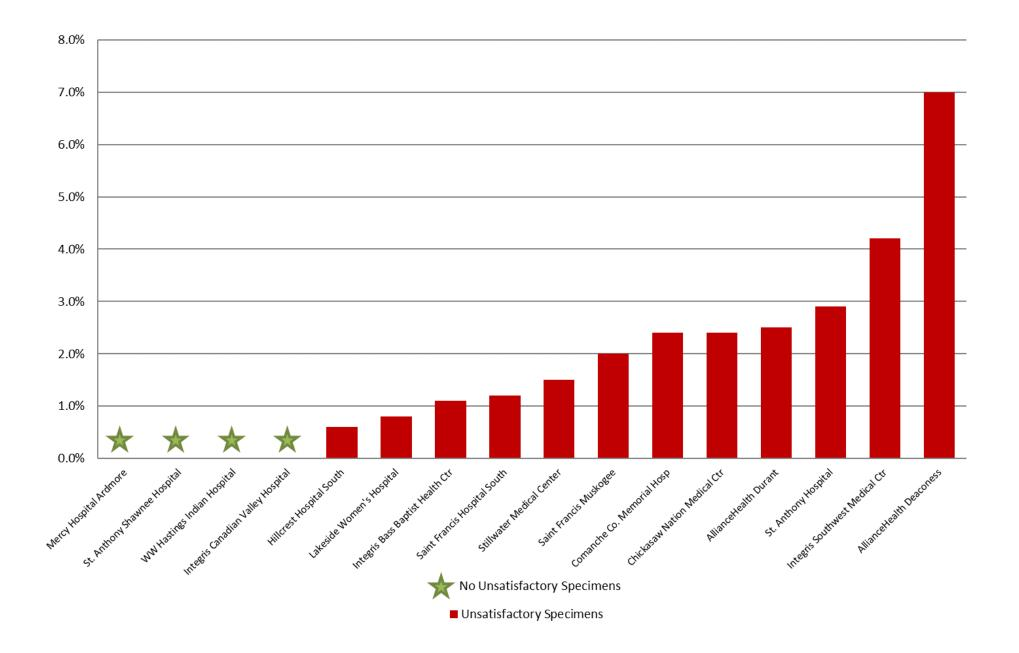
SEPTEMBER 2018: Unsatisfactory Specimen Report Low Volume Hospitals (Less than 731 Specimens per Year)



SEPTEMBER 2018: Unsatisfactory Specimen Report Medium Volume Hospitals (731-2499 Specimens per Year)

| | | Ν | % |
|-----------------------------------|--------------------------|-----|--------|
| AllianceHealth Deaconess | Satisfactory Specimens | 53 | 93.0% |
| | Unsatisfactory Specimens | 4 | 7.0% |
| AllianceHealth Durant | Satisfactory Specimens | 79 | 97.5% |
| | Unsatisfactory Specimens | 2 | 2.5% |
| Chickasaw Nation Medical Ctr | Satisfactory Specimens | 81 | 97.6% |
| | Unsatisfactory Specimens | 2 | 2.4% |
| Comanche Co. Memorial Hosp | Satisfactory Specimens | 123 | 97.6% |
| | Unsatisfactory Specimens | 3 | 2.4% |
| Hillcrest Hospital South | Satisfactory Specimens | 161 | 99.4% |
| | Unsatisfactory Specimens | 1 | 0.6% |
| Integris Bass Baptist Health Ctr | Satisfactory Specimens | 86 | 98.9% |
| | Unsatisfactory Specimens | 1 | 1.1% |
| Integris Canadian Valley Hospital | Satisfactory Specimens | 77 | 100.0% |
| Integris Southwest Medical Ctr | Satisfactory Specimens | 92 | 95.8% |
| | Unsatisfactory Specimens | 4 | 4.2% |
| Lakeside Women's Hospital | Satisfactory Specimens | 130 | 99.2% |
| | Unsatisfactory Specimens | 1 | 0.8% |
| Mercy Hospital Ardmore | Satisfactory Specimens | 77 | 100.0% |
| Saint Francis Hospital South | Satisfactory Specimens | 84 | 98.8% |
| | Unsatisfactory Specimens | 1 | 1.2% |
| Saint Francis Muskogee | Satisfactory Specimens | 49 | 98.0% |
| | Unsatisfactory Specimens | 1 | 2.0% |
| St. Anthony Hospital | Satisfactory Specimens | 101 | 97.1% |
| | Unsatisfactory Specimens | 3 | 2.9% |
| St. Anthony Shawnee Hospital | Satisfactory Specimens | 76 | 100.0% |
| Stillwater Medical Center | Satisfactory Specimens | 66 | 98.5% |
| | Unsatisfactory Specimens | 1 | 1.5% |
| WW Hastings Indian Hospital | Satisfactory Specimens | 71 | 100.0% |

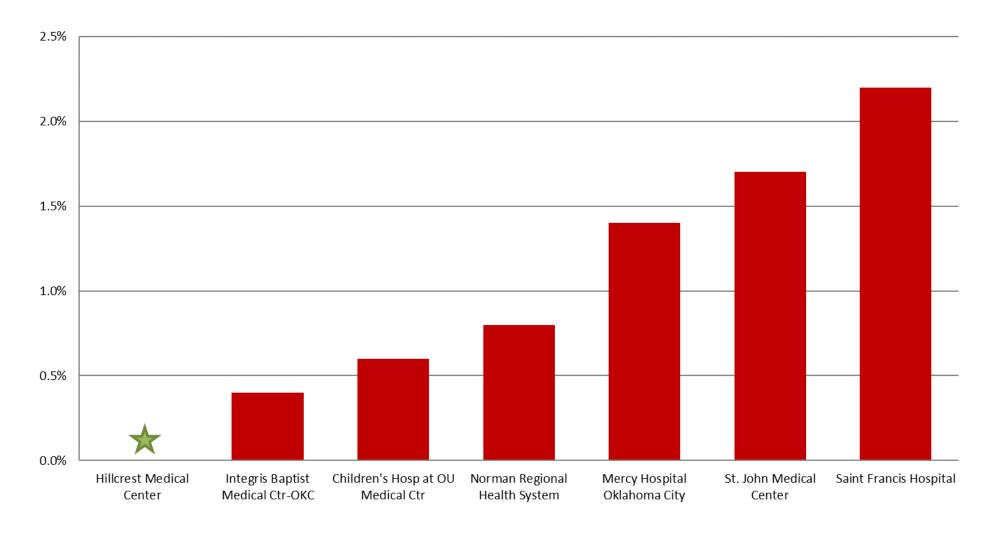
SEPTEMBER 2018: Unsatisfactory Specimen Report Medium Volume Hospitals (731-2499 Specimens per Year)



SEPTEMBER 2018: Unsatisfactory Specimen Report High Volume Hospitals (2500 or More Specimens per Year)

| | | Ν | % |
|-----------------------------------|--------------------------|-----|--------|
| Children's Hosp at OU Medical Ctr | Satisfactory Specimens | 475 | 99.4% |
| | Unsatisfactory Specimens | 3 | 0.6% |
| Hillcrest Medical Center | Satisfactory Specimens | 261 | 100.0% |
| Integris Baptist Medical Ctr-OKC | Satisfactory Specimens | 239 | 99.6% |
| | Unsatisfactory Specimens | 1 | 0.4% |
| Mercy Hospital Oklahoma City | Satisfactory Specimens | 362 | 98.6% |
| | Unsatisfactory Specimens | 5 | 1.4% |
| Norman Regional Health System | Satisfactory Specimens | 238 | 99.2% |
| | Unsatisfactory Specimens | 2 | 0.8% |
| Saint Francis Hospital | Satisfactory Specimens | 493 | 97.8% |
| | Unsatisfactory Specimens | 11 | 2.2% |
| St. John Medical Center | Satisfactory Specimens | 231 | 98.3% |
| | Unsatisfactory Specimens | 4 | 1.7% |

SEPTEMBER 2018: Unsatisfactory Specimen Report High Volume Hospitals (2500 or More Specimens per Year)



M No Unsatisfactory Specimens

Unsatisfactory Specimens