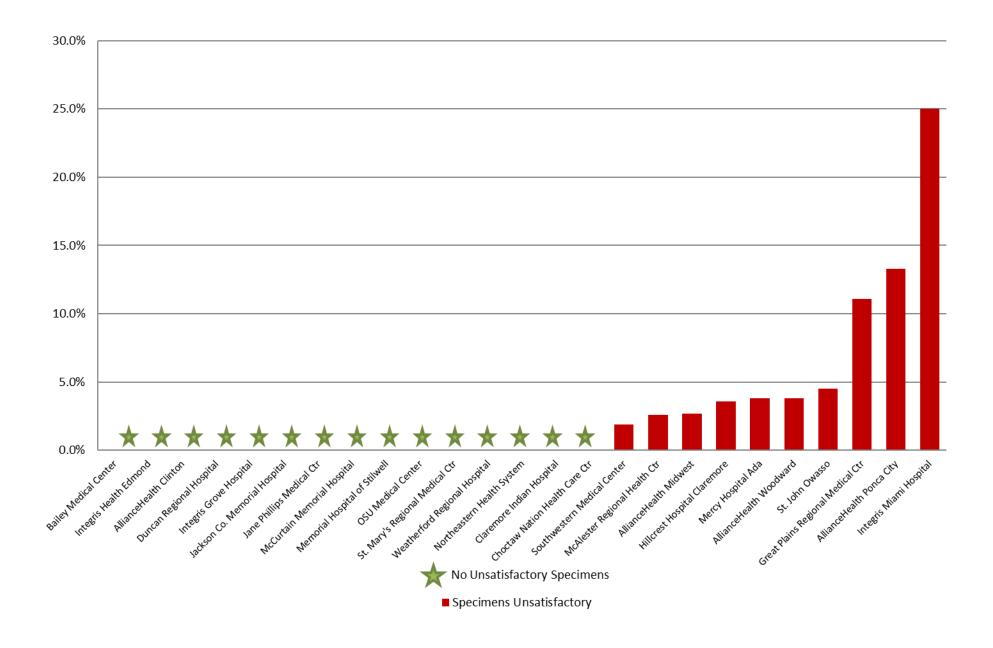
AUG 2020: Unsatisfactory Specimen Report Low Volume Hospitals (Less than 731 Specimens per Year)

| | | Ν | % |
|-----------------------------------|--------------------------|----|--------|
| AllianceHealth Clinton | Satisfactory Specimens | 14 | 100.0% |
| AllianceHealth Midwest | Satisfactory Specimens | 36 | 97.3% |
| | Unsatisfactory Specimens | 1 | 2.7% |
| AllianceHealth Ponca City | Satisfactory Specimens | 26 | 86.7% |
| | Unsatisfactory Specimens | 4 | 13.3% |
| AllianceHealth Woodward | Satisfactory Specimens | 25 | 96.2% |
| | Unsatisfactory Specimens | 1 | 3.8% |
| Bailey Medical Center | Satisfactory Specimens | 22 | 100.0% |
| Choctaw Nation Health Care Ctr | Satisfactory Specimens | 41 | 100.0% |
| Claremore Indian Hospital | Satisfactory Specimens | 29 | 100.0% |
| Duncan Regional Hospital | Satisfactory Specimens | 51 | 100.0% |
| Great Plains Regional Medical Ctr | Satisfactory Specimens | 24 | 88.9% |
| | Unsatisfactory Specimens | 3 | 11.1% |
| Hillcrest Hospital Claremore | Satisfactory Specimens | 53 | 96.4% |
| | Unsatisfactory Specimens | 2 | 3.6% |
| Integris Grove Hospital | Satisfactory Specimens | 32 | 100.0% |
| Integris Health Edmond | Satisfactory Specimens | 75 | 100.0% |
| Integris Miami Hospital | Satisfactory Specimens | 18 | 75.0% |
| | Unsatisfactory Specimens | 6 | 25.0% |
| Jackson Co. Memorial Hospital | Satisfactory Specimens | 24 | 100.0% |
| Jane Phillips Medical Ctr | Satisfactory Specimens | 46 | 100.0% |
| McAlester Regional Health Ctr | Satisfactory Specimens | 38 | 97.4% |
| | Unsatisfactory Specimens | 1 | 2.6% |
| McCurtain Memorial Hospital | Satisfactory Specimens | 13 | 100.0% |
| Memorial Hospital of Stilwell | Satisfactory Specimens | 3 | 100.0% |
| Mercy Hospital Ada | Satisfactory Specimens | 51 | 96.2% |
| | Unsatisfactory Specimens | 2 | 3.8% |
| Northeastern Health System | Satisfactory Specimens | 15 | 100.0% |
| OSU Medical Center | Satisfactory Specimens | 29 | 100.0% |
| Southwestern Medical Center | Satisfactory Specimens | 52 | 98.1% |
| | Unsatisfactory Specimens | 1 | 1.9% |
| St. John Owasso | Satisfactory Specimens | 42 | 95.5% |
| | Unsatisfactory Specimens | 2 | 4.5% |

AUG 2020: Unsatisfactory Specimen Report Low Volume Hospitals (Less than 731 Specimens per Year)

| | | Ν | % |
|---------------------------------|------------------------|----|--------|
| St. Mary's Regional Medical Ctr | Satisfactory Specimens | 35 | 100.0% |
| Weatherford Regional Hospital | Satisfactory Specimens | 8 | 100.0% |

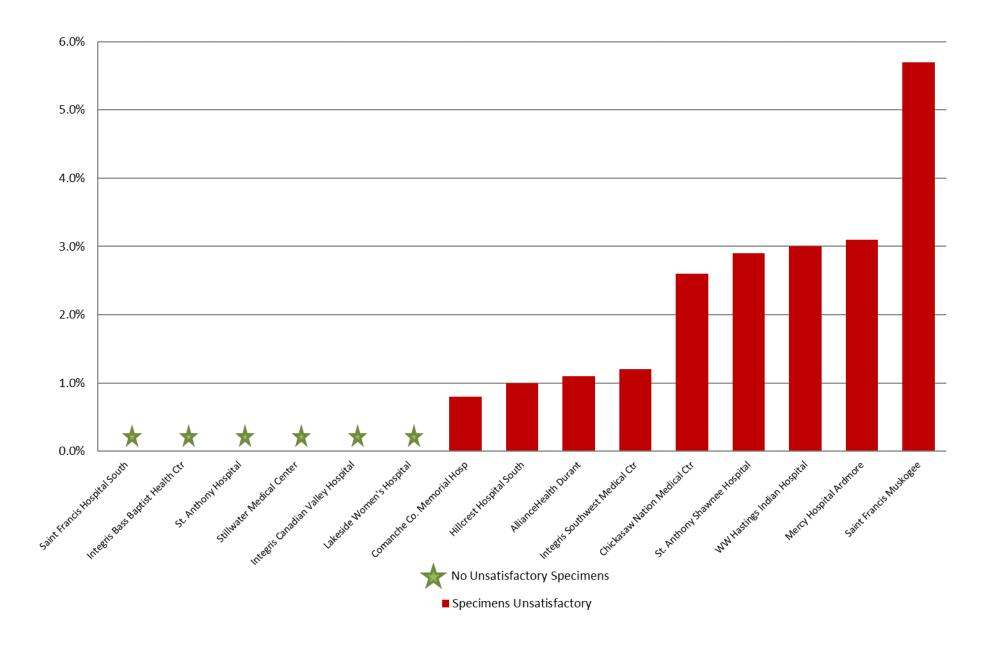
AUG 2020: Unsatisfactory Specimen Report Low Volume Hospitals (Less than 731 Specimens per Year)



AUG 2020: Unsatisfactory Specimen Report Medium Volume Hospitals (731-2499 Specimens per Year)

| | | Ν | % |
|-----------------------------------|--------------------------|-----|--------|
| AllianceHealth Durant | Satisfactory Specimens | 89 | 98.9% |
| | Unsatisfactory Specimens | 1 | 1.1% |
| Chickasaw Nation Medical Ctr | Satisfactory Specimens | 76 | 97.4% |
| | Unsatisfactory Specimens | 2 | 2.6% |
| Comanche Co. Memorial Hosp | Satisfactory Specimens | 119 | 99.2% |
| | Unsatisfactory Specimens | 1 | 0.8% |
| Hillcrest Hospital South | Satisfactory Specimens | 95 | 99.0% |
| | Unsatisfactory Specimens | 1 | 1.0% |
| Integris Bass Baptist Health Ctr | Satisfactory Specimens | 66 | 100.0% |
| Integris Canadian Valley Hospital | Satisfactory Specimens | 79 | 100.0% |
| Integris Southwest Medical Ctr | Satisfactory Specimens | 81 | 98.8% |
| | Unsatisfactory Specimens | 1 | 1.2% |
| Lakeside Women's Hospital | Satisfactory Specimens | 132 | 100.0% |
| Mercy Hospital Ardmore | Satisfactory Specimens | 62 | 96.9% |
| | Unsatisfactory Specimens | 2 | 3.1% |
| Saint Francis Hospital South | Satisfactory Specimens | 58 | 100.0% |
| Saint Francis Muskogee | Satisfactory Specimens | 66 | 94.3% |
| | Unsatisfactory Specimens | 4 | 5.7% |
| St. Anthony Hospital | Satisfactory Specimens | 101 | 100.0% |
| St. Anthony Shawnee Hospital | Satisfactory Specimens | 68 | 97.1% |
| | Unsatisfactory Specimens | 2 | 2.9% |
| Stillwater Medical Center | Satisfactory Specimens | 66 | 100.0% |
| WW Hastings Indian Hospital | Satisfactory Specimens | 97 | 97.0% |
| | Unsatisfactory Specimens | 3 | 3.0% |

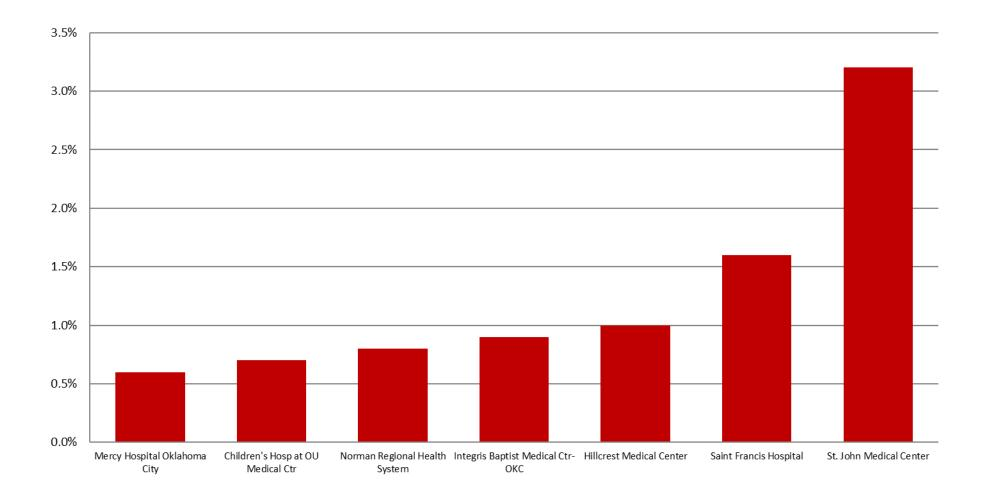
AUG 2020: Unsatisfactory Specimen Report Medium Volume Hospitals (731-2499 Specimens per Year)



AUG 2020: Unsatisfactory Specimen Report High Volume Hospitals (2500 or More Specimens per Year)

| | | Ν | % |
|-----------------------------------|--------------------------|-----|-------|
| Children's Hosp at OU Medical Ctr | Satisfactory Specimens | 433 | 99.3% |
| | Unsatisfactory Specimens | 3 | 0.7% |
| Hillcrest Medical Center | Satisfactory Specimens | 283 | 99.0% |
| | Unsatisfactory Specimens | 3 | 1.0% |
| Integris Baptist Medical Ctr-OKC | Satisfactory Specimens | 314 | 99.1% |
| | Unsatisfactory Specimens | 3 | 0.9% |
| Mercy Hospital Oklahoma City | Satisfactory Specimens | 356 | 99.4% |
| | Unsatisfactory Specimens | 2 | 0.6% |
| Norman Regional Health System | Satisfactory Specimens | 234 | 99.2% |
| | Unsatisfactory Specimens | 2 | 0.8% |
| Saint Francis Hospital | Satisfactory Specimens | 506 | 98.4% |
| | Unsatisfactory Specimens | 8 | 1.6% |
| St. John Medical Center | Satisfactory Specimens | 242 | 96.8% |
| | Unsatisfactory Specimens | 8 | 3.2% |

AUG 2020: Unsatisfactory Specimen Report High Volume Hospitals (2500 or More Specimens per Year)



Specimens Unsatisfactory