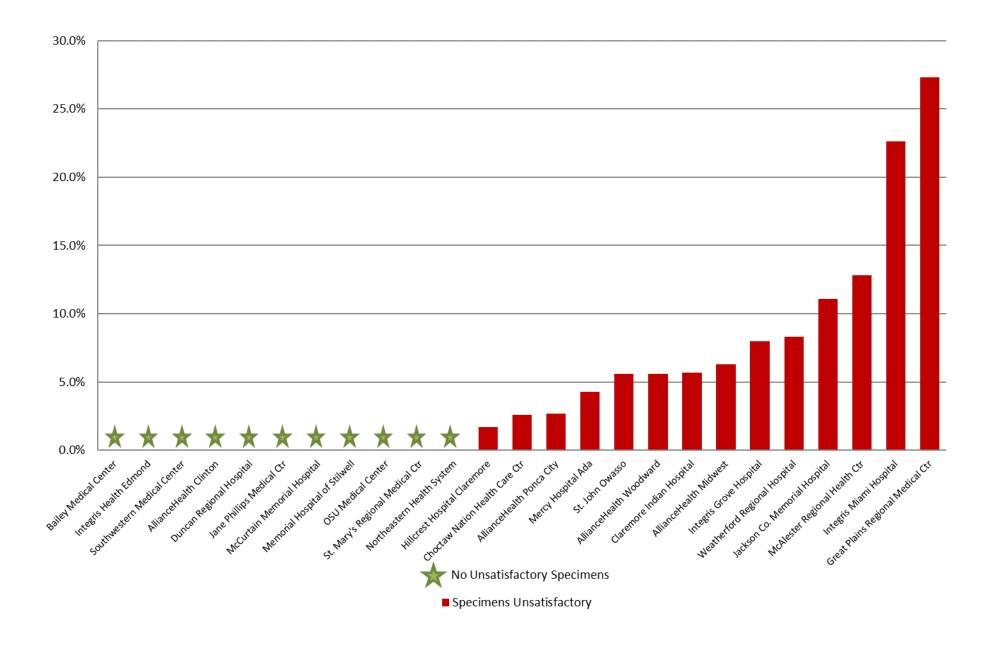
# SEPT 2020: Unsatisfactory Specimen Report Low Volume Hospitals (Less than 731 Specimens per Year)

		N	%
AllianceHealth Clinton	Satisfactory Specimens	14	100.0%
AllianceHealth Midwest	Satisfactory Specimens	30	93.8%
	<b>Unsatisfactory Specimens</b>	2	6.3%
AllianceHealth Ponca City	Satisfactory Specimens	36	97.3%
	<b>Unsatisfactory Specimens</b>	1	2.7%
AllianceHealth Woodward	<b>Satisfactory Specimens</b>	17	94.4%
	<b>Unsatisfactory Specimens</b>	1	5.6%
<b>Bailey Medical Center</b>	<b>Satisfactory Specimens</b>	31	100.0%
<b>Choctaw Nation Health Care Ctr</b>	Satisfactory Specimens	38	97.4%
	<b>Unsatisfactory Specimens</b>	1	2.6%
Claremore Indian Hospital	Satisfactory Specimens	33	94.3%
	<b>Unsatisfactory Specimens</b>	2	5.7%
<b>Duncan Regional Hospital</b>	Satisfactory Specimens	52	100.0%
<b>Great Plains Regional Medical Ctr</b>	Satisfactory Specimens	24	72.7%
	<b>Unsatisfactory Specimens</b>	9	27.3%
Hillcrest Hospital Claremore	Satisfactory Specimens	57	98.3%
	<b>Unsatisfactory Specimens</b>	1	1.7%
Integris Grove Hospital	Satisfactory Specimens	23	92.0%
	<b>Unsatisfactory Specimens</b>	2	8.0%
Integris Health Edmond	Satisfactory Specimens	58	100.0%
Integris Miami Hospital	Satisfactory Specimens	24	77.4%
	<b>Unsatisfactory Specimens</b>	7	22.6%
Jackson Co. Memorial Hospital	Satisfactory Specimens	32	88.9%
	<b>Unsatisfactory Specimens</b>	4	11.1%
Jane Phillips Medical Ctr	Satisfactory Specimens	47	100.0%
McAlester Regional Health Ctr	Satisfactory Specimens	34	87.2%
	<b>Unsatisfactory Specimens</b>	5	12.8%
McCurtain Memorial Hospital	Satisfactory Specimens	14	100.0%
Memorial Hospital of Stilwell	Satisfactory Specimens	1	100.0%
Mercy Hospital Ada	Satisfactory Specimens	44	95.7%
	<b>Unsatisfactory Specimens</b>	2	4.3%
Northeastern Health System	Satisfactory Specimens	15	100.0%
OSU Medical Center	Satisfactory Specimens	31	100.0%

## SEPT 2020: Unsatisfactory Specimen Report Low Volume Hospitals (Less than 731 Specimens per Year)

		N	%
Southwestern Medical Center	<b>Satisfactory Specimens</b>	51	100.0%
St. John Owasso	<b>Satisfactory Specimens</b>	34	94.4%
	<b>Unsatisfactory Specimens</b>	2	5.6%
St. Mary's Regional Medical Ctr	<b>Satisfactory Specimens</b>	19	100.0%
Weatherford Regional Hospital	<b>Satisfactory Specimens</b>	11	91.7%
	<b>Unsatisfactory Specimens</b>	1	8.3%

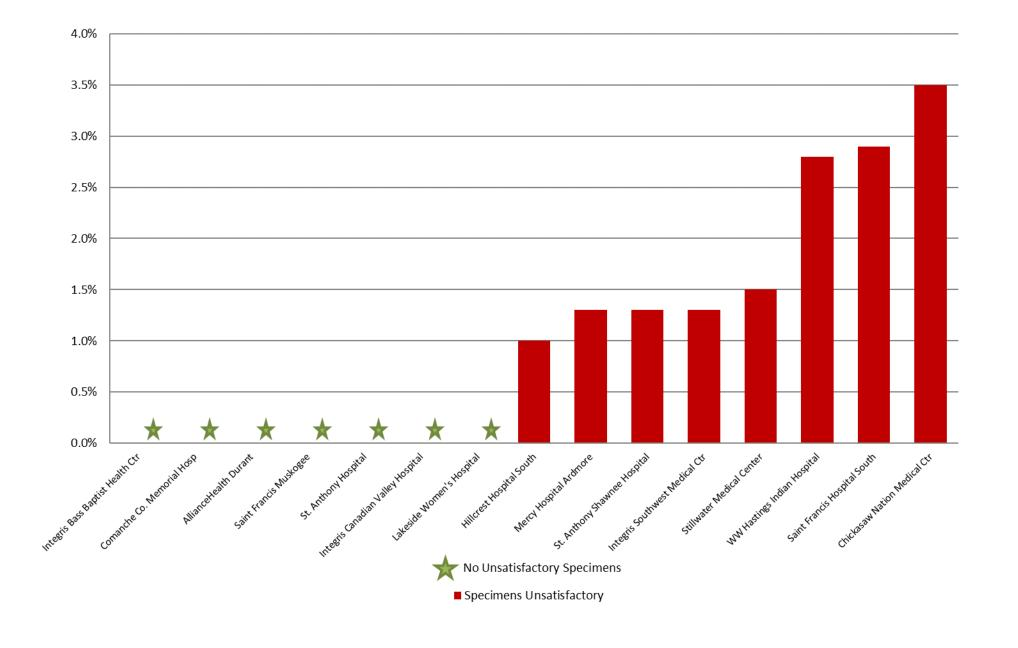
#### SEPT 2020: Unsatisfactory Specimen Report Low Volume Hospitals (Less than 731 Specimens per Year)



## SEPT 2020: Unsatisfactory Specimen Report Medium Volume Hospitals (731-2499 Specimens per Year)

		N	%
AllianceHealth Durant	Satisfactory Specimens	84	100.0%
<b>Chickasaw Nation Medical Ctr</b>	Satisfactory Specimens	83	96.5%
	<b>Unsatisfactory Specimens</b>	3	3.5%
Comanche Co. Memorial Hosp	Satisfactory Specimens	128	100.0%
Hillcrest Hospital South	<b>Satisfactory Specimens</b>	100	99.0%
	<b>Unsatisfactory Specimens</b>	1	1.0%
Integris Bass Baptist Health Ctr	Satisfactory Specimens	78	100.0%
Integris Canadian Valley Hospital	Satisfactory Specimens	66	100.0%
Integris Southwest Medical Ctr	Satisfactory Specimens	76	98.7%
	<b>Unsatisfactory Specimens</b>	1	1.3%
Lakeside Women's Hospital	Satisfactory Specimens	102	100.0%
Mercy Hospital Ardmore	Satisfactory Specimens	74	98.7%
	<b>Unsatisfactory Specimens</b>	1	1.3%
Saint Francis Hospital South	Satisfactory Specimens	68	97.1%
	<b>Unsatisfactory Specimens</b>	2	2.9%
Saint Francis Muskogee	Satisfactory Specimens	45	100.0%
St. Anthony Hospital	Satisfactory Specimens	116	100.0%
St. Anthony Shawnee Hospital	Satisfactory Specimens	74	98.7%
	<b>Unsatisfactory Specimens</b>	1	1.3%
Stillwater Medical Center	Satisfactory Specimens	65	98.5%
	<b>Unsatisfactory Specimens</b>	1	1.5%
WW Hastings Indian Hospital	Satisfactory Specimens	70	97.2%
	<b>Unsatisfactory Specimens</b>	2	2.8%

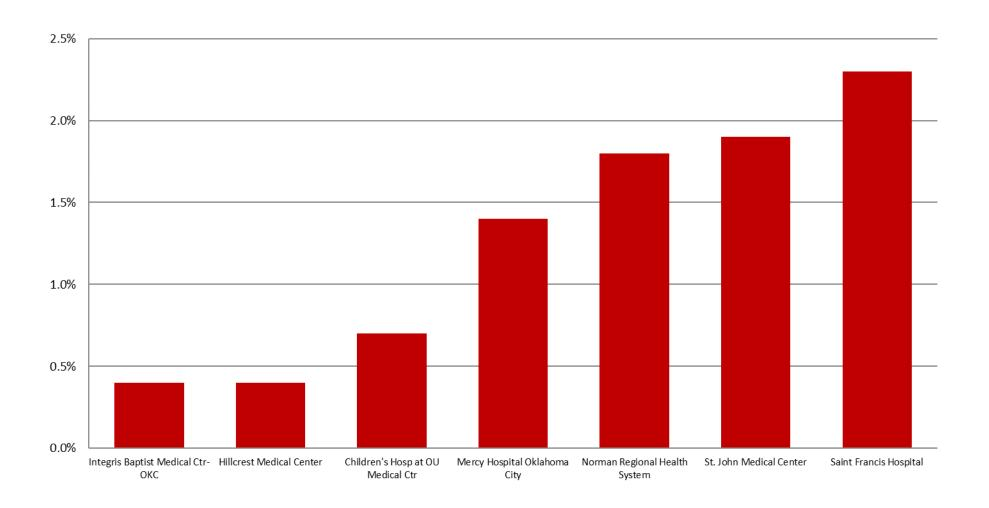
#### SEPT 2020: Unsatisfactory Specimen Report Medium Volume Hospitals (731-2499 Specimens per Year)



# SEPT 2020: Unsatisfactory Specimen Report High Volume Hospitals (2500 or More Specimens per Year)

		N	%
Children's Hosp at OU Medical Ctr	Satisfactory Specimens	454	99.3%
	<b>Unsatisfactory Specimens</b>	3	0.7%
Hillcrest Medical Center	Satisfactory Specimens	247	99.6%
	<b>Unsatisfactory Specimens</b>	1	0.4%
Integris Baptist Medical Ctr-OKC	Satisfactory Specimens	284	99.6%
	<b>Unsatisfactory Specimens</b>	1	0.4%
Mercy Hospital Oklahoma City	Satisfactory Specimens	344	98.6%
	<b>Unsatisfactory Specimens</b>	5	1.4%
Norman Regional Health System	Satisfactory Specimens	215	98.2%
	<b>Unsatisfactory Specimens</b>	4	1.8%
Saint Francis Hospital	Satisfactory Specimens	508	97.7%
	<b>Unsatisfactory Specimens</b>	12	2.3%
St. John Medical Center	Satisfactory Specimens	257	98.1%
	<b>Unsatisfactory Specimens</b>	5	1.9%

### SEPT 2020: Unsatisfactory Specimen Report High Volume Hospitals (2500 or More Specimens per Year)



■ Specimens Unsatisfactory