Regular Meeting of the Oklahoma State Board of Health Tuesday, January 14, 2020, 1:00 PM

Posted at www.health.ok.gov
AVEDIS Foundation
1500 E. Independence Street
Shawnee, OK 74804

AGENDA

I.	Call to Order, Roll Call, and confirmation of a Quorum
II.	Review, discussion and approval of Minutes for August 13, 2019 Regular Meeting
III.	Commissioner Report – Gary Cox, J.D., Commissioner Update and Possible Discussion on Agency Efficiencies, Effectiveness and Partnerships
IV.	Regulation, Prevention and Preparedness – Rocky McElvany, Deputy Commissioner Program Overview and Update on Recent Activities
V.	Community Health Services – Keith Reed, Deputy Commissioner Program Overview and Update on Recent Activities
VI.	Operations – Kim Bailey, Chief Operating Officer Program Overview and Update on Recent Activities
VII.	Policy and Communications – Jackie Shawnee, Chief of Staff a) Program Overview and Update on Recent Activities b) Legislative and Policy Update – Ashley Scott, Legislative Liaison
VIII.	OSDH Financial Presentation - Gloria Hudson, Chief Financial Officer Update on November 2019 Financial Statements
IX.	President's Report – Tim Starkey Assign Members to Nominating Committee
X.	Adjournment

2 3 4

1

STATE BOARD OF HEALTH OKLAHOMA STATE DEPARTMENT OF HEALTH 1000 NE 10th Street, 11th Floor, Room 1102

Oklahoma City, Oklahoma 73117

5 6

August 13, 2019

7 8

9

10

CALL TO ORDER, ROLL CALL, AND CONFIRMATION OF A QUORUM

Timothy Starkey, President of the Oklahoma State Board of Health, called the regular meeting of the Oklahoma State Board of Health to order on Tuesday, August 13, 2019 at 1:01 p.m. The final agenda was posted at 11:55 a.m. on the OSDH website on August 12, 2019, and at 11:50 a.m. at the building entrance on August 12, 2019.

11 12 13

Members in Attendance: Jenny Alexopulos, D.O.; Edward A. Legako, M.D.; Ronald D. Osterhout; Becky Payton; Chuck Skillings; Timothy E. Starkey, M.B.A.

14 15 16

Absent: Terry R. Gerard II, D.O.; Charles W. Grim, D.D.S.; R. Murali Krishna, M.D.

17 18

19

20

21

22

23

24

25

26

29

Central Staff Present: Tom Bates, Interim Commissioner; Brian Downs, Chief of Staff; Buffy Heater, Chief Data. Public Policy & Promotion Officer; Gloria Hudson, Chief Financial Officer; Kim Heaton, Deputy Legal Counsel; Tina Johnson, Deputy Commissioner, Family Health Services; Terry Bryce, Assistant Deputy Commissioner, Family Health Services; Dr. Edd Rhoades, Chief Medical Officer; Laurence Burnsed, Interim Deputy Commissioner/State Epidemiologist, Prevention and Preparedness Services; Tracy Wendling, Director, Injury Prevention Service; Keith Reed, Deputy Commissioner, Community Health Services; Rocky McElvany, Deputy Commissioner, Protective Health Services; James Joslin, Assistant Deputy Commissioner, Protective Health Services; Dana Northrup, Director, Grants Administration and Federal Compliance; Danielle Dill, Manager of External Partnerships, Office of Minority Health and Health Equity; Floritta Pope, Minority Health and Equity Coordinator, Office of Minority Health and Health Equity; Travis Kirkpatrick, Director, Office of Accountability Systems; Audie Hamman, Director, Internal Audit; Luvetta Abdullah, Protective Health Services; Ashley Scott,

27 28

Legislative Liaison; Tony Sellars, Director, Office of Communications; Kassy French, Secretary, Commissioner's

30

Office; and Diane Hanley, Executive Assistant, Commissioner's Office.

31 32 33

Visitors in attendance: Gary Cox, Executive Director, Oklahoma City-County Health Department; Jackie Shawnee, Chief of Staff, Oklahoma City-County Health Department; Chase Bowker, Legislative Aide, Policy, Governor's Office; and Tyler Talley, eCapitol.

34 35 36

37

38

REVIEW, DISCUSSION AND APPROVAL OF MINUTES

Mr. Starkey directed attention toward approval of the minutes for the April 9, 2019 regular meeting.

Mr. Osterhout moved Board approval of the April 9, 2019 regular meeting minutes as presented. Second Mr. Skillings. Motion Carried.

39

40 41

AYE: Alexopulos, Legako, Osterhout, Payton, Skillings, Starkey ABSENT: Gerard, Grim, Krishna

42 43 44

45

46

47 48

CONSIDERATION, POSSIBLE ACTION AND VOTE ON PROPOSED 2020 BOARD OF HEALTH REGULAR MEETING SCHEDULE.

Mr. Starkey presented the proposed 2020 Board of Health regular meeting schedule. The quarterly meetings will begin at 1:00pm. The location will be at the Oklahoma State Department of Health (OSDH), 1000 NE 10th Street, Oklahoma City, Oklahoma. Dates are the following:

49

Tuesday, January 14, 2020

Tuesday, October 6, 2020

50 Tuesday, April 14, 2020 51 Tuesday, August 11, 2020

52

53 54

55

Mrs. Payton moved Board approval of the 2020 Board of Health regular meeting schedule as presented. Second Mr. Osterhout. Motion Carried.

AYE: Alexopulos, Legako, Osterhout, Payton, Skillings, Starkey

1 2

3 4 5

6

7

8

9

10

11

12

13

14

15

16

ABSENT: Gerard, Grim, Krishna

OSDH FINANCIAL PRESENTATION

Ms. Gloria Hudson, Chief Financial Officer, provided an overview of the SFY 2019 financial statements as of June 30, 2019. Currently, the agency's total revenues are running under budget by 8% and total expenditures are running under budget by 32%. Based on revenue and expenditure projections through the year end, the OSDH is expected to end the year with a positive \$44.1 million. She reviewed the Statement of Cash Flows which indicated the OSDH has a cash balance of \$102.9 million; however \$57.6 million are in restricted funds and \$45.3 are in unrestricted funds. Ms. Hudson also detailed the approved SFY20 budget and reported that pursuant to House Bill 2735 the agency's state appropriations were increased by \$5,894,012. She displayed a graph indicating how the appropriations will be disbursed across the agency and identified where the increased appropriations will be utilized as well as SFY20 expenditures. Ms. Hudson was happy to report that Ernst and Young will be assisting the agency with its migration to a new financial system. The new system will hopefully be operational by March

See Attachment A

17 18 19

20

21

22

23

24

25

26

27

28

29

GRANT ADMINISTRATION AND FEDERAL COMPLIANCE

Mrs. Dana Northrup, Director, Grant Administration and Federal Compliance, stated that currently OSDH has approximately 48 active grants and 12 new grant requests submitted. She is working to ensure the OSDH is maximizing all federal dollars available. She has convened a team, including OSDH staff from different program areas such as finance, human resources, procurement, communications, and information technology, who are reviewing the grant process and identifying any challenges and making changes, if necessary. Ultimately, the plan is to create a grant handbook to ensure the steps and processes are clear and concise. Right now, the grant approval process is taking approximately 2 to $2\frac{1}{2}$ weeks. The goal is to get that down to 1 week. Mrs. Northrup is also looking to increase communication with both the Oklahoma City-County Health Department and the Tulsa City-County Health Department to build collaboration. In the future, there will be a new grant site on the agency intranet where all grants and grant documents will be located and accessible to all employees.

30 31 32

33

34 35

36

37

HEALTH EQUITY PLAN

Mrs. Danielle Dill, Manager of External Partnerships, Office of Minority Health and Health Equity, noted how this area has been reorganized and realigned over the last year and will place more emphasis on health equity than in the past. The new mission is "Health for All" and new goals will focus on advancing health equity, eliminating health disparities, increasing cultural competency and strengthening health system infrastructure. The Office of Minority Health and Health Equity provides a variety of interpretation & translation services to both internal and external customers for central office and the county health departments across the state.

38 39 40

41

42

43

44

45

46

47

48

Mrs. Floritta Pope, Minority Health and Equity Coordinator, Office of Minority Health and Health Equity, talked further about health equity and defined it as everyone, regardless of location, religion, race, ethnicity, sexual orientation, or gender, having the opportunity to reach their highest level of health. She explained it is important because it focuses on the needs of groups, who have historically been marginalized, and works to reduce and eliminate health disparities so everyone has the opportunity to improve their health. Currently, Oklahoma does not have a health equity plan. On June 25, 2019 a collaborative meeting was held to begin looking at other state's health equity plans. Attendees included partners from the medical industry, academia and the local community. This group will continue to meet quarterly to provide guidance and identify resources as they work to put together a health equity plan for Oklahoma. See Attachment B

49 50 51

52

53

54 55

OPIOID/POLYSUBSTANCE UPDATE

Dr. Tracy Wendling, Director, Injury Prevention Service (IPS), provided an update for the Overdose Surveillance and Prevention Program. She discussed the Fatal Unintentional Poisoning Surveillance System which was created after an IPS study, conducted from 1994 to 2006, recognized an increasing trend in unintentional medication-related overdose deaths in conjunction with an increase in opioid sales. From 20002015, 91-99% of opioid overdose deaths have almost exclusively involved prescription opioids. As IPS finalizes 2018 data, steady declines of prescription opioid overdose deaths, as well as opioid prescribing, continue. However, drug overdose remains the leading cause of injury-related death in ages 25-64. As opioid overdose deaths are decreasing, data from the National Vital Statistics System show that Oklahoma is one of two states, Hawaii being the other, where the number of psychostimulant overdose deaths is higher than opioid deaths. Unfortunately, the decline in prescription opioid deaths (43%) has been offset by a dramatic increase in methamphetamine overdose (600%) deaths (2007-2017). Dr. Wendling revealed, at the county level, the eastern part of the state has the highest overall unintentional poisoning deaths. IPS has federal funding dedicated to addressing drug overdose surveillance and prevention. Over the past 15 years, IPS has implemented a wide variety of programs and strategies to address unintentional poisoning and in particular opioid-related overdose. The Oklahoma Prescription Monitoring Program (PMP) is an electronic database, housed at the Bureau of Narcotics that tracks controlled substance prescriptions dispensed in the state. IPS facilitated a workgroup of experts to develop the Oklahoma Opioid Prescribing Guidelines to improve communications between physicians and patients about the risks associated with opioids and pain management. Moving forward, IPS will continue to focus on drug overdose surveillance, data linkages using PMP and health outcomes data, provider education on substance use disorder, pain management best practices, and public education.

See Attachment C

18 19 20

21

22

23

24

25

26

27

28

29

30

31 32

33

34 35

36

37

38

39

1 2

3

4

5

6

7

8

9

10 11

12

13

14

15

16

17

PREVENTION & PREPAREDNESS SERVICES PRESENTATION

Mr. Laurence Burnsed, Deputy Commissioner/State Epidemiologist, Prevention & Preparedness Services, cited a recent travel related measles case in Oklahoma that resulted in three secondary cases. First, Mr. Burnsed explained the measles investigation process and response efforts are a team approach involving multiple programs within OSDH and several external partners as well. Once the initial diagnosis of measles was confirmed, interviews were conducted to identify personal contacts of the patient and persons that may have been exposed in a public setting. If an individual is symptomatic, then control measures are implemented to protect the public. In this particular case, several public places were involved and resulted in several public notifications going out advising the community on those particular locations. In all, approximately 312 interviews were conducted resulting in about 268 individuals identified who could have been exposed. The three secondary measles cases were identified early in the investigation and those individuals had movement restrictions and there were no further exposures from those cases. Next, Mr. Burnsed mentioned that Oklahoma is number one in the nation as far as prevalence of chronic hepatitis C. As a result, Oklahoma is one of twenty states that has received grant funds to work on a hepatitis C elimination plan. The team assembled to develop the elimination plan includes staff from the OSDH, the Oklahoma Health Care Authority, Oklahoma Department of Corrections, and the Cherokee Nation. Finally, he shared the news that the OSDH Public Health Laboratory was one of the first public health labs in the region to transition to whole genome sequencing (WGS). This technology will be particularly helpful in detecting outbreaks and clusters, such as E.coli or salmonella, and will enable the lab to compare isolates nationally to help find a genetic connection or common source.

See Attachment D

40 41 42

43

44

45

46

47 48

49

50

51

52

INTERIM COMMISSIONER'S REPORT

Mr. Tom Bates, Interim Commissioner, highlighted the everyday heroes that work in our county health departments across the state. He said county staff did an outstanding job assisting with the measles case that resulted in a very good outcome. While the measles investigation was occurring, there was massive flooding in other parts of the state where the OSDH emergency response staff were deployed to support emergency operation centers across eastern Oklahoma. He recognized the emergency response team who worked long hours over the holiday weekend to provide assistance and ensure residents were safe. Mr. Bates also shared a photograph of an OSDH county health department employee who weathered the storms and traveled to work via a canoe due to local flood waters. In addition, he introduced Travis Kirkpatrick, the new Director for the Office of Accountability Systems. And finally, he recognized and thanked Dr. Edd Rhoades, who will be retiring at the end of this year, for his 40 plus years of dedicated public service.

53 See Attachment E

54 55

ADJOURNMENT

DRAFT

OKLAHOMA STATE BOARD OF HEALTH MINUTES

Mrs. Payton moved Board approval to Adjourn. Second Osterhout. Motion Carried.

AYE: Legako, Osterhout, Payton, Skillings, Starkey
ABSENT: Alexopulos, Gerard, Grim, Krishna

The meeting adjourned at 2:42 p.m.

Approved

Approved

12 Timothy E. Starkey, M.B.A.

13 President, Oklahoma State Board of Health

14 January 14, 2020

Oklahoma State Department of Health State Fiscal Year 2019 Financial Update State Fiscal Year 2020 Budget Update

Chief Financial Officer
August 13, 2019



Oklahoma State Department of Health Statement of Revenues and Expenditures SFY 19, For the Fiscal Year Ended June 30, 2019

	Annual	YTD	YTD		
Description	Budget	Budget	Actuals	Variance	%
Revenues:					
State Appropriations	\$ 51,174,700	\$ 51,174,700	\$ 51,174,700	\$ -	0%
Licenses, Certificates and Fees	35,755,435	35,755,435	56,437,268	20,681,833	58%
Genetic Counseling License Revenue	25,000	25,000	22,900	(2,100)	-8%
Hotel & Restaurant License	6,064,470	6,064,470	8,175,824	2,111,355	35%
Physicians Laboratory Fee	2,300,043	2,300,043	3,297,243	997,200	43%
Public Health Special Fund-Other	2,853,684	2,853,684	3,064,739	211,054	7%
Home Health Care Revolving Fund	150,000	150,000	252,105	102,105	68%
Ok Natnl Background Check Revolving Fund	1,250,000	1,250,000	1,370,133	120,133	10%
Trauma Care Assistance Revolving Fund	6,639,785	6,639,785	8,509,230	1,869,445	28%
Birth & Death Certificates	6,868,020	6,868,020	7,174,372	306,352	4%
OMMA	9,400,233	9,400,233	24,389,480	14,989,246	159%
OK State Athletic Commission Revolving Fund	204,200	204,200	181,242	(22,958)	-11%
Tobacco Tax	15,499,550	15,499,550	13,654,437	(1,845,113)	-12%
Cigarette Tax	11,063,773	11,063,773	8,049,663	(3,014,109)	-27%
Tobacco Products Tax	2,588,399	2,588,399	2,728,087	139,688	5%
Tribal Compact InLieu Tax Pmts	1,847,378	1,847,378	2,876,686	1,029,308	56%
WIC Rebate Program	55,000,000	55,000,000	36,165,622	(18,834,378)	-34%
Federal Funds	158,121,111	158,121,111	130,137,542	(27,983,569)	-18%
Ryan White	30,144,242	30,144,242	20,711,986	(9,432,256)	-31%
Other	127,976,869	127,976,869	109,425,556	(18,551,313)	-14%
FY 18 Cash Utilization	22,558,742	22,558,742	22,558,742	-	0%
Reimbursement for Personnel Services	32,097,724	32,097,724	27,741,062	(4,356,662)	-14%
Other	20,981,472	20,981,472	20,965,790	(15,683)	0%
otal Revenue	\$ 391,188,734	\$ 391,188,734	\$ 358,835,163	\$ (32,353,572)	-8%



Oklahoma State Department of Health Statement of Revenues and Expenditures-Continued SFY 19, For the Fiscal Year Ended June 30, 2019

	Annual	YTD	YTD		
Description	Budget	Budget	Actuals	Variance	%
Expenditures:					
Payroll	\$ 143,425,197	\$ 143,425,197	\$ 121,298,099	\$ 22,127,099	-15%
Travel	2,581,973	2,581,973	1,407,872	1,174,101	-45%
Other Professional Services	64,330,774	64,330,774	30,490,069	33,840,704	-53%
Telecommunications/Printing Services	12,345,877	12,345,877	3,531,953	8,813,925	-71%
Rent	4,588,801	4,588,801	3,245,200	1,343,601	-29%
Maintenance and Repair	4,706,029	4,706,029	1,848,069	2,857,960	-61%
Laboratory & Medical Supplies and Materials	20,516,754	20,516,754	10,501,887	10,014,867	-49%
Office/Safety Supplies	2,096,091	2,096,091	699,925	1,396,166	-67%
WIC Program	57,795,899	57,795,899	44,743,753	13,052,146	-23%
Program Reimbursements	41,544,063	41,544,063	28,163,752	13,380,311	-32%
Payments- Health & Social Services	34,000,259	34,000,259	18,112,242	15,888,017	-47%
Miscellaneous	3,257,018	3,257,018	763,518	2,493,500	-77%
Total Expenditures	\$ 391,188,734	\$ 391,188,734	\$ 264,806,339	\$ 126,382,395	-32%
Revenues Over/(Under) Expense	\$ (0)	\$ 0	\$ 94,028,824		



Oklahoma State Department of Health Forecasted SFY 19 Collections by Fund For the Fiscal Year Ended June 30, 2019

French	Fund Description	CEV4	O Commont DM/D		Callagtians	Favorated Callactions	c	value //Defieit\
Fund	Fund Description	_	9 Current BWP	Φ.	Collections	Forecasted Collections	Sui	
	GRF Duties	\$	51,174,700		51,174,700			\$ -
	Genetic Counseling Licen. Rev		25,000		22,900	<i>'</i>		300
	Tobacco Prevntn & Cessatn Fnd		1,230,595		1,103,908			(126,687)
	Public Health Special Fund		72,859,902		84,147,199			19,082,812
	Nursing Facility Adm Penalties		23,551		7,717			(15,834)
	Home Health Care Revolving Fd		151,000		252,605	,		154,180
	OK Natl Background Check Revol		1,250,000		1,370,133	131,711		251,844
	Civil Monetary Penalty Revl Fd		1,575,000		1,540,084	-		(34,916)
	Oklahoma Organ Donor Education		145,000		101,569	-		(43,431)
	Breast Cancer Act Revolving Fd		15,000		15,362			362
22600	OK Sports Eye Safety Prog Revl		150		2	-		(148)
23300	OK Pre Birth Def, Pre Birth &		160		60	-		(100)
23500	Oklahoma Lupus Revolving Fund		165		4	-		(161)
23600	Trauma Care Assistance Revolv		24,323,613		23,201,239	2,455.		(1,119,919)
24200	Pancreatic Can Res Lic Plt Rev		1,500		1,560	-		60
24800	OMMA Tax Collections		-		4,648,134	-		4,648,134
26500	Child Abuse Prevention Fund		47,145		43,010	2,725		(1,410)
26700	EMP Death Benefit Revolv Fund		2,800		2,680	_		(120)
26800	OK Emerg Resp Syst Stab & Im		1,787,765		1,426,514	-		(361,251)
28400	Dental Loan Repayment Revolvin		501,668		462,721	-		(38,947)
29500	OK State Ath Comm Revolving Fd		204,200		181,242	23,846		889
34000	CMIA Programs Disbursing Fund		55,000,000		36,165,622	4,067,614		(14,766,764)
40000	Federal Funds		128,166,837		109,695,470	1,334,319		(17,137,048)
41000	Federal Funds - Ryan White		8,438,135		1,495,841	3,027		(6,939,268)
41100	Federal Funds - Ryan White		21,706,107		19,216,145	10,492		(2,479,470)
	SFY 18 Cash Utilization		22,558,742		22,558,742	-		-
Total OSDH		\$	391,188,734	\$	358,835,163	\$ 13,426,679	\$	(18,926,893
Total Collections	Forecasted through Year End						\$	372,261,842



Oklahoma State Department of Health Forecasted SFY 19 Expenditures by Fund For the Fiscal Year Ended June 30, 2019

Fund	Division Description	S	FY19 Budget	Expenditures	Encumbrances	Forecasted Expenditures	Sui	rplus/(Deficit)
199	2019 State Appropriations	\$	51,174,700	\$ 38,308,404	\$ 6,940,584	\$ 785,785		5,139,927
203	Genetic Counseling Licensure Revolving Fund Tobacco Prevention and Cessation Revolving		16,380	9,061	1,302	157		5,859
204	Fund		2,366,056	650,954	274,654	1,917		1,483,530
207	Alternatives-to-Abortion Services Revolving Fund		17,951	-	_	-		17,951
210	Public Health Special Fund		77,376,852	52,883,553	7,069,234	854,454		16,569,611
212	Home Health Care Revolving Fund		177,488	103,548	43	1,890		72,007
216	National Background Check		2,350,188	1,340,807	196,316	5,844		807,221
220	Civil Monetary Penalty		6,586,173	2,235,869	816,013	1,400		3,532,891
222	Organ Donor Awareness Fund		130,000	88,994	1,006	-		40,000
225	Breast Cancer Act Revolving Fund		130,094	19,251	967	315		109,561
228	Oklahoma Leukemia and Lymphoma Revolving Fund		50,000	_	_	_		50,000
236	Trauma Care Assistance Revolving Fund		22,972,415	18,248,799	275,973	3,766,906		680,737
265	Child Abuse Prevention Revolving Fund		120,000	28,361	15,679	-		75,960
267	EMT Death Benefit Revolving Fund		20,000	5,000	-	_		15,000
268	Rural EMS Revolving Fund		1,787,765	1,510,348	228,165	_		49,252
284	Dental Loan Repayment Revolving Fund		501,668	397,929	_	34,000		69,739
295	Oklahoma Athletic Commission Revolving Fund		239,257	203,625	3,997	3,288		28,347
340	CMIA - WIC FOOD		55,395,899	42,731,991	_	4,067,614		8,596,294
400	Federal Fund		139,631,695	92,020,702	26,117,003	1,334,319		20,159,670
410	Ryan White Grant		8,438,047	1,250,960	2,141,109	3,027		5,042,951
411	Ryan White Rebate		21,706,107	12,768,183	8,374,369	10,492		553,064
Total OSDH		\$	391,188,734	264,806,339	\$ <u>52,456,416</u>	\$ 10,871,408	\$	63,054,5711
Total Expend	itures Forecasted Through the Year End						\$	328,134,164



Oklahoma State Department of Health Statement of Cash Flows For the Fiscal Year Ended June 30, 2019

Fund	Description	Balance at 7/1/18	Revenue	Expenditures	Transfers	Ending Balance
202	Kidney Health Revolving Fund	\$ 1	\$ -	\$ -	\$ -	\$ 1
203	Genetic Counseling Licen. Rev	43,919	22,900	(9,147)		57,672
204	Tobacco Prevntn & Cessatn Fnd	1,211,904	1,103,908	(897,817)		1,417,994
207	Alternatives to Abortion Servi	22,952	-			22,952
210	Public Health Special Fund	6,146,963	81,654,126	(58,517,668)	(3,021,101)	26,262,320
211	Nursing Facil Adm Penalty	80,142	7,717	(0)	-	87,859
212	Home Health Care Revolving Fd	719,417	252,605	(103,551)	-	868,471
216	Ok Natl Background Check Revol	1,414,417	1,370,133	(1,350,048)	-	1,434,502
220	Civil Monetary Penalty Revl Fd	6,835,806	1,540,084	(2,503,522)		5,872,368
222	Oklahoma Organ Donor Education	114,724	101,569	(86,901)		129,392
225	Breast Cancer Act Revolving Fd	131,698	15,362	(19,251)	-	127,809
226	Ok Sports Eye Safety Prog Revl	5,040	2	-		5,042
228	OK Leukemia and Lymphoma	63,443	-	<u>.</u>		63,443
229	MS Society Revolving Fund	163				163
233	OK Prev Birth Def, Pre Birth &	2,265	60			2,325
235	Oklahoma Lupus Revolving Fund	12,591	4			12,595
236	Trauma Care Assistance Revolv	4,389,993	22,503,473	(21,942,020)		4,951,446
242	Pancreatic Can Res Lic Plt Rev	12,837	1,560	280		14,677
248	Oklahoma Medical Marijuana		4,648,134			4,648,134

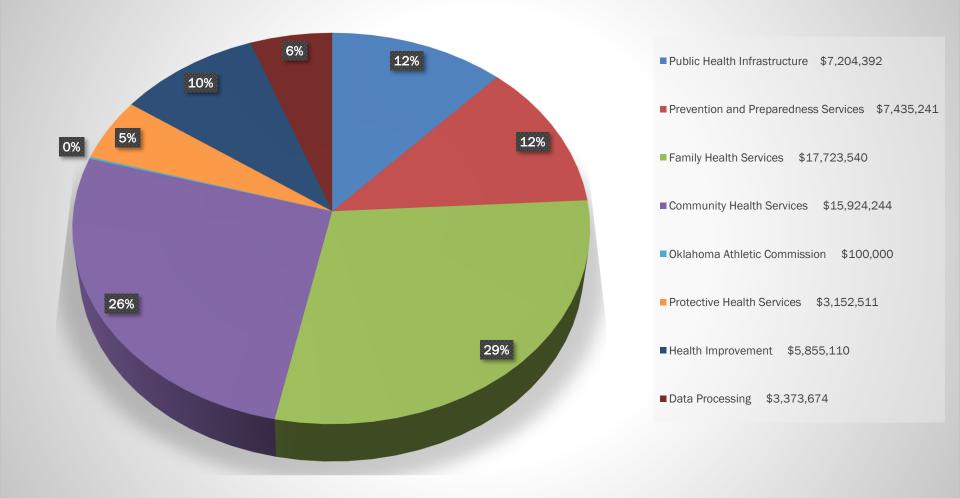


Oklahoma State Department of Health Statement of Cash Flows- Continued For the Fiscal Year Ended June 30, 2019

250	Regional Guidance Centers	12	-			12
265	Child Abuse Prevention Fund	146,430	43,010	(27,112)		162,328
267	EMP Death Benefit Revolv Fund	147,757	2,680	(5,000)		145,437
268	Okla Emerg Resp Syst Stab & Im	3,082,797	1,426,514	(1,690,948)		2,818,363
284	Dental Loan Repayment Revolvin	379,277	462,721	(445,838)		396,161
285	OK Ins Disaster & Emer Med Rev	1,657	-			1,657
290	Ok Safe Kids Asso Rev Fund	860	-	-		860
295	Ok State Ath Comm Revolving Fd	312,242	181,242	(228,526)		264,959
340	CMIA Programs Disbursing Fund	395,900	26,515,840	(45,633,118)	19,407,438	686,060
400	Federal Funds	14,803,145	109,547,924	(101,314,254)	(143,024)	22,893,791
410	Ryan White Funds	-	1,255,467	(1,255,429)		38
411	Ryan White Drug Rebate Fund		14,105,289	(12,755,339)		1,349,950
490	American Recov. & Reinv. Act	156,461	-	-	-	156,461
700	WIC REBATE		19,264,413	-	(19,264,413)	-
Total Other	Funds	\$ 40,634,813	\$ 286,026,739	\$ (248,785,209)	\$ (3,021,101)	\$ 74,855,242
	State Appropriation 197	10,509,464	_	(1,152,209)	(9,357,255)	0
	State Appropriation 198	17,110,507	_	(3,027,452)	(13,921,644)	161,411
	State Appropriation 199	-	_	(38,285,097)	51,174,700	12,889,603
	Fund 994 Payroll corrections	38,412	_	7,012	_	45,425
	Fund 79901- Clearing Account	3,450,172	5,930,835	(451,854)	_	8,929,153
	Fund 79902-Clearing Account OMMA		5,986,304	-		5,986,304
		\$ 31,108,556	\$ 11,917,139	\$ (42,909,600)	\$ 27,895,801	\$ 28,011,896
Restricted Fu	unds					\$ (57,567,500)
Ending Balar	nce	\$ 71,743,369	\$ 297,943,877	\$ (291,694,809)	\$ 24,874,700	\$ 45,299,638



SFY20 Appropriation Budget by Division



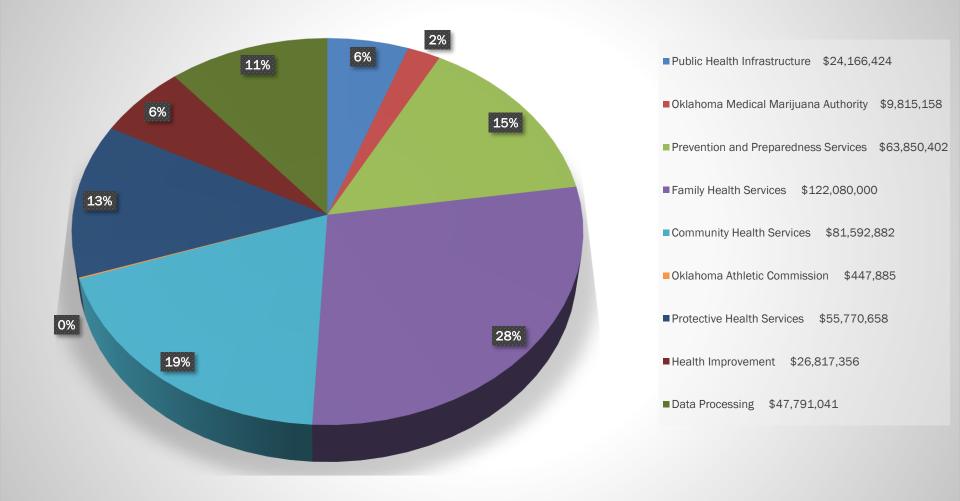


SFY 20 Increased Appropriation Breakout

Pursuant to House Bill 2735			
State Appropriation Budget	SFY 19	SFY 20	Increase
	\$ 54,874,700	\$ 60,768,712	\$ 5,894,012
County Health Department Funding			\$ 780,000
Immunizations			\$ 758,247
Infectious Disease Prevention			\$ 830,000
Childhood Lead Screening			\$ 260,000
OK Athletic Commission			\$ 100,000
Choosing Childbirth Grant			\$ 2,000,000
FQHC Access to Care Disbursements			\$ 1,900,000
Total Line Item			\$ 6,628,247
Total Line Item Over Appropriation			\$ (734,235)



SFY20 Expenditure Budget by Division





Functional Division by Service Area

Prevention and Preparedness

- Emergency Preparedness and Response
- Public Health Laboratory
- HIV/STD
- Acute Disease

Protective Health Services

- Consumer Health
- Long Term Care
- Medical Facilities
- Injury Prevention
- Health Resources Development

Health Improvement

- Center for Chronic Disease Prevention & Health Promotion
- OMMA

Community Health Services

- County Health Departments
- Immunizations

Family Health Services

- Dental Health
- Nursing Service
- Screening and Special Services
- Records Evaluation and Support
- Maternal and Child Health
- Family Guidance and Support
- WIC
- SoonerStart

Public Health Infrastructure

- Commissioner's Office
- Vital Records
- Finance
- Communications
- Building Management
- Legal
- Governmental & Regulatory Affairs
- Human Resources
- Data Processing

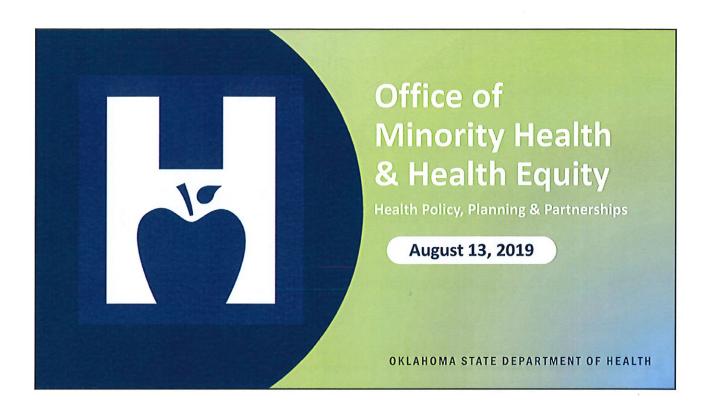
Oklahoma Athletic Commission

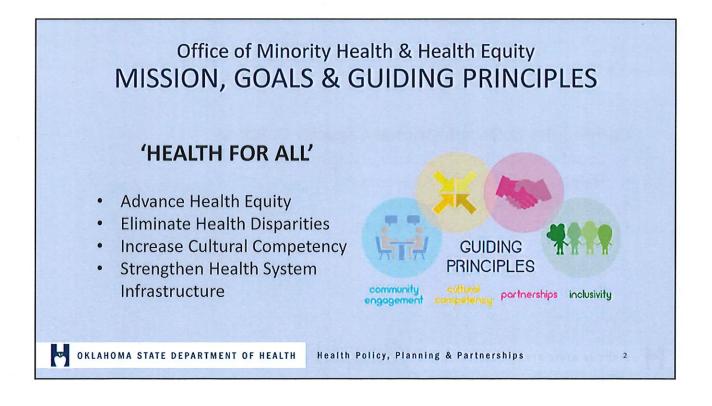


SFY 20 Increased Expenditure Budget Breakout

Expenditure Budget	SFY 19	SFY 20	Increase
	\$ 391,188,734	\$ 432,331,806	\$ 41,143,072
Increased Line Item Appropriation			\$ 6,628,247
Financial System			\$ 2,000,000
Mandated Employee Pay Raise			\$ 2,401,992
Pathfinder/Defined Benefit Costs			\$ 1,000,000
Online Application System			\$ 2,500,000
Health Information Exchange			\$ 20,000,000
OMMA Cost Increase			\$ 2,506,904
OMES Contract Increase			\$ 5,000,000
Travel Expense/Admin Cost Decrease			\$ (894,071)
			\$ 41,143,072







Office of Minority Health & Health Equity PROGRAMS & SERVICES

Interpretation & Translation Services

- Bilingual Staff
- Language Identification Cards, Posters & Brochures
- 24/7 Telephone Interpretation Services (over 240 languages)
- On-site Interpretation
- Document Translation
- Sign Language Interpretation



Health Policy, Planning & Partnerships

Office of Minority Health & Health Equity PROGRAMS & SERVICES

Community & Organizational Capacity Building

- Coordinating Alliances & Partnerships
- Trainings, Education & Awareness
- Consultation & Expert Advice
- Information, Resources & Referral



OKLAHOMA STATE DEPARTMENT OF HEALTH

Office of Minority Health & Health Equity **TEAM MEMBERS**

- Danielle Dill, External Partnerships Manager
- Floritta Pope, Program Coordinator
- Blanca Valera, Interpreter / Translator
- Victor Vargas, Interpreter / Translator









Hiring anticipated for two additional staff



OKLAHOMA STATE DEPARTMENT OF HEALTH

Health Policy, Planning & Partnerships


Office of Minority Health & Health Equity WHAT IS HEALTH EQUITY?

- The American Public Health Association defines health equity as everyone having the opportunity to attain their highest level of health.
- The Center for Disease Control and Prevention (CDC) says that health equity is achieved when every person has the opportunity to "attain his or her full health potential" and no one is "disadvantaged from achieving this potential because of social position or other socially determined circumstances."
- Robert Wood Johnson Foundation (RWJF) provides the following definition: "Health equity means that everyone has a fair and just opportunity to be healthier. This requires removing obstacles to health such as poverty, discrimination and their consequences, including powerlessness and lack of access to good jobs with fair pay, quality education and housing, safe environments and health care."
- Healthy People 2020 defines health equity as the "attainment of the highest level of health for all people."





OKLAHOMA STATE DEPARTMENT OF HEALTH



Office of Minority Health & Health Equity WHY IS HEALTH EQUITY IMPORTANT?

- Puts focus on excluded or marginalized groups.
- Eliminates the unfair individual and institutional social conditions that give rise to inequities.
- Evaluate and monitor efforts using short and long-term measures.
- Engages those most affected by disparities in the identification, design, implementation, and evaluation of promising solutions.



Oklahoma State Department of Health's State Health Equity Plan

The Journey To Advance Health Equity



OKLAHOMA STATE DEPARTMENT OF HEALTH | CREATING A STATE OF HEALTH

Office of Minority Health & Health Equity STATE PLAN FRAMEWORK

- Social Conditions
 - Unfair treatment because of race, gender, class, sexual orientation, etc.
- Environmental Conditions
 - Lower income neighborhoods tend to be poor in social, economic and physical conditions
- Health Behaviors
 - Smoking, poor nutrition and lack of exercise can lead to poor health
- Mortality
 - · Social status, education, where you live, and health behaviors all affect life expectancy

SOURCE: Framework adapted by HEI from the Bay Area Regional Health Inequities (BARHII) Framework



OKLAHOMA STATE DEPARTMENT OF HEALTH

Office of Minority Health & Health Equity EXAMPLE PARTNERSHIPS

University of Oklahoma
Oklahoma City County Health Department
Ok Interfaith Alliance
Oklahoma Department of Mental Health & Substance
Abuse Services
Oklahoma Health Care Authority
Oklahoma Blood Institute
Absentee Shawnee Tribal Health System
YMCA OKC
Oklahoma Family Supporters of Sickle Cell Disease
Blue Cross Blue Shield of Oklahoma
Pittsburg County Health Department

OKC Black Chamber of Commerce
Community Health Center, Inc.
Tulsa Health Department
Building Healthy Military Communities
OK Healthy Aging Initiative
Opportunities Industrialization Center of Oklahoma
Garfield County Micronesian Coalition
Edward Grimes Attorney at Law
EB Consulting OKC
Complete Care Home Health
Cleveland County Health Department
Preparing for a Lifetime ®



OKLAHOMA STATE DEPARTMENT OF HEALTH

Health Policy, Planning & Partnerships

11

Office of Minority Health & Health Equity CONTACT INFORMATION

OFFICE OF MINORITY HEALTH AND HEALTH EQUITY

(405) 271-1337 or email: MinorityHealth@health.ok.gov

Oklahoma State Department of Health

1000 Northeast 10th Street


Oklahoma City, OK 73117

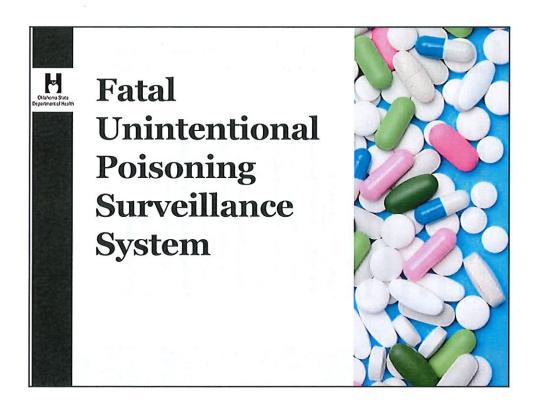


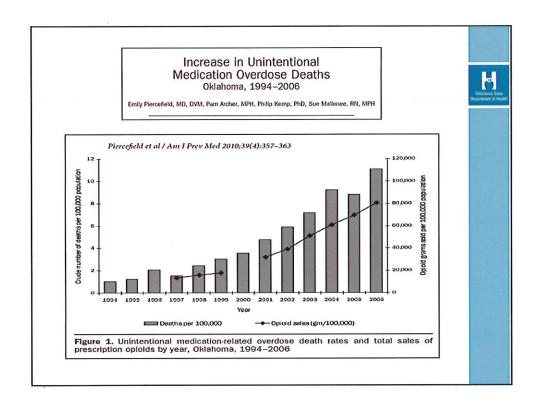
OKLAHOMA STATE DEPARTMENT OF HEALTH

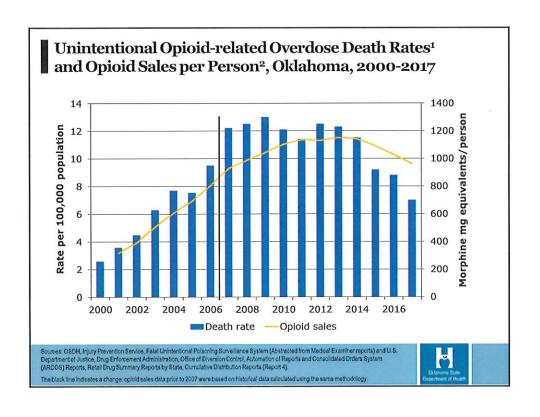
Health Policy, Planning & Partnerships

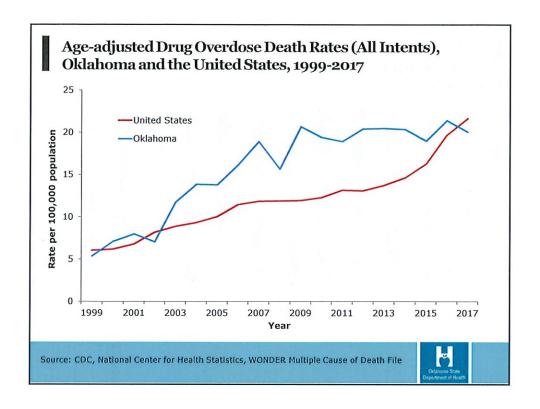
12

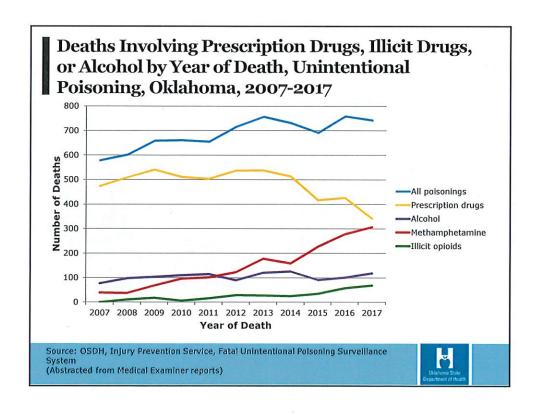


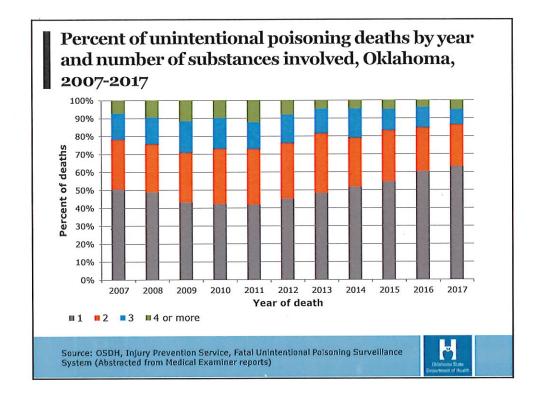


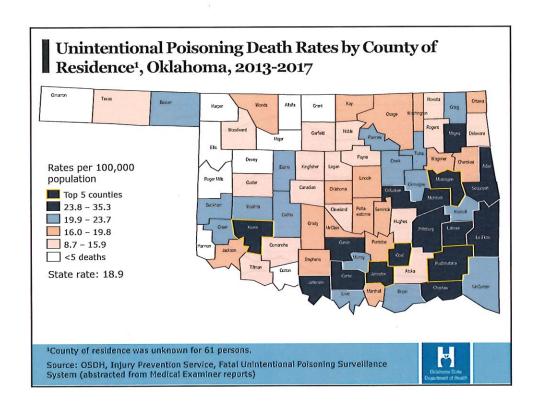


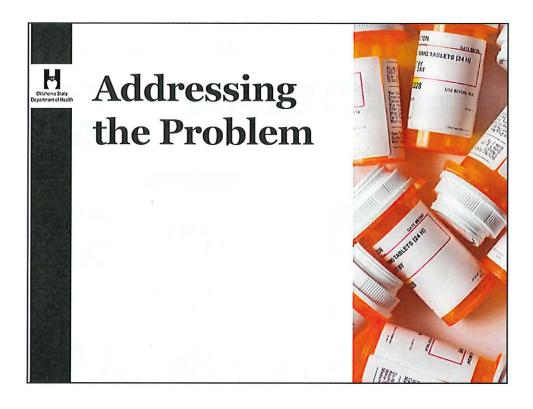








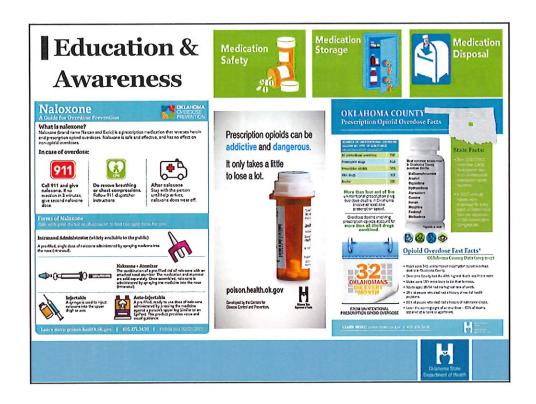













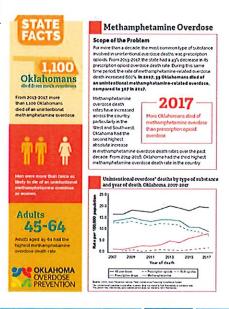
Moving Forward

- · Reduce the stigma of addiction
- · Educate about substance use disorder
- · Empower individuals to make safe choices
- Support linkages to care and trauma-informed services



Moving Forward

- Primary prevention (ACEs)
- Emergency department surveillance
- Continued data linkages
- Support OCME toxicology
- Harm reduction strategies (naloxone, SSPs, MAT)
- Pain management; prescribing guidelines
- Support community approaches









Injury Prevention Service 405-271-3430 TracyLM@health.ok.gov

http://poison.health.ok.gov



INFECTIOUS DISEASE PROGRAM UPDATES

Laurence Burnsed, MPH State Epidemiologist Oklahoma State Department of Health

E-mail: Laurence@health.ok.gov

Phone: (405) 271-4060



XLAHOMA STATE DEPARTMENT OF HEALTH · CREATING A STATE OF HEALTH · WWW.HEALTH.OK.GOV

Measles Cases, United States

• Jan 1 – August 1, 2019: 1,172 cases, 30 states

Map of Reported Cases, United States, 2019



A. COR



CLAHOMA STATE DEPARTMENT OF HEALTH - CREATING A STATE OF HEALTH - WWW.HEALTH.OK.GO

Okmulgee County Measles Case

- Initial report and investigation
 - · ADS notified of measles IgM positive lab result
 - · Case investigation immediately initiated
 - · Interviews conducted by ADS and Okmulgee CHD staff
 - · Specimen collection arranged for PCR testing for confirmation
- Coordinated response
 - Identify close, personal contacts and persons affiliated with public settings
 - Determine vaccination history
 - · Implemented controlled movement for susceptible contacts
 - Public health monitoring of exposed contacts through incubation period



OKLAHOMA STATE DEPARTMENT OF HEALTH - CREATING A STATE OF HEALTH - WWW.HEALTH.OK.GO

Measles Investigation Summary

Summary of Contacts Interviewed and Added to Database										
	Exposed	Not Exposed	Exposure Unknown*	Refused	Lost-to-Follow-up	Total Number				
Total Number	268	15	0	1	28	312				

- * Contact interviewed but unsure if they were at setting during exposure period.
 - · 245 (91%) documented or verbal report of immunity
 - 23 (9%) unvaccinated
 - Controlled movement and monitoring measures implemented for susceptible, exposed contacts



KLAHOMA STATE DEPARTMENT OF HEALTH - CREATING A STATE OF HEALTH - WWW.HEALTH.OK.GOV

Measles Investigation Team

- Collaborative approach of several OSDH programs
 - · Acute Disease Service
 - · Okmulgee and Creek County Health Departments
 - · Immunization Service
 - · Office of Communications
 - · Agency leadership
 - · Legal Division
 - · Public Health Laboratory
- Partners
 - · Tulsa Health Department
 - · Healthcare facility staff
 - · Partner reference laboratory
 - · Businesses, institutional settings



OKLAHOMA STATE DEPARTMENT OF HEALTH - CREATING A STATE OF HEALTH - WWW.HEALTH.OK.GOV

Hepatitis C Elimination Planning

- National elimination planning conference, July 2019
 - · Hosted by Association of State & Territorial Health Officials
 - Oklahoma participants included Public Health, Health Care Authority, Corrections, Cherokee Nation
- Oklahoma elimination plan development in progress
 - Steering committee discussions include state agencies, city-county health department, Tribal partners, healthcare provider organizations



KLAHOMA STATE DEPARTMENT OF HEALTH - CREATING A STATE OF HEALTH - WWW.HEALTH.OK.GOV

Whole Genome Sequencing

- OSDH Public Health Laboratory and federal partners transitioned to whole genome sequencing (WGS)
 - · Replaces pulsed-field gel electrophoresis
- WGS is the next generation method of DNA sequencing
 - · More sensitive methods for outbreak and cluster detection
 - All state public health laboratories and CDC utilizing this method and comparing isolate patterns



KLAHOMA STATE DEPARTMENT OF HEALTH - CREATING A STATE OF HEALTH - WWW.HEALTH.OK.GO

From:

Scott M Sproat

Sent:

Friday, June 28, 2019 3:42 PM

To:

OSDH Kudos

Subject:

May Storm Response Team Commendation

Follow Up Flag:

Follow up

Flag Status:

Completed

In May 2019 a large part of Oklahoma was impacted by severe weather causing considerable damage, injury and loss of life. Several OSDH emergency response staff were deployed to support emergency operations centers (EOCs) across eastern Oklahoma. This team worked long hours – many filling 12 hour shifts including over the Memorial Day holiday weekend – and in hazardous weather conditions to protect the health and welfare of the citizens affected by these storms. They dealt successfully with a multitude of issues and provided invaluable service to the jurisdictions where they were assigned. As a result of their dedication to duty, I would like to commend the following OSDH staff:

Elyce Holloway, EPRS Regional Emergency Planner

- Deployed to the Muskogee County EOC
- Deployed to the City of Broken Arrow EOC

Johnathan O'Dell, EPRS Regional Emergency Planner

- Deployed to the Muskogee County EOC
- Deployed to the City of Wagoner EOC

Michael DeRemer, EPRS Regional Emergency Planner

Deployed to the Cherokee Nation EOC/IMT

Sheila Lawson, EPRS Regional Emergency Planner

Deployed to the Cherokee Nation EOC/IMT

Don Wilkinson, CHS Local Emergency Response Coordinator

Deployed to the Cherokee Nation EOC/IMT

Scott White, EPRS Western District Coordinator

- Deployed to the State EOC
- Deployed to the City of Wagoner EOC

Greg Morgan, CHS Local Emergency Response Coordinator

Deployed to the City of Wagoner EOC

Alan Brend, EPRS Regional Emergency Planner

Deployed to the Eastern Oklahoma Regional Area EOC (McAlester)

TJ Pemberton, CHS Local Emergency Response Coordinator

Deployed to the Eastern Oklahoma Regional Area EOC (McAlester)

Mike Potter, CHS Local Emergency Response Coordinator

Deployed to the Okfuskee County EOC

John Curtis, EPRS Eastern District Coordinator

Eastern Coordination/Deployed to multiple EOC's

Glenda Ford-Lee, EPRS At-Risk Populations Coordinator

Deployed to the State EOC

Lezlie Carter, EPRS Oklahoma Medical Reserve Corps (MRC) Coordinator

- Deployed to the State EOC
- Deployed to support the Tulsa Health Department MRC

Rusty Cook, EPRS Situation Room Manager

OSDH EOC/State EOC support

ATTACHMENT E

Darrell Eberly, EPRS Emergency Manager
• Deployed to the State EOC

Scott Sproat, M.S., FACHE

Assistant Deputy Commissioner/EPRS Director Emergency Preparedness and Response Service Prevention and Preparedness Services Oklahoma State Department of Health

OKLAHOMA STATE BOARD OF HEALTH COMMISSIONER'S REPORT

Gary Cox, J.D., Commissioner January 14, 2020

PUBLIC RELATIONS/COMMUNICATIONS

Facebook Live with Dr. Bookman, Oklahoma State Medical Association

House Republic Caucus Retreat

Apolitical & NACCHO Online Workshop

Champions of Health Gala Dinner

Oklahoma Public Health Association Annual Conference, speaker

Southern Obesity Summit, speaker

Integrating Mind & Body

2019 Wall of Fame Induction Ceremony and Dinner Reception (OKCPS)

Cross-Sector Partners in Health Roundtable

KOTV-6 Tulsa, interview

KOKH-Fox 25, interview

KWTV-9, interview

KWTV-9, Hot Seat, interview (multiple)

Daily Oklahoman

Business Journal Record

STATE/FEDERAL AGENCIES/OFFICIAL

Federal Emergency Response Partner Meeting – Statewide Pandemic Influenza Exercise

Mike Hunter, Oklahoma Attorney General

Mike Mazzei, Secretary of Budget

Blayne Arthur, Secretary of Agriculture

Steven Buck, Secretary of Human Services and Early Childhood Initiatives and Executive

Director, Oklahoma Office of Juvenile Affairs

Governor Kevin Stitt (multiple meetings)

John Budd, Secretary of Digital Transformation & Administration and Chief Operating Officer,

Office of Management and Enterprise Services (OMES) - multiple meetings

Bo Reese, Chief Information Officer, OMES

Julie Bisbee, Executive Director, Tobacco Settlement Endowment Trust

Annette Jacobi, Oklahoma Commission on Children and Youth

Jerome Loughridge, Secretary of Health & Mental Health (multiple meetings)

Justin Brown, Director, Oklahoma Department of Human Services (multiple meetings)

OSDH Regional Director's Meeting

Kevin Corbett, Chief Executive Officer, Oklahoma Health Care Authority

Oklahoma Digital Government Summit 2019

Steve Harpe, Deputy Director, Information Services, OMES

Oklahoma Commission on Children and Youth Meeting

Brent Kisling, Director, Oklahoma Department of Corrections

OSDH Joint House/Senate Budget Hearings

OSDH Office of Minority Health and Health Equity Stakeholder Meeting, speaker

Representative Scott Fetgatter

Representative Jon Echols, Majority Floor Leader

Representative Monroe Nichols

Representative Carol Bush

Representative Lundy Kiger

Representative Lewis Moore

President Pro Tempore Greg Treat

Senator Roger Thompson

Senator Kim David, Majority Floor Leader

Senator Jason Smalley, Majority Caucus Chair

Senator Adam Pugh

Senator Carri Hicks

Senator Paul Rosino

SITE VISITS

Payne County Health Department (Stillwater)

Comanche County Health Department and Governor's Cabinet

Lincoln County Health Department

Cleveland County Health Department (Norman)

Wagoner County Health Department (Wagoner and Coweta)

City of Heavener

OTHERS

Dr. Joe Cunningham, President, Blue Cross and Blue Shield of Oklahoma

Clay Bullard, President, PGx Medical

Tulsa City-County Board of Health Meeting

Patti Davis, President, Oklahoma Hospital Association

Bruce Dart, Executive Director, Tulsa City-County Health Department

ASTHO Annual Meeting and Policy Summit

Lyle Kelsey, Executive Director, State Board of Medical Licensure and Supervision

Jim Hopper, President and CEO, Oklahoma Restaurant Association

Bill Ricks, Vice-President, Braum's

Ronald Durbin, Attorney, Durbin Law Firm

Dr. Jason Sanders, Provost, University of Oklahoma Health Sciences Center (multiple meetings)

Gary Raskob, Dean, OUHSC College of Public Health

John Semtner, Principal, FSB Architect and Engineers

Tribal Public Health Advisory Committee (TPHAC)

Chip and Cynthia Paul, Oklahomans for Health

Craig McVay, Superintendent, El Reno Public Schools

Dr. John Crouch, Good Samaritan Health Services

Prague Turning Point Coalition Meeting

ASTHO Leadership Institute

Oklahoma City-County Board of Health Meeting

Albert Jones, Mayor of Wagoner

Roger Kolman, City Manager, City of Coweta



Regulation, Prevention and Preparedness

Board of Health Update Rocky McElvany

Deputy Commissioner

January 14, 2020

OKLAHOMA STATE DEPARTMENT OF HEALTH

Accomplishments

- Contracted with BankFirst for payment processing & application scanning for the annual renewal of 37,000 nurse aides
 - This partnership creates an expedited processing of renewals
 - Contractor processes the renewal applications to log and process payments and scans the submitted applications
 - Payments are processed and the digital records are transferred to the Department
 - Eliminated delays in in-house processing of payments
 - Eliminated time spent in processing and routing mail through the agency
 - Reduced license renewal times
 - Improved record management
 - Days from mailbox receipt to application processing reduced from 3 to 4 days to 1 day



Partnerships

- Assisted Living, Residential Care and Adult Day Care
 - Developed statute revision to allow 3 year license renewal cycle
 - Mirrors law enacted for nursing facilities
 - Keeps existing annual fee structure paid at 3 year interval
 - Reduces paperwork burden on providers and Department
 - Working group established to examine prioritized concerns
- Alzheimer's and Related Dementias
 - Working with Alz. Association and providers to update the providers' disclosure of special care/unit service offerings
 - Website update in process to make this information accessible to the public with links to the disclosures and inspection records



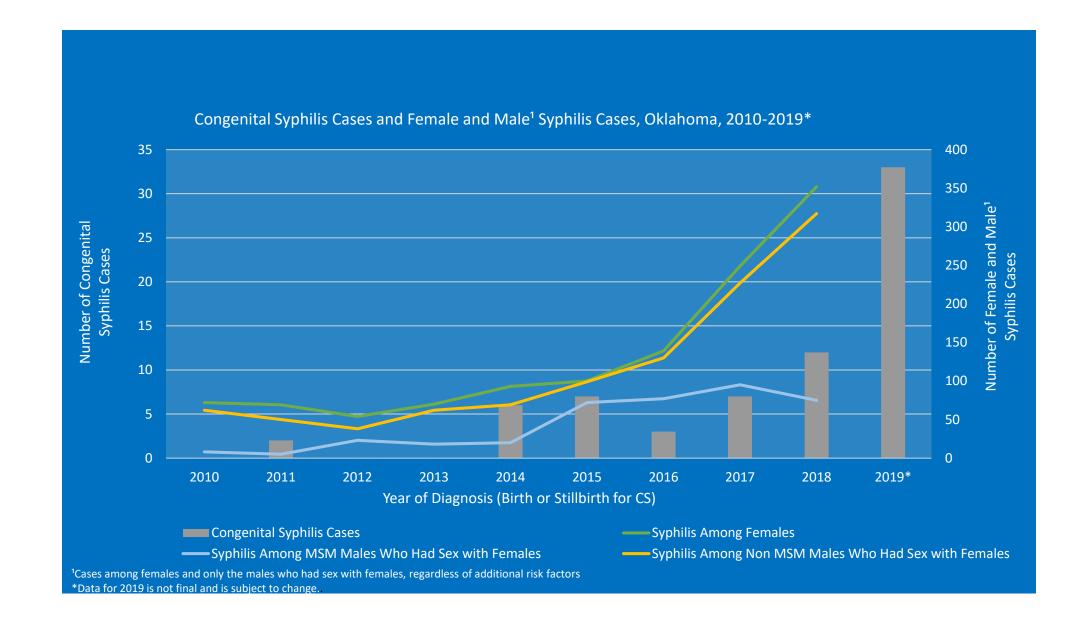
Partnerships

- Nursing Home Associations
 - Addressing staffing concerns identified through new Centers for Medicare and Medicaid Services staffing data generated through the online Payroll Based Journal
 - Offered provider education through webinar on the importance of validated submissions
 - Website developed with FAQ's and links to technical support
 - Surveyed providers for knowledge and practices regarding new staffing report submission requirements
 - Identified potentially non-compliant facilities and conducted a sample of direct outreach to identify problems
 - Identified common errors in reporting
 - Direct correspondence to outliers requesting plans of correction and offering assistance
 - 53% reduction in RN Hours miss-reported
 - 35% reduction in facilities with omitted hours



Syphilis and Congenital Syphilis

- Oklahoma, and several other states, are experiencing statewide outbreaks of syphilis
 - In 2018 Oklahoma had the 9th highest rate of Primary and Secondary Syphilis (P&S) at 13.5 per 100,000 (531 cases)
 - Since 2014, Oklahoma has seen a 450% increase in congenital syphilis
 - 33 cases of congenital syphilis were reported during 2019
- National rates of syphilis and other STD's have reached record levels, and highest since early 1990's





Syphilis Outbreak Response

- Increased number of disease intervention specialists (DIS) to conduct investigations and partner follow-up
- Create a statewide task force with public health and healthcare provider partners to identify needs and execute response
- Congenital syphilis review board to identify gaps in early detection and trigger points for interventions
- Statewide distribution of educational resources for providers; monthly updates will be distributed via OK-HAN
- Targeted public outreach, including internet pop-up ads based on search terms

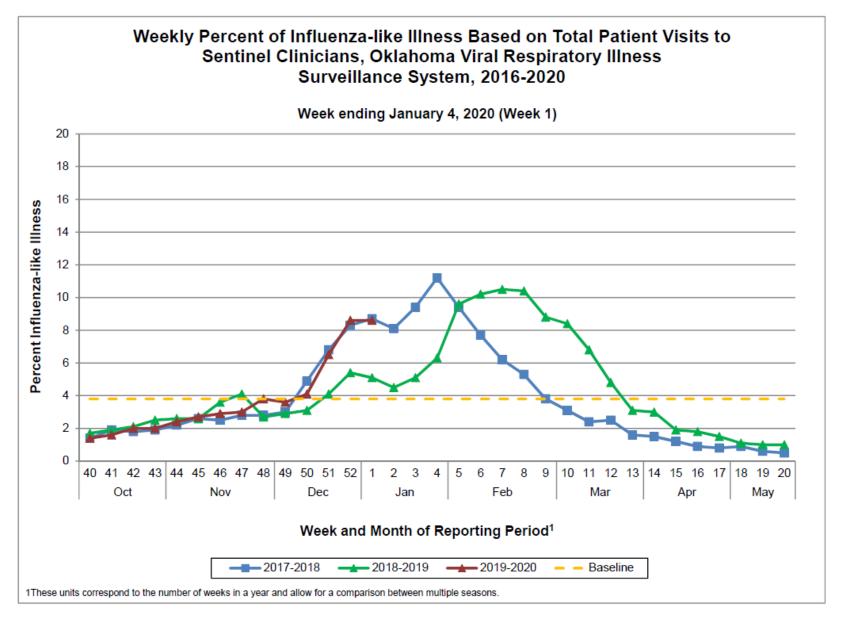


2019-2020 Influenza Season

- Oklahoma continues to conduct surveillance for influenza-like illness and severe influenza disease (hospitalizations and deaths)
- Oklahoma has experienced widespread influenza activity since early December; typical peak is late January – early February
- Influenza B/Victoria is the predominant circulating strain followed by AH1N1
- Vaccine effectiveness estimates still pending, but antigenic data suggest a good match for A H1N1 and B/Yamagata; however, some reduced similarity to B/Victoria and A H3N2
 OMA STATE DEPARTMENT OF HEALTH | CREATING A STATE OF HEALTH



Increasing reports of outpatient influenza-like illness to **8.6%** of patient visits at sentinel provider sites



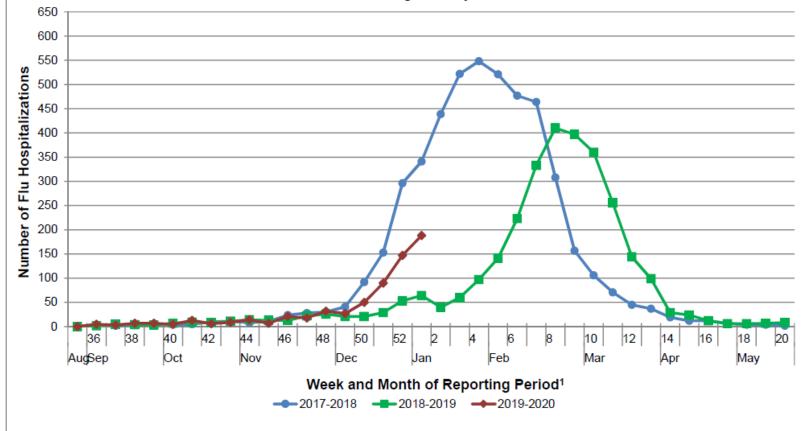


Increasing reports of influenza-associated hospitalizations over the previous five weeks

649 hospitalizations through January 4, 2020

Influenza-Associated Hospitalizations by Week of Positive Influenza Test, Oklahoma, Comparison of the 2017-2018*, 2018-2019[†], and 2019-2020[‡] Seasons

Week ending January 4, 2020



¹These units correspond to the number of weeks in a year and allow for comparison between multiple seasons.



^{*}Total number of hospitalizations for the 2017-2018 season was 4,836. The season was predominantly influenza A H3N2 with a second wave of influenza B.

[†]Total number of hospitalizations for the 2018-2019 season was 3,007. The season was predominantly influenza A 2009 H1N1 with a second wave of influenza A H3N2.

^{*}Total number of hospitalizations for the 2019-2020 season is 649.

Influenza-Associated Hospitalizations and Deaths by Age Group Oklahoma, September 1, 2019 - January 4, 2020

Highest rates of hospitalizations among persons 65 and older and young children

Majority of laboratoryconfirmed deaths among persons 50 years of age and older

	Influenza Hospitalizations	Influenza Deaths
Age Group, Years	Total (Rate per 100,000)	Total (Rate per 100,000)
00-04	98 (36.6)	0 (0)
05-17	62 (8.9)	0 (0)
18-49	133 (8.1)	1 (0.1)
50-64	123 (16.6)	4 (0.5)
65+	233 (40.4)	7 (1.2)
Total	649 (16.6)	12 (0.3)
Age Range (Median)	0 - 100 yrs (54 yrs)	(72 yrs)

Data Source: Acute Disease Service, Oklahoma State Department of Health.



2019-2020 Influenza Season

- > 168,000 doses of influenza vaccine have been administered by OSDH this season
- OSDH and city-county health departments continue to promote vaccinations as there are several months left in the season
 - High Dose flu vaccine for seniors and VFC doses for children are still available



Community Health Services

County Health Districts Re-Organization

January 14, 2020 Keith Reed, RN, MPH, CPH Deputy Commissioner, Community Health Services



Guiding Premises

What we are currently doing is not having the desired effect.

• Local public health is key to impacting a community's health.

Our local public health system lacks some key resources.

Resources must be used to maximum efficiency.



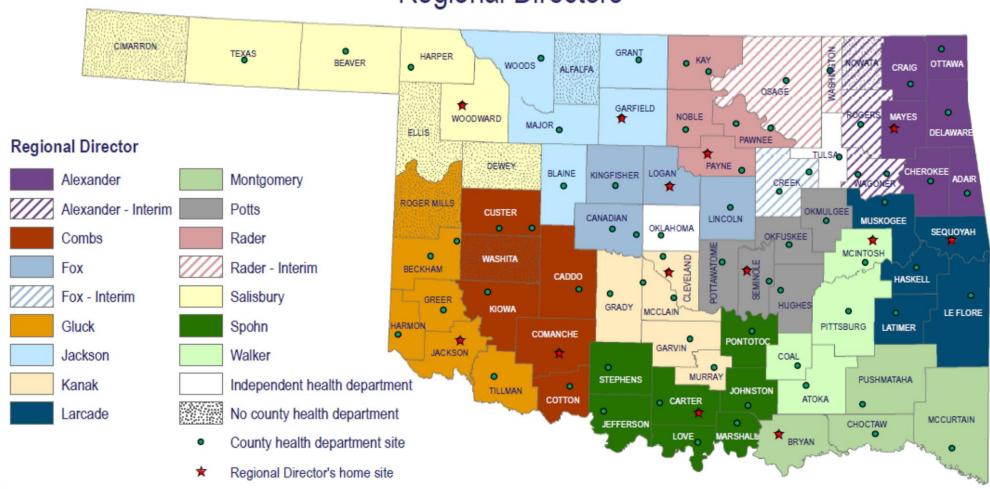
Analysis of Current Local Public Health System

- Local Public Health Professional staff (MPH or closely related) is very limited.
- Current operational processes include many inefficiencies.
- Staff salary is well below market value contributing to recruitment & retention issues.
- Current district layouts have been cobbled together through years of attrition and consolidation.
- Regional Administrative Directors are required to be 'in the weeds'.
 - May be the only, or one of the only trained resources available to address community health issues.
 - Should be providing the strategic vision and direction for the district, working through other appropriately trained staff.
 - Should be developing a public health team as strong in the community as in the clinics.



Current Map of Regions

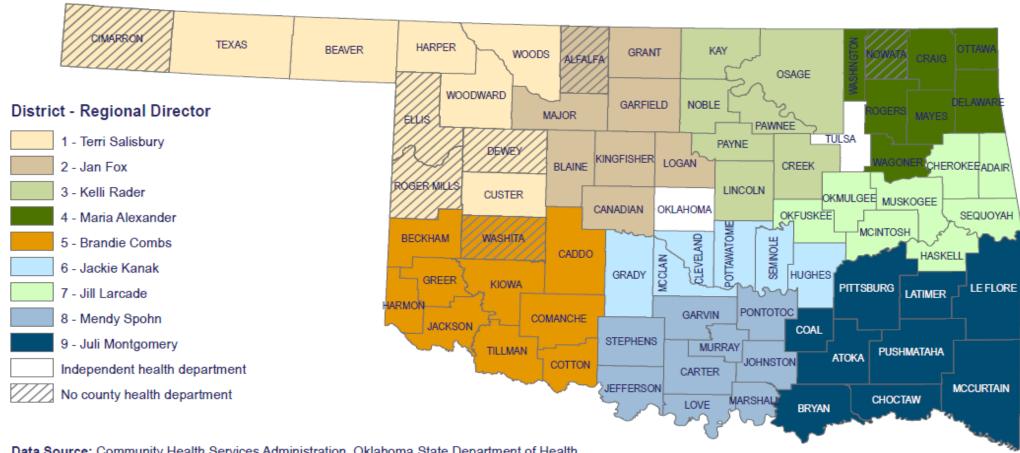
Oklahoma State Department of Health Regional Directors





New Map of Regions

2019 District Reorganization





Data Source: Community Health Services Administration, Oklahoma State Department of Health

Effective: 12.01.2019

Key Points of Re-Organization

- Reduced Administrative Teams from 14 to 9.
- Reinvest savings in staff salary:
 - Increase retention
 - Enhance recruitment
- Redirect savings to direct service staff to enhance capacity.
 - Specific Additions:
 - Community Epidemiologists
 - Strategic Health Planners
 - Enhanced Health Promotion staff
- Invest in PH specific professional development.



Key Points of Re-Organization

- Local Public Health System is strengthened with broader PH expertise
- These resources allow for a continuous, sustainable program of community engagement:
 - Community Health Assessment
 - Community Health Planning
 - Plan (CHIP) Implementation
 - Plan (CHIP) Evaluation





Looking Ahead

- In order to expand services ensuring the greatest impact on community health, we are implementing additional programs through our county health departments. Some examples are below:
 - Mobile Clinics to expand public health services to rural communities.
 - Greater emphasis on chronic disease screenings and education.
 - Expanded utilization of Community Health Workers.
 - Partnering in support of after-school programming.
 - Local efforts identified through A-P-I-E process.



Questions?

Contact Info:

Keith Reed, RN, MPH

Deputy Commissioner, Community Health Services

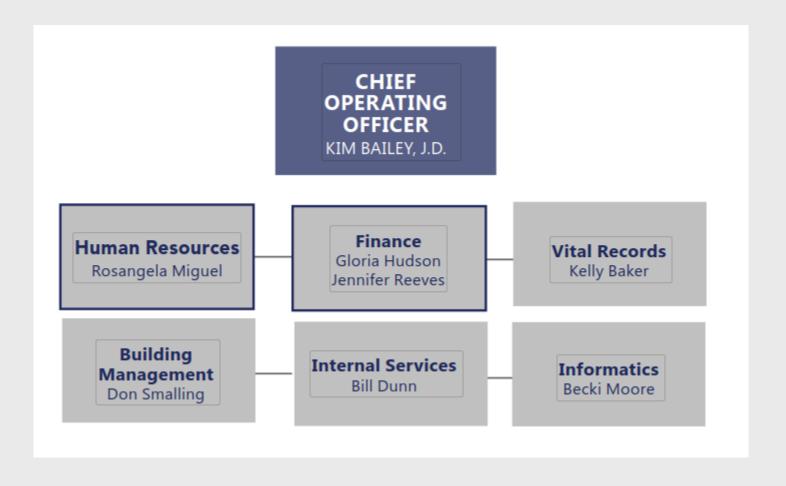
keithr@health.ok.gov

Office - 405-271-5585 ext 56530

Mobile – 405-535-9935



OPERATIONS





Human Resources

Rosangela Miguel



FY19 Metrics / Demographics

2019 State Employees Engagement Survey

Agency	Number of Respondents	Engagement	Satisfaction	Favorability
All Agencies Combined	13,468	77%	73%	63%
Health Department (0340)	954	75%	71%	61%

Gender				
Male	337			
Female	1240			
Unknown	300			
Ethnic Group				
AMIND	137			
ASIAN	54			
BLACK	197			
HISPA	117			
PACIF	1			
WHITE	1316			
NON SPEC	55			

FY19 Actions				
Hire / Rehire	485			
	281			
Appointment Changes / Promotions				
All Separations	301			
Retirement	57			
Resignation	183			
Discharge	61			
Job Posting				
FY19	Since 01/01/19			
1263	1370			
Turnavar Datas				
Turnover Rates	40.000/			
FY17 FY18	12.09% 28.99%			
FY19	18.02%			
1113	10.0270			
Current Number of Employees				
Number of Employees	1877			
Classified	1093			
Unclassified	673			
Temporary	111			



Finance

Gloria Hudson Jennifer Reeves



Ongoing Projects for Financial Services

- PeopleSoft Financial System -
 - Continued work with Ernst and Young and OMES
 - Projected to go live July 1, 2020
- PeopleSoft Budget System (Hyperion)
 - Began work January 6th, 2019 with InnoFin
 - Projected to go live in April
- Contract Management System
 - Going to implement via PeopleSoft Financials
 - Pending a change order with Ernst and Young to incorporate with current project
 - Projected to go live July 1, 2020



Informatics Becki Moore



Informatics SFY19 Accomplishments

- Accessibility Compliance
- Business Process Automation
 - Identifying and developing processes to automate using Office 365
- eMPI
 - % of records matched 82.76%
 - Number of records per unique id 3.92
 - Number of records added to eMPI – 3,300,000
- HIPAA Privacy/Security
 - COBITS IT Risk Assessment –
 31% increase in score from
 2015 to 2019
 - Completed investigations within required timeline – 100%, 96 investigations

- Innovation/Strategy
 - 32 Office 365 training sessions 600 employees trained
 - Office 365 training page on IRENE – 3480 views in 2019
- Meaningful Use (MU)
 - Number of providers onboarded - 44
 - % MU communications completed within timeframes -95%
- Telehealth
 - Increasing services provided via technology

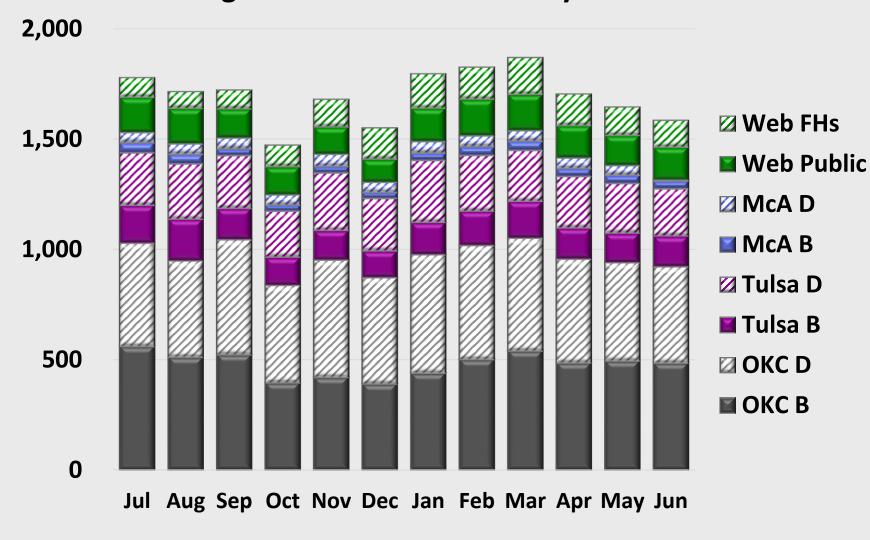


Vital Records

Kelly Baker



Average Certificates Issued Daily - FY19



Records Issued

☑ Web FHs

☑ McA D

■ McA B

☑ Tulsa D

■ Tulsa B

OKC D

OKC B

422,305 Total 202,601 Births 220,480 Deaths

Total Issuance by Site

238,981 OKC 96,168 Tulsa 87,932 McAlester

Registration

48,230 Births filed 39,212 Deaths filed



Building Management Don Smalling



Building Management SFY19 Accomplishments

- New roof installed over Public Health Lab wing
- Windows cleaned
- Reorganized Housekeeping staff
- Budgeted emergency maintenance fund
- Continually reconfiguring space based on program needs
- Currently reviewing lighting efficiency options



Internal Services Bill Dunn



Internal Services SFY20 Accomplishments

- Recycled over 6,000 pounds of scrap metal
- Sent approximately 30 pallets of various items such as CPUs, laptops, desks, lab equipment, printers, chairs, street sweeper, and other office items to public auction
- Shredded 38 pallets of confidential files that had been stored on average over 7 years and have been approved for destruction, totaling 42,446 pounds \$6,791.36
- Donated 4 pallets of outdated product (needles and syringes) to OCCC for training and a 25 year old trailer with a car motor mounted on it to Career Tech in Hodgen, Oklahoma
- State surplus increased by receiving approval to destroy on-site items that filled two 30 cubic yard roll off trash dumpsters and five 20 cubic yard roll off dumpsters for a total of 160 cubic yards of trash



Planning, Policy & Communications

Oklahoma State Department of Health Jackie Shawnee, Chief of Staff



Who We Are:

- Legislative
- Public Policy & Health Promotion
- Center for Chronic Disease
 Prevention & Health Promotion
- Health Policy, Planning & Partnership
- Center for Health Statistics
- Quality Improvement
- Grant Strategy & Coordination



Planning

OKLAHOMA PUBLIC HEALTH SYSTEM INNOVATION FRAMEWORK

The mission of the Oklahoma State Department of Health is to promote, protect and improve the health of all Oklahomans through strategies that focus on preventing disease and injuries. This framework highlights key components to strategic initiatives aimed to advance access to health and social resources and propel Oklahoma to a Top 10 Health State.



REDUCE DISEASE BURDEN FOR ALL OKLAHOMANS:

Prioritize partnerships to drive community health change.

- Goal 1: Decrease obesity rates by 1 percentage point across all generations each year.
- Goal 2: Reduce adolescent e-cigarette use and smoking across generations.
- Goal 3: Enhance cardiovascular disease prevention programming across highest risk communities.
- Goal 4: Deploy teen pregnancy prevention strategies to reduce the teen birth rate.
- Goal 5: Improve health outcomes for mom and baby through improved access to services.
- Goal 6: Enhance delivery of public health care and services through stronger partnerships and virtualization.



ENHANCE CAPABILITIES OF THE MEDICAL SYSTEM:

Enhance public health protection through expanded capabilities and response capacity.

- Goal 1: Expand capacity to respond to rising public health threats and public health emergencies.
- Goal 2: Increase complete immunization coverage rates across the State.
- Goal 3: Implement regulatory electronic data collection systems.
- Goal 4: Enhance access of community level public health expertise: Launch of mobile health units in each district in 2020.



PIONEER MODERN PUBLIC HEALTH LANDSCAPE:

Drive innovative programming, attract diverse funding and enable unique strategies to influence public health policy.

- Goal 1: Diversify funding available for innovative and best practice programming statewide.
- Goal 2: Integrate state agency goals and outcomes to deliver timely and streamlined services to Oklahomans.
- Goal 3: In collaboration with business, health and education partners, develop plan and launch health hubs at the district level across Oklahoma.
- Goal 4: Drive development of interoperable data systems.



STRENGTHEN HEALTH FOUNDATION FOR FUTURE GENERATIONS:

Empower public health workforce to strengthen health improvement across area of influence.

- Goal 1: Serve Oklahomans with the best public health workforce at the best in class public health facilities
- Goal 2: Enhance training opportunities across public health workforce.
- Goal 3: Provide public health workforce with competitive resources and technological capabilities to enhance workforce confidence.
- Goal 4: Strengthen evaluation strategies to improve agency efficiency.



Dwft 01/08/20

Policy

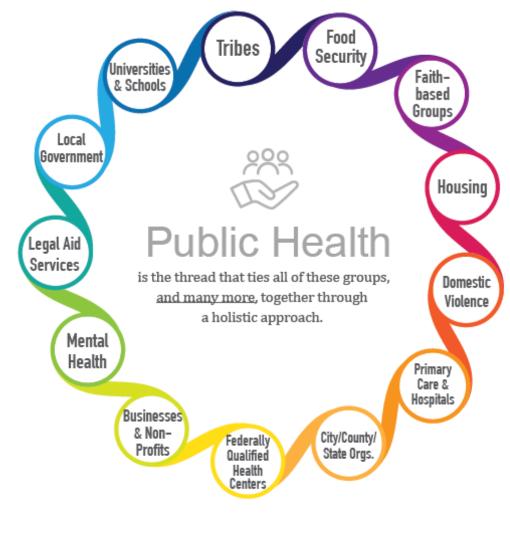




Communications









Thank You!

Jackie Shawnee

JackieS@health.ok.gov

405.517.6560



Oklahoma State Department of Health State Fiscal Year 2020 Financial Report





Oklahoma State Department of Health Statement of Revenues and Expenditures As of November 30, 2019

	Annual	YTD	YTD		
Description	Budget	Budget	Actuals	Variance	%
Revenues:					
State Appropriations	\$ 60,768,712	\$ 25,320,295	\$ 25,320,295	\$ -	0%
Carryover	5,000,000	5,000,000	5,000,000	-	0%
Licenses, Certificates and Fees	84,037,638	35,015,683	55,687,501	(20,671,818)	278%
Genetic Counseling License Revenue	19,828	8,262	7,900	362	76%
Hotel & Restaurant License	4,956,617	2,065,257	1,718,604	346,653	50%
Physicians Laboratory Fee	2,503,400	1,043,083	1,118,917	(75,834)	44%
Public Health Special Fund-Other	22,172,469	9,238,529	7,797,965	1,440,564	152%
Home Health Care Revolving Fund	219,622	91,509	123,550	(32,041)	199%
Ok Natnl Background Check Revolving Fund	1,268,551	528,563	403,446	125,117	17%
Trauma Care Assistance Revolving Fund	21,124,438	8,801,849	7,403,497	1,398,352	53%
Birth & Death Certificates	6,700,568	2,791,903	2,275,821	516,083	50%
OMMA	24,888,462	10,370,193	34,773,200	(24,403,008)	635%
OK State Athletic Commission Revolving Fund	183,683	76,535	64,601	11,934	54%
Tobacco Tax	3,248,143	1,353,393	1,986,242	(632,849)	68%
Cigarette Tax	700,218	291,758	988,389	(696,631)	88%
Tobacco Products Tax	2,316,026	965,011	684,670	280,340	35%
Tribal Compact InLieu Tax Pmts	231,899	96,625	313,183	(216,558)	49%
WIC Program	60,000,000	25,000,000	18,007,615	6,992,385	12%
Federal Funds	161,544,516	67,310,215	41,262,427	26,047,788	-20%
Ryan White	28,467,787	11,861,578	5,569,286	6,292,292	17%
Other	133,076,729	55,448,637	35,693,141	19,755,496	-28%
FY 19 Cash Utilization	41,976,588	41,976,588	41,976,588	-	0%
Reimbursement for Personnel Services	34,239,555	14,266,481	4,818,799	9,447,682	-30%
Other	 2,243,603	897,260	2,322,357	(1,425,097)	57%
Total Revenue	\$ 453,058,756	\$ 216,139,916	\$ 196,381,825	\$ 19,758,090	18%



Oklahoma State Department of Health Statement of Revenues and Expenditures-Continued As of November 30, 2019

		Annual	YTD	YTD		
Description		Budget	Budget	Actuals	Variance	%
Expenditures:						
Operating Expenses:						
Salaries, Insurance and Retirement		163,262,607	68,026,086	54,258,076	13,768,010	-20%
Professional Services		76,456,877	31,857,032	9,637,163	22,219,869	-70%
Travel Expenses		2,143,789	893,245	612,702	280,544	-31%
Utilities and other Administrative Expenses		10,690,438	4,454,349	1,374,682	3,079,667	-69%
Rent Expenses		7,175,211	2,989,671	645,459	2,344,212	-78%
Maintenance and Repair Expenses		4,707,708	1,961,545	485,685	1,475,860	-75%
Office/Safety and Printing Supplies		2,895,780	1,206,575	462,358	744,217	-62%
Medical Supplies		21,007,481	8,753,117	1,181,685	7,571,432	-86%
Laboratory Supplies		7,006,887	2,919,536	702,740	2,216,796	-76%
Other Miscellaneous		655,298	273,041	94,024	179,017	-66%
Total Operating Expenses:		296,002,076	123,334,198	69,454,574	53,879,625	44%
Capital Program, Assets & Asset Preservation Expenses:						
Purchase of Furniture/Equipment		15,800,745	6,583,644	680,959	5,902,685	90%
Debt Service Payments:				-	-	0%
General Assistance, Awards, Grants and Other Program Expense	s:					
WIC Payments		60,000,000	25,000,000	18,571,559	6,428,441	-26%
Assistance Payments		14,157,460	5,898,942	1,632,735	4,266,207	-72%
Refunds, Indemnities, Restitutions		4,144,411	1,726,838	58,769	1,668,069	-97%
Program Reimbursements to Transit/Local		40,642,773	16,934,489	7,251,552	9,682,937	-57%
Payments to Local Gov Subdivisions & Non-Profits		22,311,291	9,296,371	3,629,976	5,666,396	-61%
Total General Assistance, Awards, Grants and Other:		141,255,935	58,856,640	31,144,590	27,712,050	47%
Total Expenditures	\$	453,058,756	\$ 188,774,482	\$ 101,280,123	\$ 87,494,359	46%
Revenues Over/(Under) Expense	\$	(0)	\$ 27,365,434	\$ 95,101,703		



Oklahoma State Department of Health Statement of Revenues and Expenditures-SFY 19/SFY 20 Comparison As of November 30, 2019

	YTD SFY 19	YTD SFY 20		
Description	Nov-18	Nov-19	Variance	%
Revenues:				
State Appropriations	\$ 22,864,460	\$ 25,320,295	\$ 2,455,835	-25%
Carryover	-	5,000,000	5,000,000	100%
Licenses, Certificates and Fees	19,381,707	47,402,578	28,020,872	-59%
Genetic Counseling License Revenue	10,800	7,900	(2,900)	37%
Hotel & Restaurant License	2,894,778	3,614,424	719,646	-20%
Physicians Laboratory Fee	1,727,768	1,118,917	(608,851)	54%
Public Health Special Fund-Other	1,258,146	1,570,854	312,708	-20%
Home Health Care Revolving Fund	148,430	123,550	(24,880)	20%
Ok Natnl Background Check Revolving Fund	482,980	403,446	(79,534)	20%
Trauma Care Assistance Revolving Fund	3,464,003	2,881,662	(582,341)	20%
Birth & Death Certificates	2,938,996	2,844,025	(94,970)	3%
OMMA	6,386,614	34,773,201	28,386,587	-82%
OK State Athletic Commission Revolving Fund	69,193	64,600	(4,593)	7%
Tobacco Tax	5,369,124	6,160,779	791,656	-13%
Cigarette Tax	3,163,270	3,829,161	665,891	-17%
Tobacco Products Tax	1,148,103	1,157,130	9,027	-1%
Tribal Compact InLieu Tax Pmts	1,057,751	1,174,488	116,737	-10%
WIC Program	20,044,804	18,007,615	(2,037,188)	11%
Federal Funds	48,819,991	41,273,271	(7,546,720)	18%
Ryan White	8,649,515	5,569,286	(3,080,228)	55%
Other	40,170,476	35,703,985	(4,466,491)	13%
Reimbursement for Personnel Services	10,249,801	4,818,799	(5,431,002)	113%
Other	7,400,169	6,421,900	(978,269)	15%
Total Revenue	\$ 134,130,055	\$ 154,405,239	\$ 20,275,183	-13%



Oklahoma State Department of Health Statement of Revenues and Expenditures-SFY 19/SFY 20 Comparison As of November 30, 2019

	YTD SFY 19	YTD SFY 20		
Description	Nov-18	Nov-19	Variance	%
Expenditures:				
Operating Expenses:				
Salaries, Insurance and Retirement	48,614,298	54,258,076	5,643,778	-10%
Professional Services	8,447,705	9,660,084	1,212,380	-13%
Travel Expenses	479,193	612,702	133,509	-22%
Utilities and other Administrative Expenses	1,015,857	1,351,760	335,904	-25%
Rent Expenses	1,128,242	645,459	(482,783)	75%
Maintenance and Repair Expenses	789,393	485,685	(303,707)	63%
Office/Safety and Printing Supplies	180,481	470,984	290,503	-62%
Medical Supplies	4,116,933	1,261,437	(2,855,496)	226%
Laboratory Supplies	1,064,068	702,740	(361,328)	51%
Other Miscellaneous	91,406	17,083	(74,323)	435%
Total Operating Expenses:	65,927,575	69,466,010	3,538,436	-5%
Capital Program, Assets & Asset Preservation Expenses:				
Purchase of Furniture/Equipment	90,595	680,614	590,019	-87%
Debt Service Payments:	-	-	-	-
General Assistance, Awards, Grants and Other Program Expenses:				
WIC Payments	17,181,744	18,571,559	1,389,815	-7%
Assistance Payments	3,387,668	1,621,636	(1,766,032)	109%
Refunds, Indemnities, Restitutions	746,174	58,769	(687,405)	1170%
Program Reimbursements to Transit/Local	6,295,271	7,251,552	956,280	-13%
Payments to Local Gov Subdivisions & Non-Profits	2,912,398	3,629,982	717,584	-20%
Total General Assistance, Awards, Grants and Other:	30,523,256	31,133,498	610,242	-2%
Total Expenditures	\$ 96,541,425	\$ 101,280,122	\$ 4,738,697	-5%
Revenues Over/(Under) Expense	\$ 37,588,630	\$ 53,125,116	\$ 15,536,486	-29%



Oklahoma State Department of Health Statement of Expenditures by Cost Center As of November 30, 2019

			Total YTD Actual		Community Health	Protective and	Data, Policy and
Description	Annual Budget	YTD Budget	Expenditures	Operations	Services	Regulatory Services	Communications
Operating Expenses:							
Salaries, Insurance and Retirement	\$ 163,262,607	68,026,086	\$ 54,258,076	\$ 6,017,954	\$ 32,538,110	\$ 13,609,465	\$ 2,092,547
Professional Services	76,456,877	31,857,032	9,637,163	3,384,329	3,870,374	2,028,813	353,647
Travel Expenses	2,143,789	893,245	612,702	29,226	289,044	272,418	22,014
Utilities and other Administrative Expenses	10,690,438	4,454,349	1,374,682	436,082	139,696	763,803	35,101
Rent Expenses	7,175,211	2,989,671	645,459	55,733	258,472	327,171	4,083
Maintenance and Repair Expenses	4,707,708	1,961,545	485,685	240,452	21,568	223,665	-
Office/Safety and Printing Supplies	2,895,780	1,206,575	462,358	11,890	428,742	21,726	-
Medical Supplies	21,007,481	8,753,117	1,181,685	-	118,469	1,063,215	-
Laboratory Supplies	7,006,887	2,919,536	702,740	-	15,794	686,946	-
Other Miscellaneous	655,298	273,041	94,024	38,573	-	47,909	7,542
Total Operating Expenses:	296,002,076	123,334,198	69,454,574	10,214,239	37,680,270	19,045,131	2,514,934
Capital Program, Assets & Asset Preservation Expenses:							
Purchase of Furniture/Equipment	15,800,745	6,583,644	680,959	23,939	12,417	623,060	21,543
General Assistance, Awards, Grants and Other Program							
Expenses:							
WIC Payments	60,000,000.00	25,000,000	18,571,559	-	18,571,559	-	-
Assistance Payments	14,157,460	5,898,942	1,632,735	11,092	16	1,621,627	-
Refunds, Indemnities, Restitutions	4,144,411	1,726,838	58,769	-	-	58,769	-
Program Reimbursements to Transit/Local	40,642,773	16,934,489	7,251,552	182,788	1,262,430	5,759,400	46,934
Payments to Local Gov Subdivisions & Non-Profits	22,311,291	9,296,371	3,629,976	-	1,533,998	1,246,486	849,492
Total General Assistance, Awards, Grants and Other:	141,255,935	58,856,640	31,144,590	193,880	21,368,003	8,686,281	896,426
Total Expenditures	\$ 453,058,756	188,774,482	\$ 101,280,123	\$ 10,432,058	\$ 59,060,690	\$ 28,354,473	\$ 3,432,903



Oklahoma State Department of Health Forecasted SFY20 Collections by Fund As of November 30, 2019

Fund	Fund Description	SFY20 (Current BWP	C	Collections	Forcas	sted Collections	Surp	lus/(Deficit)
19001	GRF Duties	\$	60,768,712	\$	25,320,295	\$	35,448,413	\$	(4)
19901	GRF Duties (FY19 appropriated)		5,000,000		5,000,000		-		-
20300	Genetic Counseling Licen. Rev		19,828		7,900		11,060		(868)
20400	Tobacco Prevntn & Cessatn Fnd		1,150,557		498,096		697,335		44,874
20600	OMMA Excise Tax		255,959		-		-		(255,959)
21000	Public Health Special Fund		70,572,610		33,583,506		47,016,908		10,027,804
21100	Nursing Facility Adm Penalties		-		5,867		8,213		14,080
21200	Home Health Care Revolving Fd		219,622		123,550		172,970		76,898
21600	Ok Natl Background Check Revol		1,268,551		403,446		564,824		(300,281)
22000	Civil Monetary Penalty Revl Fd		1,586,442		782,461		1,095,445		291,463
22200	Oklahoma Organ Donor Education		100,000		51,642		72,299		23,941
22500	Breast Cancer Act Revolving Fd		15,319		6,780		9,492		953
22600	Ok Sports Eye Safety Prog Revl		-		-		-		-
23300	OK Pre Birth Def, Pre Birth &		-		60		84		144
23500	Oklahoma Lupus Revolving Fund		-		-		-		-
23600	Trauma Care Assistance Revolv		21,124,438		9,714,916		13,600,883		2,191,361
24200	Pancreatic Can Res Lic Plt Rev		-		220		308		528
24800	OMMA Tax Fund		24,888,462		18,897,018		26,455,826		20,464,382
26500	Child Abuse Prevention Fund		42,398		19,280		26,992		3,874
26700	EMP Death Benefit Revolv Fund		2,815		1,100		1,540		(175)
26800	Okla Emerg Resp Syst Stab & Im		1,787,765		604,976		846,966		(335,823)
28400	Dental Loan Repayment Revolvin		550,492		38,639		54,095		(457,758)
29500	Ok State Ath Comm Revolving Fd		183,683		64,600		90,441		(28,642)
34000	CMIA Programs Disbursing Fund		60,000,000		18,007,615		25,210,661		(16,781,723)
40000	Federal Funds		133,076,729		35,703,985		49,985,579		(47,387,166)
41000	Federal Funds - Ryan White		8,467,308		1,955,184		6,512,124		(0)
41100	Federal Funds - Ryan White - Rebate		20,000,479		3,614,102		5,059,743		(11,326,633)
	FY19 Cash Utilization		41,976,587		41,976,587				
Total OSDH		\$	453,058,756	\$	196,381,826	\$	212,942,200	\$	(43,734,730)

Total Collections Forecasted Through Year End

409,324,026



Oklahoma State Department of Health Forecasted SFY 20 Expenditures by Fund As of November 30, 2019

Fund	Division Description	SFY20 Current BWP	Total Expenditures	Total Encumbrances	Forcasted Expenditures	Surplus/(Deficit)
190	2020 State Appropriations	\$ 60,768,712 \$	15,953,434	\$ 14,272,167	\$ 17,554,251 \$	12,988,860
199	2019 State Appropriations	5,000,000	-	49	-	4,999,951
203	Genetic Counseling Licensure Revolving Fund	19,828	2,150	2,079	3,178	12,421
204	Tobacco Prevention and Cessation Revolving	1,060,378	-	899,609	-	160,769
206	Oklahoma Medical Marijuana	255,959	-	=	255,959	=
210	Public Health Special Fund	81,762,051	20,722,444	17,413,668	24,747,263	18,878,676
212	Home Health Care Revolving Fund	233,558	45,894	-	66,026	121,638
216	National Background Check	1,268,551	347,599	693,622	87,613	139,718
220	Civil Monetary Penalty	6,979,904	577,645	3,345,332	63,640	2,993,287
222	Organ Donor Awareness Fund	100,000	-	100,000	-	-
225	Breast Cancer Act Revolving Fund	125,000	-	4,771	-	120,229
228	Oklahoma Leukemia and Lymphoma Revolving	50,000	-	-	-	50,000
236	Trauma Care Assistance Revolving Fund	23,223,666	4,873,087	914,254	17,752,148	(315,823)
248	Oklahoma Medical Marijuana	25,604,169	2,698,708	6,258,511	1,860,098	14,786,852
265	Child Abuse Prevention Revolving Fund	154,320	7,188	28,875	-	118,257
267	EMT Death Benefit Revolving Fund	20,000	-	=	=	20,000
268	Rural EMS Revolving Fund	2,187,765	-	1,424,068	=	763,697
284	Dental Loan Repayment Revolving Fund	625,000	112,486	=	=	512,514
295	Oklahoma Athletic Commission Revolving Fund	359,672	79,424	2,503	118,663	159,081
340	CMIA - WIC FOOD	60,000,000	18,571,559	-	26,000,205	15,428,236
400	Federal Fund	154,792,436	33,423,234	45,404,134	35,462,168	40,502,899
410	Ryan White Grant	8,467,308	1,041,383	6,538,988	-	886,937
411	Ryan White Rebate	20,000,479	2,823,887	7,690,621	423,226	9,062,745
		\$ 453,058,756	\$ 101,280,123	\$ 104,993,251	\$ 124,394,438	\$ 122,390,944

Total Forecasted Expenditures Through Year End \$ 330,667,812



Oklahoma State Department of Health Statement of Cash Flow As of November 30, 2019

Fund	Description	Balance at 7/1/19	Revenue	Expenditures	Transfers	Ending Balar	nce
202	Kidney Health Revolving Fund	\$ 1	\$ -	\$ -	\$ -	\$	1
203	Genetic Counseling Licen. Rev	57,672	7,900	(1,893)	-	63,67	79
204	Tobacco Prevntn & Cessatn Fnd	1,417,994	498,096	(98,577)	-	1,817,5	14
206	Alcohol Drug and Rehabilitation Fund-OMMA	-	255,959			255,9	59
207	Alternatives to Abortion Servi	22,952	-	-	-	22,95	52
210	Public Health Special Fund	26,262,320	33,313,743	(25,959,854)	156,461	33,772,6	70
211	Nursing Facil Adm Penalty	87,859	5,867	-	-	93,72	25
212	Home Health Care Revolving Fd	868,471	123,550	(52,944)	-	939,0	77
216	Ok Natl Background Check Revol	1,434,502	403,446	(571,051)	-	1,266,8	98
220	Civil Monetary Penalty Revl Fd	5,872,368	782,461	(1,003,185)	-	5,651,6	44
222	Oklahoma Organ Donor Education	129,392	51,642	-	-	181,03	35
225	Breast Cancer Act Revolving Fd	127,809	6,780	6,535	-	141,12	24
226	Ok Sports Eye Safety Prog Revl	5,042	-	-	-	5,04	42
228	OK Leukemia and Lymphoma	63,443	-	-	-	63,44	43
229	MS Society Revolving Fund	163	-	-	-	16	53
233	OK Prev Birth Def, Pre Birth &	2,325	60	-	-	2,38	35
235	Oklahoma Lupus Revolving Fund	12,595	-	-	-	12,59	95
236	Trauma Care Assistance Revolv	4,951,446	9,714,916	(8,188,466)	-	6,477,8	96
242	Pancreatic Can Res Lic Plt Rev	14,677	220	-	-	14,89	97
248	Oklahoma Medical Marijuana	4,648,134	18,896,938	(2,698,708)		20,846,3	64
250	Regional Guidance Centers	12	-	-	-	1	12
265	Child Abuse Prevention Fund	162,328	19,280	(20,786)	-	160,82	22
267	EMP Death Benefit Revolv Fund	145,437	1,100	-	-	146,53	37
268	Okla Emerg Resp Syst Stab & Im	2,818,363	604,976	(189,866)	-	3,233,4	72



Oklahoma State Department of Health Statement of Cash Flow-Continued As of November 30, 2019

Fund	Description	Balance at 7/1/19	Revenue	Expenditures	Transfers	E	nding Balance
284	Dental Loan Repayment Revolvin	396,161	38,639	(204,142)	-		230,658
285	OK Ins Disaster & Emer Med Rev	1,657	-	-	-		1,657
290	Ok Safe Kids Asso Rev Fund	860	-	-	-		860
295	Ok State Ath Comm Revolving Fd	264,959	64,600	(95,641)	-		233,918
340	CMIA Programs Disbursing Fund	686,060	10,999,421	(18,571,542)	7,572,121		686,060
400	Federal Funds	22,893,791	48,471,808	(47,843,279)	-		23,522,319
410	Ryan White Funds	38	1,955,184	(1,929,563)	-		25,660
411	Ryan White Drug Rebate Fund	1,349,950	3,621,160	(4,888,008)	-		83,103
700	WIC REBATE	-	7,572,121	-	(7,572,121)		-
Total C	ther Funds	\$ 74,698,781	\$ 137,409,868	\$ (112,310,969)	\$ 156,461	\$	99,954,141
	State Appropriation 198	161,411	-	3,719	-		165,130
	State Appropriation 199	12,889,603	-	(4,598,169)	-		8,291,434
	State Appropriation 190	-	-	(15,953,434)	25,320,295		9,366,861
	Fund 994 Payroll corrections	45,425	-	(4,841)	-		40,583
	Fund 79901- Clearing Account	8,929,153	(4,869,409)	(36,882)	-		4,022,862
	Fund 79902-Clearing Account OMMA	5,986,304	(4,212,851)	-	-		1,773,453
		\$ 28,011,896	\$ (9,082,260)	\$ (20,589,608)	\$ 25,320,295	\$	23,660,323
Restrict	ed Funds					\$	(70,244,916)
Ending I	Balance	\$ 102,710,676	\$ 128,327,608	\$ (132,900,577)	\$ 25,476,756	\$	53,369,548



^{*****}The Statement of Cash Flow includes all State Fiscal Year Funds
Report Balances to OMES Summary of Receipts and Disbursement Report Less A/P timing adjustment