

EALTH

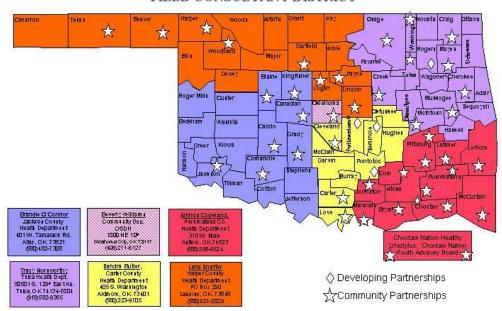
A Look Back To Move Forward

Creek County

The state of Oklahoma has been in a downward health trend since the 1990's, until recently. Through the efforts of the state and county health departments, state and local governments and the individual communities the health of Oklahomans is looking up. However, we could do more to improve the health of the citizens of Oklahoma.

This report focuses on the health factors for the citizens of Creek County. We will take a look back to discover what has been affecting the health of the citizens in order to move forward and make healthy, effective and safe changes for all.

TURNING POINT PARTNERSHIPS and FIELD CONSULTANT DISTRICT



Inside this issue:

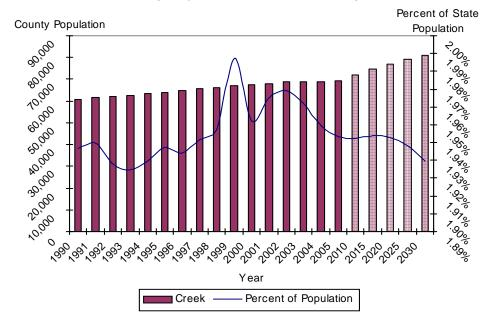
2
2
2
3
4
4
4

Teen Pregnancy	5
Poverty	5
OK By One—State Immunization Data	6
County Health Department Usage	7
Health Care Costs Summary	7
Turning Point	8

Demographics

- Population estimates
 - o 11% increase from 1990 to 2000 (60,915 to 67,367)
 - o 2% increase from 2000 to 2004
- o Ranked 24th for growth in state 2000 Census
- Hispanic/Latino ethnicity = 2%
- Race
 - \circ Whites = 82%
 - Native Americans =«Indian %»
 - o Blacks = 3%
 - Other/Multiple = 6%
- Age
 - o Under 5 = 7%
 - o Over 64 = 13%
 - o Median age = 36.9 years
- Housing units
 - o Occupied = 25,289 (90%)
 - o Vacant = 2,697 (10%)
- Disability (ages 21 to 64) = 24.0% national = 19.2% state = 21.5%
- Individuals below poverty = 13.5% national = 12.4% state = 14.7%

Creek County Population Growth with Projections



Heart disease

accounts for over

\$84 million a year in

medical costs in

CreekCounty.

* Vital Statistics, Health Care Information Systems, OSDH & Centers for Disease Control

Top 10 Leading Causes of Death

The top 10 leading causes of death table on the next page displays a broad picture of the causes of death in Creek County. Since many health-related issues are unique to specific ages, this table provides causes of death by age group at a glance. The causes of death that are present across almost every age group have been highlighted. From 1983 to 1993 heart disease killed 2,329 people in Creek County and

is still the leading cause of death among all age groups. According the Centers for Disease Control, almost \$400,000 is spent on each heart disease-related death. With an average of 225.9 deaths a year, heart disease accounts for over \$84

million a year in medical costs in

Creek County.

Alzheimer's disease and the complications associated with it have increased from the 15th ranked cause of death (1983-1993) to the 7th ranked cause of death in persons 65 and older accounting for a 658% increase in deaths.

525 people in creek county and million a year in inedical costs

With the United States coming in as the most obese country in the world, health care costs related to obesity and poor

nutrition are on the rise.

Nutrition and Obesity

Of the 292 million people in the United States, 129 million are overweight or obese according to their body mass index (BMI). The number of obese (BMI > 29) and overweight (BMI 25-29) Oklahomans has been increasing at the

same rate as the nation, and health care costs are reflecting this downward spiral of health. For persons under the age of 65, on average, health care costs are \$395 more for obese individuals and are even greater for persons over the age of 65.

In 2002-2004, 24.7%

Sensible Foods — Sensible Portions 5 to 9 Fruits & Vegetables a Day

* Behavioral Risk Factor Surveillance System, Health Care Information System, OSDH & Health Affairs Journal, R. Strum, 2002

> (16,992) of people in Creek County were considered obese which accounted for an additional \$6,711,840 in medical costs for the county. These costs are underestimated because they

> > do not take into account the percentage of obese or overweight persons who are over the age of 65.

Top 10 Causes of Death by Age Group

Creek County 1993-2003

RANK	0-4	05-14	15-24	Creek County 25-34 3	unty 1993-2003 35-44	003 45-54	55-64	65+	All Ages
	PERINATAL PERIOD	UNINTENT. INJURY	UNINTENT. INJURY	UNINTENT. INJURY	UNINTENT. INJURY	CANCER	CANCER	HEART DISEASE	HEART DISEASE
7	24	11	62	45	64	166	331	1994	2486
	CONGENITAL ANOMALIES	HEART DISEASE	SUICIDE	SUICIDE	HEART DISEASE	HEART DISEASE	HEART DISEASE	CANCER	CANCER
2	13	3	24	15	54	152	263	1048	1607
	UNINTENT. INJURY	SUICIDE	CANCER	HOMICIDE/ LEGAL	CANCER	UNINTENT. INJURY	BRONCHITIS/ EMPHYSEMA/ ASTHMA	STROKE	STROKE
3	13	3	7	14	44	39	40	438	509
	SIDS	CONGENITAL ANOMALIES	HOMICIDE/ LEGAL	HEART DISEASE	SUICIDE	LIVER DISEASE	STROKE	BRONCHITIS/ EMPHYSEMA/ ASTHMA	BRONCHITIS/ EMPHYSEMA/ ASTHMA
4	8	2	5	13	18	26	36	325	394
	HEART DISEASE	HOMICIDE/ LEGAL	BRONCHITIS/ EMPHYSEMA/ ASTHMA	CANCER	DIABETES MELLITUS	STROKE	DIABETES MELLITUS	DIABETES MELLITUS	UNINTENT. INJURY
2	2	2	2	8	17	24	34	155	368
	CANCER	CANCER	NON- CANCEROUS TUMOR	ΛΙΗ	LIVER DISEASE	DIABETES MELLITUS	UNINTENT. INJURY	INFLUENZA/ PNEUMONIA	DIABETES MELLITUS
9	2	_	_	8	11	21	31	149	223
	SEPTICEMIA (BLOOD POISONING)	NON- CANCEROUS TUMOR	CONGENITAL	FIVE CAUSES TIED	BRONCHITIS/ EMPHYSEMA/ ASTHMA	BRONCHITIS/ EMPHYSEMA/ ASTHMA	INFLUENZA/ PNEUMONIA	ALZHEIMER'S DISEASE	INFLUENZA/ PNEUMONIA
7	2	1	1	2	6	16	13	144	175
	FIVE CAUSES TIED	INFLUENZA/ PNEUMONIA	HEART DISEASE		HOMICIDE/ LEGAL	SUICIDE	LIVER DISEASE	UNINTENT. INJURY	ALZHEIMER'S DISEASE
∞	1	_	_		8	13	12	102	146
		ОТНЕК	INFLUENZA/ PNEUMONIA		STROKE	HOMICIDE/ LEGAL	SUICIDE	ATHERO- SCLEROSIS	SUICIDE
6		5	1		8	8	8	73	97
			SEPTICEMIA (BLOOD POISONING)		ΛΙΗ	INFLUENZA/ PNEUMONIA	ATHERO- SCLEROSIS	KIDNEY DISEASE	ATHERO- SCLEROSIS
10			1		7	8	7	69	80
Opto	Data source: Vital Statistics Health Care Inform	Histor Hoolth	Care Informatio	Cacioly Oklahoma		State Department of Health	4+1 ++		

Data source: Vital Statistics, Health Care Information Division, Oklahoma State Department of Health Produced by: Injury Prevention Service, Oklahoma State Department of Health

Injury and Violence

Across the nation and the state of Oklahoma, unintentional and violence-related injuries are on the rise. Unintentional injuries account for the 4th leading cause of death in the United States and the 5th leading cause of death in Oklahoma from 1999-2002. For persons ages 1 to 44 in Oklahoma, unintentional injuries are the leading cause of death.

This trend does not change much in Creek County. Unintentional injuries are the leading cause of death from ages 5 to 44.

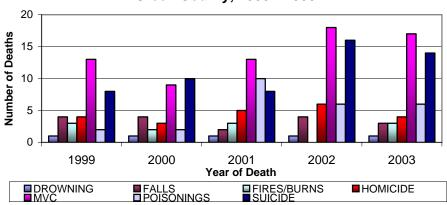
It is estimated that for every motor vehicle-related death \$1.1 million in economic costs are incurred. For Creek County which has an average of 14 motor vehicle-related deaths a year,

that translates to almost \$16 million a year.

Violence-related injuries (homicide

and suicide) in Creek County are ranked in the top 10 in seven of the eight age groups (see Top 10 list on page 3).

Injury and Violence-Related Deaths in Creek County, 1999 - 2003



* Vital Statistics, Health Care Information Systems, OSDH & Centers for Disease Control

Tobacco Use

According to the 2005 State of the State's Health Report, tobacco use among Oklahomans has remained fairly stable from 1990 to 2002. Oklahoma has been consistently higher in its tobacco use than the nation and is 30% higher than the nation on the amount of tobacco consumed per capita (103 packs vs. 79 packs).

Tobacco use is no longer just the

problem of the individual but also the community as a whole. With health

care costs on the rise, targeting areas such as tobacco use is an effective way to control those costs.

In 2002, the CDC estimated that a person that used to-bacco accrued over \$3,300 in health care costs per year. According to the Be-

havioral Risk Factor Surveillance System, it is estimated that 22.6% (15,547)

of people in Creek County use tobacco of some sort. Medical costs accumulated by those persons are over \$21 million a year for Creek County.

"Medical costs accumulated by those persons are over \$21 million a year for Creek County"

Physical Activity, Wellness and Diabetes

The increasing inactivity of the U.S. population is contributing to an increase in numerous poor health-related outcomes. Physical inactivity robs the body of precious energy needed to function properly, in turn health declines and rates of various chronic diseases escalate.

According to the 2002-2004 Behavioral Risk Factor Surveillance System (BRFSS), it is estimated that 36.4%

(25,041) of people in Creek County had no leisure activity in the past month at the time they were surveyed.

The BRFSS also indicated that 6.4% (4,403) of Creek County citizens have been diagnosed by a health professional as having diabe-



Increase activity gradually. Moderate exercise for 30 minutes 5 days a week.

* Behavioral Risk Factor Surveillance System, Health Care Information System, OSDH & American Diabetes Association, 2002

tes. In 2002, the per capita annual healthcare costs for people with diabetes was \$13,243 compared to \$2,560 for people without diabetes. Persons with diabetes accumulated health care costs of \$58,308,929.00 in one year for Creek County.

Teen Pregnancy

While births to teen mothers (age 15 to 19) are on the decline in both the U.S. and Oklahoma, Oklahoma has moved up in rank from 13th to 8th in the country. In 1993 the rate of teen births

was 60.0 (per 1,000 15-19 year old females) in the U.S. and 66.6 in Oklahoma. In 2003, the rate decreased to 41.7 in the U.S. and 55.8 in Oklahoma, a decrease of

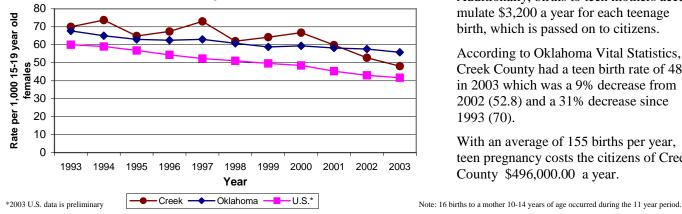
31% and 7%, respectively.

Children of teen mothers are more likely to display poor health and social outcomes than those of older mothers, such as premature birth, low birth weight, higher rates of abuse and neglect, and more likely to go to foster care or do poorly in school. Additionally, births to teen mothers accumulate \$3,200 a year for each teenage birth, which is passed on to citizens.

According to Oklahoma Vital Statistics, Creek County had a teen birth rate of 48.1 in 2003 which was a 9% decrease from 2002 (52.8) and a 31% decrease since 1993 (70).

With an average of 155 births per year, teen pregnancy costs the citizens of Creek County \$496,000.00 a year.

Rate of Live Births to Teen Mothers Ages 15-19, Creek County, 1993 to 2003



Poverty

* U.S. Census Bureau

As the nation advances in technology and the ability to detect and prevent disease at an earlier stage, persons that are impoverished carry a large burden of poor health outcomes. Higher incidences of unplanned or unwanted pregnancies, teen pregnancy, inadequate prenatal care, higher rates of low-birth-weight babies, infant deaths and low immunization rates are all associated with poverty along with a myriad of other adverse health outcomes.

According to the 2000 census, 13.5% of persons in Creek County for whom poverty status was known had an income below what was needed to live at the federal poverty level. Creek County is 8% below the state (14.7%) and 9% above the nation (12.4%) for persons with incomes below the federal poverty level.

Income to Poverty Ratio, Creek County, 2000 Census						
Poverty level	Total	50% below	51% to 99% below	poverty level to 149% above	150% to 199% above	200% and above
Population	66,283	3,270	5,654	7,712	7,942	41,705
Cumulative Population		3,270	8,924	16,636	24,578	66,283
% of Total	100.0%	4.9%	8.5%	11.6%	12.0%	62.9%
Cumulative %		4.9%	13.5%	25.1%	37.1%	100.0%

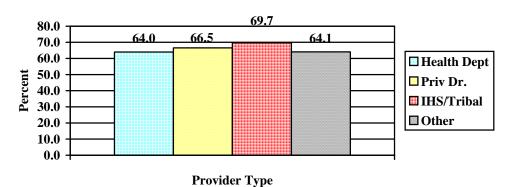
CREEK COUNTY Page 5

OK By One - State Immunization Data

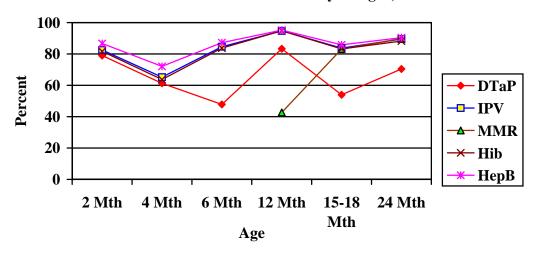
2003-04 Immunization Coverage Rates



4:3:1:3:3 Coverage by Location of Shots, Oklahoma, 2004



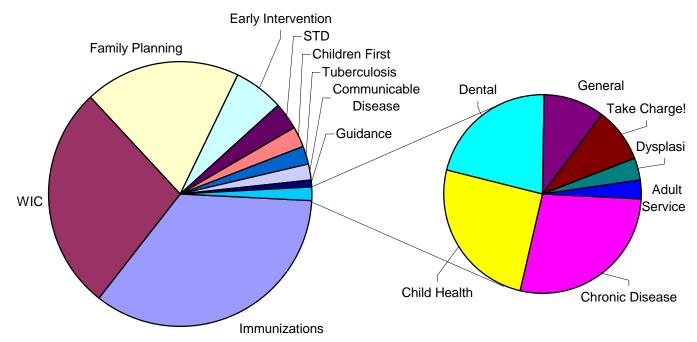
Oklahoma Children On Schedule by Antigen, 2004



**Note: County level data will be available soon.

County Health Department Usage

Attended Appointments for Creek County Health Department, State Fiscal Year 05



Health Care Costs Summary

Cardiovascular Disease (Heart Disease)

- Average 226 deaths a year
- \$369,476.69 per death
- Total—\$83,501,731.94 a year

Obesity

- 24.7% of population (16,992)
- \$395.00 in additional medical costs per person
- Total—\$6,711,840.00



Motor Vehicle-Related Injury Death

- Average 14 deaths per year
- \$1,120,000.00 in economic costs per death
- Total—\$15,680,000.00 a year

Tobacco Use

- 22.6% of population (15,547)
- \$3,300.00 in health care costs
- Total—\$51,305,100.00 a year

Diabetes

- 6.4% of population (4,403)
- \$13,243.00 in healthcare costs a year
- Total—\$58,308,929.00 a year

Teen Pregnancy

- Average of 155 births to teen mothers per year
- \$3,200.00 in costs for each birth a year
- Total—\$496,000.00 a year

Grand Total for Creek County:

\$216,003,600.94

CREEK COUNTY Page 7



OKLAHOMA STATE DEPARTMENT OF HEALTH

Community Health Services Community Development Service

> 1000 NE 10th St, Rm 508 Oklahoma City, OK 73117 Phone: 405-271-6127 Fax: 405-271-1225

Creek County Health Department

1808 South Hickory Sapulpa, OK 74066 918-224-5531

420 East Broadway Drumright, OK 74030 918-352-9581

408 West 4th Bristow, 0K 74010 918-367-3341

Report compiled by:
Miriam McGaugh, M.S.
Community Development Service, OSDH
Kelly Baker, MPH
Health Care Information Systems, OSDH

The Oklahoma Turning Point Initiative is public health improvement in action. The success of the Turning Point process involves a partnership between the state and county departments of health, local communities, and policy-makers. The Oklahoma Turning point engine is fueled by a community-based decision making process whereby local communities tap into the capacities, strengths, and vision of their citizens to create and promote positive, sustainable changes in the public health system, and the public's health.

Bristow Turning Point

We want to say thank you to all the people who have made Bristow Turning Point a success.

- Bristow Medical Center
- Bristow News
- Bristow Public Schools
- City of Bristow
- Community Bank
- Creek County Health Department
- KREK Radio
- Ministerial Alliance
- Spirit Bank
- Sports Complex

