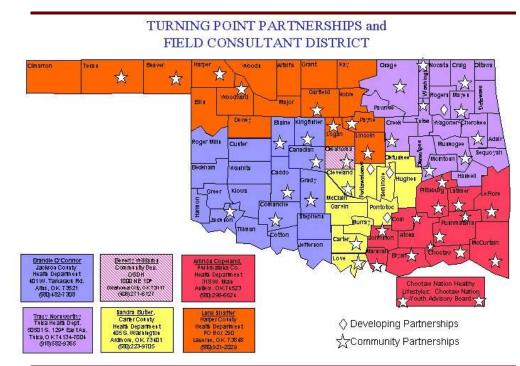


# A Look Back To Move Forward

### **Dewey County**

The state of Oklahoma has been in a downward health trend since the 1990's, until recently. Through the efforts of the state and county health departments, state and local governments and the individual communities the health of Oklahomans is looking up. However, we could do more to improve the health of the citizens of Oklahoma.

This report focuses on the health factors for the citizens of Dewey County. We will take a look back to discover what has been affecting the health of the citizens in order to move forward and make healthy, effective and safe changes for all.



### Inside this issue:

County Demographics	2
Top 10 Leading Causes of Death	2
Nutrition & Obesity	2
Top 10 Leading Causes of Death Table	3
Injury & Violence	4
Tobacco use	4
Physical Activity, Wellness & Diabetes	4

Teen Pregnancy	5
Poverty	5
OK By One-State Immunization Data	6
County Health Department Usage	7
Health Care Costs Summary	7
Turning Point	8

County EALTH I ы. 0 S Z ₫ Σ Σ 0 I 2 đ ◀ ۵. ¥ ш 0 0

### **Demographics**

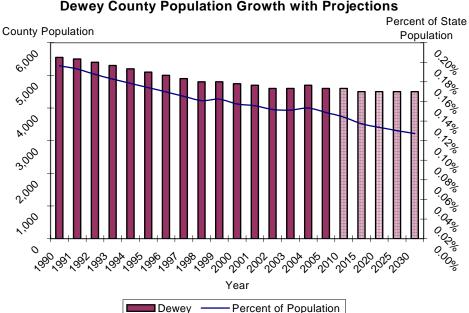
#### \* U.S. Census Bureau

#### Population estimates

- 15% decrease from 1990 to 2000 0 (5.551 to 4.743)
- 1% decrease from 2000 to 2004 0
- Ranked 56<sup>th</sup> for growth in state 0

#### 2000 Census

- Hispanic/Latino ethnicity = 3%
- Race
  - Whites = 92%0
  - Native Americans =5% 0
  - Blacks =0% 0
  - 0 Other/Multiple = 3%
- Age
  - Under 5 = 5%0
  - Over 64 = 21%0
  - Median age = 43.0 years 0
- Housing units
  - Occupied = 1,962 (81%)0
  - Vacant = 463 (19%)0
- Disability (ages 21 to 64) = 20.5%national = 19.2% state = 21.5%
- Individuals below poverty = 15.0%national = 12.4% state = 14.7%



Heart disease

accounts for almost

\$8 million a year in

medical costs in

**Dewey County.** 

## **Top 10 Leading Causes of Death**

The top 10 leading causes of death table on the next page displays a broad picture of the causes of death in Dewey County. Since many health-related issues are unique to specific ages, this table provides causes of death by age group at a glance. The causes of death that are present across almost every age group have been highlighted. From 1983 to 1993 heart disease killed 294 people in Dewey County and is

still the leading cause of death among all age groups. According to the Centers for Disease Control, almost \$400,000 is spent on each heart diseaserelated death. With an average of 23.4 deaths a year, heart disease accounts for almost \$8

million a year in medical costs in

\* Vital Statistics, Health Care Information Systems, OSDH & Centers for Disease Control

Dewey County.

\* Behavioral Risk Factor Surveillance System, Health Care Information System, OSDH

& Health Affairs Journal, R. Strum, 2002

Alzheimer's disease and the complications associated with it have increased from the 13<sup>th</sup> ranked cause of death (1983-1993) to the 10<sup>th</sup> ranked cause of death in persons 65 and older accounting for a 300% increase in deaths.

### Nutrition and Obesity

With the United States coming in as the most obese country in the world, health care costs related to obesity and poor nutrition are on the rise.

Of the 292 million people in the United States, 129 million are overweight or obese according to their body mass index (BMI). The number of obese (BMI > 29) and overweight (BMI 25-29) Oklahomans has been increasing at the

same rate as the nation, and health care costs are reflecting this downward spiral of health. For persons under the age of 65, on average, health care costs are \$395 more for obese individuals and are even greater for persons over the age of 65.

In 2001-2005, 27.5%



Sensible Foods - Sensible Portions 5 to 9 Fruits & Vegetables a Day

(1,251) of people in Dewey County were considered obese which accounted for an additional \$494,145 in medical costs for the county. These costs are underestimated because they do

not take into account the percentage of obese or overweight persons who are over the age of 65.

### **Dewey County Population Growth with Projections**

Top 10 Causes of Death by Age Group Dewey County 1993-2003

		L C			2	, , ,		L	•
RANK	0-4	05-14	15-24	25-34	35-44	45-54	55-64	65+	All Ages
	CONGENITAL ANOMALIES	UNINTENT. INJURY	UNINTENT. INJURY	UNINTENT. INJURY	HEART DISEASE	CANCER	CANCER	HEART DISEASE	HEART DISEASE
1	3	2	7	5	6	6	30	222	257
	PERINATAL PERIOD	LEGAL LEGAL	HEART DISEASE	CANCER	UNINTENT. INJURY	HEART DISEASE	HEART DISEASE	CANCER	CANCER
2	2	1	1	1	3	6	20	159	199
	SIDS		INFLUENZA/ PNEUMONIA	DIABETES MELLITUS	CANCER	ATHERO- SCLEROSIS	ATHERO- SCLEROSIS	STROKE	STROKE
3	2		1	1	2	2	5	107	113
	UNINTENT. INJURY			HEART DISEASE	DIABETES MELLITUS	KIDNEY DISEASE	BRONCHITIS/ EMPHYSEMA/ ASTHMA	ATHERO- SCLEROSIS	ATHERO- SCLEROSIS
4	2			-	-	2	5	59	66
I	CANCER			HOMICIDE/ LEGAL	LIVER DISEASE	LIVER DISEASE	STROKE	BRONCHITIS/ EMPHYSEMA/ ASTHMA	BRONCHITIS/ EMPHYSEMA/ ASTHMA
5	1			1	1	2	5	39	44
	HEART DISEASE			SUICIDE	SEPTICEMIA (BLOOD POISONING)	UNINTENT. INJURY	UNINTENT. INJURY	DIABETES MELLITUS	UNINTENT. INJURY
6	1			1	1	2	4	28	42
	OTHER			отнек	SUICIDE	HOMICIDE/ LEGAL	DIABETES MELLITUS	INFLUENZA/ PNEUMONIA	DIABETES MELLITUS
7	4			1	1	1	2	23	32
					отнек	SEPTICEMIA (BLOOD POISONING)	SIX CAUSES TIED	UNINTENT. INJURY	INFLUENZA/ PNEUMONIA
ω					4	-	<del>.</del> –	17	24
						STROKE		KIDNEY DISEASE	KIDNEY DISEASE
6						1		16	19
						SUICIDE		ALZHEIMER'S DISEASE	ALZHEIMER'S DISEASE
10						٢		12	13
Data sc	ource: Vital Sta	<i>tistics</i> , Health (	Care Informatio	n Division, Ok	Data source: Vital Statistics , Health Care Information Division, Oklahoma State Department of Health	epartment of H	ealth		

DEWEY COUNTY

Produced by: Injury Prevention Service, Oklahoma State Department of Health

Jul-05

## **Injury and Violence**

Across the nation and the state of Oklahoma, unintentional and violencerelated injuries are on the rise. Unintentional injuries account for the 4th leading cause of death in the United States and the 5th leading cause of death in Oklahoma from 1999-2002. For persons ages 1 to 44 in Oklahoma, unintentional injuries are the leading cause of death.

This trend does not change much in Dewey County. Unintentional injuries are the leading cause of death from ages 5 to 34.

It is estimated that for every motor vehicle-related death \$1.1 million in economic costs are incurred. For Dewey County which has an average of 2.4 motor vehicle-related deaths a year,

### **Tobacco Use**

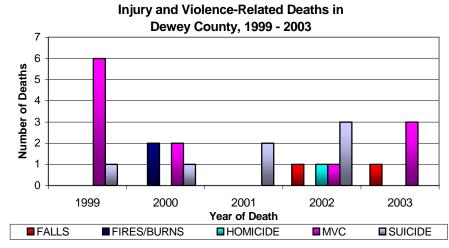
According to the 2005 State of the State's Health Report, tobacco use among Oklahomans has remained fairly stable from 1990 to 2002. Oklahoma has been consistently higher in its tobacco use than the nation and is 30% higher than the nation on the amount of tobacco consumed per capita (103 packs vs. 79 packs).

Tobacco use is no longer just the

that translates to almost \$3 million a year.

Violence-related injuries (homicide

and suicide) in Dewey County are ranked in the top 10 in five of the eight age groups (see Top 10 list on page 3).



\*No homicides/legal intervention or poisoning deaths occurred during this time period

problem of the individual but also the community as a whole. With health

care costs on the rise, targeting areas such as tobacco use is an effective way to control those costs.

In 2002, the CDC estimated that a person that used tobacco accrued over \$3,300 in health care costs per year. According to the Behavioral Risk Factor Surveillance System, it is estimated that 27.3% (1.242)

\* *Vital Statistics,* Health Care Information Systems, OSDH &

**Centers for Disease Control** 

"Medical costs accumulated by those persons are over **\$4** million a year for Dewey County" of people in Dewey County use tobacco of some sort. Medical costs accumulated by those persons are over \$4 million a year for Dewey County.

\* *Behavioral Risk Factor Surveillance System,* Health Care Information System, OSDH & American Diabetes Association, 2002

### Physical Activity, Wellness and Diabetes

The increasing inactivity of the U.S. population is contributing to an increase in numerous poor health-related outcomes. Physical inactivity robs the body of precious energy needed to function properly, in turn health declines and rates of various chronic diseases escalate.

According to the 2002-2004 Behavioral Risk Factor Surveillance System (BRFSS), it is estimated that 29.4% (1,337) of people in Dewey County had no leisure activity in the past month at the time they were surveyed.

The BRFSS also indicated that 1.6% (73) of Dewey County citizens have been diagnosed by a health professional as having diabe-



Increase activity gradually. Moderate exercise for 30 minutes 5 days a week. tes. In 2002, the per capita annual healthcare costs for people with diabetes was \$13,243 compared to \$2,560 for people without diabetes. Persons with diabetes accumulated health care costs of \$966,739.00 in one year for Dewey County.

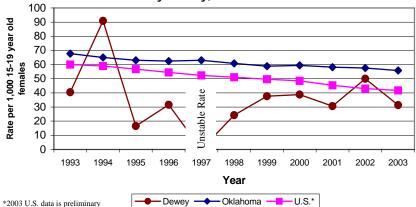
\* Sawhill V., *Policy Brief #8*, The Brookings Institute; *Vital Statistics*, Health Care Information Systems, OSDH & National Vital Statistics, Centers for Disease Control

## **Teen Pregnancy**

While births to teen mothers (age 15 to 19) are on the decline in both the U.S. and Oklahoma, Oklahoma has moved up in rank from 13th to 8th in the country. In 1993 the rate of teen births

was 60.0 (per 1,000 15-19 year old females) in the U.S. and 66.6 in Oklahoma. In 2003, the rate decreased to 41.7 in the U.S. and 55.8 in Oklahoma, a decrease of

Rate of Live Births to Teen Mothers, Ages 15-19, Dewey County, 1993 to 2003



31% and 7%, respectively.

Children of teen mothers are more likely to display poor health and social outcomes than those of older mothers, such as premature birth, low birth weight, higher rates of abuse and neglect, and more likely to go to foster care or do poorly in school. Additionally, births to teen mothers accumulate \$3,200 a year for each teenage birth, which is passed on to citizens.

According to Oklahoma Vital Statistics, Dewey County had a teen birth rate of 31.4 in 2003 which was a 37% decrease from 2002 (50) and a 22% decrease since 1993 (40.5).

With an average of 7 births per year, teen pregnancy costs the citizens of Dewey County \$22,400.00 a year.

Note: 0 births to a mother 10-14 years of age occurred during the 11 year period.

## Poverty

As the nation advances in technology and the ability to detect and prevent disease at an earlier stage, persons that are impoverished carry a large burden of poor health outcomes. Higher incidences of unplanned or unwanted pregnancies, teen pregnancy, inadequate prenatal care, higher rates of low-birth-weight babies, infant deaths and low immunization rates are all associated with poverty along with a myriad of other adverse health outcomes.

According to the 2000 census, 15.0% of persons in Dewey County

\* U.S. Census Bureau

for whom poverty status was known had an income below what was needed to live at the federal poverty level. Dewey County is 2% above the state (14.7%) and 21% above the nation (12.4%) for persons with incomes below the federal poverty level.

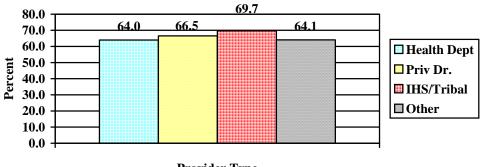
Income to Poverty Ratio, Dewey County, 2000 Census								
Poverty level	Total	50% below	51% to 99% below	poverty level to 149% above	150% to 199% above	200% and above		
Population	4,594	257	430	667	628	2,612		
Cumulative Population		257	687	1,354	1,982	4,594		
% of Total	100.0%	5.6%	9.4%	14.5%	13.7%	56.9%		
Cumulative %		5.6%	15.0%	29.5%	43.1%	100.0%		

\* 2 Year-old Immunization Survey, Immunization Service, OSDH

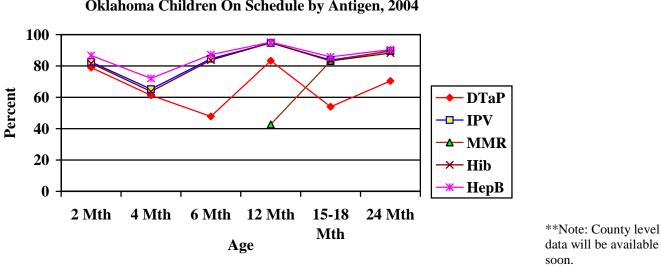


2003-04 Immunization Coverage Rates

4:3:1:3:3 Coverage by Location of Shots, Oklahoma, 2004

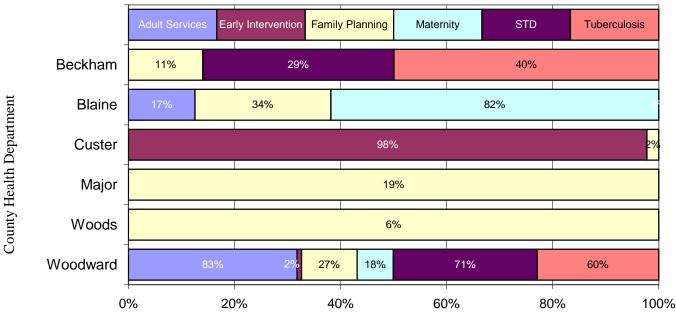






### Oklahoma Children On Schedule by Antigen, 2004

### Dewey County Resident Visits to County Health Departments by Health Service, State Fiscal Year 05



Percent of Visits

### Health Care Costs Summary

Cardiovascular Disease (Heart Disease) Motor Vehicle-Related Injury Death

- Average 23 deaths a year
- \$369,476.69 per death
- Total— \$8,497,963.87 a year

#### Obesity

- 27.5% of population (1,251)
- \$395.00 in additional medical costs per person
- Total—\$494,145.00



- Average 2.4 deaths per year
- \$1,120,000.00 in economic costs per death
- Total—\$2,688,000.00 a year

#### Tobacco Use

- 27.3% of population (1,242)
- \$3,300.00 in health care costs
- Total \$4,098,600.00 a year

#### Diabetes

- 1.6% of population (73)
- \$13,243.00 in healthcare costs a year
- Total—\$966,739.00 a year

#### Teen Pregnancy

- Average of 7 births to teen mothers per year
- \$3,200.00 in costs for each birth a year
- Total—\$22,400.00 a year

### **Grand Total for Dewey County:**

\$5,505,966.90

DEWEY COUNTY



#### OKLAHOMA STATE DEPARTMENT OF HEALTH

Community Health Services Community Development Service

> 1000 NE 10th St, Room 508 Oklahoma City, OK 73117 Phone: 405-271-6127 Fax: 405-271-1225 Email: miriamm@health.ok.gov

### Looking Back to Move Forward

Report compiled by: Miriam McGaugh, M.S. Community Development Service, OSDH Kelly Baker, MPH Health Care Information Systems, OSDH The Oklahoma Turning Point Initiative is public health improvement in action. The success of the Turning Point process involves a partnership between the state and county departments of health, local communities, and policy-makers. The Oklahoma Turning point engine is fueled by a community-based decision making process whereby local communities tap into the capacities, strengths, and vision of their citizens to create and promote positive, sustainable changes in the public health system, and the public's health.

