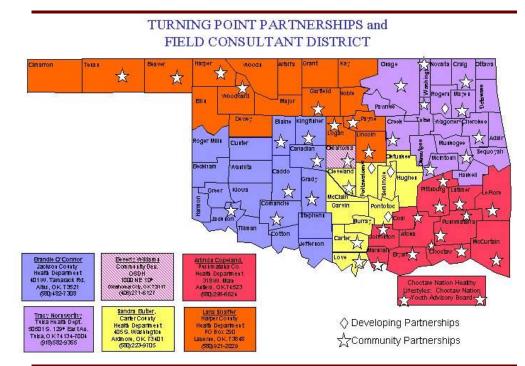


A Look Back To Move Forward

Jackson County

The state of Oklahoma has been in a downward health trend since the 1990's, until recently. Through the efforts of the state and county health departments, state and local governments and the individual communities the health of Oklahomans is looking up. However, we could do more to improve the health of the citizens of Oklahoma.

This report focuses on the health factors for the citizens of Jackson County. We will take a look back to discover what has been affecting the health of the citizens in order to move forward and make healthy, effective and safe changes for all.



Inside this issue:

County Demographics	2
,	
Top 10 Leading Causes of Death	2
Nutrition & Obesity	2
Top 10 Leading Causes of Death Table	3
Injury & Violence	4
Tobacco use	4
Physical Activity, Wellness & Diabetes	4

Teen Pregnancy	5
Poverty	5
OK By One-State Immunization Data	6
County Health Department Usage	7
Health Care Costs Summary	7
Turning Point	8

County HEALTH L. 0 S Z ₫ Σ Σ 0 I 2 đ ◀ ۵. ¥ ш 00

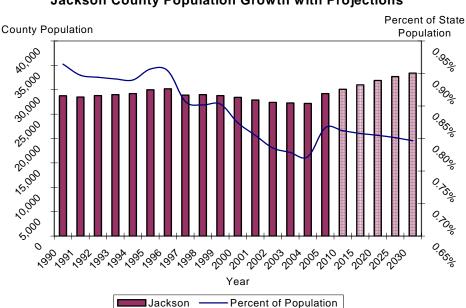
Demographics

* U.S. Census Bureau

- · Population estimates
 - 1% decrease from 1990 to 2000 (28,764 to 28,439)
 - 4% decrease from 2000 to 2004
 - \circ Ranked 66th for growth in state

2000 Census

- Hispanic/Latino ethnicity = 16%
- Race
 - \circ Whites = 76%
 - Native Americans =2%
 - o Blacks =8%
 - \circ Other/Multiple = 14%
- Age
 - Under 5 = 8%
 - Over 64 = 12%
 - \circ Median age = 33.0 years
- Housing units
 - Occupied = 10,590 (86%)
 - Vacant = 1,787 (14%)
- Disability (ages 21 to 64) = 17.0% national = 19.2% state = 21.5%
- Individuals below poverty = 16.2% national = 12.4% state = 14.7%



Heart disease

accounts for almost

\$33 million a year in

medical costs in

Jackson County.

Top 10 Leading Causes of Death

The top 10 leading causes of death table on the next page displays a broad picture of the causes of death in Jackson County. Since many health-related issues are unique to specific ages, this table provides causes of death by age group at a glance. The causes of death that are present across almost every age group have been highlighted. From 1983 to 1993 heart disease killed 952 people in Jackson County and is still the leading cause of death among all age groups. According to the Centers for Disease Control, almost \$400,000 is spent on each heart diseaserelated death. With an average of 88.6 deaths a year, heart disease accounts for almost

\$33 million a year in medical costs

* *Vital Statistics*, Health Care Information Systems, OSDH & Centers for Disease Control

in Jackson County.

Alzheimer's disease and the complications associated with it have increased from the 11th ranked cause of death (1983-1993) to the 7th ranked cause of death in persons 65 and older accounting for a 133% increase in deaths.

* *Behavioral Risk Factor Surveillance System,* Health Care Information System, OSDH & *Health Affairs Journal*, R. Strum, 2002

Nutrition and Obesity

With the United States coming in as the most obese country in the world, health care costs related to obesity and poor nutrition are on the rise.

Of the 292 million people in the United States, 129 million are overweight or obese according to their body mass index (BMI). The number of obese (BMI > 29) and overweight (BMI 25-29) Oklahomans has been increasing at the same rate as the nation, and health care costs are reflecting this downward spiral of health. For persons under the age of 65, on average, health care costs are \$395 more for obese individuals and are even greater for persons over the age of 65.

In 2002-2004, 28.3%



Sensible Foods – Sensible Portions 5 to 9 Fruits & Vegetables a Day

(7,737) of people in Jackson County were considered obese which accounted for an additional \$3,056,115 in medical costs for the county. These costs are underestimated because they

do not take into account the percentage of obese or overweight persons who are over the age of 65.

STATE OF THE COUNTY'S HEALTH REPORT

Jackson County Population Growth with Projections

Group	
Age	003
by	93-3
Death	intv 19
of	C C
Top 10 Causes of Death by Age Group	Jackson County 1993-2003
10	
Тор	

				Jackson C	Jackson County 1993-2003	-2003			
Rank	0-4	05-14	15-24	25-34	35-44	45-54	55-64	65+	All Ages
	PERINATAL PERIOD	UNINTENT. INJURY	UNINTENT. INJURY	UNINTENT. INJURY	CANCER	HEART DISEASE	CANCER	HEART DISEASE	HEART DISEASE HEART DISEASE
1	15	3	22	14	15	49	97	809	976
	CONGENITAL ANOMALIES	BRONCHITIS/ EMPHYSEMA/ ASTHMA	HOMICIDE/ LEGAL	SUICIDE	HEART DISEASE	CANCER	HEART DISEASE	CANCER	CANCER
2	6	1	8	6	14	38	96	397	556
	UNINTENT. INJURY	OTHER	SUICIDE	CANCER	UNINTENT. INJURY	UNINTENT. INJURY	BRONCHITIS/ EMPHYSEMA/ ASTHMA	STROKE	STROKE
3	5	2	8	4	11	13	21	323	347
	HEART DISEASE		CONGENITAL ANOMALIES	HEART DISEASE	SUICIDE	BRONCHITIS/ EMPHYSEMA/ ASTHMA	STROKE	BRONCHITIS/ EMPHYSEMA/ ASTHMA	BRONCHITIS/ EMPHYSEMA/ ASTHMA
4	3		4	3	6	8	12	129	161
	HOMICIDE/ LEGAL		CANCER	HOMICIDE/ LEGAL	DIABETES MELLITUS	DIABETES MELLITUS	LIVER DISEASE	INFLUENZA/ PNEUMONIA	INFLUENZA/ PNEUMONIA
5	3		3	3	4	8	10	106	120
	HERNIA		STROKE	DIABETES MELLITUS	INFLUENZA/ PNEUMONIA	LIVER DISEASE	UNINTENT. INJURY	KIDNEY DISEASE	UNINTENT. INJURY
6	1		-	2	3	8	6	43	102
	KIDNEY DISEASE		HEART DISEASE	BRONCHITIS/ EMPHYSEMA/ ASTHMA	HOMICIDE/ LEGAL	STROKE	DIABETES MELLITUS	ALZHEIMER'S DISEASE	DIABETES MELLITUS
7	1		1	-	2	6	8	35	57
	SEPTICEMIA (BLOOD POISOINING)		SEPTICEMIA (BLOOD POISOINING)	CONGENITAL ANOMALIES	LIVER DISEASE	HOMICIDE/ LEGAL	INFLUENZA/ PNEUMONIA	DIABETES MELLITUS	KIDNEY DISEASE
8	1		1	6	2	6	7	35	50
	OTHER		OTHER	NUTRITIONAL DEFICIENCY	KIDNEY DISEASE	SUICIDE	KIDNEY DISEASE	PNEUMONITIS	SUICIDE
6	6		2	1	2	6	3	27	38
					NН	SEPTICEMIA (BLOOD POISOINING)	TWO CAISES TIED	UNINTENT. INJURY	ALZHEIMER'S DISEASE
10					1	5	2	24	36
Data s Produe	Data source: <i>Vital Statistics</i> , Health Care Information Division, Oklahoma State Department of Health Produced by: Community Development Service, Community Health Service, Oklahoma State Department of Health	<i>itistics</i> , Health (inity Developme	Care Informatic ent Service, Co	on Division, Okl mmunity Healtl	nformation Division, Oklahoma State Department of Health rvice, Community Health Service, Oklahoma State Departn	epartment of He noma State Dep	ealth bartment of Hea	alth	Jul-05

Produced by: Community Development Service, Community Health Service, Oklahoma State Department of Health

* *Vital Statistics*, Health Care Information Systems, OSDH & National Safety Council

Injury and Violence

Across the nation and the state of Oklahoma, unintentional and violencerelated injuries are on the rise. Unintentional injuries account for the 4th leading cause of death in the United States and the 5th leading cause of death in Oklahoma from 1999-2002. For persons ages 1 to 44 in Oklahoma, unintentional injuries are the leading cause of death.

This trend does not change much in Jackson County. Unintentional injuries are the leading cause of death from ages 5 to 34.

It is estimated that for every motor vehicle-related death \$1.1 million in economic costs are incurred. For Jackson County which has an average of 5 motor vehicle-related deaths a year, that

Tobacco Use

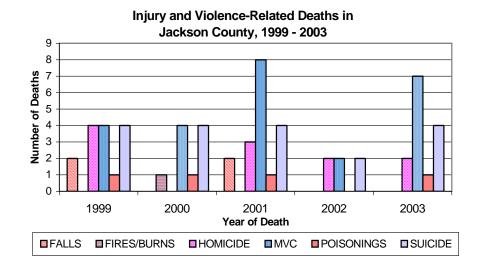
According to the 2005 State of the State's Health Report, tobacco use among Oklahomans has remained fairly stable from 1990 to 2002. Oklahoma has been consistently higher in its tobacco use than the nation and is 30% higher than the nation on the amount of tobacco consumed per capita (103 packs vs. 79 packs).

Tobacco use is no longer just the

translates to almost \$6 million a year.

Violence-related injuries (homicide

and suicide) in Jackson County are ranked in the top 10 in five of the eight age groups (see Top 10 list on page 3).



* *Vital Statistics,* Health Care Information Systems, OSDH & Centers for Disease Control

problem of the individual but also the community as a whole. With health

care costs on the rise, targeting areas such as tobacco use is an effective way to control those costs.

In 2002, the CDC estimated that a person that used tobacco accrued over \$3,300 in health care costs per year. According to the Behavioral Risk Factor Surveillance System, it is estimated that 26.9% (7,354)

"Medical costs accumulated by those persons are over **\$24 million a year** for Jackson County" of people in Jackson County use tobacco of some sort. Medical costs accumulated by those persons are over \$24 million a year for Jackson County.

* *Behavioral Risk Factor Surveillance System,* Health Care Information System, OSDH & American Diabetes Association, 2002

Physical Activity, Wellness and Diabetes

The increasing inactivity of the U.S. population is contributing to an increase in numerous poor health-related outcomes. Physical inactivity robs the body of precious energy needed to function properly, in turn health declines and rates of various chronic diseases escalate.

According to the 2002-2004 Behavioral Risk Factor Surveillance System (BRFSS), it is estimated that 31.1% (8,502) of people in Jackson County had no leisure activity in the past month at the time they were surveyed.

The BRFSS also indicated that 12.9% (3,527) of Jackson County citizens have been diagnosed by a health professional as having dia-



Increase activity gradually. Moderate exercise for 30 minutes 5 days a week. betes. In 2002, the per capita annual healthcare costs for people with diabetes was \$13,243 compared to \$2,560 for people without diabetes. Persons with diabetes accumulated health care costs of \$46,708,061.00 in one year for Jackson County.

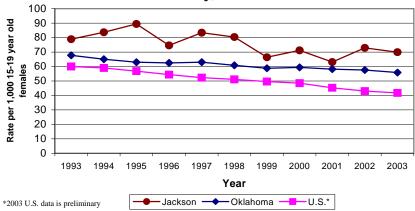
* Sawhill V., *Policy Brief #8*, The Brookings Institute; *Vital Statistics*, Health Care Information Systems, OSDH & National Vital Statistics, Centers for Disease Control

Teen Pregnancy

While births to teen mothers (age 15 to 19) are on the decline in both the U.S. and Oklahoma, Oklahoma has moved up in rank from 13th to 8th in the country. In 1993 the rate of teen births

was 60.0 (per 1,000 15-19 year old females) in the U.S. and 66.6 in Oklahoma. In 2003, the rate decreased to 41.7 in the U.S. and 55.8 in Oklahoma, a decrease of

Rate of Live Births to Teen Mothers,Ages 15-19, Jackson County, 1993 to 2003



31% and 7%, respectively.

Children of teen mothers are more likely to display poor health and social outcomes than those of older mothers, such as premature birth, low birth weight, higher rates of abuse and neglect, and more likely to go to foster care or do poorly in school. Additionally, births to teen mothers accumulate \$3,200 a year for each teenage birth, which is passed on to citizens.

According to Oklahoma Vital Statistics, Jackson County had a teen birth rate of 69.9 in 2003 which was a 4% decrease from 2002 (72.9) and a 11% decrease since 1993 (78.9).

With an average of 80 births per year, teen pregnancy costs the citizens of Jackson County \$256,000.00 a year.

Note: 21 births to a mother 10-14 years of age occurred during the 11 year period.

Poverty

As the nation advances in technology and the ability to detect and prevent disease at an earlier stage, persons that are impoverished carry a large burden of poor health outcomes. Higher incidences of unplanned or unwanted pregnancies, teen pregnancy, inadequate prenatal care, higher rates of low-birth-weight babies, infant deaths and low immunization rates are all associated with poverty along with a myriad of other adverse health outcomes.

According to the 2000 census, 16.2% of persons in Jackson

* U.S. Census Bureau

County for whom poverty status was known had an income below what was needed to live at the federal poverty level. Jackson County is 10% above the state (14.7%) and 31% above the nation (12.4%) for persons with incomes below the federal poverty level.

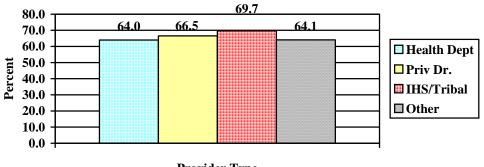
Income to Poverty Ratio, Jackson County, 2000 Census							
Poverty level	Total	50% below	51% to 99% below	poverty level to 149% above	150% to 199% above	200% and above	
Population	27,597	1,851	2,627	3,940	2,954	16,225	
Cumulative Population		1,851	4,478	8,418	11,372	27,597	
% of Total	100.0%	6.7%	9.5%	14.3%	10.7%	58.8%	
Cumulative %		6.7%	16.2%	30.5%	41.2%	100.0%	

* 2 Year-old Immunization Survey, Immunization Service, OSDH

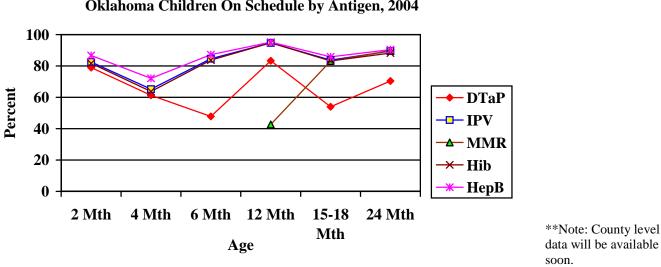


2003-04 Immunization Coverage Rates

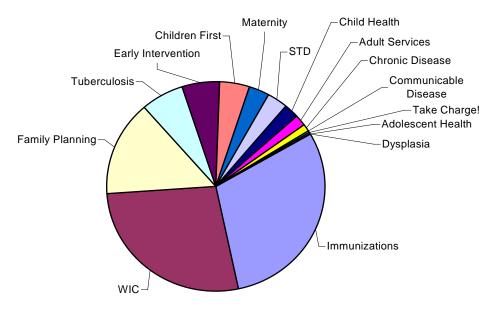
4:3:1:3:3 Coverage by Location of Shots, Oklahoma, 2004







Oklahoma Children On Schedule by Antigen, 2004



Attended Appointments for Jackson County Health Department, State Fiscal Year 05

Health Care Costs Summary

Cardiovascular Disease (Heart Disease)

- Average 89 deaths a year
- \$369,476.69 per death
- Total—\$32,883,425.41 a year

Obesity

- 28.3% of population (7,737)
- \$395.00 in additional medical costs per person
- Total—\$3,056,115.00



Motor Vehicle-Related Injury Death

- Average 5 deaths per year
- \$1,120,000.00 in economic costs per death
- Total—\$5,600,000.00 a year

Tobacco Use

- 26.9% of population (7,354)
- \$3,300.00 in health care costs
- Total—\$24,268,200.00 a year

Diabetes

- 12.9% of population (3,527)
- \$13,243.00 in healthcare costs a year
- Total—\$46,708,061.00 a year

Teen Pregnancy

- Average of 80 births to teen mothers per year
- \$3,200.00 in costs for each birth a year
- Total— \$256,000.00 a year

Grand Total for Jackson County: \$112,771,801.41

JACKSON COUNTY



OKLAHOMA STATE DEPARTMENT OF HEALTH

Community Health Services Community Development Service

> 1000 NE 10th St, Rm 508 Oklahoma City, OK 73117 Phone: 405-271-6127 Fax: 405-271-1225 Email: neil@health.ok.gov

Jackson County Health Department 401 W Tamarack Rd Altus, OK 73521-1599 580-482-7308

Looking Back to Move Forward

Report compiled by: Miriam McGaugh, M.S. **Community Development Service, OSDH** Kelly Baker, MPH Health Care Information Systems, OSDH

The Oklahoma Turning Point Initiative is public health improvement in action. The success of the Turning Point process involves a partnership between the state and county departments of health, local communities, and policy-makers. The Oklahoma Turning point engine is fueled by a community-based decision making process whereby local communities tap into the capacifies, strengths, and vision of their citizens to create and promote positive, sustainable changes in the public health system, and the public's health.

Jackson County Community Health Action Team

We would like to say thank you to all the people and organizations that make the Jackson County Community Health Action Team a role model for the rest. With major accomplishments, such as a local seat belt ordinance in Altus, a free community health clinic to serve those most in need and the passing of a 24/7 tobacco policy in Altus schools, you are paving the way for a healthier future for all Jackson County residents.

- ≻ Altus Chamber of Commerce
- ≻ Altus Police Dept.
- > Oklahoma Highway Patrol
- > Altus City Planning Dept.
- > State political leaders (Senator and Representative)
- Jackson County Memorial Hospital
- ➢ Jackson County Health Department
- ≻ United Way
- ≻ Faith Community
- Southwest Community Action
- ➢ OSU Extension
- Altus Air Force Base
- Southwestern Youth Services
- ➢ Concerned Citizens

- ≻ Workforce Oklahoma
- > Altus Public Schools
- ► Local Physicians, Pharmacists, and Attorneys
- ≻ KeyB radio station
- CASA (Court Appointed Special Advocates) of Southwest Oklahoma
- ➢ Western Oklahoma State College
- ≻ ACMI House
- ➤ Communities of Promise
- Retired Senior Volunteer Program (RSVP)
- ≻ Blair Public School
- Wichita Mountains Prevention Network
- Oklahoma Commission on Children and Youth

