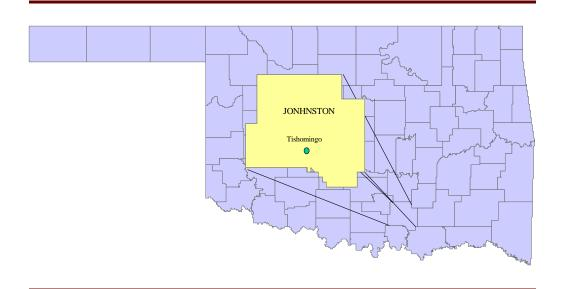


A Look Back To Move Forward

Johnston County

The state of Oklahoma has been in a downward health trend since the 1990's, until recently. Through the efforts of the state and county health departments, state and local governments and the individual communities the health of Oklahomans is looking up. However, we could do more to improve the health of the citizens of Oklahoma.

This report focuses on the health factors for the citizens of Johnston County. We will take a look back to discover what has been affecting the health of the citizens in order to move forward and make healthy, effective and safe changes for all.



Inside this issue:

County Demographics	2
Top 10 Leading Causes of Death	2
Nutrition & Obesity	2
Top 10 Leading Causes of Death Table	3
Injury & Violence	4
Tobacco use	4

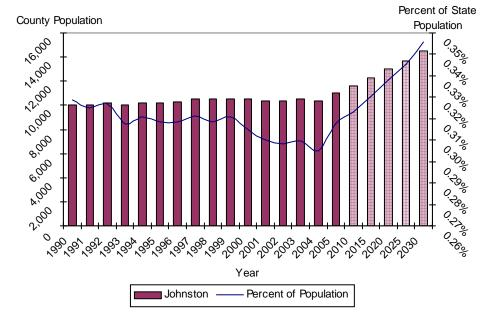
Physical Activity, Wellness & Diabetes	4
Teen Pregnancy	5
Poverty	5
County Health Department Usage	6
Health Care Costs Summary	6
Turning Point	7

Demographics

* U.S. Census Bureau

- Population estimates
 - o 5% increase from 1990 to 2000 (10,032 to 10,513)
 - o 1% decrease from 2000 to 2004
- o Ranked 46th in state for growth 2000 Census
- Hispanic/Latino ethnicity = 2%
- Race
 - \circ Whites = 76%
 - o Native Americans =15%
 - o Blacks = 2%
 - Other/Multiple = 7%
- Age
 - o Under 5 = 6%
 - o Over 64 = 15%
 - o Median age = 38.0 years
- Housing units
 - Occupied = 4,057 (85%)
 - o Vacant = 725 (15%)
- Disability (ages 21 to 64) = 31.4% national = 19.2% state = 21.5%
- Individuals below poverty = 15.9% national = 12.4% state = 14.7%

Johnston County Population Growth with Projections



* Vital Statistics, Health Care Information Systems, OSDH & Centers for Disease Control

Top 10 Leading Causes of Death

The top 10 leading causes of death table on the next page displays a broad picture of the causes of death in Johnston County. Since many health-related issues are unique to specific ages, this table provides causes of death by age group at a glance. The causes of death that are present across almost every age group have been highlighted. From 1983 to 1993 heart disease killed 1609 people in Johnston County

and is still the leading cause of death among all age groups. According the Centers for Disease Control, almost \$400,000 is spent on each heart disease-related death. With an average of 45 deaths a year, heart disease accounts for almost \$17

million a year in medical costs in

Heart disease
accounts for almost
\$17 million a year in
medical costs in
Johnston County.

Johnston County.

Alzheimer's disease and the complications associated have not increased in ranked cause of death, still the 9th ranked cause of death in persons 65 and older but it has accounted for a 120% increase in deaths.

Nutrition and Obesity

With the United States coming in as the most obese country in the world, health care costs related to obesity and poor nutrition are on the rise.

Of the 292 million people in the United States, 129 million are overweight or obese according to their body mass index (BMI). The number of obese (BMI > 29) and overweight (BMI 25-29) Oklahomans has been increasing at the

same rate as the nation, and health care costs are reflecting this downward spiral of health. For persons under the age of 65, on average, health care costs are \$395 more for obese individuals and are even greater for persons over the age of 65.

In 2002-2004, 26.0%



Sensible Foods — Sensible Portions 5 to 9 Fruits & Vegetables a Day

* Behavioral Risk Factor Surveillance System, Health Care Information System, OSDH & Health Affairs Journal, R. Strum, 2002

> (2,736) of people in Johnston County were considered obese which accounted for an additional \$1,080,720 in medical costs for the county. These costs are underestimated because they

> > do not take into account the percentage of obese or overweight persons who are over the age of 65.

Top 10 Causes of Death by Age Group

Johnston County 1993-2003

Produced by: Injury Prevention Service, Disease and Prevention Servivce, Oklahoma State Department of Health

July 2005

Injury and Violence

Across the nation and the state of Oklahoma, unintentional and violence-related injuries are on the rise. Unintentional injuries account for the 4th leading cause of death in the United States and the 5th leading cause of death in Oklahoma from 1999-2002. For persons ages 1 to 44 in Oklahoma, unintentional injuries are the leading cause of death.

This trend does not change much in Johnston County. Unintentional injuries are the leading cause of death from ages 15 to 44.

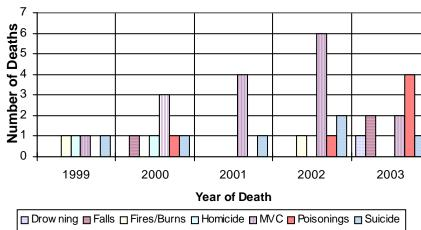
It is estimated that for every motor vehicle-related death \$1.1 million in economic costs are incurred. For Johnston County which has an average of 3.2 motor vehicle-related deaths a year,

that translates to almost \$4 million a year.

Violence-related injuries (homicide

and suicide) in Johnston County are ranked in the top 10 in five of the eight age groups (see Top 10 list on page 3).

Injury and Violence-Related Deaths in Johnston County, 1999-2003



* Vital Statistics, Health Care Information Systems, OSDH &

Centers for Disease Control

Tobacco Use

According to the 2005 State of the State's Health Report, tobacco use among Oklahomans has remained fairly stable from 1990 to 2002. Oklahoma has been consistently higher in its tobacco use than the nation and is 30% higher than the nation on the amount of tobacco consumed per capita (103 packs vs. 79 packs).

Tobacco use is no longer just the

problem of the individual but also the community as a whole. With health

care costs on the rise, targeting areas such as tobacco use is an effective way to control those costs.

In 2002, the CDC estimated that a person that used to-bacco accrued over \$3,300 in health care costs per year. According to the Be-

havioral Risk Factor Surveillance System, it is estimated that 21.7% (2,851)

of people in Johnston County use tobacco of some sort. Medical costs accumulated by those persons are over \$9 million a year for Johnston County.

"Medical costs accumulated by those persons are over \$9 million a year for Johnston County"

Physical Activity, Wellness and Diabetes

The increasing inactivity of the U.S. population is contributing to an increase in numerous poor health-related outcomes. Physical inactivity robs the body of precious energy needed to function properly, in turn health declines and rates of various chronic diseases escalate.

According to the 2002-2004 Behavioral Risk Factor Surveillance System (BRFSS), it is estimated that 39.8%

(4,188) of people in Johnston County had no leisure activity in the past month at the time they were surveyed.

The BRFSS also indicated that 9.3% (979) of Johnston County citizens have been diagnosed by a health professional as having dia-



Increase activity gradually. Moderate exercise for 30 minutes 5 days a week.

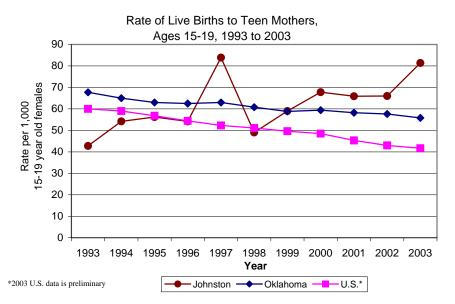
* Behavioral Risk Factor Surveillance System, Health Care Information System, OSDH & American Diabetes Association, 2002

betes. In 2002, the per capita annual healthcare costs for people with diabetes was \$13,243 compared to \$2,560 for people without diabetes. Persons with diabetes accumulated health care costs of \$12,964,897 in one year for Johnston County.

Teen Pregnancy

While births to teen mothers (age 15 to 19) are on the decline in both the U.S. and Oklahoma, Oklahoma has moved up in rank from 13th to 8th in the

country. In 1993 the rate of teen births was 60.0 (per 1,000 15-19 year old females) in the U.S. and 66.6 in Oklahoma. In 2003, the



rate decreased to 41.7 in the U.S. and 55.8 in Oklahoma, a decrease of 31% and 7%, respectively.

Children of teen mothers are more likely to display poor health and social outcomes than those of older mothers, such as premature birth, low birth weight, higher rates of abuse and neglect, and more likely to go to foster care or do poorly in school. Additionally, births to teen mothers accumulate \$3,200 a year for each teenage birth, which is passed on to citizens.

According to Oklahoma Vital Statistics, Johnston County had a teen birth rate of 81.4 in 2003 which was a 23% increase from 2002 (66.0) and a 90% increase since 1993 (42.8).

With an average of 25 births per year, teen pregnancy costs the citizens of Johnston County \$80,000 a year.

Note: Four births to a mother 10-14 years of age occurred during the 11

Poverty

* U.S. Census Bureau

As the nation advances in technology and the ability to detect and prevent disease at an earlier stage, persons that are impoverished carry a large burden of poor health outcomes. Higher incidences of unplanned or unwanted pregnancies, teen pregnancy, inadequate

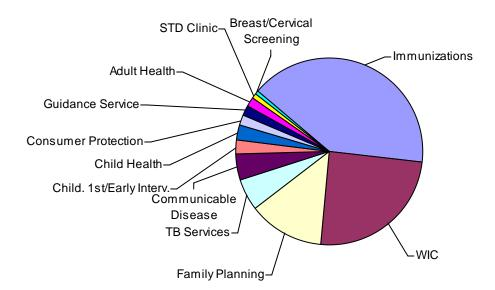
prenatal care, higher rates of low-birthweight babies, infant deaths and low immunization rates are all associated with poverty along with a myriad of other adverse health outcomes.

According to the 2000 census, 22% of persons in Johnston County for whom

poverty status was known had an income below what was need to live at the federal poverty level. Johnston County is 50% above the state (14.7%) and 77% above the nation (12.4%) for persons with incomes below the federal poverty level.

Income to Poverty Ratio, Johnston County, 2000 Census 51% to 99% Poverty Level to 150% to 199% 200% and Poverty level 50% below Total 149% above below above above **Population** 10,213 837 1,409 1,575 1,367 5,025 Cumulative Population 837 2,246 3,821 5,188 10,213 % of Total 100% 8.2% 13.8% 15.4% 13.4% 49.2% Cumulative % 8.2% 22.0% 50.8% 100% 37.4%

Attended Appointments for Johnston County Health Department, State Fiscal Year 04



Health Care Costs Summary

Cardiovascular Disease (Heart Disease)

- Average 45 deaths a year
- \$369,476.69 per death
- Total— \$16,626,451.05 a year

Obesity

- 26.0% of population (2,736)
- \$395.00 in additional medical costs per person
- Total—\$1,080,720.00



Motor Vehicle-Related Injury Death

- Average 3.2 deaths per year
- \$1,120,000.00 in economic costs per death
- Total—\$3,584,000.00 a year

Tobacco Use

- 27.1% of population (2,851)
- \$3,300.00 in health care costs
- Total—\$9,408,300.00 a year

Diabetes

- 9.3% of population (979)
- \$13,243.00 in healthcare costs a year
- Total—\$12,964,897.00 a year

Teen Pregnancy

- Average of 25 births to teen mothers per year
- \$3,200.00 in costs for each birth a year
- Total—\$80,000.00 a year

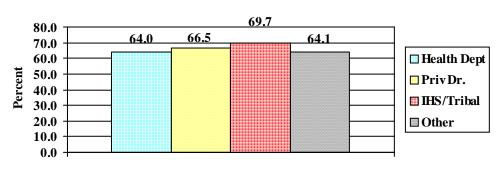
Grand Total for Johnston County:

\$43,744,368.05

2003-04 Immunization Coverage Rates

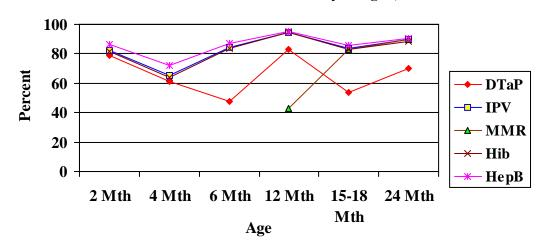


4:3:1:3:3 Coverage by Location of Shots, Oklahoma, 2004



Provider Type

Oklahoma Children On Schedule by Antigen, 2004



**Note: County level data will be available soon.



OKLAHOMA STATE DEPARTMENT OF HEALTH

Community Health Services
Community Development Service

1000 NE 10th St, Rm 508 Oklahoma City, OK 73117 Phone: 405-271-6127 Fax: 405-271-1225

Johnston County Health Department 1080 S Byrd PO Box 486 Tishomingo, Oklahoma 73460 580-371-2470

Looking Back to Move Forward

Report compiled by:
Miriam McGaugh, M.S.
Community Development Service, OSDH
Kelly Baker, MPH
Health Care Information Systems, OSDH

The Oklahoma Turning Point Initiative is public health improvement in action. The success of the Turning Point process involves a partnership between the department of health, local communities, and policymakers. The Oklahoma Turning point engine is fueled by a community-based decision making process whereby local communities tap into the capacities, strengths, and vision of their citizens to create and promote positive, sustainable changes in the public health system, and the public's health.

Oklahoma Turning POINT

Oklahoma Community Partners in **Public Health Innovation**