

EALTH

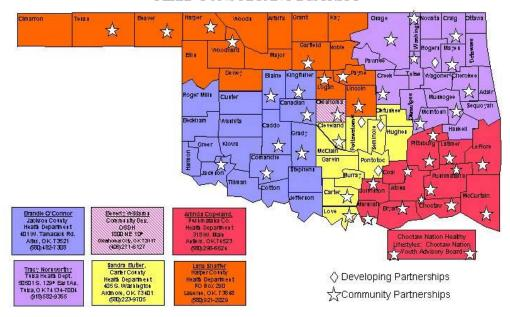
A Look Back To Move Forward

Major County

The state of Oklahoma has been in a downward health trend since the 1990's, until recently. Through the efforts of the state and county health departments, state and local governments and the individual communities the health of Oklahomans is looking up. However, we could do more to improve the health of the citizens of Oklahoma.

This report focuses on the health factors for the citizens of Major County. We will take a look back to discover what has been affecting the health of the citizens in order to move forward and make healthy, effective and safe changes for all.

TURNING POINT PARTNERSHIPS and FIELD CONSULTANT DISTRICT



Inside this issue:

County Demographics	2
Top 10 Leading Causes of Death	2
Nutrition & Obesity	2
Top 10 Leading Causes of Death Table	3
Injury & Violence	4
Tobacco use	4
Physical Activity, Wellness & Diabetes	4

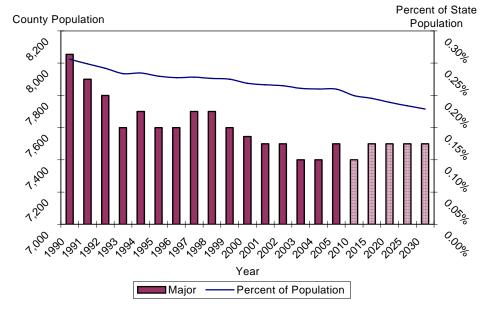
Teen Pregnancy	5
Poverty	5
OK By One—State Immunization Data	6
County Health Department Usage	7
Health Care Costs Summary	7
Turning Point	8

- Population estimates
 - 6% decrease from 1990 to 2000 (8.055 to 7.545)
 - 2% decrease from 2000 to 2004
- Ranked 59th for growth in state

2000 Census

- Hispanic/Latino ethnicity = 4%
- Race
 - Whites = 95%0
 - Native Americans = 1% 0
 - Blacks = 0%
 - Other/Multiple = 4% 0
- Age
 - Under 5 = 6%0
 - Over 64 = 19%0
 - Median age = 41.6 years
- Housing units
 - Occupied = 3,046 (86%)
 - Vacant = 494 (14%)
- Disability (ages 21 to 64) = 16.2% national = 19.2% state = 21.5%
- Individuals below poverty = 12.0%national = 12.4% state = 14.7%

Major County Population Growth with Projections



Heart disease

accounts for over

\$14 million a year in

medical costs in

Major County.

* Vital Statistics, Health Care Information Systems, OSDH & Centers for Disease Control

Top 10 Leading Causes of Death

The top 10 leading causes of death table on the next page displays a broad picture of the causes of death in Major County. Since many health-related issues are unique to specific ages, this table provides causes of death by age group at a glance. The causes of death that are present across almost every age group have been highlighted. From 1983 to 1993 heart disease killed 391 people in Major County and is

still the leading cause of death among all age groups. According to the Centers for Disease Control, almost \$400,000 is spent on each heart diseaserelated death. With an average of 39.2 deaths a year, heart disease accounts for over \$14

million a year in medical costs in

Major County.

Alzheimer's disease and the complications associated with it changed from 14th ranked cause of death (1983-1993) to the 12th ranked cause of death in people 65 and older accounting for a 25% increase in deaths.

* Behavioral Risk Factor Surveillance System, Health Care Information System, OSDH **Nutrition and Obesity** & Health Affairs Journal, R. Strum, 2002

With the United States coming in as the most obese country in the world, health care costs related to obesity and poor nutrition are on the rise.

Of the 292 million people in the United States, 129 million are overweight or obese according to their body mass index (BMI). The number of obese (BMI > 29) and overweight (BMI 25-29) Oklahomans has been increasing at the

same rate as the nation, and health care costs are reflecting this downward spiral of health. For persons under the age of 65, on average, health care costs are \$395 more for obese individuals and are even greater for persons over the age of 65.

In 2002-2004, 37.6%



Sensible Foods - Sensible **Portions** 5 to 9 Fruits & Vegetables a Day

(2,791) of people in Major County were considered obese which accounted for an additional \$1,102,445 in medical costs for the county. These costs are underestimated because they

> do not take into account the percentage of obese or overweight persons who are over the age of 65.

Top 10 Causes of Death by Age Group

Major County 1993-2003

				Major Co	Major County 1993-2003	:003			
Rank	0-4	05-14	15-24	25-34	35-44	45-54	55-64	65+	All Ages
	CONGENITAL ANOMALIES	CANCER	UNINTENT. INJURY	UNINTENT. INJURY	UNINTENT. INJURY	HEART DISEASE	CANCER	HEART DISEASE	HEART DISEASE
7	2	2	8	7	8	14	28	392	431
	UNINTENT. INJURY	UNINTENT. INJURY	CANCER	CANCER	SUICIDE	CANCER	HEART DISEASE	CANCER	CANCER
2	2	1	1	5	4	6	21	140	184
	HEART DISEASE		SUICIDE	SUICIDE	HEART DISEASE	UNINTENT. INJURY	BRONCHITIS EMPHYSEMA/ ASTHMA	STROKE	STROKE
က	1		1	2	3	2	5	75	79
	PERINATAL PERIOD			DIABETES MELLITUS	CANCER	NON- CANCEROUS TUMOR	STROKE	BRONCHITIS EMPHYSEMA/ ASTHMA	BRONCHITIS EMPHYSEMA/ ASTHMA
4	1			1	2	1	3	39	44
u	SEPTICEMIA (BLOOD POISONING)			ΛΙΗ	NON- CANCEROUS TUMOR	STROKE	DIABETES MELLITUS	INFLUENZA/ PNEUMONIA	UNINTENT. INJURY
ဂ	-			.	,-	_	ဂ	cc	4.2
	ОТНЕВ			HOMICIDE/ LEGAL	DIABETES MELLITUS	SUICIDE	UNINTENT. INJURY	KIDNEY DISEASE	INFLUENZA/ PNEUMONIA
9	1			1	1	1	2	27	35
					INFLUENZA/ PNEUMONIA	ОТНЕВ	ATHERO- SCLEROSIS	ATHERO- SCLEROSIS	KIDNEY DISEASE
7					_	6	7	17	28
					LIVER DISEASE		GALLBLADDER DISORDER	DIABETES MELLITUS	DIABETES MELLITUS
80					7		1	15	21
					ОТНЕК		INFLUENZA/ PNEUMONIA	UNINTENT.	ATHERO- SCLEROSIS
					9		1	12	18
							FIVE CAUSES TIED	PNEUMONITIS	SUICIDE
10							1	8	15
Data	Data source: Vital Statistics Health Gare Information Division Oklahoma State Department of Health	Health Sitist	Gare Informati	on Division Ok	State P	enartment of	Health		

Produced by: Community Development Service, Community Health Service, Oklahoma State Department of Health Data source: Vital Statistics, Health Care Information Division, Oklahoma State Department of Health

July 2005

Injury and Violence

Across the nation and the state of Oklahoma, unintentional and violence-related injuries are on the rise. Unintentional injuries account for the 4th leading cause of death in the United States and the 5th leading cause of death in Oklahoma from 1999-2002. For persons ages 1 to 44 in Oklahoma, unintentional injuries are the leading cause of death.

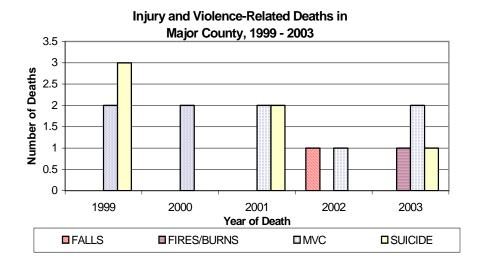
This trend does not change much in Major County. Unintentional injuries are the leading cause of death from ages 15 to 44.

It is estimated that for every motor vehicle-related death \$1.1 million in economic costs are incurred. For Major County which has an average of 1.8 motor vehicle-related deaths a year,

that translates to over \$2 million a year.

Violence-related injuries (homicide

and suicide) in Major County are ranked in the top 10 in four of the eight age groups (see Top 10 list on page 3).



* Vital Statistics, Health Care Information Systems, OSDH & Centers for Disease Control

Tobacco Use

According to the 2005 State of the State's Health Report, tobacco use among Oklahomans has remained fairly stable from 1990 to 2002. Oklahoma has been consistently higher in its tobacco use than the nation and is 30% higher than the nation on the amount of tobacco consumed per capita (103 packs vs. 79 packs).

Tobacco use is no longer just the

problem of the individual but also the community as a whole. With health

care costs on the rise, targeting areas such as tobacco use is an effective way to control those costs.

In 2002, the CDC estimated that a person that used to-bacco accrued over \$3,300 in health care costs per year. According to the Be-

havioral Risk Factor Surveillance System, it is estimated that 6% (445) of

people in Major County use tobacco of some sort. Medical costs accumulated by those persons are over \$1 million a year for Major County.

"Medical costs
accumulated by those
persons are over \$1
million a year for Major
County"

* Behavioral Risk Factor Surveillance System, Health Care Information System, OSDH & American Diabetes Association, 2002

Physical Activity, Wellness and Diabetes

The increasing inactivity of the U.S. population is contributing to an increase in numerous poor health-related outcomes. Physical inactivity robs the body of precious energy needed to function properly, in turn health declines and rates of various chronic diseases escalate.

According to the 2002-2004 Behavioral Risk Factor Surveillance System (BRFSS), it is estimated that 38.6%

(2,865) of people in Major County had no leisure activity in the past month at the time they were surveyed.

The BRFSS also indicated that 7.3% (542) of Major County citizens have been diagnosed by a health professional as having diabe-



Increase activity gradually. Moderate exercise for 30 minutes 5 days a week.

tes. In 2002, the per capita annual healthcare costs for people with diabetes was \$13,243 compared to \$2,560 for people without diabetes. Persons with diabetes accumulated health care costs of \$7,177,706.00 in one year for Major County.

Teen Pregnancy

While births to teen mothers (age 15 to 19) are on the decline in both the U.S. and Oklahoma, Oklahoma has moved up in rank from 13th to 8th in the country. In 1993 the rate of teen births

was 60.0 (per 1,000 15-19 year old females) in the U.S. and 66.6 in Oklahoma. In 2003, the rate decreased to 41.7 in the U.S. and 55.8 in Oklahoma, a decrease of

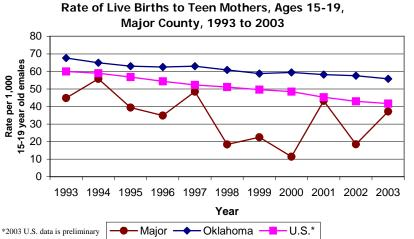
31% and 7%, respectively.

Children of teen mothers are more likely to display poor health and social outcomes than those of older mothers, such as premature birth, low birth weight, higher rates of abuse and neglect, and more likely to go to foster care or do poorly in school. Additionally, births to teen mothers accumulate \$3,200 a year for each teenage birth, which is passed on to citizens.

According to Oklahoma Vital Statistics, Major County had a teen birth rate of 37.2 in 2003 which was a 101% increase from 2002 (18.5) but a 17% decrease since 1993 (44.9).

With an average of 9 births per year, teen pregnancy costs the citizens of Major County \$28,800.00 a year.

Note: 1 births to a mother 10-14 years of age occurred during the 11 year period.



Poverty

* U.S. Census Bureau

As the nation advances in technology and the ability to detect and prevent disease at an earlier stage, persons that are impoverished carry a large burden of poor health outcomes. Higher incidences of unplanned or unwanted pregnancies, teen pregnancy, inade-

quate prenatal care, higher rates of low-birth-weight babies, infant deaths and low immunization rates are all associated with poverty along with a myriad of other adverse health outcomes.

According to the 2000 census, 12.0% of persons in Major County

for whom poverty status was known had an income below what was needed to live at the federal poverty level. Major County is 18% below the state (14.7%) and 3% below the nation (12.4%) for persons with incomes below the federal poverty level.

Income to Poverty Ratio, Major County, 2000 Census						
Poverty level	Total	50% below	51% to 99% below	poverty level to 149% above	150% to 199% above	200% and above
Population	7,408	358	533	886	929	4,702
Cumulative Population		358	891	1,777	2,706	7,408
% of Total	100.0%	4.8%	7.2%	12.0%	12.5%	63.5%
Cumulative %		4.8%	12.0%	24.0%	36.5%	100.0%

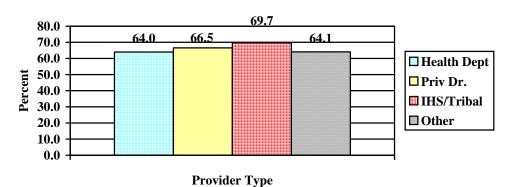
MAJOR COUNTY Page 5

OK By One - State Immunization Data

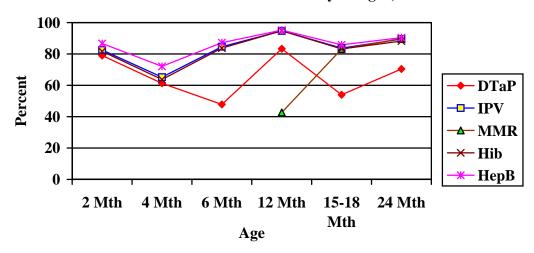
2003-04 Immunization Coverage Rates



4:3:1:3:3 Coverage by Location of Shots, Oklahoma, 2004

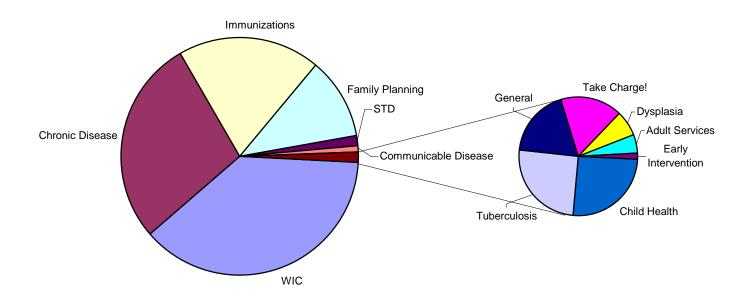


Oklahoma Children On Schedule by Antigen, 2004



**Note: County level data will be available soon.

Attended Appointments for Major County Health Department, State Fiscal Year 05



Health Care Costs Summary

Cardiovascular Disease (Heart Disease)

- Average 39 deaths a year
- \$369,476.69 per death
- Total—\$14,409,590.91 a year

Obesity

- 37.6% of population (2,791)
- \$395.00 in additional medical costs per person
- Total—\$1,102,445.00



Motor Vehicle-Related Injury Death

- Average 1.8 deaths per year
- \$1,120,000.00 in economic costs per death
- Total—\$2,016,000.00 a year

Tobacco Use

- 6% of population (445)
- \$3,300.00 in health care costs
- Total—\$1,468,500.00 a year

Diabetes

- 7.3% of population (542)
- \$13,243.00 in healthcare costs a year
- Total—\$7,177,706.00 a year

Teen Pregnancy

- Average of 9 births to teen mothers per year
- \$3,200.00 in costs for each birth a year
- Total—\$28,800.00 a year

Grand Total for Major County:

\$26,203,041.91

MAJOR COUNTY Page 7



OKLAHOMA STATE DEPARTMENT OF HEALTH

Community Health Services Community Development Service

> 1000 NE 10th St, Rm 508 Oklahoma City, OK 73117 Phone: 405-271-6127 Fax: 405-271-1225 Email: neil@health.ok.gov

Major County Health Department

501 E Broadway Fairview, Oklahoma 73737 580-227-3362

Looking Back to Move Forward

Report compiled by:
Miriam McGaugh, M.S.
Community Development Service, OSDH
Kelly Baker, MPH
Health Care Information Systems, OSDH

The Oklahoma Turning Point Initiative is public health improvement in action. The success of the Turning Point process involves a partnership between the state and county departments of health, local communities, and policy-makers. The Oklahoma Turning point engine is fueled by a community-based decision making process whereby local communities tap into the capacities, strengths, and vision of their citizens to create and promote positive, sustainable changes in the public health system, and the public's health.

Oklahoma Turning POINS

Oklahoma Community Partners in **Public Health Innovation**