

EALTH

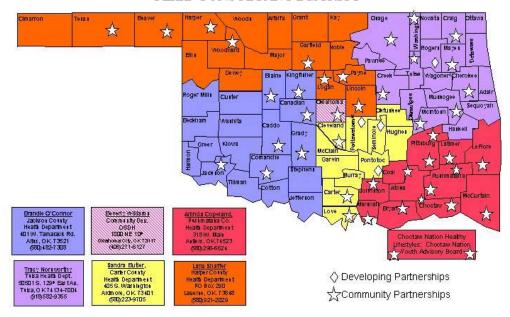
A Look Back To Move Forward

Pittsburg County

The state of Oklahoma has been in a downward health trend since the 1990's, until recently. Through the efforts of the state and county health departments, state and local governments and the individual communities the health of Oklahomans is looking up. However, we could do more to improve the health of the citizens of Oklahoma.

This report focuses on the health factors for the citizens of Pittsburg County. We will take a look back to discover what has been affecting the health of the citizens in order to move forward and make healthy, effective and safe changes for all.

TURNING POINT PARTNERSHIPS and FIELD CONSULTANT DISTRICT



Inside this issue:

County Demographics	2
Top 10 Leading Causes of Death	2
Nutrition & Obesity	2
Top 10 Leading Causes of Death Table	3
Injury & Violence	4
Tobacco use	4
Physical Activity, Wellness & Diabetes	4

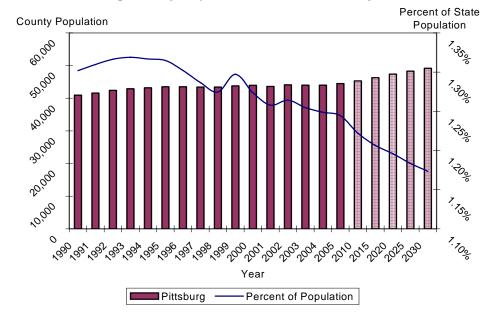
Teen Pregnancy	5
Poverty	5
OK By One—State Immunization Data	6
County Health Department Usage	7
Health Care Costs Summary	7
Turning Point	8

Demographics

* U.S. Census Bureau

- Population estimates
 - o 7% increase from 1990 to 2000 (40,950 to 43,953)
 - o 0% increase from 2000 to 2004
- o Ranked 42nd for growth in state 2000 Census
- Hispanic/Latino ethnicity = 2%
- Race
 - \circ Whites = 77%
 - o Native Americans = 12%
 - o Blacks =4%
 - Other/Multiple = 6%
- Age
 - O Under 5 = 6%
 - o Over 64 = 17%
 - o Median age = 39.4 years
- Housing units
 - o Occupied = 17,157 (80%)
 - o Vacant = 4,363 (20%)
- Disability (ages 21 to 64) = 27.0% national = 19.2% state = 21.5%
- Individuals below poverty = 17.2% national = 12.4% state = 14.7%

Pittsburg County Population Growth with Projections



* Vital Statistics, Health Care Information Systems, OSDH & Centers for Disease Control

Top 10 Leading Causes of Death

The top 10 leading causes of death table on the next page displays a broad picture of the causes of death in Pittsburg County. Since many health-related issues are unique to specific ages, this table provides causes of death by age group at a glance. The causes of death that are present across almost every age group have been highlighted. From 1983 to 1993 heart disease killed 1,983 people in Pittsburg County

and is still the leading cause of death among all age groups. According to the Centers for Disease Control, almost \$400,000 is spent on each heart disease-related death. With an average of 196.1 deaths a year, heart disease accounts for over \$72

million a year in medical costs in

Heart disease accounts for over \$72 million a year in medical costs in

Pittsburg County.

Pittsburg County.

Alzheimer's disease and the complications associated with it have increased from the 12th ranked cause of death (1983-1993) to the 8th ranked cause of death in persons 65 and older accounting for a 232% increase in deaths.

Nutrition and Obesity

With the United States coming in as the most obese country in the world, health care costs related to obesity and poor nutrition are on the rise.

Of the 292 million people in the United States, 129 million are overweight or obese according to their body mass index (BMI). The number of obese (BMI > 29) and overweight (BMI 25-29) Oklahomans has been increasing at the

same rate as the nation, and health care costs are reflecting this downward spiral of health. For persons under the age of 65, on average, health care costs are \$395 more for obese individuals and are even greater for persons over the age of 65.

In 2002-2004, 24.9%



Sensible Foods — Sensible Portions 5 to 9 Fruits & Vegetables a Day

* Behavioral Risk Factor Surveillance System, Health Care Information System, OSDH & Health Affairs Journal, R. Strum, 2002

> (10,998) of people in Pittsburg County were considered obese which accounted for an additional \$4,344,210 in medical costs for the county. These costs are underestimated because they

do not take into account the percentage of obese or overweight persons who are over the age of 65.

Top 10 Causes of Death by Age Group

Pittsburg County 1993-2003

				rittspurg c	rittsburg county 1993-2003	-2002			
Rank	0-4	05-14	15-24	25-34	35-44	45-54	55-64	65+	All Ages
	CONGENITAL ANOMALIES	UNINTENT. INJURY	UNINTENT. INJURY	UNINTENT. INJURY	UNINTENT. INJURY	CANCER	CANCER	HEART DISEASE	HEART DISEASE
1	17	8	36	27	49	109	251	1841	2157
	PERINATAL PERIOD	BRONCHITIS/ EMPHYSEMA/ ASTHMA	SUICIDE	CANCER	HEART DISEASE	HEART DISEASE	HEART DISEASE	CANCER	CANCER
2	14	1	13	11	31	88	190	904	1307
	UNINTENT. INJURY	CANCER	HOMICIDE/ LEGAL	SUICIDE	CANCER	UNINTENT. INJURY	BRONCHITIS/ EMPHYSEMA/ ASTHMA	STROKE	STROKE
3	13	1	6	11	27	32	41	263	306
	HOMICIDE/ LEGAL	CONGENITAL ANOMALIES	CANCER	HOMICIDE/ LEGAL	SUICIDE	LIVER DISEASE	STROKE	INFLUENZA/ PNEUMONIA	UNINTENT. INJURY
4	3	7	4	9	22	15	28	259	287
	SEPTICEMIA (BLOOD POISONING)	ОТНЕВ	AORTIC ANEURYSM	HEART DISEASE	HOMICIDE/ LEGAL	STROKE	UNINTENT. INJURY	BRONCHITIS/ EMPHYSEMA/ ASTHMA	INFLUENZA/ PNEUMONIA
2	2	4	_	5	16	თ	24	217	285
	SIDS		HEART DISEASE	ИΙΙ	ΛΙΗ	BRONCHITIS/ EMPHYSEMA/ ASTHMA	DIABETES MELLITUS	ATHERO- SCLEROSIS	BRONCHITIS/ EMPHYSEMA/ ASTHMA
9	2		1	3	7	7	21	166	268
	BRONCHITIS/ EMPHYSEMA/ ASTHMA		LIVER DISEASE	DIABETES MELLITUS	STROKE	DIABETES MELLITUS	LIVER DISEASE	UNINTENT. INJURY	ATHERO- SCLEROSIS
7	1		1	1	5	7	19	98	178
	HEART DISEASE		OTHER	STROKE	LIVER DISEASE	INFLUENZA/ PNEUMONIA	INFLUENZA/ PNEUMONIA	ALZHEIMER'S DISEASE	DIABETES MELLITUS
8	1		7	1	4	7	15	63	91
	INFLUENZA/ PNEUMONIA				INFLUENZA/ PNEUMONIA	HOMICIDE/ LEGAL	ATHERO- SCLEROSIS	DIABETES MELLITUS	LIVER DISEASE
6	1				3	5	6	61	70
	KIDNEY DISEASE				MENINGITIS	SUICIDE	SEPTICEMIA (BLOOD POISONING)	KIDNEY DISEASE	TWO CAUSES TIED
10	1				3	5	, 9	58	29
Data	Data source: Vital Statistics Health Care Information Division Oklahoma State Department of Health	dilcoll acitait	Caro Informatio	IVO aciaiviO a	Chorne Ctote	L to tacmtracac	4+100		

Produced by: Injury Prevention Service, Disease and Prevention Servivce, Oklahoma State Department of Health Data source: Vital Statistics, Health Care Information Division, Oklahoma State Department of Health

Injury and Violence

Across the nation and the state of Oklahoma, unintentional and violence-related injuries are on the rise. Unintentional injuries account for the 4th leading cause of death in the United States and the 5th leading cause of death in Oklahoma from 1999-2002. For persons ages 1 to 44 in Oklahoma, unintentional injuries are the leading cause of death.

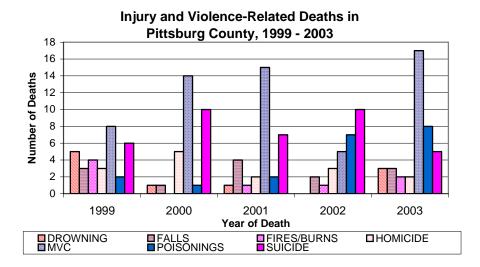
This trend does not change much in Pittsburg County. Unintentional injuries are the leading cause of death from ages 5 to 44.

It is estimated that for every motor vehicle-related death \$1.1 million in economic costs are incurred. For Pittsburg County which has an average of 11.8 motor vehicle-related deaths a year,

that translates to over \$13 million a year.

Violence-related injuries (homicide

and suicide) in Pittsburg County are ranked in the top 10 in five of the eight age groups (see Top 10 list on page 3).



* Vital Statistics, Health Care Information Systems, OSDH & Centers for Disease Control

Tobacco Use

According to the 2005 State of the State's Health Report, tobacco use among Oklahomans has remained fairly stable from 1990 to 2002. Oklahoma has been consistently higher in its tobacco use than the nation and is 30% higher than the nation on the amount of tobacco consumed per capita (103 packs vs. 79 packs).

Tobacco use is no longer just the

problem of the individual but also the community as a whole. With health

care costs on the rise, targeting areas such as tobacco use is an effective way to control those costs.

In 2002, the CDC estimated that a person that used to-bacco accrued over \$3,300 in health care costs per year. According to the Be-

havioral Risk Factor Surveillance System, it is estimated that 29.9% (13,206)

of people in Pittsburg County use tobacco of some sort. Medical costs accumulated by those persons are almost \$44 million a year for Pittsburg County.

"Medical costs
accumulated by those
persons are almost \$44
million a year for
Pittsburg County"

Physical Activity, Wellness and Diabetes

The increasing inactivity of the U.S. population is contributing to an increase in numerous poor health-related outcomes. Physical inactivity robs the body of precious energy needed to function properly, in turn health declines and rates of various chronic diseases escalate.

According to the 2002-2004 Behavioral Risk Factor Surveillance System (BRFSS), it is estimated that 32.7%

(14,443) of people in Pittsburg County had no leisure activity in the past month at the time they were surveyed.

The BRFSS also indicated that 7.5% (3,313) of Pittsburg County citizens have been diagnosed by a health professional as having dia-



Increase activity gradually. Moderate exercise for 30 minutes 5 days a week.

* Behavioral Risk Factor Surveillance System, Health Care Information System, OSDH & American Diabetes Association, 2002

betes. In 2002, the per capita annual healthcare costs for people with diabetes was \$13,243 compared to \$2,560 for people without diabetes. Persons with diabetes accumulated health care costs of \$43,874,059.00 in one year for Pittsburg County.

Teen Pregnancy

While births to teen mothers (age 15 to 19) are on the decline in both the U.S. and Oklahoma, Oklahoma has moved up in rank from 13th to 8th in the country. In 1993 the rate of teen births

was 60.0 (per 1,000 15-19 year old females) in the U.S. and 66.6 in Oklahoma. In 2003, the rate decreased to 41.7 in the U.S. and 55.8 in Oklahoma, a decrease of

31% and 7%, respectively.

Children of teen mothers are more likely to display poor health and social outcomes than those of older mothers, such as premature birth, low birth weight, higher rates of abuse and neglect, and more likely to go to foster care or do poorly in school. Additionally, births to teen mothers accumulate \$3,200 a year for each teenage birth, which is passed on to citizens.

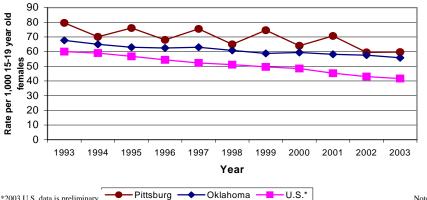
According to Oklahoma Vital Statistics, from 2002 (59.5) but a 25% decrease since

With an average of 99 births per year, teen pregnancy costs the citizens of Pittsburg County \$316,800.00 a year.

Pittsburg County had a teen birth rate of 59.7 in 2003 which was a 0% increase 1993 (79.6).

Note: 17 births to a mother 10-14 years of age occurred during the 11 year period.

Rate of Live Births to Teen Mothers, Ages 15-19, Pittsburg County, 1993 to 2003



Poverty

* U.S. Census Bureau

As the nation advances in technology and the ability to detect and prevent disease at an earlier stage, persons that are impoverished carry a large burden of poor health outcomes. Higher incidences of unplanned or unwanted pregnancies, teen pregnancy, inadequate prenatal care, higher rates of low-birth-weight babies, infant deaths and low immunization rates are all associated with poverty along with a myriad of other adverse health outcomes.

According to the 2000 census, 17.2% of persons in Pittsburg

County for whom poverty status was known had an income below what was needed to live at the federal poverty level. Pittsburg County is 17% above the state (14.7%) and 39% above the nation (12.4%) for persons with incomes below the federal poverty level.

Income to Poverty Ratio, Pittsburg County, 2000 Census								
Poverty level	Total	50% below	51% to 99% below	poverty level to 149% above	150% to 199% above	200% and above		
Population	40,975	2,721	4,328	5,014	5,315	23,597		
Cumulative Population		2,721	7,049	12,063	17,378	40,975		
% of Total	100.0%	6.6%	10.6%	12.2%	13.0%	57.6%		
Cumulative %		6.6%	17.2%	29.4%	42.4%	100.0%		

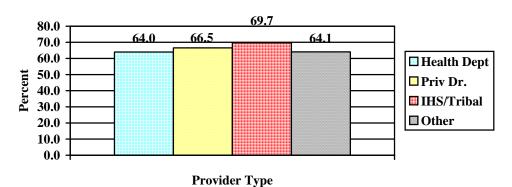
PITTSBURG COUNTY Page 5

OK By One - State Immunization Data

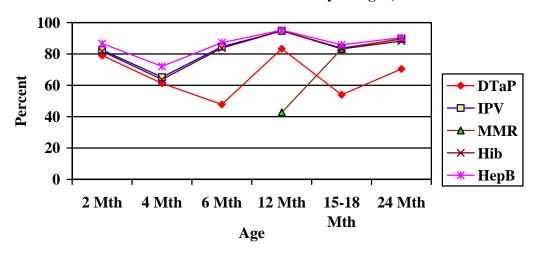
2003-04 Immunization Coverage Rates



4:3:1:3:3 Coverage by Location of Shots, Oklahoma, 2004

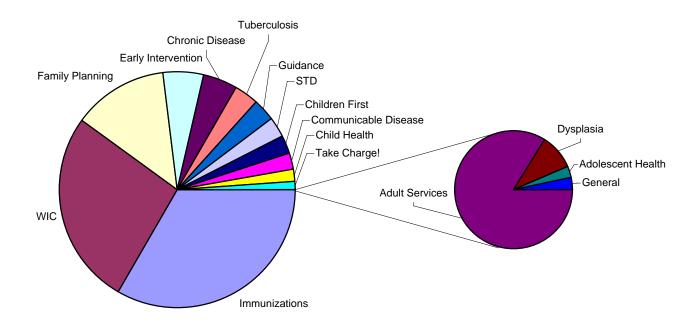


Oklahoma Children On Schedule by Antigen, 2004



**Note: County level data will be available soon.

Attended Appointments for Pittsburg County Health Department, State Fiscal Year 05



Health Care Costs Summary

Cardiovascular Disease (Heart Disease)

- Average 196 deaths a year
- \$369,476.69 per death
- Total—\$72,417,431.24 a year

Obesity

- 24.9% of population (10,998)
- \$395.00 in additional medical costs per person
- Total—\$4,344,210.00



Motor Vehicle-Related Injury Death

- Average 11.8 deaths per year
- \$1,120,000.00 in economic costs per death
- Total—\$13,216,000.00 a year

Tobacco Use

- 29.9% of population (13,206)
- \$3,300.00 in health care costs
- Total—\$43,579,800.00 a year

Diabetes

- 7.5% of population (3,313)
- \$13,243.00 in healthcare costs a year
- Total—\$43,874,059.00 a year

Teen Pregnancy

- Average of 99 births to teen mothers per year
- \$3,200.00 in costs for each birth a year
- Total—\$316,800.00 a year

Grand Total for Pittsburg County:

\$177,748,300.24

PITTSBURG COUNTY Page 7



OKLAHOMA STATE DEPARTMENT OF HEALTH

Community Health Services Community Development Service

> 1000 NE 10th St, Rm 508 Oklahoma City, OK 73117 Phone: 405-271-6127 Fax: 405-271-1225 Email: neil@health.ok.gov

Pittsburg County Health Department

620 S Third McAlester, OK 74501 918-423-1267

Looking Back to Move Forward

Report compiled by: Miriam McGaugh, M.S. Community Development Service, OSDH Kelly Baker, MPH Health Care Information Systems, OSDH The Oklahoma Turning Point Initiative is public health improvement in action. The success of the Turning Point process involves a partnership between the state and county departments of health, local communities, and policy-makers. The Oklahoma Turning point engine is fueled by a community-based decision making process whereby local communities tap into the capacities, strengths, and vision of their citizens to create and promote positive, sustainable changes in the public health system, and the public's health.

Pittsburg County—Local Service Coalition

We want to say thank you to all the members of the Pittsburg County Local Service Coalition.

- Carl Albert Community Mental Health Center
- CASA of Southeast Oklahoma
- Child Care of South East Oklahoma
- Choctaw CARES Project
- Choctaw Nation Core Capacity
- Community Volunteers
- Concerned Citizens
- Counseling Center of S.E. Oklahoma
- Department of Human Services
- East Central University -McAlester Campus
- Eastern Oklahoma Youth Services
- Elected Officials
- First Baptist Church
- Independent Partners
- Kiamichi Technology Center

- Law Enforcement
- McAlester Public Schools
- Oklahoma Juvenile Authority
- Oklahoman For Independent Living
- OSU Extension Center
- Pittsburg County Child Advocacy Center/ PC CARE
- Pittsburg County Health Department
- Professional Counseling and Consulting
- Public Schools
- The Oaks, Area Prevention Resource Center
- Turning Point of Oklahoma
- Workforce Oklahoma
- Youth Emergency Shelter

