SoonerCare Fast Facts

June 2010

TOTAL ENROLLMENT — OKLAHOMA SOONERCARE (MEDICAID)

Qualifying Group	Age Group	Enrollment	% of Total
Aged/Blind/Disabled	Child	18,974	2.73%
Aged/Blind/Disabled	Adult	125,874	18.11%
Children/Parents	Child	457,483	65.81%
Children/Parents	Adult	46,444	6.68%
Other	Child	81	0.01%
Other	Adult	18,055	2.60%
Oklahoma Cares (Breast & Cervical Cancer)		2,243	0.32%
SoonerPlan (Family Planning)		25,652	3.69%
TEFRA		345	0.05%

Children 480,376 69%

OTHER Group includes—DDSD State-PKU-Q1-Q2-Refugee-SLMB-Soon to be Sooners (STBS) and TB patients. Child custody was moved to Children/Parents effective April 2010.

Adults

214,775 31%

For more information go to www.okhea.org under Individuals then to Programs. Insure Oklahoma members are NOT included in the figures above.

695,151

Note that all subsequent figures are groups within the above total enrollment numbers (except Insure Oklahoma). SoonerPlan (Family Planning) members are not entitled to the full scope of benefits only family planning services are covered.

The Insure Oklahoma (Oklahoma Employer/Employee Partnership for Insurance Coverage—O-EPIC) is a program to assist qualifying small business owners, employees & their spouses (Employer Sponsored Insurance—ESI) and some individual Oklahomans (Individual Plan—IP) with health insurance premiums. www.insureoklahoma.org

New Enrollees		
Oklahoma SoonerCare members that have not been enrolled in the past 6 months.		
Adults	6,898	
Children	8,512	
Total	15,410	

Total Enrollment


CHIP Breakdown of Total Enrollment

Members qualifying for SoonerCare (Medicaid) eligibility under the CHIP program are under age 19 and have income between the maximum for standard eligibility and the expanded 185% of Federal Poverty Level (FPL) income guidelines.

Age Breakdown	% of FPL	CHIP Enrollees
PRENATAL		3,061
INFANT	150% to 185%	1,490
01-05	133% to 185%	11,733
06-12	100% to 185%	32,979
13-18	100% to 185%	20,705
Total		69,968



Delivery System Breakdown of Total Enrollment



Other Enrollment Facts

Unduplicated enrollees State Fiscal Year-to-Date (July through report month including Insure Oklahoma) — **885,239**

Other Breakdowns of Total Enrollment

Oklahoma SoonerCare (Medicaid) members residing in a long-term care facility — 15,508

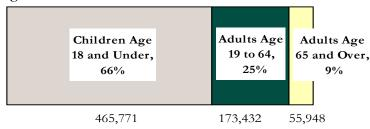
Oklahoma persons enrolled in both Medicare and Medicaid (dual eligibles) — 101,359

Small Businesses	Employees w/	Individual Plan
Enrolled in ESI	ESI	(IP) Members
5,496	18,753	13,107

Race Breakdown of Total Enrollment						
				Pregnant		
	Children	Adults	Percent	Women		
American Indian	60,535	20,231	12%	2,833		
Asian or Pacific Islander	7,052	2,892	1%	677		
Black or African American	69,656	29,962	14%	2,395		
Caucasian	327,913	159,061	70%	19,734		
Multiple Races	15,220	2,629	3%	750		
Hispanic Ethnicity	76,320	11,077	13%	5,869		

Race is self-reported by members at the time of enrollment. The multiple race members have selected two or more races. Hispanic is an ethnicity not a race. Hispanics can be of any race and are accounted for in a race category above.

Age Breakdown of Total Enrollment

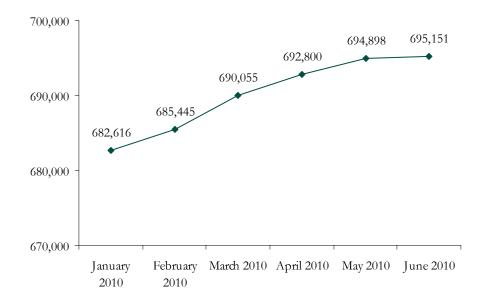


SoonerCare Fast Facts

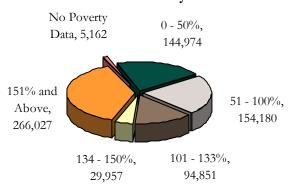
June 2010



Total Enrollment Trend



Percent of Federal Poverty Level Totals



The "No Poverty Data" group consists of members with no poverty data and members enrolled with an aid category of U-DDSD State, R2 - OJA not Incarcerated, or R4 - OJA Incarcerated. These aid categories do not require poverty data or do not use the poverty data.

Have you seen our other Fast Facts?

OHCA generates and distributes all kinds of summary information about our members, providers, dollars and services. The majority of our fast facts are produced after the second Sunday of each month. Some of the additional fast facts we produce are: SoonerCare Children, Provider, Family Planning, Dental, Delivieries, and Insure Oklahoma. To view these and other fast facts, please visit:

www.okhca.org/research/data