## SoonerCare Fast Facts

June 2011

## TOTAL ENROLLMENT — OKLAHOMA SOONERCARE (MEDICAID)

Qualifying Group	Age Group	Enrollment	% of Total
Aged/Blind/Disabled	Child	19,542	2.71%
Aged/Blind/Disabled	Adult	129,420	17.98%
Children/Parents	Child	448,345	62.27%
Children/Parents	Adult	64,849	9.01%
Other	Child	159	0.02%
Other	Adult	20,146	2.80%
Oklahoma Cares (Breast & Cervical Cancer)		1,529	0.21%
SoonerPlan (Family Planning)		35,597	4.94%
TEFRA		397	0.06%

OTHER Group includes—DDSD State-PKU-Q1-Q2-Refugee—SLMB-Soon to be Sooners (STBS) and TB patients. The Total Enrollment figure makes up 429,433 cases. A case is used to group members of the same family living in the same household. For more information go to www.okhca.org under Individuals then to Programs. Insure Oklahoma members are NOT included in the figures above.

719.984

Adults

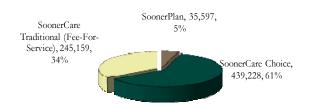
Children

Note that all subsequent figures are groups within the above total enrollment numbers (except Insure Oklahoma). SoonerPlan (Family Planning) members are not entitled to the full scope of benefits; only family planning services are covered.

The Insure Oklahoma is a program to assist qualifying small business owners, employees & their spouses (Employer Sponsored Insurance—**ESI**) with health insurance premiums and some individual Oklahomans (Individual Plan—**IP**) with limited health coverage. <a href="https://www.insureoklahoma.org">www.insureoklahoma.org</a>



## Delivery System Breakdown of Total Enrollment



## Other Enrollment Facts

Unduplicated enrollees State Fiscal Year-to-Date (July through report month including Insure Oklahoma) — **968,318** 

## Other Breakdowns of Total Enrollment

Oklahoma SoonerCare (Medicaid) members residing in a long-term care facility — 15,689

Oklahoma persons enrolled in both Medicare and Medicaid (dual eligibles) — 105,532

Small Businesses	Employees w/	Individual Plan
Enrolled in ESI	ESI	(IP) Members
5,276	18,816	13,784

# New Enrollees Oklahoma SoonerCare members that have not been enrolled in the past 6 months. Adults 9,066 Children 11,248 Total 20,314

Total Enrollment

#### CHIP Breakdown of Total Enrollment

Members qualifying for SoonerCare (Medicaid) eligibility under the CHIP program are under age 19 and have income between the maximum for standard eligibility and the expanded 185% of Federal Poverty Level (FPL) income guidelines.

Age Brezkeio	wn % of FPL CHIP Enrollees
PRENATAL	
INFANT	150% to 185%

## 150% to 185% 1Data is currently unavailable.

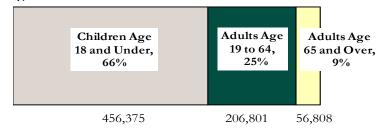
06-12 100% to 185% 13-18 100% to 185%

Total

Race Breakdown of Total Enrollment							
				Pregnant			
	Children	Adults	Percent	Women			
American Indian	59,533	23,583	12%	3,417			
Asian or Pacific Islander	7,407	3,583	2%	647			
Black or African American	63,257	33,791	13%	2,655			
Caucasian	313,781	180,950	69%	19,607			
Multiple Races	28,698	5,401	5%	1,346			
Hispanic Ethnicity	84,277	14,836	14%	5,020			

Race is self-reported by members at the time of enrollment. The multiple race members have selected two or more races. Hispanic is an ethnicity not a race. Hispanics can be of any race and are accounted for in a race category above.

#### Age Breakdown of Total Enrollment



Data was compiled by Reporting & Statistics on 7/12/2011. Numbers frequently change due to certifications occurring after the data is extracted and other factors. This report is based on data within the system prior to 7/12/2011. A majority of the data is a "point in time" representation of the specific report month and is not cumulative. Unless stated otherwise, CHILD is defined as an individual under the age of 21.

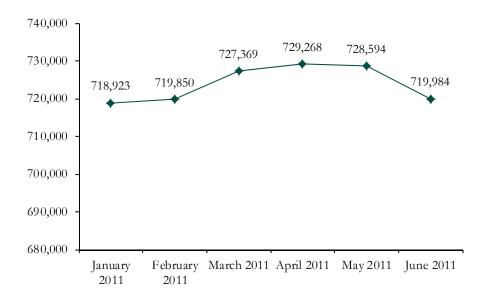
247,308 34%

472,676 66%

# SoonerCare Fast Facts

*June 2011* 

## **Total Enrollment Trend**



Percent of Federal Poverty Level Totals

Data is currently unavailable.

Please note some Child/Parent member eligibility was extended during the September Online Enrollment transition period. Therefore, we are continuing to experience a decrease in enrollment.

The "No Poverty Data" group consists of members with no poverty data and members enrolled with an aid category of U- DDSD State, R2 - OJA not Incarcerated, or R4 - OJA Incarcerated. These aid categories do not require poverty data or do not use the poverty data.

## Have you seen our other Fast Facts?

OHCA generates and distributes all kinds of summary information about our members, providers, dollars and services. The majority of our fast facts are produced after the second Sunday of each month. Some of the additional fast facts we produce are: SoonerCare Children, Provider, Family Planning, Dental, Deliveries, and Insure Oklahoma. To view these and other fast facts, please visit:

www.okhca.org/research/data