SoonerCare Fast Facts

July 2013

TOTAL ENROLLMENT ----**OKLAHOMA SOONERCARE (MEDICAID)**

Qualifying Group	Age Group	Enrollment	% of Total	
Aged/Blind/Disabled	Child	19,347	2.46%	
Aged/Blind/Disabled	Adult	133,362	16.97%	
Children/Parents	Child	481,896	61.33%	
Children/Parents	Adult	78,356	9.97%	
Other	Child	55	0.01%	
Other	Adult	21,361	2.72%	
Oklahoma Cares (Breast & Cervical Cancer)		697	0.09%	
SoonerPlan (Family Planning)		50,140	6.38%	
TEFRA		478	0.06%	
Total Enrollme	nt 785,692	Adults Children	279,088 506,604	369 649

OTHER Group includes-DDSD State-PKU-Q1-Q2-Refugee--SLMB-Soon to be Sooners (STBS) and TB patients The Total Enrollment figure makes up 453,644 cases. A case is used to group members of the same family living in the same household

For more information go to www.okhca.org under Individuals then to Programs. Insure Oklahoma members are NOT included in the figures above

Unless stated otherwise, CHILD is defined as an individual under the age of 21.

Note that all subsequent figures are groups within the above total enrollment numbers (except Insure Oklahoma). SoonerPlan members are not entitled to the full scope of benefits only family planning services are covered.

The Insure Oklahoma is a program to assist qualifying small business owners, employees & their spouses (Employer-Sponsored Insurance-ESI) with health insurance premiums and some individual Oklahomans (Individual Plan—IP) with limited health coverage. www.insureoklahoma.org

New Enrollees

Oklahoma SoonerCare members that have not been enrolled in the past 6 months.				
Adults	9,051			
Childr	en 12,157			
Total	21,208			

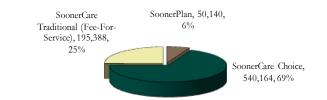
CHIP Breakdown of Total Enrollment

Members qualifying for SoonerCare (Medicaid) eligibility under the CHIP program are under age 19 and have income between the maximum for standard eligibility and the expanded 185% of Federal Poverty Level (FPL) income guidelines.

INSURE OK DEPENDENTS (ESI & IP) PRENATAL INFANT 150% to 185% **Data is currently unavailable.** 06-12 100% to 185% 13-18 100% to 185%



Delivery System Breakdown of Total Enrollment



Other Enrollment Facts

Total Enrollment including Insure Oklahoma— 815,411

Unduplicated enrollees State Fiscal Year-to-Date (July through report month including Insure Oklahoma) — 815,184

Other Breakdowns of Total Enrollment

Oklahoma SoonerCare (Medicaid) members residing in a longterm care facility — 15.477

Oklahoma persons enrolled in both Medicare and Medicaid (Dual Enrollees) — 108,572

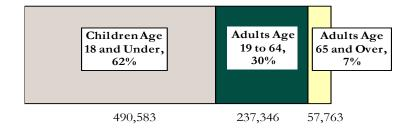
Small Businesses	Employees w/	Individual Plan	
Enrolled in ESI	ESI	(IP) Members	
4,660	16,300	13,419	

Race Breakdown of Total Enrollment

				Pregnant
	Children	Adults	Percent	Women
American Indian	61,290	24,502	11%	3,047
Asian or Pacific Islander	8,639	4,443	2%	639
Black or African American	64,379	37,770	13%	2,586
Caucasian	325,159	201,708	67%	18,940
Multiple Raœ	47,137	10,665	7%	1,728
Hispanic Ethnicity	103,824	18,964	16%	5,207

Race is self-reported by members at the time of enrollment. The multiple race members have selected two or more races. Hispanic is an ethnicity not a race. Hispanics can be of any race and are accounted for in a race category above.

Age Breakdown of Total Enrollment



Data was compiled by Reporting & Statistics as of the report date. Numbers frequently change due to certifications occurring after the data is extracted and other factors. This report is based on data within the system prior to the report date. A majority of the data is a "point in time" representation of the specific report month and is not cumulative. Unless stated otherwise, CHILD is defined as an individual under the age of 21. The data is valid as of the report date and is subject to change.

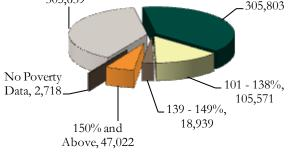
SoonerCare Fast Facts July 2013

800,000 785,692 784,520 790,000 782.224 781,365 780,507 776,896 780,000 770,000 760,000 750,000 740,000 730,000 720,000 Mar-13 Feb-13 Apr-13 Jun-13 May-13 Jul-13

Percent of Federal Poverty Level Totals

0 - 37%,

305,639



The "No Poverty Data" group consists of members with no poverty data and members enrolled with an aid category of U- DDSD State, R2 - OJA not Incarcerated, or R4 - OJA Incarcerated. These aid categories do not require poverty data or do not use the poverty data.

June 27, 2013

OHCA Contacts: Jo Kilgore - (405) 522-7474, Carter Kimble - (405) 522-7510

OHCA CEO Nico Gomez Comments On Leavitt Partners Report

"First, I would to thank Leavitt Partners for their work. Their ability to turn around such an enormous undertaking in a short timeframe is a testament to their expertise.

Where do we go from here? Well, the Oklahoma Health Care Authority will be reviewing the SoonerCare evaluation piece to look for ways to improve our program. We will also be taking the full report to state leadership.

I believe it is important that we allow our state's leaders time to process all the information, analysis and recommendations that have been offered. SoonerCare and Insure Oklahoma are critically important to the health and economy of the state, and the significance of the decisions that will be made should be given their due diligence.

I, as well as the staff of the Oklahoma Health Care Authority, look forward to working with state leadership in our effort to provide the citizens of Oklahoma access to quality, affordable health coverage."

To review the complete Leavitt report, please visit www.okhca.org/Leavitt.



38 - 100%,

Total Enrollment Trend