SoonerCare Fast Facts

September 2013

TOTAL ENROLLMENT -**OKLAHOMA SOONERCARE (MEDICAID)**

Qualifying Group	Age Group	Enrollment	% of Total	
Aged/Blind/Disabled	Child	19,258	2.41%	
Aged/Blind/Disabled	Adult	133,970	16.77%	
Children/Parents	Child	489,872	61.32%	
Children/Parents	Adult	81,385	10.19%	
Other	Child	70	0.01%	
Other	Adult	21,455	2.69%	
Oklahoma Cares (Breast &	Cervical Cancer)	649	0.08%	I
SoonerPlan (Family Plannin	ng)	51,691	6.47%	I
TEFRA		478	0.06%	I
Total Enrollmer	nt 798,828	Adults Children	284,361 514,467	3

OTHER Group includes-DDSD State-PKU-Q1-Q2-Refugee--SLMB-Soon to be Sooners (STBS) and TB patients. The Total Enrollment figure makes up 459,046 cases. A case is used to group members of the same family living in the same household.

For more information go to www.okhca.org under Individuals then to Programs. Insure Oklahoma members are NOT included in the figures above

Unless stated otherwise, CHILD is defined as an individual under the age of 21.

Note that all subsequent figures are groups within the above total enrollment numbers (except Insure Oklahoma). SoonerPlan members are not entitled to the full scope of benefits only family planning services are covered.

The Insure Oklahoma is a program to assist qualifying small business owners, employees & their spouses (Employer-Sponsored Insurance-ESI) with health insurance premiums and some individual Oklahomans (Individual Plan—IP) with limited health coverage. www.insureoklahoma.org

New Enrollees

past 6 months.

re Breakdown

Adults

Total

Total

Children

Oklahoma SoonerCare members that have not been enrolled in the

8,176

11,343

19,519

CHIP Breakdown of Total Enrollment

Federal Poverty Level (FPL) income guidelines.

Members qualifying for SoonerCare (Medicaid) eligibility under

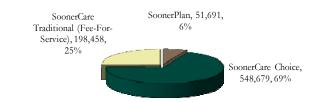
the CHIP program are under age 19 and have income between

% of FPI

the maximum for standard eligibility and the expanded 185% of

health ca authority

Delivery System Breakdown of Total Enrollment



Other Enrollment Facts

Total Enrollment including Insure Oklahoma– 827.419

Unduplicated enrollees State Fiscal Year-to-Date (July through report month including Insure Oklahoma) — 873.295

Other Breakdowns of Total Enrollment

Oklahoma SoonerCare (Medicaid) members residing in a longterm care facility — 15,496

Oklahoma persons enrolled in both Medicare and Medicaid (Dual Enrollees) — 109.248

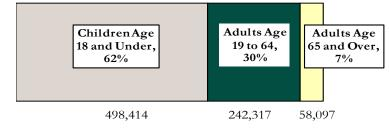
Small Businesses	Employees w/	Individual Plan
Enrolled in ESI	ESI	(IP) Members
4,557	15,617	12,974

Race Breakdown of Total Enrollment

				Pregnant
	Children	Adults	Percent	Women
American Indian	62,358	24,901	11%	3,053
Asian or Pacific Islander	8,807	4,599	2%	681
Black or African	64,857	38,561	13%	2,524
Caucasian	329,818	205,054	67%	18,737
Multiple Race	48,319	11,162	7%	1,703
Declined to Answer	308	84	0.05%	14
Hispanic Ethnicity	105,769	19,474	16%	5,109

Race is self-reported by members at the time of enrollment. The multiple race members have selected two or more races. Hispanic is an ethnicity not a race. Hispanics can be of any race and are accounted for in a race category above.

Age Breakdown of Total Enrollment



nge breakdown	/00111L	CIIII Linonees
INSURE OK DEPENDENTS (ESI & IP)		462
PRENATAL		2,602
INFANT	150% to 185%	1,426
01-05	133% to 185%	11,947
06-12	100% to 185%	33,362
13-18	100% to 185%	23,718
<u> </u>		

CHIP Enrolle

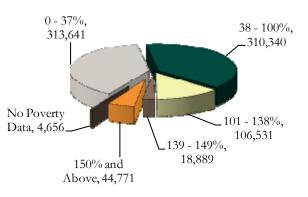
73,517

Data was compiled as of the report date. Numbers frequently change due to certifications occurring after the data is extracted and other factors. This report is based on data within the system prior to the report date. A majority of the data is a "point in time" representation of the specific report month and is not cumulative. Unless stated otherwise, CHILD is defined as an individual under the age of 21. The data is valid as of the report date and is subject to change.

SoonerCare Fast Facts September 2013

Total Enrollment Trend 798,828 800,000 792,524 785,692 784,520 790,000 781.365 780,507 780,000 770,000 760,000 750,000 740,000 730,000 720.000 May-13 Jun-13 Jul-13 Apr-13 Aug-13 Sep-13 oklahoma health care authority

Percent of Federal Poverty Level Totals



The "No Poverty Data" group consists of members with no poverty data and members enrolled with an aid category of U-DDSD State, R2 - OJA not Incarcerated, or R4 - OJA Incarcerated. These aid categories do not require poverty data or do not use the poverty data.

September 25, 2013

OHCA Contacts: Jo Kilgore - (405) 522-7474, Jennie Melendez - (405) 522-7404

Riverside Dental Event Continues To Provide Education, Tools

ANADARKO -- More than 470 students of the Riverside Indian Boarding School received dental evaluations during a recent back-to-school event. Efforts to improve oral health and provide health education to students of the Anadarko school have led to positive results since the first event took place in 2009.

"Overall, children categorized as in need of urgent dental care has decreased since the first event held four years ago," said Dana Miller, the Oklahoma Health Care Authority's Tribal Relations director. "This shows what we've always known, that the effort and collaboration between state, federal, tribal, and private partners is making a positive impact on the lives of these children."

The OHCA's Tribal Relations unit, in cooperation with Indian Health Services (IHS), the Oklahoma City Area Intertribal Health Board, and private partners participated in the annual event. The Tribal Relations unit secured a generous donation from the Colgate-Palmolive Company and the Oklahoma City Area Intertribal Health Board to supply dental products for the students for this year's event.

A total of 472 students received dental evaluations. Each student will get follow-up care at the local IHS clinic. Since its inception, this event has provided donated dental products such as toothbrushes, toothpaste, and dental floss to the students. The students were also educated on how to achieve and maintain good oral health.

Additionally, nurses from IHS and OHCA were on hand to take the students' blood pressure, measure their weight and height, and check other vital signs.

Jana S. Winfree, DDS, chief of the dental health service unit with the Oklahoma State Department of Health (OSDH), and Susan Potter, dental programs administration manager at the OSDH, demonstrated effective techniques for proper brushing and flossing to the students. For more information about the Oklahoma Health Care Authority and its programs, please visit <u>www.okhca.org</u>.

This publication is authorized by the Oklahoma Health Care Authority in accordance with state and federal regulations. OHCA is in compliance with the Title VI and Title VII of the 1964 Civil Rights Act and the Rehabilitation Act of 1973. For additional copies, you can go online to OHCA's web site <u>www.okhca.org</u> under Research/Statistics and Data/Total Enrollment. (<u>www.okhca.org/research/data</u>) The Oklahoma Health Care Authority does not discriminate on the basis of race, color, national origin, gender, religion, age or disability in employment or the provision of services.