SoonerCare Fast Facts

November 2013

TOTAL ENROLLMENT — OKLAHOMA SOONERCARE (MEDICAID)

Qualifying Group	Group Age Group		% of Total
Aged/Blind/Disabled	Child	19,195	2.40%
Aged/Blind/Disabled	Adult	133,869	16.72%
Children/Parents	Child	489,070	61.09%
Children/Parents	Adult	83,458	10.42%
Other	Child	70	0.01%
Other	Adult	21,341	2.67%
Oklahoma Cares (Breast & Cervical Cancer)		614	0.08%
SoonerPlan (Family Planning)		52,461	6.55%
TEFRA		483	0.06%

Children 513,495 64%

OTHER Group includes—DDSD State-PKU-QI-Q2-Refugee--SLMB-Soon to be Sooners (STBS) and TB patients. The Total Enrollment figure makes up 458,261 cases. A case is used to group members of the same family living in the

Adults

800,561

For more information go to www.okhca.org under Individuals then to Programs. Insure Oklahoma members are NOT included in the figures above.

Unless stated otherwise, CHILD is defined as an individual under the age of 21.

Note that all subsequent figures are groups within the above total enrollment numbers (except Insure Oklahoma). SoonerPlan members are not entitled to the full scope of benefits only family planning services are covered.

The Insure Oklahoma is a program to assist qualifying small business owners, employees & their spouses (Employer-Sponsored Insurance—ESI) with health insurance premiums and some individual Oklahomans (Individual Plan—IP) with limited health coverage. www.insureoklahoma.org

New Enrollees				
Oklahoma SoonerCare members that have not been enrolled in the past 6 months.				
Adults	7,669			
Children	9,136			
Total	16,805			

Total Enrollment

same household.

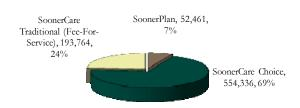
CHIP Breakdown of Total Enrollment

Members qualifying for SoonerCare (Medicaid) eligibility under the CHIP program are under age 19 and have income between the maximum for standard eligibility and the expanded 185% of Federal Poverty Level (FPL) income guidelines.

Age Breakdown	% of FPL	CHIP Enrollees
INSURE OK DEPENDENTS (ESI & IP)		426
PRENATAL		2,532
INFANT	150% to 185%	1,367
01-05	133% to 185%	11,230
06-12	100% to 185%	32,898
13-18	100% to 185%	23,518
Total		71,971



Delivery System Breakdown of Total Enrollment



Other Enrollment Facts

Total Enrollment including Insure Oklahoma— 827,424

Unduplicated enrollees State Fiscal Year-to-Date (July through report month including Insure Oklahoma) — 916,125

Other Breakdowns of Total Enrollment

Oklahoma SoonerCare (Medicaid) members residing in a longterm care facility — 15,449

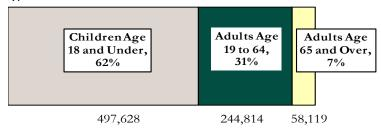
Oklahoma persons enrolled in both Medicare and Medicaid (Dual Enrollees) — 109.818

Small Businesses	Employees w/	Individual Plan
Enrolled in ESI	ESI	(IP) Members
4,494	14,753	12,110

Race Breakdown of Total Enrollment					
				Pregnant	
	Children	Adults	Percent	Women	
American Indian	61,787	24,962	11%	2,991	
Asian or Pacific Islander	8,862	4,628	2%	656	
Black or African	64,394	38,763	13%	2,470	
Caucasian	327,976	206,629	67%	17,715	
Multiple Race	49,078	11,559	8%	1,676	
Declined to Answer	1,398	525	0.24%	170	
Hispanic Ethnicity	106,145	19,817	16%	4,914	

Race is self-reported by members at the time of enrollment. The multiple race members have selected two or more races. Hispanic is an ethnicity not a race. Hispanics can be of any race and are accounted for in a race category above.

Age Breakdown of Total Enrollment



287,066 36%

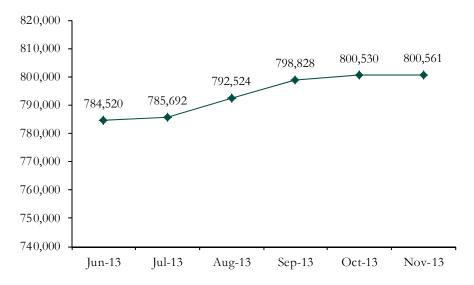
SoonerCare Fast Facts

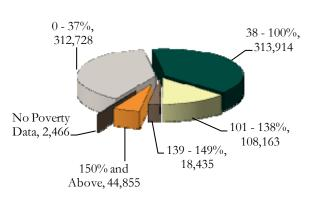
November 2013

Total Enrollment Trend









The "No Poverty Data" group consists of members with no poverty data and members enrolled with an aid category of U- DDSD State, R2 - OJA not Incarcerated, or R4 - OJA Incarcerated. These aid categories do not require poverty data or do not use the poverty data.

December 4, 2013

OHCA Contacts: <u>Jo Kilgore</u> - (405) 522-7474, <u>Jennie Melendez</u> - (405) 522-7404

Insure Oklahoma Program Is Actively Accepting Qualified Applicants

Insure Oklahoma, the state's program created to bridge the gap in health care coverage for low-income working adults, is currently accepting applications. Insure Oklahoma provided some 26,863 Oklahomans with health insurance during the month of October.

The Oklahoma Health Care Authority (OHCA) wants to clarify that the Insure Oklahoma program is still actively operating and available for those who qualify.

"There were no changes to the Employee-Sponsored portion of Insure Oklahoma, it is business as usual and remains available for those up to 200 percent of the Federal Poverty Level. And the Individual Plan is still being offered to those Oklahomans who make up to 100 percent of the Federal Poverty Level. Insure Oklahoma continues to be a viable health care option for thousands of Oklahomans," said OHCA CEO Nico Gomez.

Insure Oklahoma was granted a one-year extension through Dec. 31, 2014, following negotiations between state leadership and the federal government. The program launched in November 2005. It is funded by the state's tobacco tax matched with federal funds.

Under the Employer-Sponsored Insurance (ESI) program, businesses can help provide commercial health insurance for their qualified employees. The premium costs are shared by the state and federal funding (60 percent), the employer (25 percent) and the employee (15 percent).

For more information, please visit www.insureoklahoma.org or call 1-888-365-3742.