# SoonerCare Fast Facts December 2013

# TOTAL ENROLLMENT — OKLAHOMA SOONERCARE (MEDICAID)

Qualifying Group Age Group		Enrollment	% of Total
Aged/Blind/Disabled	Child	19,100	2.38%
Aged/Blind/Disabled	Adult	133,718	16.65%
Children/Parents	Child	491,134	61.14%
Children/Parents	Adult	84,225	10.49%
Other	Child	70	0.01%
Other	Adult	21,290	2.65%
Oklahoma Cares (Breast & Cervical Cancer)		600	0.07%
SoonerPlan (Family Planning)		52,617	6.55%
TEFRA		492	0.06%

 Total Enrollment
 803,246
 Adults
 287,876
 36%

 Children
 515,370
 64%

OTHER Group includes—DDSD State-PKU-Ql-Q2-Refugee--SLMB-Soon to be Sooners (STBS) and TB patients. The Total Enrollment figure makes up 458,946 cases. A case is used to group members of the same family living in the same household.

For more information go to www.okhca.org under Individuals then to Programs. Insure Oklahoma members are NOT included in the figures above.

Unless stated otherwise, CHILD is defined as an individual under the age of 21.

Note that all subsequent figures are groups within the above total enrollment numbers (except Insure Oklahoma). SoonerPlan members are not entitled to the full scope of benefits only family planning services are covered.

The Insure Oklahoma is a program to assist qualifying small business owners, employees & their spouses (Employer-Sponsored Insurance—ESI) with health insurance premiums and some individual Oklahomans (Individual Plan—IP) with limited health coverage. <a href="www.insureoklahoma.org">www.insureoklahoma.org</a>

New Enrollees				
Oklahoma SoonerCare members that have not been enrolled in the past 6 months.				
Adults	7,139			
Children	8,910			
Total	16,049			

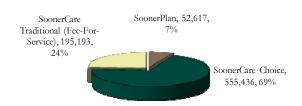
#### CHIP Breakdown of Total Enrollment

Members qualifying for SoonerCare (Medicaid) eligibility under the CHIP program are under age 19 and have income between the maximum for standard eligibility and the expanded 185% of Federal Poverty Level (FPL) income guidelines.

Age Breakdown	% of FPL	CHIP Enrollees	
INSURE OK DEPENDENTS (ESI & IP)		395	
PRENATAL		2,559	
INFANT	150% to 185%	1,684	
01-05	133% to 185%	11,471	
06-12	100% to 185%	33,713	
13-18	100% to 185%	24,045	
Total		73,867	



## Delivery System Breakdown of Total Enrollment



#### Other Enrollment Facts

Total Enrollment including Insure Oklahoma— 828,980

Unduplicated enrollees State Fiscal Year-to-Date (July through report month including Insure Oklahoma) — 933,992

#### Other Breakdowns of Total Enrollment

Oklahoma SoonerCare (Medicaid) members residing in a longterm care facility — 15,416

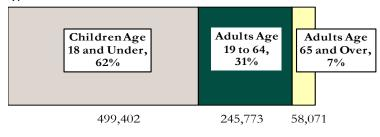
Oklahoma persons enrolled in both Medicare and Medicaid (Dual Enrollees) — 109.589

Small Businesses	Employees w/	Individual Plan
Enrolled in ESI	ESI	(IP) Members
4,483	14,379	11,355

Race Breakdown of Total Enrollment					
				Pregnant	
	Children	Adults	Percent	Women	
American Indian	61,602	24,846	11%	2,915	
Asian or Pacific Islander	8,935	4,663	2%	644	
Black or African	64,343	38,891	13%	2,470	
Caucasian	328,858	207,053	67%	17,472	
Multiple Race	49,623	11,698	8%	1,659	
Declined to Answer	2,009	725	0.34%	231	
Hispanic Ethnicity	106,971	19,919	16%	4,862	

Race is self-reported by members at the time of enrollment. The multiple race members have selected two or more races. Hispanic is an ethnicity not a race. Hispanics can be of any race and are accounted for in a race category above.

#### Age Breakdown of Total Enrollment

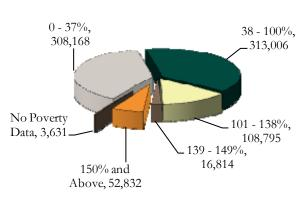


# SoonerCare Fast Facts December 2013

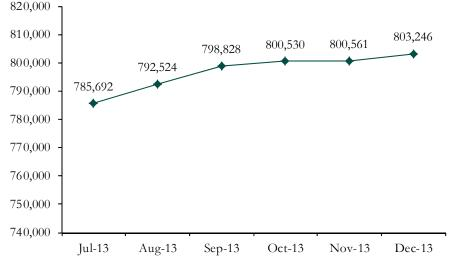
### **Total Enrollment Trend**







The "No Poverty Data" group consists of members with no poverty data and members enrolled with an aid category of U- DDSD State, R2 - OJA not Incarcerated, or R4 - OJA Incarcerated. These aid categories do not require poverty data or do not use the poverty data.



January 9, 2014

OHCA Contacts: <u>Jo Kilgore</u> - (405) 522-7474, <u>Jennie Melendez</u> - (405) 522-7404

### Oklahoma Continues To Be A Leader In Low Medicaid Error Rates

OKLAHOMA CITY – SoonerCare, Oklahoma Medicaid, has the lowest payment error rate among 17 states in a recent federal comprehensive review. The Centers for Medicare & Medicaid Services (CMS) measures improper Medicaid payments through the Payment Error Rate Measurement (PERM) program. Oklahoma's error rate for federal fiscal year (FY) 2012 was 0.28 percent; the national average error rate was 5.8 percent.

"This is a true measure of our agency's continued fight against waste, fraud and abuse," OHCA CEO Nico Gomez said.

"I am very proud of our staff that is committed to be responsible stewards of the taxpayers' dollars while ensuring quality health care is available to our SoonerCare members. I also need to thank our health care providers for their continued compliance and service to the program."

CMS uses a 17-state rotation to determine PERM rates, evaluating each state every three years. Oklahoma is in Cycle 1, along with Arkansas, Connecticut, Delaware, Idaho, Illinois, Kansas, Michigan, Minnesota, Missouri, New Mexico, North Dakota, Ohio, Pennsylvania, Virginia, Wisconsin and Wyoming. In FY 2012 Oklahoma had the lowest PERM rate of the cycle; the highest PERM rate reported in this cycle was 17.8 percent.

#### **About PERM**

The PERM initiative is a comprehensive review of Medicaid services including a review of member eligibility, medical necessity of the services rendered, and appropriate processing of the claims paid. To learn more, visit <a href="http://www.cms.hhs.gov/PERM">http://www.cms.hhs.gov/PERM</a>.