### Oklahoma Health Care Authority

## JUNE 2005 Fast Facts

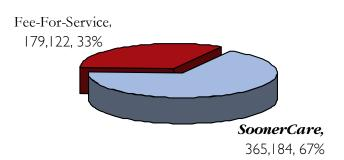
#### TOTAL ENROLLMENT — OKLAHOMA MEDICAID

AID GROUP	Age Group	Enrollment	% of Aid Group	% of Total
Aged/Blind/Disabled	Child	13,257	10.36%	2.44%
Aged/Blind/Disabled	Adult	114,756	89.64%	21.08%
Children/Parents	Child	360,257	89.47%	66.19%
Children/Parents	Adult	42,387	10.53%	7.79%
Other	Child	550	6.23%	0.10%
Other	Adult	8,282	93.77%	1.52%
Breast and Cervical Cance	r	1,617		0.30%
Family Planning		3,200	•	0.59%
Total Enrollmen	t 544,306	Adults Children	170,242 374,064	31% 69%

OTHER Group includes—Child custody-Refugee-Qualified Medicare Beneficiary-SLMB-DDSD Supported Living and TB patients.

Note that all subsequent "breakdown" figures are groups within the above total enrollment numbers.

#### Delivery System Breakdown of Total Enrollment



#### New Enrollees

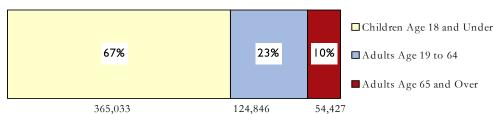
Oklahoma Medicaid beneficiaries that have not been enrolled in the past 6 months.

 Adults
 3,908

 Children
 8,955

 Total
 12,863

#### Age Breakdown of Total Enrollment



#### Other Enrollment Facts

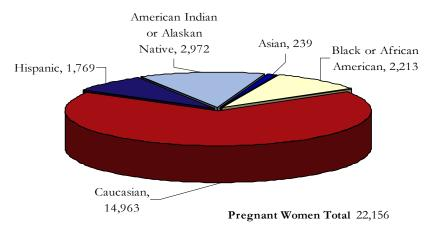
Unduplicated enrollees State Fiscal Year-to-Date (July through report month) -696,743

Oklahoma Medicaid enrollees residing in a long-term care facility — 16,964

Oklahoma persons enrolled in both Medicare and Medicaid (dual eligibles) — 80,124

Race Breakdown of Total Enrollment						
	Children	Adults	Total	Percent		
African American	63,076	25,126	88,202	16%		
American Indian	53,353	15,158	68,511	13%		
Asian or Pacific Islander	3,616	1,772	5,388	1%		
Caucasian	212,254	122,023	334,277	61%		
Hispanic	42,464	5,464	47,928	9%		

#### Pregnant Women Enrolled by Race — Oklahoma Medicaid



#### SCHIP Breakdown of Total Enrollment

Persons eligible for expanded Medicaid eligibility under the SCHIP program are under age 19 and have income between the maximum for standard eligibility and the expanded 185% of Federal Poverty Level (FPL) income guidelines.

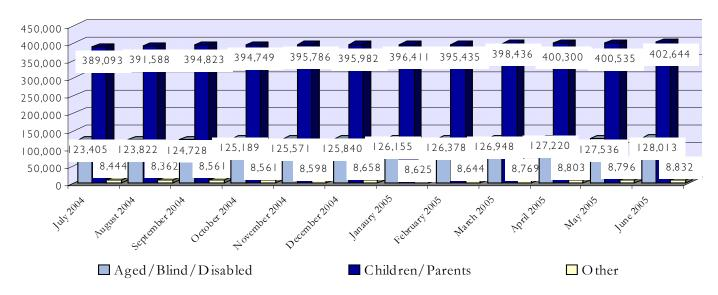
Age Breakdown	% of FPL	<b>SCHIP</b> Eligibles
INFANT	150% to 185%	1,225
01-05	133% to 185%	10,415
06-12	100% to 185%	26,302
13-18	100% to 185%	16,485
Total		54,427

Data was compiled on 07/18/2005. Numbers frequently change due to retro-certifications and other factors. This report is based on data within the system prior to 07/18/2005. Data is a "point in time" representation of the specific report month and is not cumulative. Unless stated otherwise, CHILD is defined as an individual under the age of 21.

# Oklahoma Health Care Authority JUNE 2005 Fast Facts



#### 2005 State Fiscal Year-to-Date Enrollment by Aid Category



State Fiscal Year is defined as the period between July 1 and June 30 of each fiscal year.