Oklahoma Health Care Authority

JULY 2004

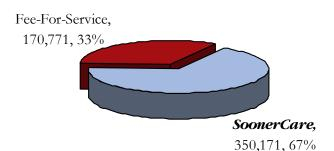
Fast Facts

TOTAL ENROLLMENT — OKLAHOMA MEDICAID

AID GROUP	Age Group	Enrollment	% of Aid Group	% of Total
Aged/Blind/Disabled	Child	12,408	10.05%	2.38%
Aged/Blind/Disabled	Adult	110,997	89.95%	21.31%
Children/Parents	Child	345,392	88.77%	66.30%
Children/Parents	Adult	43,701	11.23%	8.39%
Other	Child	550	6.51%	0.11%
Other	Adult	7,894	93.49%	1.52%
Total Enrollment	520,942	Adults	162,592	32%
		Children	358,350	68%

OTHER Group includes-Child custody-Refugee-Qualified Medicare Beneficiary-SLMB-DDSD Supported Living and TB patients.

Delivery System Breakdown of Total Enrollment



Note that all subsequent "breakdown" figures are groups within the above total enrollment numbers.

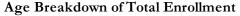
New Enrollees

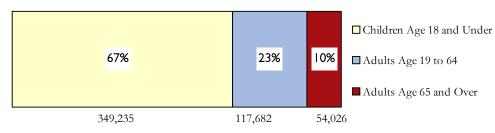
Oklahoma Medicaid beneficiaries that have not been enrolled in the past 6 months.

 Adults
 3,766

 Children
 9,100

 Total
 12,866



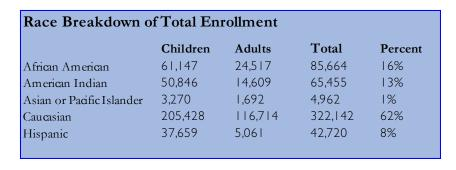


Other Enrollment Facts

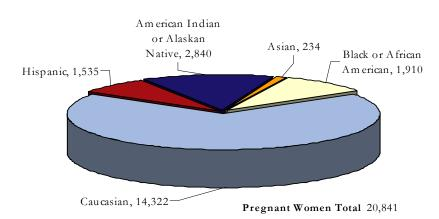
Unduplicated enrollees State Fiscal Year-to-Date (July through report month) - 520,942

Oklahoma Medicaid enrollees residing in a long-term care facility — 17,455

Oklahoma persons enrolled in both Medicare and Medicaid (dual eligibles) — 70,658



Pregnant Women Enrolled by Race — Oklahoma Medicaid



SCHIP Breakdown of Total Enrollment

Persons eligible for expanded Medicaid eligibility under the SCHIP program are under age 19 and have income between the maximum for standard eligibility and the expanded 185% of Federal Poverty Level (FPL) income guidelines.

Age Breakdown	% of FPL	SCHIP Eligibles
INFANT	150% to 185%	929
01-05	133% to 185%	9,108
06-12	100% to 185%	22,539
13-18	100% to 185%	13,728
Total		46,304

Data was compiled on 8/16/2004. Numbers frequently change due to retro-certifications and other factors. This report is based on data within the system prior to 8/16/2004. Data is a "point in time" representation of the specific report month and is not cumulative. Unless stated otherwise, CHILD is defined as an individual under the age of 21.

Oklahoma Health Care Authority



Fast Facts



Calendar Year-to-Date Enrollment by Aid Category

