SoonerCare Fast Facts July 2020

TOTAL ENROLLMENT – OKLAHOMA SOONERCARE (MEDICAID)

OREAHOMA GOOMERGARE (MEDICAID)				
Qualifying Group	Age Group	Enrollment	% of Total	
Aged/Blind/Disabled	Child	17,020	1.94%	
Aged/Blind/Disabled	Adult	141,877	16.17%	
Children/Parents	Child	554,290	63.17%	
Children/Parents	Adult	96,623	11.01%	
Other	Child	473	0.05%	
Other	Adult	28,283	3.22%	
Oklahoma Cares (Breast and Cervical Cancer)		426	0.05%	
SoonerPlan (Family Planning)		37,684	4.29%	
TEFRA		816	0.09%	

Total Enrollment	877,492	Adults	302,927	35%
		Children	574,565	65%

OTHER Group includes—DDSD State-PKU-Q1-Q2-Refugee--SLMB-Soon to be Sooners (STBS) and TB patients. The Total Enrollment figure makes up 477,143 cases. A case is used to group members of the same family living in the same household.

For more information go to www.okhca.org under Individuals then to Programs. Insure Oklahoma members are NOT included in the figures above.

Unless stated otherwise, CHILD is defined as an individual under the age of 21.

Note that all subsequent figures are groups within the above total enrollment numbers (except Insure Oklahoma). SoonerPlan members are not entitled to the full scope of benefits, only family planning services are covered.

The Insure Oklahoma is a program to assist qualifying small business owners,

www.insureoklahoma.org

New Enrolled	es	
Oklahoma SoonerCare members that have not been enrolled in the past 6 months.		
Adult	9,710	
Child	10,043	
Total	19,753	

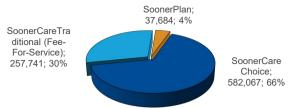
CHIP Breakdown of Total Enrollment

Members qualifying for SoonerCare (Medicaid) eligibility under the CHIP program are under age 19 and have income between the maximum for standard eligibility and the expanded Federal Poverty Level (FPL) income

Age Breakdown	% of FPL	CHIP Enrollees
INSURE OK DEPENDENTS (ESI)		225
PRENATAL		5,696
INFANT	170% to 210%	1,957
1 to 5	152% to 210%	19,042
6 to 13	116% to 210%	56,422
14-18	66% to 210%	52,414
Total		135,756



Delivery System Breakdown of Total Enrollment



Other Enrollment Facts
Total Enrollment (Including Insure Oklahoma) - 906,104
Unduplicated Enrollment SFY (July through report month including Insure Oklahoma) - 906,104

Other Breakdowns of Total Enrollment

Oklahoma SoonerCare (Medicaid) members residing in a long-term care facility - 14 700

Oklahoma persons enrolled in both Medicare and Medicaid (Dual Enrollees) - 119.292

SoonerCare (Medicaid) members enrolled in Home & Community-Based Services (HCBS) Waivers - 23,547

SoonerCare (Medicaid) members enrolled in Program of All-Inclusive Care for the Elderly (PACE) - 650

Small Businesses	Employees w/	Individual Plan	
Enrolled in ESI	ESI	(IP) Members	
3,703	14,461	14,160	

Race Breakdown of Total Enrollment				
	Children	Adults	Percent	Pregnant Women
American Indian	66,159	23,908	10%	3,636
Asian or Pacific Islander	12,204	5,644	2%	858
Black or African American	61,341	40,762	12%	3,241
Caucasian	329,967	206,273	61%	18,764
Two or More Races	66,704	16,999	10%	2,123
Declined To Answer	38,190	9,341	5%	1,902
Hispanic or Latino	133,627	25,869	18%	7,386

Race is self-reported by members at the time of enrollment. The two or more race members have selected two or more races. Hispanic or Latino is an ethnicity, not a race. Hispanics or Latinos can be any race and are accounted for in the race category above. Pregnant women includes CHIP Prenatal.

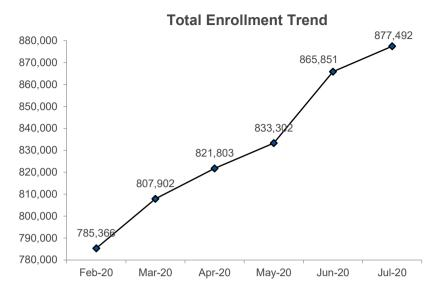
Age Breakdown of Total Enrollment

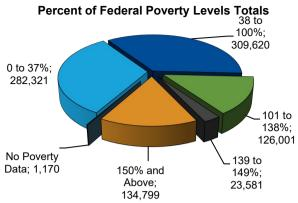


Data was compiled by the Office of Data Governance and Analytics as of the report date and is subject to change. Numbers frequently change due to certifications occurring after the data is extracted and other factors. This report is based on data within the system prior to the report date. A majority of the data is a "point in time" representation of the specific report month and is not cumulative. Unless stated otherwise, CHILD is defined as an individual under the age of 21.

SoonerCare Fast Facts







The "No Poverty Data" group consists of members with no poverty data and members enrolled with an aid category of U-DDSD State, R2 - OJA not Incarcerated, or R4 - OJA Incarcerated. These aid categories do not require poverty data or do not use the poverty data

Melissa Richey named OHCA chief of communications

OKLAHOMA CITY — Oklahoma Health Care Authority CEO Kevin Corbett has named Melissa Richey chief of communications. Richey most recently served as the director of communications for The Children's Center Rehabilitation Hospital. Richey has also served as director of promotions and public relations at Mason & Moon Advertising and as a news producer at KFOR-TV.

As chief of communications, Richey will lead the agency's communications efforts and team. She will work with OHCA leadership to strengthen engagement with agency stakeholders, customers and communities to improve health outcomes for the state.

"I am thrilled to continue my career working in the health care industry," Richey said. "My passion is serving others, and this role will allow me to combine my strategic communications skills with helping Oklahomans receive access to quality health care services regardless of their ability to pay."

Richey is the president-elect for the Public Relations Society of America OKC Chapter and a past president of the Oklahoma City Advertising Club. Richey was recently named by The Oklahoman as a 20th Century Woman in Healthcare, The Journal Record's Achievers Under 40 as well as OKC Biz Magazine's 40 Under 40. Richey holds a Bachelor of Arts degree with a concentration in broadcasting and public relations from the University of Central Oklahoma.

Data was compiled by the Office of Data Governance and Analytics as of the report date and is subject to change. Numbers frequently change due to certifications occurring after the data is extracted and other factors. This report is based on data within the system prior to the report date. A majority of the data is a "point in time" representation of the specific report month and is not cumulative. Unless stated otherwise, CHILD is defined as an individual under the age of 21.

^{*}Increase beginning in March due to COVID-19 economic impact and relief measures (continuity of care by postponing recertifications)

^{**}June increase also due to large increase in new members.