# ANNUAL REVIEW OF ANXIOLYTIC PRIOR AUTHORIZATION CATEGORY – CALENDAR YEAR 2011

## OKLAHOMA HEALTHCARE AUTHORITY MARCH 2012

# CURRENT PRIOR AUTHORIZATION CRITERIA

### Members 19 Years and Older:

- 1. No prior authorization needed, but Quantity Limits set at 3 units per day for most products.
- 2. No requests for dosing greater than 3 times daily will be approved unless a Chronic Physical Diagnosis exists; for these diagnoses the maximum allowed dosing would be 4 times daily.
- 3. A member may receive more than 3 units per day if the following criteria exist:
  - a. The number of units per day is greater than 3, but less than the maximum daily dose for the product (or for a total daily dosing of TID).
  - b. The member has a Chronic Diagnosis and a clinical reason for excessive units has been provided.

## Members 0-18 Years of Age:

Members 13 through 18 years of age the criteria for approval would be as follows:

- 1. Chronic Behavioral Health Related Diagnosis:
  - a. No concurrent stimulant ADHD medications, AND
  - b. No Contraindicated Conditions, AND
  - c. Maximum dosing of 3 times daily.
- 2. Chronic Physical Diagnosis:
  - a. Up to TID dosing if a hypnotic is being used concurrently; up to QID otherwise.
- 3. Exceptions can be granted for administration prior to procedures.

Members 12 or younger will have the same criteria AND prescription originally written by a psychiatrist.

Approvals will generally be for the duration of one year.

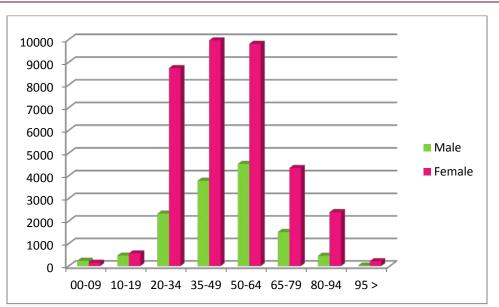
# UTILIZATION REVIEW

Calendar Year	Total Members	Total Claims	Total Cost	Cost per Claim	Per-Diem Cost	Total Units	Total Days
2010	43,075	212,649	\$1,757,022.38	\$8.25	\$0.30	13,730,520	5,813,807
2011	49,544	282,795	\$2,387,924.95	\$8.44	\$0.30	17,821,910	7,832,952
% Change	15.0%	32.9%	35.9%	2.3%	0.0%	29.8%	34.7%
Actual Change	6,469	69,945	\$630,902.57	\$0.19	\$0.00	4,091,389	2,019,145

#### CALENDAR YEAR 2011

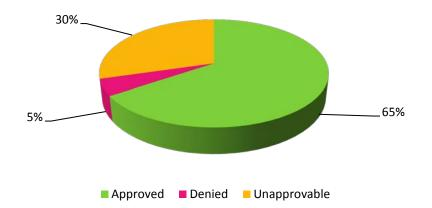
RANK CLAIMS	RANK COST	PRODUCT	CLAIMS	UNITS	DAYS	MEMBERS	AMOUNT PAID	UNITS / DAY	CLAIMS /MEMEBER
1	1	Alprazolam	126,823	8,471,244	3,555,092	22,588	\$1,137,203.43	2.38	5.61
2	2	Clonazepam	69,833	4,235,532	2,011,769	13,571	\$584,344.46	2.11	5.15
3	3	Diazepam	42,854	2,653,799	1,141,839	9,979	\$293,925.54	2.32	4.29
4	4	Lorazepam	38,578	2,172,865	993,499	10,028	\$304,277.87	2.19	3.85
5	5	Chlorazepate	2,530	159,378	73,854	492	\$40,387.53	2.16	5.14
6	7	Chlordiazepoxide	1,610	94,908	40,118	557	\$13,868.81	2.37	2.89
7	6	Oxazepam	567	34,184	16,781	114	\$13,917.31	2.04	4.97
			282,795	17,821,910	7,832,952	49,544*	\$2,387.924.95	2.28	5.71

\*Unduplicated Members

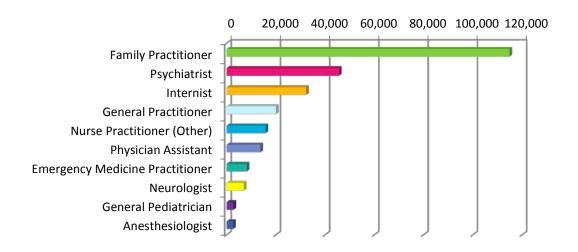


# **MEMBER DEMOGRAPHICS CY11**

#### PRIOR AUTHORIZATIONS CY11



## TOP 10 PRESCRIBERS BY NUMBER OF CLAIMS CY11



# RECOMMENDATIONS

The College of Pharmacy recommends continuation of the current criteria for this drug category.