# SoonerCare Fast Facts

## **July 2018**

### TOTAL ENROLLMENT-OKLAHOMA SOONERCARE (MEDICAID)

Qualifying Group	Age Group	Enrollment	% of Total
Aged/Blind/Disabled	Child	17,929	2.25%
Aged/Blind/Disabled	Adult	139,711	17.56%
Children/Parents	Child	508,080	63.86%
Children/Parents	Adult	73,915	9.29%
Other	Child	351	0.04%
Other	Adult	24,627	3.10%
Oklahoma Cares (Breast and Cervical Cancer)		415	0.05%
SoonerPlan (Family Planning)		29,888	3.76%
TEFRA		661	0.08%

Total Enrollment	795,577	Adults	266,013	33%
		Children	529,564	67%

OTHER Group includes—DDSD State-PKU-Q1-Q2-Refugee--SLMB-Soon to be Sooners (STBS) and TB patients. The Total Enrollment figure makes up 451,511 cases. A case is used to group members of the same family living in the same household.

For more information go to www.okhca.org under Individuals then to Programs. Insure Oklahoma members are NOT included in the figures above.

Unless stated otherwise, CHILD is defined as an individual under the age of 21.

Note that all subsequent figures are groups within the above total enrollment numbers (except Insure Oklahoma). SoonerPlan members are not entitled to the full scope of benefits, only family planning services are covered.

The Insure Oklahoma is a program to assist qualifying small business owners, employees & their spouses (Employer-Sponsored Insurance- ESI) with health insurance premiums and some individual Oklahomans (Individual Plan-IP) with www.insureoklahoma.org limited health coverage.

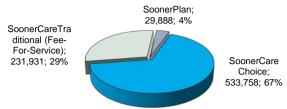
New Enrollees		
Oklahoma SoonerCare members that have not been enrolled in the past 6 months.		
Adult	7,103	
Child	9,250	
Total	16,353	

#### **CHIP Breakdown of Total Enrollment**

Members qualifying for SoonerCare (Medicaid) eligibility under the CHIP program are under age 19 and have income between the maximum for standard eligibility and the expanded Federal Poverty Level (FPL) income

Age Breakdown	% of FPL	CHIP Enrollees
INSURE OK DEPENDENTS (ESI)		212
PRENATAL		3,744
INFANT	170% to 210%	1,984
1 to 5	152% to 210%	18,683
6 to 13	116% to 210%	54,024
14-18	66% to 210%	48,368
Total		127,015

#### **Delivery System Breakdown of Total Enrollment**



#### Total Enrollment (Including Insure Oklahoma) - 815,069

Unduplicated Enrollment SFY (July through report month including Insure Oklahoma) - 815,069

#### Other Breakdowns of Total Enrollment

Other Enrollment Facts

Oklahoma SoonerCare (Medicaid) members residing in a long-term care facility - 14,983

Oklahoma persons enrolled in both Medicare and Medicaid (Dual Enrollees) - 114,799

SoonerCare (Medicaid) members enrolled in Home & Community-Based Services (HCBS) Waivers - 22,292

SoonerCare (Medicaid) members enrolled in Program of All-Inclusive Care for the Elderly (PACE) - 469

Small Businesses	Employees w/	Individual Plan
Enrolled in ESI	ESI	(IP) Members
5,330	14,180	5,329

Race Breakdown of Total Enrollment				
	Children	Adults	Percent	Pregnant Women
American Indian	60,074	20,730	10%	2,815
Asian or Pacific Islander	10,175	4,695	2%	580
Black or African American	56,858	35,944	12%	2,388
Caucasian	306,300	182,959	61%	14,443
Two or More Races	57,496	13,227	9%	1,657
Declined To Answer	38,661	8,458	6%	1,669
Hispanic or Latino	121,324	19,823	18%	4,985

Race is self-reported by members at the time of enrollment. The two or more race members have selected two or more races. Hispanic or Latino is an ethnicity, not a race. Hispanics or Latinos can be any race and are accounted for in the race category above. Pregnant women includes CHIP Prenatal.

#### Age Breakdown of Total Enrollment

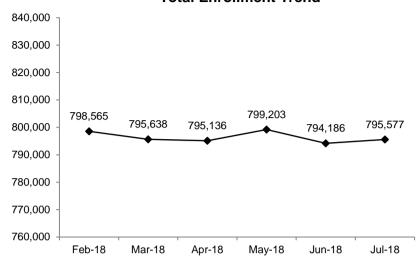


Data was compiled by the Office of Data Governance and Analytics as of the report date and is subject to change. Numbers frequently change due to certifications occurring after the data is extracted and other factors. This report is based on data within the system prior to the report date. A majority of the data is a "point in time" representation of the specific report month and is not cumulative. Unless stated otherwise, CHILD is defined as an individual under the age of 21.

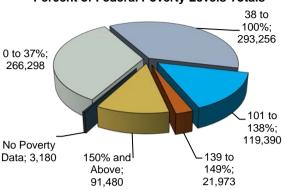
## SoonerCare Fast Facts



#### **Total Enrollment Trend**



#### **Percent of Federal Poverty Levels Totals**



The "No Poverty Data" group consists of members with no poverty data and mem-bers enrolled with an aid category of U- DDSD State, R2 - OJA not Incarcerated, or R4 - OJA Incarcerated. These aid categories do not require poverty data or do not use the poverty data

August 13, 2018

OHCA Contact: Jo Stainsby - (405) 522-7474; Katelynn Burns - (405) 522-7266

#### Public comment period open on changes to work requirements for SoonerCare members

OKLAHOMA CITY – The Oklahoma Health Care Authority (OHCA) welcomes comments and input from the public through Sept. 3, regarding changes to the SoonerCare Choice and Insure Oklahoma 1115(a) Demonstration Waiver programs' work and community engagement requirements.

Potential community partners and entities that can offer engagement and training opportunities as part of the proposed new SoonerCare eligibility requirements are particularly encouraged to participate in the public comment period.

The public can also submit comments online <a href="here">here</a> at the OHCA Policy Change Blog or <a href="here">here</a> on the Native American Consultation Page.

A series of public community meetings has been scheduled across the state to provide opportunity for anyone who would like to offer comment or suggestions on the proposal.

After Gov. Mary Fallin signed an executive order in March 2018 and the legislature passed HB 2932, the OHCA was directed to pursue modifications to Medicaid eligibility criteria so that SoonerCare (Oklahoma Medicaid) coverage for certain Medicaid populations is conditional upon documentation of certain education, skills training, work, or job activities.

The OHCA will have to apply for a waiver amendment from the Centers for Medicare & Medicaid Services and receive approval in order to implement the work/community engagement requirements.

Data was compiled by the Office of Data Governance and Analytics as of the report date and is subject to change. Numbers frequently change due to certifications occurring after the data is extracted and other factors. This report is based on data within the system prior to the report date. A majority of the data is a "point in time" representation of the specific report month and is not cumulative. Unless stated otherwise, CHILD is defined as an individual under the age of 21.